San Francisco 49ers



Monday

NOVEMBER 25, 2013

5:40PM (PT)







SAN FRANCISCO 49ERS GAME RELEASE





San Francisco 49ers (6-4) at Washington Redskins (3-7)

MONDAY, NOVEMBER 25, 2013 | 5:40 P.M. PT

FEDEXFIELD | LANDOVER, MD | TV: ESPN/KPIX 5



2013 SEASON SCHEDULE

Date	Opponent	Result
	REGULAR SEASON (6-4)	
Sep. 8	Green Bay	W, 34-28
Sep. 15	@ Seattle	L, 3-29
Sep. 22	Indianapolis	L, 7-27
Sep. 26	@ St. Louis	W, 35-11
Oct. 6	Houston	W, 34-3
Oct. 13	Arizona	W, 32-20
Oct. 20	@ Tennessee	W, 31-17
Oct. 27	@Jacksonville	W, 42-10
Nov. 3	BYE	
Nov. 10	Carolina	L, 9-10
Nov. 17	@ New Orleans	L, 20-23
Nov. 25	@Washington	5:40PM
Dec. 1	St. Louis	1:05PM
Dec. 8	Seattle	1:25PM
Dec. 15	@ Tampa Bay	10:00AM
Dec. 23	Atlanta	5:40PM
Dec. 29	@ Arizona	1:25PM

MEDIA GUIDE

The 49ers 2013 media guide is now available online at http://49ers.1stroundmediagroup.com/ and will be updated weekly throughout the season.

MEDIA CENTER

The 49ers media center is updated daily and contains all of the necessary information to cover the team. On the site, you will find a compilation of 49ers game releases, rosters, updated player bios, gamebooks, transcriptions, statistics, audio files and much more.

To access the site, please visit http://media.49ers.com.

49ERS AT REDSKINS

The San Francisco 49ers travel coast-to-coast as they head to Washington D.C. to take on the Redskins under the lights on ESPN's *Monday Night Football*. This marks the 30th meeting between the two clubs with the 49ers leading the all-time series 18-10-1.

The Niners are looking to rebound from a hard-fought 23-20 loss to the New Orleans Saints. Offensively, WR Anquan Boldin recorded 6 recepts. for a team-high 56 yds. and 1 TD, while TE Vernon Davis added 33 yds. and 1 TD

On defense, the 49ers were led by LB NaVorro Bowman, who recorded a game-high 16 tackles. LB Ahmad Brooks registered 1.0 sack, 1 forced fumble and 1 INT, which led to a 17-yd. TD pass from QB Colin Kaepernick to TE Vernon Davis. On special teams, S Bubba Ventrone recorded his second-career fumble recovery and K Phil Dawson made 2 of 2 FG atts., including one from a season-long 55-yds.

BY THE NUMBERS

- **5,945** Since 2011, the **49ers** have 5,945 total rushing yds., the 3rd most in the NFL during that time span (Min. 6,067; Sea. 5,962).
- WR **Anquan Boldin** ranks 5th in the NFL with 272 rec. yds. on third down.
- **61.3 San Francisco's offense** has a TD percentage of 61.3% in the red zone, which is t-5th best in the NFL.
- 28 The **49ers defense** has allowed only 28 plays of 20-or-more yds. this season, tied for the 2nd fewest in the NFL (Sea. 26; Car. 28; Cla. 28)
- **16.3** TE **Vernon Davis** is averaging 16.3 yds. per recept., the highest avg. for a TE in the NFL.
- The **49ers offense** has 6 rushing TDs of 10-or-more yds., which is tied for the most in the NFL (Min. 6).

49ERS ON THE AIR

TELEVISION: ESPN/KPIX 5

Play-By-Play: Mike Tirico Color Analyst: Jon Gruden Sideline Reporter: Lisa Salters

WESTWOOD ONE

Play-By-Play: Wayne Larrivee Color Analyst: Boomer Esiason Sideline Reporter: Ross Tucker

49ERS RADIO NETWORK

KNBR 680 & The Bone 107.7 FM Play-By-Play: Ted Robinson Color Analyst: Eric Davis

SPANISH RADIO: KTRB 860

Play-By-Play: Erwin Higueros Color Analyst: Jesus Zarate

STADIJM COMPARISON Control of the numbers



HOME OF THE 49ERS

Kezar Stadium

Candlestick Park

Santa Clara Stadium

1946-1970

1971-2013

KICKOFF 2014



A LOOK AT LEVI'S® STADIUM



An aerial shot of Levi's® Stadium from October 2013.

LEVI'S® STADIUM

Levi's® Stadium will not only be the new home to the San Francisco 49ers, but it will also serve as one of the world's best outdoor sports and entertainment venues. It was designed by HNTB and is being built by Turner/Devcon for the Santa Clara Stadium Authority. The \$1.2 billion venue will have 1.85 million square feet, seat approximately 69,000 and will feature an expected 165 luxury suites and 8,500 club seats. It was designed to be a multi-purpose facility with the flexibility to host a wide range of events, including domestic and international soccer, college football, motocross, concerts and various civic events, and will be expandable for major events such as the Super Bowl.

LEVI'S® STADIUM PROGRESS AS OF NOVEMBER 2013


The new stadium will seat 69,000 fans during 49ers home games and will have the capacity to accommodate 75,000 for special events like the Super Bowl. Featuring over 45,000 seats (roughly two-thirds of the stadium's capacity), the lower bowl will be one of the largest in the NFL. This design eliminates the traditional club mezzanine level, which will bring fans sitting in the upper deck closer to the field.



Levi's® Stadium will provide fans with a world-class experience and offers significant upgrades from Candlestick Park, including concourses that are over three times more wide.




Levi's® will feature more than 100 additional concession points of sale. These open and easily accessible stadium access points will offer fans a more pleasant, less congested atmosphere. Stadium concourses will feature open field views so fans can watch the game while they purchase refreshments.



Levi's® Stadium will be home to numerous club spaces throughout the stadium. Individuals, organizations, and businesses hoping to host special events throughout the year will have the opportunity to do so.



Located within the Violin Memory Suite Tower directly above the 200 level club seats, The Broadcast Club features over 30,000 square feet of similar club space to the Champions Club and accommodates all C200 level club seat guests.



This club is planning to exclusively feature a "glass box" that will be home to the game day broadcast teams and viewable to all Broadcast Club patrons.



THE HEAD COACHES



Jim Harbaugh was named the 18th head coach in the storied history of the San Francisco 49ers franchise on January 7, 2011. Over the last two seasons, the 49ers have tallied a 27-9-1 overall record (3-2 in the postseason). After a 13-3 regular season record, and a trip to the NFC Championship Game in 2011, the Niners went 11-4-1

in 2012, on their way to Super Bowl 47. Harbaugh logged 18 years of coaching experience prior to joining the 49ers - Stanford (head coach, 2007-10); San Diego, (head coach, 2004-06); Oakland Raiders (offensive asst., 2002-03) and Western Kentucky (volunteer asst., 1994-2001). In college, he played at Michigan for the legendary Bo Schembechler from 1982-86. Jim and his wife, Sarah, have two daughters, Addison and Katherine, and a son, Jack. He also has three children, Jay, James Jr. and Grace. Jim is the son of Jack and Jackie. His brother, John, is the head coach of the Baltimore Ravens, and his sister, Jackie, is married to Indiana University Men's Basketball head coach, Tom Crean.

	COACHES COMPARISON	1
Jim Harbaugh		Mike Shanahan
30-11-1 (.726)	Record as Head Coach	170-132 (.563)
30-11-1 (.726)	Record with Current Team	24-34 (.414)
33-13-1 (.713)	Overall Record (Regular/Postseason)	1 78-138 (.563)
3rd	Years as Head Coach with Team	4th
3rd	Years as Head Coach in NFL	20th
5th	Years as an NFL Coach	29th



Mike Shanahan is in his 4th season as head coach and Executive Vice President of the Washington Redskins. The 2012 season saw the Redskins capture their first NFC East Championship since 1999. The two Super Bowl championships on Shanahan's résumé make him one of 13 head coaches in league history to guide a club to a pair

of Super Bowl victories and one of only six to accomplish the feat in consecutive years. In his first season in Washington, Shanahan guided the Redskins to a two-win improvement over the 2009 campaign. During his time with the Broncos, Shanahan guided the franchise to two Super Bowl victories, three conference championship game appearances, seven postseason berths and nine winning seasons. Shanahan led Denver to 138 regular-season victories in 14 seasons. Shanahan arrived as head coach in Denver in 1995 from the World Champion San Francisco 49ers, where he served as offensive coordinator for three seasons (1992-94). He first went to Denver in 1984 as the club's wide receivers coach. He was promoted to offensive coordinator in 1985 and would serve the next three seasons in that capacity. Shanahan returned to Denver as quarterbacks coach on October 16, 1989, after serving as head coach of the Los Angeles Raiders in 1988 and through the first four games of the 1989 campaign.

NFC WEST STANDINGS

<u>Team</u>	W	L	PF	PA	Home	Road	AFC	NFC	DIV	<u>Streak</u>
Seattle	10	1	306	179	5-0	5-1	3-1	7-0	3-0	W6
San Francisco	6	4	247	178	3-2	3-2	3-1	3-3	2-1	L2
Arizona	6	4	214	212	4-1	2-3	2-0	4-4	0-3	W3
St. Louis	4	6	224	234	2-3	2-3	3-1	1-5	1-2	W1

WINNING WAYS

In his first two seasons at the helm, head coach Jim Harbaugh guided the 49ers to 27 wins, including the postseason, consecutive NFC West Division titles and a trip to Super Bowl XLVII.

Harbaugh became just the 8th coach in NFL history to win a division title in each of his first two seasons as an NFL head coach.

COACHES TO WIN DIVISION TITLES IN EACH OF THEIR FIRST TWO SEASONS

<u>Coach</u>	<u>Team</u>	<u>Years</u>
Chuck Knox	LA Rams	1973-77 (5)
Ted Marchibroda	Baltimore Colts	1975-77 (3)
Red Miller	Denver	1977-78
George Seifert	San Francisco	1989-90
Barry Switzer	Dallas	1994-96 (3)*
Mike Tomlin	Pittsburgh	2007-08
Jim Caldwell	Indianapolis	2009-10
Jim Harbaugh	San Francisco	2011-12

- Harbaugh is just the 3rd coach in NFL history to win consecutive division titles in his first two seasons after inheriting a team with a losing record, joining Chuck Knox and Ted Marchibroda.
- Harbaugh won 24 regular season games in his first two years as a head coach in the NFL, ranking t-3rd in NFL history for the most wins in a coach's first two years.

MOST WINS BY A HEAD COACH IN THEIR FIRST TWO SEASONS

TIKST TWO SEASONS					
	<u>Coach</u>	<u>Team</u>	<u>Years</u>	<u>Wins</u>	
1.	George Seifert	San Francisco	1989-90	28	
2.	Steve Mariucci	San Francisco	1997-98	25	
3t.	Jim Harbaugh	San Francisco	2011-12	24	
	Jim Caldwell	Indianapolis	2009-10	24	
	Mike Martz	St. Louis	2000-01	24	
	Barry Switzer	Dallas	1994-95	24	
	Roy Andrews	NY Giants	1929-30	24	

49ERS TOP THE CHARTS

The San Francisco 49ers have re-established themselves as one of America's favorite teams. Since April 1, 2013, the 49ers rank first among all NFL teams in total merchandise sales on www.shopNFL. com.

NFL TOTAL MERCHANDISE SALES SINCE APRIL 1, 2013

- 1. San Francisco 49ers
- 2. Dallas Cowboys
- 3. Denver Broncos
- 4. Seattle Seahawks
- New England Patriots
- 6. Chicago Bears
- 7. Green Bay Packers
- 8. New York Giants
- 9. Pittsburgh Steelers
- 10. Washington Redskins

Additionally, QB **Colin Kaepernick** ranks first among all players in jersery sales. Along with LB **Patrick Willis** (14th) and RB **Frank Gore** (24th), the 49ers are one of two teams to have three players ranked in the Top 25 of total jersey sales [Dallas - TE Jason Witten (16th), WR Dez Bryant (17th) and LB Demarcus Ware [23rd]].



SERIES HISTORY VS. WASHINGTON

	WA	SHINGTO	N REDSKIN	s	Overal	l: 18–10–1		Home: 11–	3–1	Away: 7-7	
<u>Date</u>	<u>Win</u>	<u>Score</u>	Location	<u>Date</u>	<u>Win</u>	<u>Score</u>	Location	<u>Date</u>	<u>Win</u>	Score	Location
11/16/52	49ers	23-17	W	10/04/81	49ers	30-17	W	09/14/98	49ers	45-10	W
09/26/54	49ers	41-7	SF	01/08/84 (c)	Redskins	24-21	W	12/26/99	Redskins	26-20 (OT)	SF
11/13/55	Redskins	7–0	W	09/10/84	49ers	37-31	SF	09/22/02	49ers	20-10	SF
09/17/61	49ers	35-3	SF	12/01/85	49ers	35-8	W	12/18/04	Redskins	26-16	SF
11/12/67	Redskins	31-28	W	11/17/86	Redskins	14–6	W	10/23/05	Redskins 5	2-17	W
10/05/69	Tie	17–17	SF	11/21/88	49ers	37-21	SF	12/28/08	49ers	27-24	SF
09/20/70	49ers	26-17	SF	09/16/90	49ers	26-13	SF	11/6/11	49ers	19–11	W
12/26/71 (d)	49ers	24-20	SF	01/12/91 (d)	49ers	28-10	SF				
11/11/73	Redskins	33-9	W	01/09/93 (d)	49ers	20-13	SF				
11/07/76	Redskins	24-21	SF	11/06/94	49ers	37-22	W				
10/29/78	Redskins	38-20	W	11/24/96	49ers	19-16 (OT)	W				
(c) - NFC Cham	pionship Game	(d) - 1	NFC Divisional Pla	yoff							

Record: At Candlestick Park: (8–3) FedExField: (1–1) Points: At Candlestick Park: (276–218) FedExField: (41–44)

SERIES HIGHLIGHTS

Matchups: 29

Series Record: 49ers lead series 18-10-1

49ers Home Record vs. Redskins: 49ers lead series 11-3-1

49ers Away Record vs. Redskins: Series tied 7-7 **First Meeting:** 11/16/52, 49ers win 23-17, at Was. **Last Meeting:** 11/6/11, 49ers win 19-11, at Was. **Current Streak:** Won 2

Longest 49ers Win Streak: 7 (11/21/88 – 9/14/98) Longest Redskins Win Streak: 3 (11/11/73 – 10/29/78) Most 49ers Points: 45 (9/14/98): 49ers win 45-10, at Was.

Most Redskins Points: 38 (10/29/78): Redskins win 38-20, at Was.

49ers Shutouts: None

Redskins Shutouts: 1 (11/13/55), Redskins win 7-0, at Was.

STELLAR PERFORMANCES

Below are highlights of how selected 49ers have performed during their careers against the Redskins.

WR ANQUAN BOLDIN

- As a member of the Arizona Cardinals, recorded 9 recepts. for 114 yds. vs. Was. (12/11/05).
- Hauled in 2 TDs at Was. (10/21/07) as a member of the Cardinals.
- As a member of the Baltimore Ravens, caught 3 passes for 78 yds. and 2 TDs at Was. (12/9/12).

RB FRANK GORE

• Registered his first-career TD on a 72-yd. run vs. Was. (10/23/05).

WR MARIO MANNINGHAM

• In 6 career games against Was., has totaled 19 recepts. for 345 yds. and 3 TDs.

FB BRUCE MILLER

• Made his first-career TD grab on a 30-yd. pass play at Was. (11/6/11).

DT JUSTIN SMITH

 Posted his 50th-career sack vs. Was. (12/28/08), taking down QB Jason Campbell for a 13-yd. loss, while also recording 6 tackles, 2 TFL and 1 PD.

LB PATRICK WILLIS

Recorded team-highs with 13 tackles and 2 FF at Was. (11/9/11).

2013 COMPARISON

<u>49ERS (rank)</u>		REDSKINS (rank)
6-4 (t-2nd NFCW)	Record	3-7 (4th NFCE)
24.7 (12th)	Points Per Game	24.6 (13th)
309.0 (29th)	Total Offense	412.1 (6th)
141.0 (5th)	Rushing Offense	155.2 (1st)
168.0 (32nd)	Passing Offense	256.9 (11th)
29:31 (21st)	Possession Average	31:41 (6th)
17.8 (4th)	Points Allowed Per Game	31.1 (30th)
323.8 (7th)	Total Defense	389.9 (28th)
103.8 (t-12th)	Rushing Defense	115.0 (19th)
220.0 (10th)	Passing Defense	274.9 (26th)
21 (t-26th)	Sacks	25 (20th)
11 (t-13th)	Interceptions	10 (t-18th)
48.7 (3rd)	Punting Avg. (Gross)	40.3 (32nd)
+6 (7th)	Turnover Differential	-2 (t-18th)
/OEDC		DEDCKING

49ERS REDSKINS

PASSING YARDS

Colin Kaepernick .. 1,802 Robert Griffin III 2,714

RUSHING YARDS

Frank Gore 748	Alfred Morris 918
Colin Kaepernick 335	Robert Griffin III 345

RECEPTIONS

Anquan Boldin47	Pierre Garçon67
Vernon Davis34	Jordan Reed45
Bruce Miller16	Leonard Hankerson30

RECEIVING YARDS

Anquan Boldin	630	Pierre Garçon	871
Vernon Davis	553	Jordan Reed	499

INTERCEPTIONS

Tramaine Brock4	DeAngelo Hall3
Eric Reid3	David Amerson2

SACKS

	<u> </u>
Ahmad Brooks 6.5	Ryan Kerrigan6.5
Aldon Smith4.5	Brian Orakpo5.5
Justin Smith2.5	Barry Cofield2.5

THROWBACK SUNDAY

Prior to becoming standout players in college, 49ers TE **Vernon** Davis and LB NaVorro Bowman played high school football just 10 miles apart in the Maryland/D.C. area. As the 49ers travel to FedEx Field to take on the Washington Redskins, two of their key players return to where it all started.

BOWMAN'S ACCOLADES AT SUITLAND HS

- Attended Suitland High School in District Heights, Maryland.
- Missed most of his senior season with a shoulder injury, but had a very impressive junior campaign, recording 165 tackles, 9 sacks, and 3 fumble recoveries as a linebacker. He also rushed for 1,200 yards and 22 touchdowns as a running back.
- Named the Maryland Defensive Player-of-the-Year in 2005.
- Rated by Scout.com as Maryland's No. 4 overall prospect
- First-team All-State in 2005.
- · Washington Post first-team All-Met and first-team All-Confer-
- · Held over 40 scholarship offers and chose Penn St. from a narrowed-down field that also included Ohio St., Michigan St. and Virginia Tech.

"We always say that certain kids have the ability to go to that level. He's not the first kid we've had who we thought could achieve it, but very seldom do they actually achieve it. The ability alone is not the indicator. It's the desire, the work ethic, and doing the little things to compliment his physical attributes."

DAVIS' ACCOLADES AT DUNBAR HS

- Lettered in football, basketball, and track & field at Dunbar High School in Washington D.C.
- Despite missing three games to injury, caught 21 passes for 511 yards and 5 touchdowns as a senior. Also caught three two-point conversions and returned two kickoffs and two punts for touchdowns.
- Had 35 receptions for 385 yards as a junior.
- Selected to play in the U.S. Army All-American Bowl.
- Rated as the third-best tight end in the nation by ESPN.com's Tom Lemming.
- Ranked as the fourth-best tight end in the nation and the seventh-best player overall in the Atlantic East by Rivals.com.
- Was the 39th rated player nationally in SuperPrep's Elite 50.
- A Mid-Atlantic all-region pick by SuperPrep and the third-best player overall in the region.
- Second team All-USA by USA Today.
- Gatorade Player of the Year for the District of Columbia in 2003.
- Attended the University of Maryland while also holding offers from Florida, Purdue, Syracuse and Virginia among many others.

"Glory days. It's where it all started. I was a young man trying to make his way. I was just trying to make a name for myself. I remember I got there my sophomore year and I just blew up right away. I was making plays. At the time, we had [Jets WR] Josh Cribbs there. He was my quarterback. It was so much fun. I remember the day they put me in the Washington Post. I remember running in the house and showing my grandmother. We called it the Turkey Bowl. She was so proud, so excited."

TE Vernon Davis On His Days At Dunbar High School



Bowman at Suitland High



Above is a map of the Maryland/D.C. area showing the proximity of Suitland High School, Dunbar High School and FedEx Field.




Davis at Dunbar High



RANKING UP THERE

			NFC	NFL
Player	Category	Mark	Rank	Rank
Anquan Boldin	3rd Down Rec. Yds.	272	2	5
Vernon Davis	Yds. Per Catch by TE	16.3	1	1
Vernon Davis	Total TDs by TE	8	2	3
Frank Gore	Rushing TDs	7	t-3	t-4
Frank Gore	Rushes of 10+ Yds.	22	3	t-3
Frank Gore	Total Rushing Yds.	748	6	7
Frank Gore	Avg. Rushing YPG	74.8	7	8
Colin Kaepernick	Rushing Yds. by QB	335	3	4
Andy Lee	Punting, Net Avg.	42.9	2	2
Andy Lee	Punting, Gross Avg.	48.7	1	3



Tramaine Brock	Interceptions	4	t-2	t-3
Tramaine Brock	INT Return Yds.	82	t-7	t-9
Eric Reid	INTs Among Rookies	3	1	2

TROPHY CASE

Below is a list of awards and honors bestowed on members of the 2013 San Francisco 49ers.

WR ANQUAN BOLDIN

NFC Offensive Player of the Week (Week 1 vs. Green Bay)

LB NaVORRO BOWMAN

• Midseason All-Pro by ESPN's John Clayton

CB TRAMAINE BROCK

• NFC Defensive Player of the Week (Week 5 vs. Houston)

P ANDY LEE

• NFC Special Teams Player of the Week (Week 7 at Tennessee)

T JOE STALEY

• Midseason All-Pro by The MMQB's Greg Bedard

49ERS RECORD WHEN...

49ERS RECU	IKD WHE	٧
	2013	Harbaugh
TEAM	Reg. Season	Reg. Season
Overall	6-4	30-11-1
At Home	3-2	16-4-1
On the Road	3-2	14-7
Neutral Site	0-0	0-0
In Primetime	2-1	8-3
In Dome	1-1	5-4
In September	2-2	7-4
In October	4-0	11-1
In November	0-2	5-3-1
In December	0-0	6-3
In January	0-0	1-0
Vs. NFC	3-1	20-7-1
Vs. NFC West	2-1	10-4-1
Vs. NFC East	0-0	3-2
Vs. NFC North	1-0	5-1
Vs. NFC South	0-2	2-2
Vs. AFC West	0-0	0-0
Vs. AFC East	0-0	4-0
Vs. AFC North	0-0	3-1
Vs. AFC South	3-1	3-1
Scoring on opening drive	3-1	9-1
Scoring first	5-1	20-5
Leading at half	5-1	24-4
Leading after three quarters	5-2	26-5
Winning time of possession	4-0	22-2
Out-rushing opponent	6-0	28-3-1
Out-passing opponent	1-0	13-2
Out-gaining opponent	3-0	21-1
OFFENCE		
OFFENSE 40% + 3rd down conversions	4-1	9-4
50% + 3rd down conversions	3-0	5-1
Not throwing an INT	5-0	23-2-1
Passing for 300+ yards	1-0	23-2-1
Having a 100+ yard rusher	2-0	10-0
Having a 100+ yard receiver	2-0	8-1
Scoring 20+ points	6-1	26-2-1
Scoring 30+ points	6-0	15-0
Rushing for 150+ yards	4-0	15-0-1
Having 20+ first downs	3-0	14-0-1
Not allowing a sack	1-0	7-0
Allowing two or fewer sacks	6-0	22-1
The wing two or rewer sacks	0 0	
<u>DEFENSE</u>		
Opp. less than 40% on 3rd down	5-1	22-4
Opp. less than 30% on 3rd down	2-0	13-2
Scoring a defensive TD	2-0	5-0
Returning an INT for a TD	1-0	3-0
Returning a fumble for a TD	1-0	2-0
Recording 3+ sacks	2-2	16-2
Recording 5+ sacks	1-0	5-0
Winning the turnover battle	4-1	24-3-1
Allowing 17 or fewer points	4-1	19-3
Allowing a 100-yard rusher	0-0	2-2-1
Allowing a 100-yard receiver	2-0	8-2-1
Not allowing a rushing TD	4-0	25-4
Not allowing a passing TD	1-2	9-3

GOLDEN NUGGETS

TEAM HIGHLIGHTS

WINNING BIG

• San Francisco is winning by an avg. of 19.83 points, which is the highest avg. margin of victory in the NFL.

OFFENSIVE HIGHLIGHTS

REACHING THE SECOND LEVEL

• The 49ers have 15 rushing plays of 20-or-more yds., ranking t-1st in the NFL (Oak.). The 49ers also have 49 rushing plays of 10-or-more yds., which is 2nd in the league (Sea. - 57).

BEAT THE BLITZ

QB Colin Kaepernick has a passer rating of 110.3 in blitz passing situations, ranking 4th in the NFL (Nick Foles - 129.1; Drew Brees - 128.2; Peyton Manning - 123.8) (minimum 40 atts.).

TURNOVERS INTO POINTS

 The 49ers rank 1st in the NFL by scoring 105 points off of 21 opponents turnovers. The 49ers converted 19 of those turnovers into 12 TDs and 7 FGs.

FINISH THE DRIVE

• The 49ers offense has a red zone TD efficiency of 61.3, which is tied for the 5th best in the NFL.

DEFENSIVE HIGHLIGHTS

LIMITING THE YARDS

 The 49ers defense has allowed just 220.0 net passing yds. per game, which ranks 4th in the NFC (Sea. - 180.4; NO - 191.4; Car. - 209.5).

STOUT ON SECOND

• Opposing QBs are completing just 58.3% of their passes on 2nd down, which ranks 1st in the NFC.

GETTING OFF THE FIELD

• San Francisco's opponents are converting on just 35.0% of their 3rd down atts., which is the 6th best percentage in the NFL.

THIRD AND LONG

Opposing offenses have converted on 13.6% of 3rd and 10+ situations, ranking 7th in the NFL.

LIMIT THE BIG PLAY

• The 49ers defense has allowed 28 plays of 20-or-more yds., which ranks t-2nd in the NFL (Sea. - 26; Cle. - 28).

BRINGING THE HEAT

• San Francisco's defense is holding opposing QBs to a 73.13 passer rating in blitz passing situations, ranking 4th in the NFC (NYG - 54.26; Chi. - 57.09; Sea. - 67.33).

THE ROMAN EMPIRE

Under the direction of offensive coordinator **Greg Roman**, the 49ers have produced one of the top running games in the NFL, since 2011. During that time, San Francisco ranks 3rd in the NFL in rushing yds. (5,945). The 49ers rank 2nd in rushing yds./gm. (141.5) and 1st in the NFL in runs of 10-or-more yds. (186). The 49ers also rank 4th in carries (1,306) and 6th in the NFL in rushing avg. (4.6), since 2011.

	NFL RUSHING YDS./GAME LEADERS 2011-13									
	<u>Team</u> <u>Atts.</u> <u>Yds.</u> <u>Avg.</u> <u>TDs</u> <u>Yds/Gm</u>									
1.	Minnesota	1,177	6,067	5.2	48	144.5				
2.	San Francisco	1,306	5,945	4.6	46	141.5				
3.	Washington	1,226	5,875	4.8	42	139.9				
4.	Seattle	1,338	5,962	4.5	42	138.7				
5.	Houston	1,327	5,774	4.4	39	137.5				

Since 2011, RB **Frank Gore** has rushed for 3,173 yds. and 23 TDs on 715 carries, ranking 3rd in the NFC and 4th in NFL. The 49ers are 10-0 when Gore rushes for over 100 yds. and 13-2-1 when he has 20 or more carries, over that time span.



GROUND AND POUND

San Francisco's run offense has been business as usual in 2013. With 15 TDs on the ground, the 49ers have the most rushing TDs in the NFL. The rushing attack ranks 5th in the NFL in avg. yds. per game (141.0) and 6th in total rushing yds. (1,410).

TOTAL RUSHING YDS PER GAME, NFL									
	<u>Team</u> <u>Atts.</u> <u>Yds.</u> <u>Yds./Game</u> <u>TDs</u>								
1.	Washington	307	1,552	155.2	12				
2.	Philadelphia	337	1,657	150.6	10				
3.	Seattle	358	1,627	147.9	11				
4.	Oakland	293	1,454	145.4	10				
5.	San Francisco	316	1,410	141.0	15				

FRANCHISE BACK



As the heart of the 49ers offense for the past eight seasons, four-time Pro Bowl running back Frank Gore has established himself as one of the premier running backs in the NFL. The franchise's all-time leading rusher (9,587 yds.), he tallied his team-record sixth 1,000-yd. season in 2012, rushing for 1,214 yds. In 2011, Gore posted a new team

record by hitting the century mark in five consecutive games. He also holds the team records for career rushing atts., rushing TDs and 100-yd. rushing games. Despite suffering a season-ending hip injury in Week 12 of 2010, Gore joined LB Patrick Willis as the only two-time recipients of the Bill Walsh Award, which is voted on by the coaches, and given to the 49ers team MVP. The former 3rdround pick is the first 49er in team history to record four consecutive 1,000-yd. rushing seasons (2006-09).

Gore's 2013 Highlights...

 Among all players in the NFL, currently ranks t-3rd in rushes of 10-or-more yds. (22), t-4th in rushing TDs (7) and 7th in rushing yds. (748).

NFL RUSHING TD LEADERS, 2013								
<u>Player</u>	Player Rushing Yds. TDs							
1t. Adrian Peterson, Min.	851	9						
Marshawn Lynch, Sea.	925	9						
3. Knowshon Moreno, Den.	600	8						
4t. Frank Gore, SF	748	7						
Matt Forte, Chi.	774	7						
Stevan Ridley, NE	562	7						

- Registered 71 rushing yds. and 2 TDs at Jax. (10/27). It marked the first time in his career that he recorded 2 TDs in consecutive games.
- Had 70 yds. and 2 TDs on 24 carries at Ten. (10/20). With his 66th and 67th career TDs, passed former RB Roger Craig for the 3rd most TDs in franchise history.
- Rushed for 101 yds. on 25 car. vs. Arz. (10/13). It marked his 2nd 100-yd. rushing performance of the season and the 34th of his
- Rushed for 153 yds. and 1 TD on 20 car. at StL (9/26). His 153 yds. are t-5th most in a single game in his career. Scored on a 33-yd. TD run, marking his 2nd of the season and 53rd of his career.
- Gore now has 14 rushing TDs against the Rams, the most by any player against the Rams in NFL history.
- Rushed for 107 yds. and 1 TD on 10 carries in the first half at StL (9/26). This marks the 7th time he surpassed the 100-yd. mark in the first half in his career and the first time since 10/30/11 vs. Cle. (103 yds. and 1 TD on 19 carries).
- With 21 rec. yds. on the day vs. Ind. (9/22), Gore moved into 2nd place in franchise history for the most receiving yds. by a running back. RB Roger Craig holds the franchise record with 4,442 career. rec. yds.
- Notched his 52nd career rushing TD, securing the 49ers 4th qtr. come-from-behind win vs. GB (9/8). Gore scored on a 1-yd. run to cap off a 5 play, 80-yd. drive.
- His 65 yds. from scrimmage vs. GB moved him into second place in all-time yards from scrimmage in franchise history, surpassing RB Roger Craig (11,506 yds.).

Gore's Career Highlights...

- Gore has 69 career TDs (58 rushing; 10 receiving, 1 return), ranking 3rd in franchise history for the most career TDs.
- Gore holds the franchise record for rushing yds., atts. and rushing TDs.

MOST RUSHING TDs IN **49ERS HISTORY**

<u>Player</u>		<u>TDs</u>
1.	Frank Gore	58
2t.	Roger Craig	50
	Joe Perry	50
4.	Ken Willard	45

<u>Player</u>	<u>Years</u>	<u>Yds.</u>
1. Frank Gore	2005-2013 (8)	9,587
2. Joe Perry	1950-1960, 63 (12)	7,344
Roger Craig	1983-1990 (8)	7,064
4. Ken Willard	1965-1973 (9)	5,930
5. Garrison Hearst	1997-2003 (5)	5,535

Gore surpassed RB Roger Craig vs. GB (9/8/13) to move into 2nd place in all-time yards from scrimmage in franchise history. Throughout Gore's eight seasons in the NFL, he has averaged 4.6 yds./carry, which ranks 6th in the NFL over that time span (min. 1,000 carries). His 4.6 career avg. also ranks 4th in franchise history (min. 750 atts.) among running backs.

ALL-TIME 49ERS YARDS FROM SCRIMMAGE

<u>Player</u>	<u>Total Yds.</u>	<u>Rush</u>	Receive
1. Jerry Rice (1985-2000)	19,872	625	19,247
2. Frank Gore (2005-13)	12,343	9,587	2,756
3. Roger Craig (1983-90)	11,506	7,064	4,442
4. Terrell Owens (1996-03)	8,734	162	8,572
5. Joe Perry (1950-60, 1963)	8,624	7,344	1,280

- Gore passed Hall of Fame running back Joe Perry vs. StL (12/4/11) to become the franchise's all-time leading rusher. Perry racked up 7,344 yds. in his 12 NFL seasons with the Niners (1950-60, '63).
- Gore broke RB Joe Perry's franchise record of 20 career 100yd. games after registering his 21st career 100-yd. rush. performance against NO (9/20/10).

MOST 100-YD. RUSHING GAMES

SINCE 2005

Games

42

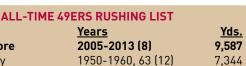
- Since 2005, Gore has t-2nd most 100-yd. rushing games in the NFL with 34.
- The 49ers are 27-7 when Gore hits the century
- Set a new franchise record in 2011 by hitting the century mark in 5

2t. Frank Gore 34 Chris Johnson 34 mark on the ground. 4. Steven Jackson 31 5. Michael Turner 30

<u>Player</u>

1. Adrian Peterson

consecutive games (127 yds. at Phi., 125 vs. TB, 141 at Det., 134 vs. Cle. and 107 yds. at Was.).



SEIZING THE MOMENT



Colin Kaepernick quickly grew into one of the most exciting and explosive players in the NFL after taking over the reins of the 49ers offense in week 11 of the 2012 season. Gifted with a rocket arm, blazing speed, killer instincts and poise beyond his years, Kaepernick guided the 49ers to the NFC Championship and a berth in Super Bowl

XLVII in just his 10th career start, the 3rd fewest of any starting Super Bowl QB. ESPN Analyst and former NFL QB **Ron Jaworski** said of Kaepernick, "Kaepernick has a chance to be very special. He has a complete throwing skill set with a powerful arm that I absolutely put at gun level. His ball comes out with a lot of energy and velocity. And Kaepernick can drive the ball down the field, on the move, with accuracy. Kaepernick is one of the four or five most physically talented quarterbacks in the entire NFL. The elite skill set is still there"

In 2012, he went 7-3 as a starter and posted a QB rating of 90.0-or-better in 8 of the 10 games started. Kaepernick also tallied 3 rushes of 50-or-more yds., including the postseason, and had 22 completions of at least 25 yds. He set the all-time singlegame rushing record (regular or postseason) for a QB with 181 yds. against the Green Bay Packers in the NFC Divisional Playoff game.

Kaepernick's 2013 Highlights...

- Finished with 164 passing yds.,1 TD and a passer rating of 117.7 at Jax. (10/27). Also had 7 carries for 54 yds. and 2 TDs.
- Completed 16 of 29 pass atts. for 252 yds. and 2 TDs vs. Arz. (10/13), including a 61-yd. TD pass to TE Vernon Davis.
- Completed a career-long 64-yd. TD pass to TE Vernon Davis vs. Hou. (10/6).
- Set the 49ers franchise record for most passing yds. in a season opener vs. GB (9/8) as he completed 27 of 39 atts. for 412 yds., 3 TDs and a QB rating of 129.4. The previous mark was set by QB Steve Young, who threw for 363 yds. vs. NYJ (9/6/98).
- Since 1960, Kaepernick joined Hall of Famer Joe Montana as the only QBs in franchise history to throw for 400 yds, 3 TDs and 0 INTs.
- Kaepernick's 412 passing yds. are the 11th most in a singlegame in franchise history. He was the first to surpass the 400-yd. passing mark since QB Tim Rattay [417 yds. vs. Arz. (10/10/04)].

Kaepernick's Career Highlights...

 In his first career postseason start, set the NFL single-game rushing record (regular season and playoffs) by a QB with 181 yds. vs. GB (1/12/13), surpassing Michael Vick's 173 rushing yds. in 2002 (12/1/02 at Min.).

MOST SINGLE-GAME RUSHING YARDS BY A QUARTERBACK IN NFL REGULAR SEASON & POSTSEASON HISTORY

<u>Player</u>	<u>Date</u>	<u>Орр.</u>	Yds.
1. Colin Kaepernick, SF	1/12/2013	vs. GB	181
2. Michael Vick, Atl.	12/1/2002	at Min.	173
3. Michael Vick, Atl.	11/26/2006	vs. NO	166
4. Tobin Rote, GB	11/18/1951	at Chi.	150
5. Michael Vick, Atl.	12/7/2003	vs. Car.	141

• His 181 rushing yds. were also a single-game franchise record for most rushing yds. in a postseason game.

MOST SINGLE-GAME RUSHING YARDS IN 49ERS POSTSEASON HISTORY

III 47ERS I OSTSEASON IIISTORT							
<u>Player</u>	<u>Date</u>	<u>Opp.</u>	<u>Yds.</u>				
1. Colin Kaeperni	ck 1/12/2013	vs. GB	181				
2. Roger Craig	1/1/1989	vs. Min.	135				
3. Garrison Hears	t 1/3/1999	vs. GB	128				
4. Roger Craig	1/6/1990	vs. Min.	125				
5. Terry Kirby	1/3/1998	vs. Min.	120				

- Notched a 56-yd. TD run vs. GB (1/12/13) which was the longest run by a 49ers QB in franchise history (regular season and playoffs).
- Recorded the 2 longest runs by a QB in 49ers regular season history with 2, 50-yd. runs in consecutive weeks [at StL (12/2/12), TD vs. Mia. (12/9/12)], surpassing QB Steve Young's 49-yd. TD run vs. Min. (10/30/88).
- Rushed for 415 yds. in 2012, the t-5th highest single-season total by a QB in 49ers history.
- Super Bowl XLVII marked his 10th NFL start. His 9 starts entering the game were the 3rd-fewest for a starting QB entering a Super Bowl. (NYG Jeff Hostetler 6; LAN Vince Ferragamo 7).
- Kaepernick's 56-yd. TD run marked the longest run by a QB in franchise postseason history and the 3rd longest overall.
- Completed 16 of 21 passes (76.2 comp. pct.) at Atl. for 233 yds. with 1 TD and a QB rating of 127.7. His 76.2 comp. pct. ranked 3rd in franchise postseason history, and his 127.7 QB rating ranked 5th in franchise postseason history.
- Kaepernick entered the game at Atl. (1/20/13) with 7 career regular season starts, the 4th fewest for a starting QB entering a Conference Championship Game in NFL history. With the win, he now has the 3rd fewest starts by a QB to reach the Super Bowl in NFL history. (Jeff Hostetler, NYG, 1990 4; Vince Ferragamo, LA Rams, 1979 5).
- In Super Bowl XLVII vs. Bal. (2/3/13), completed 16 of 28 atts. for 302 yds. 1 TD and a QB rating of 91.7. He also had 7 carries for 62 yds. and 1 TD. Kaepernick's 15-yd. TD run marked the longest TD run by a QB in Super Bowl history.

DT JUSTIN SMITH ON KAEPERNICK

"That's one thing that's cool about this game or any sport, it's all opportunity. Kaepernick got his opportunity last year, went out there and ran with it. He did a hell of a job and now he's one of the top quarterbacks in the league. He seized the moment and it seems like he's still doing that. He's working his tail off, leading by example and showing the other young guys how to do it. It's pretty cool watching from the beginning."



PRIME OF HIS CAREER



Vernon Davis has solidified himself as the most versatile and explosive tight end in the game. Selected by the 49ers with the 6th overall pick in the 2006 NFL Draft, Davis' star has shined when the lights have been the brightest. After registering 10 catches for 292 yds. and 4 TDs during the 2011 playoffs, becoming just the fifth

player in the Super Bowl era to register at least 2 receiving TDs in consecutive postseason games in the same season, he upped the ante the following year. Davis followed up his first trip to the playoffs with 254 rec. yds. in the 2012 postseason, joining Cardinals WR Larry Fitzgerald as the only two players in NFL history to register 4, 100-yd. receiving games in their first five playoff contests. Davis led the team in both receiving yards and touchdowns in 2009 and 2010, and was rewarded with a five-year contract extension on September 11, 2010. Davis is just as active off the field as he is on it, pursuing everything from curling and painting to humanitarian trips overseas.

S DONTE WHITNER ON DAVIS

"Vernon is a world-class guy, especially at the tight end position. Nobody that ever played the game that played tight end could run faster than him. Not many corners can run with him and definitely not many safeties or linebackers. He's a special player and when we need him, he comes up big. So, that's Vernon Davis for you."

Player

1. Jerry Rice

2. Terrell Owens

3. Gene Washington

Billy Wilson

5t. Vernon Davis

MOST REC. TDS IN

FRANCHISE HISTORY

TDs

176

81

59

49

48

Davis' 2013 Highlights...

- Registered his 48th career rec. TD at NO (11/17), tying former WR Dwight Clark for the 5th most rec. TDs in franchise history.
- Recorded 3 recepts for 52 yds. and 1 TD at Jax. (10/27).
- Had 8 recepts. for a career-high 180 yds. and 2 TDs vs. Arz. (10/13). Recorded a 61-yd. TD recept., becoming the first tight end in franchise history to record a TD recept. of 60-or-more yds. in two consecutive games. The last tight end in NFL history to accomplish the feat was Cin. TE Bob Trumpy in 1969.
- Had a 64-yd. TD recept. vs. Hou. (10/6). It marked the third-longest TD recept. of his career [73t at StL (1/3/10); 66t at GB (12/5/10)]. He finished the game with 3 recepts. for 88 yds. and 1 TD.
- Registered his 5th career multi-TD game vs. GB (9/8), as he hauled in 6 recepts. for 98 yds. and 2 TDs. It's Davis first multi-TD game since 9/16/12 vs. Det. (5 recepts. for 73 yds. and 2 TDs).
- Davis' 6 TD recepts. vs. GB are the most by a tight end in NFL history, according to STATs, Inc. He has tallied at least 1 TD recept. in all five regular season games against Green Bay.
- Here's how Davis ranks among all NFL TEs in 2013:

Among NFL TEs, 2013

- Ranks 1st with 16.3 yds. per recept. avg.
- Ranks 2nd with 7 recepts. over 25 yds.
- Ranks 3rd with 8 TD recepts.
- Ranks 4th with 61.4 rec. yds./gm.
- Ranks 6th with 553 rec. yds.

Career Highlights...

 Ranks 1st in franchise history among TEs in TDs (48) and ranks 2nd in both recepts. (379) and rec. yds. (4,904), trailing TE Brent Jones in both categories. His 48 rec. TDs are t-5th most in 49ers history.

49ERS ALL-TIME TO LEADERS AMONG TIGHT ENDS

	<u>Player</u>	Rec.	<u>Yds.</u>	<u>Avg.</u>	<u>TDs</u>
1.	Vernon Davis (2006-13)	379	4,904	12.9	48
2.	Brent Jones (1987-97)	417	5,195	12.5	33

- Has nine, 100-yd. rec. games, which ranks 1st in franchise history among TEs (TE Monty Stickles ranks second with 6).
- Has tallied 546 career postseason rec. yds., ranking 6th most in NFL postseason history among TEs.
- Compiled 10 career 25+ yd. recepts. in 5 career postseason games, which ranks 2nd in 49ers postseason history, trailing WR Jerry Rice (14 recepts. in 23 games).
- Since 2009, Davis ranks 1st in the NFL in recepts. of 25-ormore yds. (43) and 2nd in receiving TDs (39), among all TEs (Rob Gronkowski 40).

Among NFL TEs Since 2009...

- Ranks 1st with 43 recepts. over 25 yds.
- Ranks 2nd with 39 TD recepts.
- Ranks 4th with 3,772 rec. yds.
- Ranks 5th with 276 recepts.
- Ranks 6th with 51.7 rec. yds./gm.
- Set single-season career highs with 78 recepts., 965 rec. yds. and 13 TD recepts., in 2009. He was one of only two TEs to lead their team in all three categories (Kellen Winlsow, TB). His rec. yds. and TD totals were both single-season records among 49ers TEs all-time.
- In 2009, his 13 TD recepts. tied the then-NFL record for most in a season by a TE (Antonio Gates 13 TDs in 2004). Davis' TD recepts. tied for the most in the NFL with Patriots WR Randy Moss and Cardinals WR Larry Fitzgerald, making

MOST TDs IN A SEASON BY A TIGHT END IN NFL HISTORY

	<u>Player</u>	<u>TDs</u>
1.	Rob Gronkowski, 2011	17
2t.	Vernon Davis, 2009	13
	Antonio Gates, 2004	13
3t.	Todd Christensen, 1983	12
	Mike Ditka, 1961	12
	Jerry Smith, 1967	12
	Wesley Walls, 1999	12
		12

him the second TE (Rob Gronkowski - 17) in the Super Bowl era to lead the league (or tie for the lead) in TD recepts.

 Registered his 4th career 100-yd. game in the postseason vs. Bal. (2/3/13) in Super Bowl XLVII. He now ranks t-1st in NFL postseason history for the most 100-yd. receiving games by a tight end, [TE Keith Jackson (40).

OFFENSIVE COORDINATOR GREG ROMAN ON DAVIS

"The guy's a great player, Vernon's a great player. And then what you're saying, I think is true. His chemistry with Kap is definitely improving. And that's what we believe in, the more we work at something the better we'll get. I think his command and comfort level in the system is definitely a contributing factor there."

Q IT UP



One of the most productive wide receivers in recent NFL history, **Anquan Boldin** returns to the NFC West after spending three seasons with the Baltimore Ravens. The 10-year veteran and 3-time Pro Bowler brings big-play potential, toughness and plenty of savvy, veteran experience with him to San Francisco. Boldin is the fastest

player in NFL history to haul in his 400th, 500th and 600th career recepts. He originally entered the NFL as a 2nd round draft pick (54th overall) of the Arizona Cardinals in 2003. Boldin started his NFL career in spectacular fashion, by setting the NFL rookie records for most recepts. (101) in a season and most rec. yds. in the first game of a career (217), on his way to earning NFL Offensive Rookie of the Year and Pro Bowl honors.

QB COLIN KAEPERNICK ON BOLDIN

"He's a savvy guy. He's played in a lot of games. He knows what the defense is doing. He knows where the weak spots in the defense are and where he wants to get to."

Boldin's 2013 Highlights...

 Registered team-highs in recepts. (6) and rec. yds. (56), and had 1 TD at NO (11/17).

Player

3. Torry Holt

1. Marvin Harrison

2. Andre Johnson

4t. Anguan Boldin

Wes Welker

- Recorded his 800th career recept vs. Arz. (10/14). Became the 4th fastest player in NFL history to reach the milestone.
- Finished the day with 5 recepts. for 90 yds. and 1

TD at StL (9/26). He hauled in his 2nd TD of the season, and 60th of his career, on a 20-yd. TD pass from QB Colin Kaepernick.

10/16/06

• Hauled in 13 recepts. for 208 yds. and 1 TD. There have been only three 10+ catch, 200+ yd. receiving performances on Kickoff Weekend in NFL history and Boldin has two of them. In his NFL debut with the Arizona Cardinals, Boldin had 10 recepts. for 217 yds. and 2 TDs at Det. (9/7/03). The only other player with such a game on Kickoff Weekend is Dallas' Frank Clarke, who had 10 recepts. for 241 yds. and 3 TDs on 9/16/62

MOST SINGLE-GAME RECEPTS. Date Opp. Yds. 9/23/07 at Bal. 14 9/8/13 vs. GB 13 12/23/07 vs. Atl. 13 11/16/08 at Sea. 13

vs. Chi.

FASTEST TO 800 CAREER RECEPTS.

Games

131

137

142

146

146

12

MOST SINGLE-GAME REC. YDS.				
<u>Date</u>	<u>Opp.</u>	<u>Yds.</u>		
9/7/03	at Det.	217		
9/8/13	vs. GB	208		
11/16/08	at Sea.	186		
9/23/07	at Bal.	181		
10/9/05	vs. Car.	162		
12/23/07	vs. Atl.	162		

- Boldin's 208 rec. yds. set the 49ers franchise record for most rec. yds. on opening day. The previous mark of 169 rec. yds. was held by WR Jerry Rice vs. LA (9/5/94).
- Is the first 49er to register at least 10 recepts. in a game since TE Vernon Davis notched 10 recepts. for 102 yds. vs. Ten. (11/8/09).
- His 208 rec. yds. are the 2nd-most in a single-game in his career and his 13 recepts. are t-2nd most in a single game.

Boldin's Career Highlights...

- Is the fastest player in NFL history to record 600 career recepts., reaching the milestone on 9/26/10 vs. Cle. in his 98th-career game, four games faster than the Colts' Marvin Harrison (102).
- Also holds the NFL record for the fastest totally 500 career recepts., reaching the milestone on 12/14/08 vs. Min. in his 80th-career game, nine games faster than Denver's Lionel Taylor (89 games).
- Was the fastest in NFL history to reach 400 career recepts., connecting against Atl. (12/23/07) in his 67th-career game, five games faster than the previous record holder (Hall of Famer Kellen Winslow Sr.).
- Recorded the 700th recept. of his career at Cle. (12/4/11), reaching the milestone in his 123rd game (3rd fastest all-
- time: Marvin Harrison 114 and Andre Johnson 120).
 Finished his Cardinals career as the franchise's all-time recepts. leader (586, since broken by Larry Fitzgerald).
 Also ranks 3rd in rec. yds. (7,520) and 5th in rec. TDs (44).
- In 2003, set NFL rookie records for the most pass recepts. (101), most rec. yds. in the first game of a career (217) and the Cardinals' then single-season recepts. record (101) en route to Offensive Rookie of the Year honors.
- Reached the 4,000-yd. rec. mark in his 48th career game and became the 3rd-fastest player in NFL history to reach the milestone behind Lance Alworth (42) and Randy Moss (47); Charley Hennigan and Jerry Rice also did it in 48 games.
- Despite missing two games in the middle of the 2005 season, caught 102 passes, breaking his previous personal best and franchise record of 101 (2003).
- Boldin joined Pro Football Hall of Famer James Lofton (1978) and Terrell Owens (2004) as the only players in NFL history with 3 TD recepts. in the first home game of a season with a new team.
- Won his first Player of the Week Award (Week 3, 2010);
 He was the first Baltimore wide receiver to win Offensive Player of the Week since Qadry Ismail in 1999 (Week 14).
- Is the Ravens' all-time playoff leader in recepts. (38) rec. yds. (616) and TD recepts. (6).

HEAD COACH JIM HARBAUGH ON BOLDIN

"Everything we've seen has been A-plus. What he's done in his career and then the time he's been with us has been outstanding. Very serious about winning. Very serious about football. I admire that about him."

OFFENSIVE COORDINATOR GREG ROMAN ON BOLDIN

"From the first day Anquan got in the NFL, he just lit it up. I just think it's a combination of things. The guy is a straight football player. And he's got great natural instincts. He's strong, competitive, very strong-willed, very competitive to doing his job. You can sense in him that it means a tremendous amount to him. Anytime he gets an opportunity to do his job and help his team, that really goes a long way towards his success and the type of makeup and character he has. Physically, he's extremely gifted, maybe even unique as you were alluding to, just how strong he can play. But, as athletic as he is, he's really got a unique skill set and it allows him to do things a lot of wide receivers can't do."

MOST VALUABLE PROTECTORS

Highlights on the O-Line...

- Provided excellent blocking for the offense to gain 212 rushing yds. at Jax. (10/27). It marked the fourth-highest rushing total in the NFL this season. Also, did not allow a single sack of QB Colin Kaepernick.
- Paved the way for RB Frank Gore to gain 101 rushing yds. vs. Arz. (10/13). Dominated the line of scrimmage on an 18-play, 89-yd. drive that was capped off by a 6-yd. TD run by RB Kendall Hunter.
- Provided running lanes for the offense to gain a season-high 219 yds. on the ground at StL (9/26). It marked the first time the 49ers had three different RBs score a rushing TD in the same game since 12/2/01 vs. Buf. (Garrison Hearst, Fred Beasley and Paul Smith). RB Frank Gore gained 153 yds. on 20 carries (7.7 avg.).
- Helped amass the 2nd most total net yds. on opening day in 49ers franchise history with 494 yds. (404 passing yds. and 90 rushing yds.) vs. GB (9/8). Protected QB Colin Kaepernick, who threw for a career-high 412 yds. and 3 TDs.

T Joe Staley...



Tasked with the duty of protecting the quarter-backs' blind side, Joe Staley has excelled in his role since being selected as the second of San Francisco's two 1st-round draft picks in 2007. He has been honored with Second-Team AP All- Pro selections in 2011 and 2012, and was also selected to the Pro Bowl in 2011 and '12. He was part

of an offensive line that helped the team rush for 2,491 yards in 2012, ranking 4th in the NFL. As a rookie, he started all 16 contests at right tackle before switching to left tackle in his second year. A product of Central Michigan, Staley became the first player in school history to be drafted in the 1st round of the NFL Draft.

G Mike Iupati...



Mike Iupati has made a name for himself in just three seasons, being named AP First-Team All-Pro in 2012 and earning a starting spot on the NFC Pro Bowl roster. A mild and polite native of American Samoa, Iupati plays with a nasty mean streak on the field. He has started all 58 games, and all five postseason contests, since his rook-

ie year in 2010. Selected 17th overall in the 2010 NFL Draft, Mike Iupati showcased his rare combination of size and athleticism as he was named the team's starting left guard during training camp his rookie season. Iupati, along with T Anthony Davis, are two of only four members of the 2010 NFL Draft class to start every game from 2010-12 (Jax. DT Tyson Alualu & Sea. S Earl Thomas).

C Jonathan Goodwin...



Jonathan Goodwin is in his second season with the 49ers after spending five seasons with the New Orleans Saints. A smart and savvy veteran heading into his 12th season, Goodwin is responsible for all the calls and adjustments made by the offensive line. In the heart of the trenches his durability is unquestioned, starting the last 80 regular season games in which he has appeared.

He was selected to the Pro Bowl following the 2009 season and was a member of the New Orleans Saints Super Bowl XLIV Championship Team.

G Alex Boone...



In just four seasons, Alex Boone has developed into a Pro Bowl alternate at guard after originally signing as a rookie free agent tackle with the 49ers, in 2009. That year, he spent the entire season on the team's practice squad. When Boone reported to mini-camp the following year, he had lost 40 pounds of fat and replaced it with 25

pounds of lean muscle. He competed at both right and left tackle, and eventually proved his worth as he earned a spot on the 53-man roster. In 2011, Boone entered each game in short-yardage situations, and contributed on special teams. He was rewarded with a four-year contract extension on December 8, 2011, that runs through 2015. Boone became solidified as the starting right guard in 2012, and was part of a 49ers offensive line that used the same five starters for all 16 games and was regarded by most as the best unit in the league.

T Anthony Davis...



Armed with tremendous size, strength, and athleticism, Anthony Davis made an immediate impact at right tackle as a rookie after being selected with the 11th overall pick in the 2010 NFL Draft. Last season, Davis was recognized by his fellow offensive linemates as they selected him the 2012 recipient of the Bobb McKittrick Award,

given annually to the 49ers offensive lineman who best exemplifies the dedication, excellence and commitment of its namesake. Davis, along with fellow offensive lineman G Mike lupati, are two of only four members of the 2010 NFL Draft class to start every game from 2010-12 (Jax. DT Tyson Alualu & Sea. S Earl Thomas). They became just the third set of rookies to start every game on the offensive line since the 16-game schedule was instituted in 1978.



WINNING THE BATTLE

One of the biggest momentum swings in the game today comes from turnovers. Since 2011, the 49ers have won the turnover battle in 28 of 42 games under head coach **Jim Harbaugh**, and have posted a record of 24-3-1 in such games.

Since 2011, the 49ers have posted a +43 turnover differential, ranking 2nd in the NFL. San Francisco also ranks 1st in the NFL with just 41 giveaways and t-4th with 84 takeaways during that time span.

	2011-13 NFL TURNOVER DIFFERENTIAL LEADERS							
		Takeaways		Giveaways				
	<u>Team</u>	Fum.	<u>INTs</u>	<u>Total</u>	Fum.	<u>INTs</u>	<u>Total</u>	Diff.
1.	New England	39	55	94	17	28	45	+49
2.	San Francisco	36	48	84	21	20	41	+43
3.	Chicago	39	58	97	21	44	65	+32
4.	Seattle	32	56	88	26	30	56	+32
5.	Green Bay	17	53	70	19	26	45	+25

2013 HIGHLIGHTS:

- San Francisco has scored 105 points off of 21 takeaways this season, which ranks 1st in the NFL for most points scored off of takeaways.
- The 49ers have registered 18 takeaways over the past seven games and have converted each one into points (11 TDs, 7 FGs).
- San Francisco forced 2 turnovers in the season opener vs. GB (9/8). LB **NaVorro Bowman** stripped the ball from Packers RB Eddie Lacy and CB **Tarell Brown** picked up the loose ball, marking his first career FR. Rookie S **Eric Reid** notched his first career INT, becoming the first 49ers rookie to register an INT in their first game since both DB **Don Griffin** and CB **Tim McKyer** each registered an INT at TB (9/7/86).
- S **Eric Reid** registered his 2nd INT of the season at Sea. (9/15), picking off a pass by Seahawks QB Russell Wilson. According to the Elias Sports Bureau, Reid is the only 49ers rookie, since the merger in 1970, to register an INT in each of the team's first two games.

BALL SECURITY

Since 2011, the 49ers have done a great job taking care of the football. San Francisco has committed just 41 turnovers, ranking 1st in the NFL, over that time span. In 42 games under head coach Jim Harbaugh, the 49ers have not committed a turnover in 17 games, ranking 1st in the NFL, and has posted a 15-1-1 record such games.

SINCE 2011...

- San Francisco has committed just 41 turnovers, ranking 1st in the NFL over that time span.
- The 49ers have thrown just 20 INTs, the fewest in the NFL.
- San Francisco has lost 21 fumbles, ranking t-7th in the league.
- The 49ers did not commit a turnover in 6 consecutive regular season games (12/4/11 through 9/9/12), setting a franchise record.

THE RUN DOWN

Since 2009, the 49ers run defense has been one of the most stout groups in the NFL. From 2009-13, the Niners rank 1st in the NFL in opposing rushing average per carry at 3.62 yds.

OPP. RUSHING AVG. PER CARRY, NFL (2009-13) Team Avg. 1. San Francisco 3.62 2. Baltimore 3.72 3. Pittsburgh 3.76 4. New York Jets 3.80 5. Miami 3.92

- The 49ers defense forced 2 turnovers at StL (9/26), converting both takeaways into TDs. S **Donte Whitner** notched his first INT of the season, 9th of his career, picking off QB Sam Bradford in the end zone. The INT led to a 34-yd. TD run by RB **Frank Gore**. LB **NaVorro Bowman** stripped Bradford on a sack and the lose ball was picked up by DT **Tony Jerod-Eddie**. RB **Anthony Dixon** scored on a 1-yd TD run two plays later.
- San Francisco forced 4 turnovers vs. Hou. (10/6), all of which led to points. CB Tramaine Brock led the way with 2 INTs, one of which he returned for a TD. DT Tony Jerod-Eddie recorded his first-career INT and became the first 49ers defensive lineman to register an INT since DT Ray McDonald returned an INT 31 yds. for a TD at Car. (10/24/10). S Donte Whitner tallied his first FF and FR of the season, stripping the ball from Texans RB Ben Tate.
- The 49ers defense forced 4 turnovers vs. Arz. (10/13). S Eric Reid and CB Carlos Rogers eached registered an INT. LB Patrick Willis forced a crucial fumble on Cardinals WR Larry Fitzgerald late in the 3rd qtr. and the loose ball was recovered by Reid. On the Cardinals ensuing drive, LB Corey Lemonier notched his first career FF and the ball was recovered by LB NaVorro Bowman.
- San Francisco tallied 2 takeaways at Ten. (10/20) and coverted both into TDs. CB Tramaine Brock notched his career-high 3rd INT of the season. On the ensuing drive, RB Frank Gore scored on a 1-yd. TD run. Titans RB Darius Reynaud muffed a punt that WR Kassim Osgood recovered in the end zone for a TD.
- LB Patrick Willis forced a fumble on Jaguars TE Marcedes Lewis at Jax. (10/27) and LB Dan Skuta scooped up the loose ball and returned it 47 yds. for a TD.
- The 49ers forced 2 takeaways vs. Car. (11/10), with each leading to a FG by K Phil Dawson. S. Eric Reid registered his first-career special teams FR and CB Tramaine Brock notched his 4th INT of the season.
- San Francisco forced 3 takeways at NO (11/17), which led to 17 points. S Bubba Ventrone recovered a muffed punt on special teams, LB Ahmad Brooks notched his first INT of the season and QB Colin Kaepernick helped cause a fumble out of the end zone following an INT.

NOWHERE TO RUN

The 49ers run defense has been one of the strong points on the defensive side of the ball. Since 2010, the Niners rank 1st in the NFL by allowing only 3.62 yds. per rush on first down.

FIRST DOWN, NFL (2010-13)				
	<u>Team</u>	AVG.		
1.	San Francisco	3.62		
2.	Minnesota	3.68		
3.	New York Jets	3.75		
4.	Pittsburgh	3.79		
5.	Baltimore	3.87		

RUSHING DEFENSE ON

RUSHING DEFENSE ON SECOND DOWN, NFL (2010-13)

	<u>Team</u>	<u>Avg.</u>
1.	San Francisco	3.67
2.	Pittsburgh	3.70
3.	Miami	3.75
4t.	New York Jets	3.80
	Baltimore	3.80

After allowing only 3.62 yds. per rush on first down, the 49ers are just as stout on second down, allowing just 3.67 yds. per rush, ranking 1st in the NFL.

CONSISTENCY COUNTS

Since 2011, the 49ers rank 1st in the NFL, allowing just 90.0 rushing yds. per game. In 2012, San Francisco limited opponents to just 94.2 rushing yds. per game, ranking 4th in the NFL. In 2011, the 49ers defense ranked 1st in the NFL in rushing yds. allowed per game (77.3).

Their excellence in this regard is nothing new for the Niners as they rank 2nd in the league in that category since 2009, with a 93.0 avg. The team also leads the league in that span in rushing yds. allowed per carry (3.62).

After finishing 3rd in the NFL in opposing rushing yards per carry at 3.64 in 2009, the Niners ranked 2nd in the NFL in 2010, allowing 3.46 yds. per carry. In 2011, the 49ers allowed just 3.50 yds. per carry, ranking 1st in the NFL. In 2012, the 49ers ranked 3rd in the NFL allowing just 3.70 yds. per carry.

OPP. RUSHING YA PER GAME, NFL (20		OPP. YARDS PER CARRY, NFL (2011-13)		
Team Ru	ısh YPG	<u>Team</u>	Avg.	
1. San Francisco	90.0	1. San Francisco	3.68	
2. Houston	102.0	2. Baltimore	3.77	
3. Pittsburgh	102.4	3. Denver	3.85	
4t. Denver	104.9	4. New York Jets	3.89	
Cincinnati	104.9	5. Minnesota	3.93	

OPP. RUSHING YA	-	OPP. YARDS PER CARRY, NFL (2009-13)		
<u>Team</u> R	ush YPG	<u>Team</u>	<u>Avg.</u>	
1. Pittsburgh	91.1	1. San Frai	ncisco 3.62	
2. San Francisco	93.0	2. Baltimor	re 3.72	
3. Baltimore	100.9	3. Pittsburg	gh 3.77	
4. Minnesota	102.0	4. New Yor	k Jets 3.80	
5. New York Jets	103.8	5. Miami	3.92	

NO FLY ZONE

The 49ers have one of the best pass defenses in the NFL. Opposing teams are averaging just 235.0 gross passing yds. per game, which ranks 4th in the NFC. The Niners are also 4th in the conference with 58 passes defensed.

LOWEST OPPONENT PASSER RATING, NFL

	<u>Team</u>	<u>Rate</u>
1.	Seattle	68.7
2.	Kansas City	70.7
3.	Cincinnati	74.0
4.	San Francisco	74.8
5.	New Orleans	75.3
$\overline{}$		

A big reason why the 49ers are stifling passing attacks is the play of opposing quarterbacks. The 49ers defense is holding quarterbacks to an avg. passer rating of 74.8, ranking 4th in the NFL.

PASSING YDS. ALLOWED PER

GAME, NFC

5. New York Giants 248.4

YPG

200.6

212.1

232.2

235.0

<u>Team</u>

3. Carolina

2. New Orleans

4. San Francisco

1. Seattle

STOPPING FAMILIAR FOES

San Francisco's run defense since 2009 has been remarkable, especially against the NFC West. It is tough in the NFL to beat the same team twice in a season, let alone limit their offensive production on the ground each game. The Niners have been able to limit their divisional opponents rushing efforts, leading the NFL in numerous run defense categories.

- Since 2009, the 49ers defense has only allowed 2,278 yds. rushing vs. their own division, ranking 1st in the NFL over that time span.
- The 49ers also rank 1st in the NFL in rushing yds. per game allowed vs. their own division, giving up only 84.4 yds. per game and only allow a 3.53 avg. per carry, which ranks 1st in the NFL.
- Since 2009, the 49ers have allowed just 12 rushing TDs against division opponents, ranking t-2nd in the NFL.

	RUSH DEFENSE VS. OWN DIVISION (2009-13)					
	<u>Team</u>	<u>Games</u>	Atts.	<u>Yds.</u>	Yds./Game	
1.	San Francisco	27	646	2,278	84.4	
2.	Pittsburgh	26	644	2,370	91.2	
3.	Seattle	27	653	2,583	95.7	
4.	Minnesota	27	699	2,619	97.0	
5.	Baltimore	28	738	2,743	98.0	

Since 2009, the 49ers defense has been particularly aggressive when playing its divisional opponents, allowing an average of only 15.7 points per game.

The 49ers rank 3rd in the NFL and 1st in the NFC allowing just 15.7 points per game within a team's own division, since 2009.

POINTS PER GAME ALLOWED VS. OWN DIVISION (2009-13)					
	<u>Team</u>	<u>PA</u>	PPG Allowed		
1.	Baltimore	410	14.6		
2.	Pittsburgh	405	15.6		
3.	San Francisco	424	15.7		
4.	Seattle	432	16.0		
5	Green Bay	501	18.6		

While limiting points against their divisional foes, the 49ers defense racked up 82 sacks since 2009, a total that ranks 3rd in the NFL for teams playing within their division during that time span.

DT **Justin Smith** leads the team with 14.0 sacks against divisional opponents since

SACKS VS. OWN DIVISION (2009-13)

	<u>Team</u>	<u>Sacks</u>
1.	St. Louis	90
2.	New England	86
3.	San Francisco	82
4.	Minnesota	78
5.	Detroit	77

2009, ranking 21st in the NFL and 1st among defensive tackles.

FORCING THE ISSUE

The 49ers have been a physical force over the past five seasons, stripping the ball from QBs and ball carriers alike. With 71 FFs dating back to 2009, the 49ers rank t-3rd in the NFL during that span.

Since 2009, All-Pro LB **Patrick Willis** leads the team with 13 FFs, which ranks t-9th in the

(2009-13)				
	<u>TEAM</u>	FF		
1.	Chicago	93		
2.	New York Giants	76		
3t.	San Francisco	71		
	New England	71		
5	Minnesota	67		

FORCED FUMBLES. NFL

NFL, and t-4th among LBs, over that time span. LB **Ahmad Brooks** has registered 9 FFs while DT **Justin Smith** has tallied 6 FFs, which ranks t-1st among DTs (Cin. DT Geno Atkins - 6; Atl. DT Jonathan Babineaux).

MR. EVERYTHING



Arguably the greatest linebacker in the game today, **Patrick Willis**' sheer athleticism and knack for the football make him an annual candidate for NFL Defensive Player of the Year. His superman-like performances week-in and week-out have contributed to the six-time All-Pro leading the NFL in tackles on multiple occasions. As the

11th-overall selection in the 2007 NFL Draft, Willis made an immediate impact as a rookie, earning First-Team All-Pro, Pro Bowl and NFL Defensive Rookie of the Year honors. He has continued to build a resume that is destined for Canton. Not only has Willis been named All-Pro ever year of his career, but he has also earned Pro Bowl recognition each season, becoming the only 49er to earn Pro Bowl honors in each of their first six seasons. A team captain in 2012, he ranked 2nd on the team in tackles (171) and finished the season with 9 PDs, 2 FFs and 1 FR. The leader of the 49ers defense was rewarded with a five-year contract extension that will keep him in the Bay Area through 2016.

Willis' 2013 Highlights...

- Registered 12 tackles and 1 PD at NO (11/17).
- Recorded 11 tackles and 1.0 sack of QB Cam Newton vs. Car. (11/10).
- Registered 8 tackles and forced a fumble by Jaguars TE Marcedes Lewis in the 4th qtr. at Jax. (10/27). The loose ball was recovered by LB Dan Skuta and returned 47 yds. for a TD.
- Recorded 8 tackles and forced a fumble by WR Larry Fitzgerald vs. Arz. (10/13). It marked his 15th career forced fumble. The turnover led to a 6-yd. TD run by RB Kendall Hunter.

Willis' Career Highlights...

- Became the first player in franchise history to be selected as an All-Pro in each of his first 6 seasons (First-Team - 2007, 2009-12; Second-Team - 2008).
- A six-time Pro Bowl selection (2007-12), was the only rookie to earn All-Pro honors in 2007 as he was named the AP Defensive Rookie of the Year. He became first 49ers defensive rookie to make the Pro Bowl and first-team All-Pro since CB Ronnie Lott in 1981. He joined CB Bruce Taylor (1970), DT Dana Stubblefield (1993) and DT Bryant Young (1994) as 49ers who have won the Defensive Rookie of the Year award.

- Is one of just 17 players in NFL history to be selected to the Pro Bowl in each of their first 6 seasons and just the second active player (Cle. T Joe Thomas).
- Became the first 49er since S Ronnie Lott to be selected to the Pro Bowl in each of his first 4 seasons. After being selected to the Pro Bowl as a starter following the 2012 season, Willis is the only 49er to have been named to the Pro Bowl in his first six NFL seasons.
- According to NFL GSIS Gamebooks, Willis has tallied the second most tackles since 2007.
- Is 1 of just 11 players with 15.0 sacks and 5 INTs since 2007.
- Was named Defensive Rookie of the Month for October 2007 after totaling 43 tackles, and for December after amassing 53 stops, 3.0 sacks, 1 FF and 1 PD.
- In 99 starts, Willis has tallied 10-or-more tackles in 64 games and 20-or-more stops in 4 contests.
- Was one of three NFL rookies (49ers T Joe Staley and Browns T Joe Thomas) in 2007 to line up for every single snap.
- According to statistics compiled by Elias Sports Bureau, his 174 total tackles in 2007 led the NFL by more than 30 tackles, his 141 stops in 2008 ranked 2nd (behind Browns D'Qwell Jackson's 154 tackles) and his 152 tackles in 2009 ranked 1st. Finished with 128 tackles in 2010, ranking 9th in the NFL.

MOST TACKLES, NFL, 2007-PRESENT (Statistics taken from NFL Gamebook)

	Player	<u>G</u>	<u>Total</u>	Solo	<u>Ast</u>
1.	London Fletcher, Was.	106	914	596	318
2.	Patrick Willis, SF	100	867	666	201
3.	Chad Greenway, Min.	106	842	587	255





THE QUINTESSENTIAL PRO



A relentless and explosive defender, two-time All-Pro Justin Smith anchors the 49ers defensive front. Nicknamed "Cowboy" for his blue-collar, Midwestern approach to his job, Smith is widely recognized as a leader in the locker room. In 2012, he was named Second-Team AP All-Pro at two different positions (DT & DE) after registering.

130 tackles, 3.0 sacks, 1 FR and 2 PDs. His efforts also earned him his 4th straight Pro Bowl selection. In 2011, Smith posted 7.5 sacks and became just the third player in franchise history to register at least 6.0 sacks in four consecutive seasons. Since joining the 49ers in 2008, he has recorded 34.5 sacks and ranks 1st in the NFL among defensive tackles over that span. Smith's 34.5 sacks also rank 2nd in franchise history among DTs to Dana Stubblefield (46.5). In 2010, he tied his career high with 8.5 sacks, matching the total from his rookie year in 2001. Smith was rewarded with a two-year contract in June of 2013 that will keep him in red and gold through 2015.

HEAD COACH JIM HARBAUGH ON SMITH

"Justin Smith has been a quintessential pro, every single day."

Smith's 2013 Highlights...

 Registered 2.0 sacks at Ten. (10/20), marking his first multi-sack game of the season.

After his performance vs. the Giants in 2011 (11/13/11), Smith earned praise from various outlets, including San Jose Mercury News Columnist Tim Kawakami, who compared Smith with Yankees closer and future Hall of Famer Mariano Rivera, stating:

"Every serious playoff team needs an intimidating closer, and the 49ers have their guy in dominant form. Large fellow. Inspires his teammates. Weighs almost 300 pounds. Takes the game over when the drama builds and the stadium shakes...On a team that continues to rise to the NFL summit, Smith is the foundation, the quiet standard-bearer and undeniable tone-setter."

Two times in 2011, Smith came up big for the 49ers by making defensive MVP-like plays. First, at Phi. (10/2/11), Smith sealed the victory by punching the ball loose from Eagles speedy wideout Jeremy Maclin to cap off a 20-pt. come-from-behind win. And again vs. NYG (11/13/11), on 4th down, Smith stuck his paw in the air to bat down Eli Manning's last attempt and once again cap off the victory for the Niners.

• With 7.5 sacks in 2011, Smith became just the 3rd player in franchise history to register at least 6.0 sacks in four consecutive seasons.

MOST CONSECUTIVE SEASONS WITH 6.0-OR-MORE SACKS, FRANCHISE HISTORY

	<u>Player</u>	<u>Seasons</u>	<u>Sacks</u>
1.	Charles Haley	6 seasons	1986-91
2t.	Justin Smith	4 seasons	2008-11
	Dwaine Board	4 seasons	1983-86

LB PATRICK WILLIS ON SMITH

"Justin's a consummate team player. I told him on the sidelines, series after series, how much I respect him. I think he'll be one of the best players I'll have ever played with in my life and it's been a pleasure playing with him. Week-in and weekout he comes to play. He practices hard in practice and goes hard on Sundays. He's a tremendous player."

DT Justin Smith has earned the reputation as an Iron Man with a motor that never stops. With his unassuming, workman-like attitude, Smith shows up each and every Sunday ready to leave everything he has on the field. In 2010, Smith's effort was recognized as he was the recipient of the team's Hazeltine Iron Man Award and the Ed Block Courage Award.

Smith's Career Highlights...

- Four-time Pro Bowl selection (2010-2013).
- Dating back to his rookie season in 2001, Smith had started 185 consecutive games. At the time, the consecutive starts streak led all defensive linemen and ranked 3rd among all NFL players.
- Since 2001, leads all defensive linemen in tackles according to Gamebook statistics.

NFL TOTAL TACKLE LEADERS AMONG DL SINCE 2001 BASED ON GAMEBOOK STATISTICS

	<u>Player</u>	<u>Tackles</u>
1.	Justin Smith, SF	826
2.	Jason Taylor, Mia.	582
3.	Pat Williams, Min.	573
4.	Demarcus Ware, Dal.	558
5.	Kelly Gregg, Bal./KC	553

- Tied his career high with 8.5 sacks in 2010.
- Ranks 2nd on the 49ers with 34.5 sacks since joining the team in 2008.
- In 2012, Smith was named the winner of the Len Eshmont Award, given to the that best exemplifies the "inspirational and courageous play" of Len Eshmont. He was also named AP Second-Team All-Pro (DT), AP Second-Team All-Pro (DE), and a starter in the Pro Bowl.





UN-BO-LIEVABLE



Talent, hustle, toughness and determination are all attributes 49ers linebacker **NaVorro Bowman** has displayed during his first three seasons in the NFL. He was named First-Team All-Pro in both 2011 and 2012, and was selected to his first Pro Bowl in 2012. A rock in the middle of the 49ers defense, he led the team in tackles in each of the

MOST TACKLES, NFL, 2013

(Statistics taken from NFL Gamebook)

Vontaze Burfict, Cin.

DeMeco Ryans, Phi.

NaVorro Bowman, SF

Paul Posluszny, Jax.

Luke Kuechly, Car.

Kiko Alonso, Buf.

4t. Erin Henderson, Min.

7t. D'Qwell Jackson, Cle.

Sean Lee, Dal.

Tackles

118

112

96

93

93

90

88

87

87

last two seasons. On November 27, 2012, Bowman was rewarded with a five-year contract extension through 2018, solidifying one of the league's most talented linebacking groups for years to come. Growing up in the crime-infested neighborhood of District Heights, MD, Bowman relied on sports and a strong support system to keep him pointed in the right direction. He now shares his insights with the youth of the Bay Area and his hometown.

Player

Bowman's 2013 Highlights...

- Has recorded the 6th most tackles (90) in the NFL this season according to Gamebook statistics.
- Registered a teamhigh 16 tackles at NO (11/17).
- Recorded a teamhigh 13 tackles vs. Car. (11/10).
- Registered a teamhigh 14 tackles and 1 PD at Jax. (10/27).
- Tied for a team-high 10 tackles and recovered a fumble caused by LB Corey Lemonier vs. Arz. (10/13). The turnover led to a FG by K Phil Dawson. It marked his 4th-career FR.

10t. Three Players

- Registered 12 tackles and anchored a 49ers defense that held the Texans to 3 points vs. Hou. (10/6).
- Recorded 9 tackles, 4 tackles for loss, a career-high 2.0 sacks and forced a fumble by Rams QB Sam Bradford that was recovered by DT Tony Jerod-Eddie at StL (9/26). RB Anthony Dixon found the end zone with a 1-yd. TD run two plays later.
- Notched his 2nd-career FF, stripping the ball from Packers RB Eddie Lacy (9/8). The loose ball was scooped up by CB Tarell Brown, marking his first-career FR. The takeaway led to a 10-yd. TD pass from QB Colin Kaepernick to WR Anguan Boldin.

Bowman's Career Highlights...

- Named 1st Team AP All-Pro in 2011 and 2012.
- Named an alternate for the 2012 Pro Bowl and starter in the 2013 Pro Bowl.
- Named Defensive Player of the Year by the Dallas Morning News' Rick Gosselin, and led the team in tackles with 173 in 2011.
- Tallied a career-high 12 games with 10+ tackles in 2012.
- Led the team with a career-high 19 tackles at Sea. (12/23).
- Recorded 1 FR vs. Arz. (11/20/11), registering his 3rd career FR and first on special teams.
- Recorded his 1st career FR at Phi. (10/2/11).

HEAD COACH JIM HARBAUGH ON BOWMAN

"Just one of those rough, tough football guys who does what he communicates, what he has to communicate. Smart, intelligent football player, and just plays the game all out, all the time. Constant hustle, hustling at all times. Heck of a ball player."



SECOND-ARY TO NONE

S Donte Whitner...



Donte Whitner's athletic career almost ended before it even had a chance to start. When he was just 6 years old, he was hit by a car while chasing a ball into the street. With multiple fractures in both legs, doctors told his mother that he would never be able to walk normal again. Donte has used that story as motivation throughout his life

to prove the doubters wrong. A first-time Pro Bowler in 2012, he recorded a career-high 119 tackles and 2 forced fumbles, while also scoring on a 42-yard interception return in New Orleans. In 2011, Whitner's first with the 49ers, he won the Garry Niver Award, which is given to the player who displays the most professionalism and cooperation in dealing with media. He was originally selected 8th overall in the 2006 NFL Draft by Buffalo and went on to help the Bills finish in the top 10 in pass defense in three of his five years (7th in '06, 2nd in '09, 3rd in '10) with the team.

Whitner's 2013 Highlights...

- Registered 7 tackles and a team-high 3 PDs at NO (11/17).
- Registered 8 tackles vs. Arz. (10/13).
- Recorded an INT in the end zone at StL (9/26). The turnover led to a 34-yd. TD run by RB Frank Gore.
- Registered 9 tackles at Sea. (9/15).

CB Carlos Rogers...




All-Pro Carlos Rogers combines his veteran experience and high football IQ with a nose for the football. He has started every game since joining the 49ers, recording 8 INTs and 2 TDs in three years. In 2012, Rogers tallied 69 tackles and recovered three fumbles. In 2011, he earned 2nd-Team AP All-Pro honors and his first Pro Bowl selection as

a starter. Rogers entered the NFL as the 9th overall pick in the 2005 draft by Washington, and went on to play six seasons for the Redskins, before signing a one-year contract with the 49ers in 2011. The Niners re-signed Rogers to a four-year contract on March 16, 2012, which runs through the 2015 season.

Rogers' 2013 Highlights...

 Tied for a team-high 10 tackles and recorded an INT on a pass intended for WR Larry Fitzgerald vs. Arz. (10/13). The turnover led to a FG by K Phil Dawson.

CB Tarell Brown...



Tarell Brown has become a mainstay in the 49ers secondary since taking over a starting role at cornerback in 2011, having started all 38 games since that time. Over the past three years, Brown has recorded 6 interceptions, 2 fumble recoveries and 35 pass break-ups, and logged a career-high 59 tackles, in 2012. Brown is known for possess-

ing a tremendous work ethic, a trait that helped him overcome a significant amount of adversity throughout his young life. Following his rookie season, Brown was presented with the team's coveted Thomas Herrion Award, which is given to a player, by the coaching staff, who has taken advantage of every opportunity, turned it into a positive situation and made their dream into a reality.

Brown's 2013 Highlights...

- Recorded a team-high 3 PD vs. Arz. (10/13).
- Registered 8 tackles and a team-high 5 PD at StL (9/26).

CB Tramaine Brock...



Tramaine Brock made the 49ers opening day roster in 2010, becoming the first undrafted rookie free agent to do so in five seasons. Now entering his 4th professional season, not only does he continue to contribute on the 49ers special teams units, having led the team in production points (681) and tackles (15) in 2012, but he has also

evolved into a playmaker on defense. A converted strong safety out of Belhaven University, Brock only played a dozen snaps at cornerback during his collegiate career, which also included stops at Mississippi Gulf Coast Junior College and the University of Minnesota.

Brock's 2013 Highlights...

- Intercepted Panthers QB Cam Newton and returned the INT 41yds. The takeaway led to a 25-yd. FG by K Phil Dawson.
- Recorded an INT at Ten (10/20). The takeaway led to a 1-yd. TD run by RB Frank Gore.
- Making his first career start, recorded 2 INTs and totaled 31 return yds. vs. Hou. (10/6). Intercepted the first pass of the game from Texans QB Matt Schaub and returned the pick 18 yds. for a TD. The two takeaways resulted in 14 pts.

S Eric Reid...

Eric Reid kicked off his NFL career with a bang, tallying an INT in each of the 49ers first two games, becoming the first rookie in franchise history to do so since the merger in 1970, according to



the Elias Sports Bureau. A starter for the LSU Tigers since 2011, Eric Reid earned All-America honors and was a member of the All-SEC Academic Honor Roll in 2011 and 2012. Named a permanent captain by his teammates in 2012, he was a key member of an LSU defense that ranked among the nation's best in points allowed, total

yards and rushing yards. Reid became just the second LSU safety to be selected in the first round of the NFL Draft, joining S LaRon Landry, who was selected sixth overall by Washington in the 2007 NFL Draft.

Reid's 2013 Highlights...

- Recovered a muffed punt vs. Car. (11/10). The takeaway led to a 43-yd. FG by K Phil Dawson.
- Recorded 9 tackles and 2 PD vs. Jax. (10/).
- Registered 7 tackles and an INT vs. Arz. (10/13). Returned the INT 53 yds. to the ARZ 7-yd. line, setting up a FG by K Phil Dawson.
- Had 9 tackles vs. Hou. (10/6).
- Intercepted QB Russell Wilson at Sea. (10/6).
- Recorded 7 tackles, his first 1st career INT and 1 PD vs. GB (9/8).



SPECIAL TEAMS LEE-DER



Facing the constant challenge of punting through the unpredictable weather conditions at Candlestick Park, **Andy Lee** is making his case as one of the NFL's best punters, He has the 3rd-highest net punting avg. in NFL history (39.5) and ranks 4th all-time in gross avg. (46.1). Since being drafted in the 6th-round of the 2004 NFL Draft, he

has earned Pro Bowl honors in three of the past six seasons ('07, '09, '11). In 2011, Lee posted a net punting avg. of 44.0, setting the NFL single-season record. He followed it up with a 43.2 net avg. in 2012, the 3rd highest single-season total in NFL history, on his way to earning his 4th AP All-Pro selection. His athletic abilities have catapulted his name in the Niners record books as well. He is the franchise leader in punts, punting yardage, gross avg., touchbacks, punts downed inside the 20 and net avg. Lee was rewarded for his efforts with a six-year contract extension on 5/23/12, keeping him with the club through 2018.

Lee's 2013 Highlights...

- Currently ranks 3rd in the NFL with a 48.7 gross punting avg.
- Named NFC Special Teams Player of the Week for his performance at Ten. (10/20). Landed

GROSS PUNTING AVERAGE LEADERS, 2013

<u>Player</u>	<u>Avg.</u>
Brandon Fields, Mia.	49.3
Shane Lechler, Hou.	48.8
Andy Lee, SF	48.7
Marquette King, Oak.	48.7
Sam Martin, Det.	48.3
	Player Brandon Fields, Mia. Shane Lechler, Hou. Andy Lee, SF Marquette King, Oak. Sam Martin, Det.

three of his six punts inside the 20-yd. line and finished with a 43.5 net avg. Lee and helped limit Titans PR Darius Reynaud to -1 total return yds.

2013 HIGHEST SINGLE GAME PUNTING AVG.

<u>Player</u>	<u>Орр.</u>	<u>Gross Avg.</u>
 Shane Lechler, Hou. 	at Arz.	58.9
2. Tim Masthay, GB	at Bal.	54.8
3. Andy Lee, SF	at StL	54.7
4. Brandon Fields, Mia.	at Cle.	54.0
5. Matt Bosher, Atl.	vs. Sea.	53.4

• Totaled seven punts for 383 yds. at StL (9/26). Set a new NFL season-high in gross avg. (54.7), tied an NFL season-high in net avg. (52.0) and pinned the Rams inside their 20-yd. line twice. Lee and his coverage team held the speedy rookie Tavon Austin to just 19 total yds. on six returns.

Lee's Career Highlights...

- Ranks 3rd all-time in highest net avg. (39.5) and 4th in gross avg. (46.1) in NFL history.
- Set the NFL single-season record in net punting avg. (44.0) in 2011. The

NET PUNTING AVERAGE
LEADERS SINCE 1976
N N .

	<u>Player</u>	Net Avg.
1.	Thomas Morstead, NO	40.5
2.	Britton Colquitt, Den.	39.6
3.	Andy Lee, SF	39.5
4.	Brett Kern, Ten.	39.4
5.	Donnie Jones, Phi.	39.2

previous record was held by Oak. P Shane Lechler (43.9 - 2009). Followed up with a 43.2 net punting avg. in 2012, 3rd best single season avg. in NFL history.

HIGHEST SINGLE SEASON NET PUNTING AVG., NFL HISTORY

<u>Player</u>	<u>Year</u>	Net Avg.	
1. Andy Lee, SF	2011	44.0	
2. Shane Lechler, Oak.	2009	43.9	
3. Andy Lee, SF	2012	43.2	
4. Thomas Morstead, NO	2012	43.2	
5. Thomas Morstead, NO	2011	43.1	

- Since 2007, Lee ranks 1st in the NFL in net avg. (41.2) and 2nd in the NFL in gross avg. (48.0) and punts downed inside the 20 (199)
- Set an NFL record in 2007 with 42 punts downed inside the 20, and ranked 2nd in the NFL with a 47.3 gross avg. and 41.0 net avg.
- Ranks 1st in franchise history in punts (844), yds. (38,926), gross avg. (46.1), punts inside the 20 (261) and net avg. (39.5)
- Was the first 49ers rookie punter since 1957 to lead the league for the longest punt (81 yds.) of the year, in 2004.

BLUE COLLAR



A special teams ace and reserve safety, **C.J. Spillman** is armed with a knack for tracking down the ball carrier. Since being claimed off waivers by the 49ers in October 2010, Spillman has made his presence felt on special teams, having recorded 60 tackles on those units. In 2012, Spillman recorded 10 special teams tackles, ranked 2nd on

the team with 9 big plays and 3rd with 633 special teams points.

Spillman's 2013 Highlights...

- Currently ranks 1st on specials teams with 12 total tackles, 13 big plays and 542 special teams points.
- Helped limit Titans PR Darius Reynaud to -1 total return yds. on six punts at Ten. (10/20). Tied his single-game career-high with 4 tackles.
- Helped hold the speedy Tavon Austin to just 19 total yds. on 6 punt returns (3.2 avg.) vs. StL (9/26).

49ERS SPECIAL TEAMS POINTS Player Points 1. C.J. Spillman 542 2. Craig Dahl 447 3. Bubba Ventrone 420 4. Anthony Dixon 398 5. Michael Wilhoite 376

Career Highlights...

- Since 2011, leads the 49ers with 44 total special teams tackles.
- Named the 2012 49ers Blue Collar Player of the Year -Special Teams.
- Named the 2011

ACTIVE 49ERS SPECIAL TEAMS TACKLES SINCE 2011

<u>Player</u>	<u>Tackles</u>
1. C.J. Spillman	44
2. Bruce Miller	26
3. Tramaine Brock	19
4. Michael Wilhoite	18
5. Anthony Dixon	16

- All-NFC West Specialist by ESPN.com's Mike Sando.
- In 2011, led the team with 19 special teams tackles.

SPECIAL TEAMS COORDINATOR BRAD SEELY ON SPILLMAN

"I think C.J. Spillman is playing at a really high level right now, probably the best he's played since I've been here. I'm really excited about his performance in the sense that I think he's one of the top cover players in the NFL."

LOOKING GOOD, SOUNDING GREAT

WR Anguan Boldin



"Just thrilled about Anquan Boldin. I know a lot of our players have talked about, our coaches have talked about, what he brings to our team as a player, also a leader. You talk about the analogy of a salesman out there who sell their product. They meet their quota. And then there are other salesmen who meet their quota, but also coach

up other salesmen on how to meet their quota. It's a multiplying effect, guys like that have that are leaders and care about other guys doing well. Anquan Boldin is one of those types of guys."

Head Coach Jim Harbaugh

"From the first day Anquan got in the NFL, he just lit it up. I just think it's a combination of things. The guy is a straight football player. And he's got great natural instincts. He's strong, competitive, very strong-willed, very competitive to doing his job. You can sense in him that it means a tremendous amount to him. Anytime he gets an opportunity to do his job and help his team, that really goes a long way towards his success and the type of makeup and character he has. Physically, he's extremely gifted, maybe even unique as you were alluding to, just how strong he can play. But, as athletic as he is, he's really got a unique skill set and it allows him to do things a lot of wide receivers can't do."

Offensive Coordinator Greg Roman

"Everything we've seen has been A-plus. What he's done in his career and then the time he's been with us has been outstanding. Very serious about winning. Very serious about football. I admire that about him."

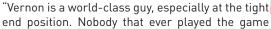
Head Coach Jim Harbaugh

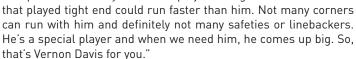
"He's a savvy guy. He's played in a lot of games. He knows what the defense is doing. He knows where the weak spots in the defense are and where he wants to get to." **QB Colin Kaepernick**

TE Vernon Davis

"I think everybody knows why Vernon is different. He's a matchup nightmare, he's a physical freak. You can do just about anything with him."

QB Colin Kaepernick





Offensive Coordinator Greg Roman

"He's a guy who can stretch the field at the tight end position. There are very few people like that who have the speed of a wide receiver and the body of a tight end. He's a security blanket against blitzes because he can get open. He's a mismatch against linebackers, total mismatch against linebackers, and a mismatch against most safeties. He's really, really important to their passing game."

ESPN Analyst and former NFL Executive Bill Polian

K Phil Dawson



"Phil's a great guy. He came in from day one and he's been a guy who's always in the weight room, working out hard. I've never seen a kicker that works out as hard as he does. Then you see him kick in practice and he takes it serious. Sometimes we tend to joke with the kickers and whatnot because they tend to get done so early and get


to go home early. But at the same time, when you see a guy like Phil put in all the work like he does when he's here, when he leaves there's no question in your mind that he's put in a great day's work."

LB Patrick Willis

RB Frank Gore

"That's what makes him great. If you look at him on the field, he looks like a rookie. Coaches have to pull him out of drills. He's trying to impress himself."

T Anthony Davis



"Frank doesn't play like he's hungry, he plays like he's starving. He runs with a lot of tenacity and resilience. Frank is smart, he's patient and he knows how to use his blocks. A lot of running backs don't set up their blocks, they just run through the hole. Frank has a knack for setting up his blocks, and he's patient enough to hit the hole at full speed while staying really low."

Former 49ers RB Roger Craig

"Every year, I'm just more and more impressed with Frank – the way he runs the football. I'm just continuously trying to get in sync with him and know the way that he runs the football and what he likes to do and just build that chemistry even further."

FB Bruce Miller

"I think he's a Hall-of-Fame running back not because he can just handle run schemes, but he's probably the best pass blocker in the league at running back. And also, he's a threat out of the backfield. So, he's a running back that can really do it all."

QB Colin Kaepernick

QB Colin Kaepernick



"I keep telling people how good of a quarterback he is. Everybody looks at how athletic he is and says he's a running quarterback. He's a quarterback first. Being able to run is just a bonus for him."

WR Anquan Boldin

"The coaches love him, the players love him. It's unique in that way, maybe, for a quarterback. You don't always see that, but I see that with Kap. He's universally respected in the locker room and loved by his teammates. People relate to him. They like his company, they like being around him and I've noticed that very much from our team."

Head Coach Jim Harbaugh

"If people had a chance to play with him and see him up close, they'll understand how good of a quarterback he actually is."

WR Anguan Boldin

LOOKING GOOD, SOUNDING GREAT

LB Corey Lemonier



"Corey Lemonier has been an ascending, improving player. I've been very pleased with the way he's performed in ballgames and in practice and he's doing a fine job."

Head Coach Jim Harbaugh

"He's got good athletic ability. He's got good speed. He's been doing a nice job picking up the defense here as a transition, which is always hard for those guys to do. He was a defensive end in college and I think he's done well, about as well as many guys that have been put in that position that I've seen."

Defensive Coordinator Vic Fangio

FB Bruce Miller

"Bruce is like our Swiss Army knife, he does everything from special teams to everything on offense. Whether it's blocking, running, catching passes, he's someone that really makes this offense go and he's a vital part of it. So, as he develops and as he continues to get better, our offense will continue to get better as well."



QB Colin Kaepernick

S Eric Reid



"Steady progress. He's gotten better and better each and every day. Overall he's just been steady. He's grown in the position, which has allowed his ability to come through more and more. He's tackled well in the games which is important for us. He's done a good job in tackling and we think he'll continue to improve as the season goes on."

Defensive Coordinator Vic Fangio

"The potential is always there. He's a guy that asks a lot of questions. He's very coachable, very humble, down-to-earth guy and you can tell he just wants to work so if he makes a mistake, he's not a repeat offender, he doesn't make the same mistake two, three, four times. Whenever you have the willingness to come out and work and you're very coachable, those are all the ingredients for a good player."

S Donte Whitner

"He's been really diligent, on it from the time he got here. It's just the way he's wired. He's not an error repeater. He takes great pride in his own personal performance and he's really smart, lot of good qualities there. I really like that about him."

Head Coach Jim Harbaugh

S C.J. Spillman



"I think C.J. Spillman is playing at a really high level right now, probably the best he's played since I've been here. I'm really excited about his performance in the sense that I think he's one of the top cover players in the NFL."

Special Teams Coordinator Brad Seely

S Donte Whitner

"Who do I respect more than Donte Whitner? Nobody. He's right up there at the very top. He's one of the best athletes at his position in his sport and I expect great things from Donte this year."

Head Coach Jim Harbaugh



LB Michael Wilhoite



"He's athletic and he competes. He has some good skills. Sometimes when I go against line-backers, it's really easy. But when I go against him, I have to approach him more like a safety because he's quick, he's fast and he's a tremendous athlete."

TE Vernon Davis

2013 SAN FRANCISCO 49ERS UNOFFICIAL DEPTH CHART

AS OF NOVEMBER 19, 2013

OFFEN	NDE					
WR	81	Anquan Boldin	84	Jon Baldwin		
LT	74	Joe Staley				
LG	77	Mike lupati	78	Joe Looney		
С	59	Jonathan Goodwin	67	Daniel Kilgore		
RG	75	Alex Boone	68	Adam Snyder		
RT	76	Anthony Davis		·		
TE	85	Vernon Davis	89	Vance McDonald	88	Garrett Celek
					46	Derek Carrier
WR	82	Mario Manningham	11	Quinton Patton	14	Kassim Osgood
FB	49	Bruce Miller	24	Anthony Dixon		
RB	21	Frank Gore	32	Kendall Hunter	24	Anthony Dixon
			23	LaMichael James		
QB	7	Colin Kaepernick	2	Colt McCoy	5	McLeod Bethel-Thompson
DEEE	ICE					
DEFEN		D M D 11	/0	T	0.5	T 10 1
LDT	91	Ray McDonald	63	Tony Jerod-Eddie	95	Tank Carradine
LDT NT	91 90	Glenn Dorsey	71	Quinton Dial	95	Tank Carradine
LDT NT RDT	91 90 94	Glenn Dorsey Justin Smith	71 83	<u>Quinton Dial</u> Demarcus Dobbs	95	Tank Carradine
LDT NT RDT OLB	91 90 94 55	Glenn Dorsey Justin Smith Ahmad Brooks	71 83 96	Quinton Dial Demarcus Dobbs Corey Lemonier	95	Tank Carradine
LDT NT RDT OLB ILB	91 90 94 55 53	Glenn Dorsey Justin Smith Ahmad Brooks NaVorro Bowman	71 83 96 54	Quinton Dial Demarcus Dobbs Corey Lemonier Nick Moody	95	Tank Carradine
LDT NT RDT OLB ILB ILB	91 90 94 55 53 52	Glenn Dorsey Justin Smith Ahmad Brooks NaVorro Bowman Patrick Willis	71 83 96 54 57	Quinton Dial Demarcus Dobbs Corey Lemonier Nick Moody Michael Wilhoite	95	Tank Carradine
LDT NT RDT OLB ILB ILB OLB	91 90 94 55 53 52 51	Glenn Dorsey Justin Smith Ahmad Brooks NaVorro Bowman Patrick Willis Dan Skuta	71 83 96 54 57 99	Quinton Dial Demarcus Dobbs Corey Lemonier Nick Moody Michael Wilhoite Aldon Smith		
LDT NT RDT OLB ILB ILB OLB LCB	91 90 94 55 53 52 51 22	Glenn Dorsey Justin Smith Ahmad Brooks NaVorro Bowman Patrick Willis Dan Skuta Carlos Rogers	71 83 96 54 57 99 26	Quinton Dial Demarcus Dobbs Corey Lemonier Nick Moody Michael Wilhoite Aldon Smith Tramaine Brock	95 40	Tank Carradine Darryl Morris
LDT NT RDT OLB ILB ILB OLB LCB RCB	91 90 94 55 53 52 51 22 25	Glenn Dorsey Justin Smith Ahmad Brooks NaVorro Bowman Patrick Willis Dan Skuta Carlos Rogers Tarell Brown	71 83 96 54 57 99 26 30	Quinton Dial Demarcus Dobbs Corey Lemonier Nick Moody Michael Wilhoite Aldon Smith Tramaine Brock Eric Wright		
LDT NT RDT OLB ILB ILB OLB LCB	91 90 94 55 53 52 51 22	Glenn Dorsey Justin Smith Ahmad Brooks NaVorro Bowman Patrick Willis Dan Skuta Carlos Rogers	71 83 96 54 57 99 26	Quinton Dial Demarcus Dobbs Corey Lemonier Nick Moody Michael Wilhoite Aldon Smith Tramaine Brock		

SPECIAL TEAMS

Andy Lee 4 Κ Phil Dawson Н Andy Lee 4 23 LaMichael James PR KOR 24 Anthony Dixon LS 47 Kevin McDermott

Reserve/Physically Unable to Perform - WR Michael Crabtree
Reserve/NFI - RB Marcus Lattimore, T Luke Marquardt
Injured Reserve List - WR Brandon Carswell, CB Chris Culliver,
FB Alex Debniak, LB Darius Fleming, DL Lawrence Okoye,
NT Ian Williams

<u>Underline</u> - rookies

PRONUNCIATION GUIDE

NaVorro Bowman nuh-VARR-oh,	Mike Iupatiyoo-PAH-tee
B0H-minn	Colin KaepernickCAP-ur-nick
Tramaine Brocktruh-MAIN	Daniel KilgoreKILL-gore
Ahmad Brooks uh-MAHD	Corey Lemonierlemon-YAY
Tarell Browntuh-RELL	Luke MarquardtMar-QWARDT
Tank CarradineCARE-uh-deen	Dan SkutaSK00-tuh
Garrett Celek SELL-ick	Aldon SmithALL-dun
Craig Dahl DOLL	Joe StaleySTAY-lee
Demarcus Dobbs duh-MAR-kus	Donte WhitnerDAHN-tay
Darius FlemingDARE-eeh-us	Michael WilhoiteWILL-hoyt

COACHING STAFF

Jim Harbaugh		
Special Teams Coordinator Vic Fangio	Jim Harbaugh	Head Coach
Special Teams Coordinator Vic Fangio	Brad Seely	Assistant Head Coach/
Greg Roman		
Greg Roman	Vic Fangio	Defensive Coordinator
Ronald Curry	Greg Roman	Offensive Coordinator
Ronald Curry	Geep Chryst	Quarterbacks
Ed Donatell		
Tim Drevno	Reggie Davis	Tight Ends
Ejiro Evero	Ed Donatell	Secondary
Peter Hansen		
Greg Jackson Assistant Secondary Jim Leavitt Linebackers Eric Mangini Senior Offensive Consultant John Morton Wide Receivers Tom Rathman Running Backs Tracy Smith Special Teams Assistant Mike Solari Offensive Line Jim Tomsula Defensive Line Paul Wulff Senior Offensive Assistant Mark Uyeyama Head Strength & Conditioning Kevin Tolbert Assistant Strength & Conditioning Kurt Schmidt Strength, Nutrition & Cond. Asst. Mick Lombardi Assistant to the Head Coach	Ejiro Evero	Offensive Assistant
Jim Leavitt Linebackers Eric Mangini Senior Offensive Consultant John Morton Wide Receivers Tom Rathman Running Backs Tracy Smith Special Teams Assistant Mike Solari Offensive Line Jim Tomsula Defensive Line Paul Wulff Senior Offensive Assistant Mark Uyeyama Head Strength & Conditioning Kevin Tolbert Assistant Strength & Conditioning Kurt Schmidt Strength, Nutrition & Cond. Asst. Mick Lombardi Assistant to the Head Coach	Peter Hansen	Defensive Asst./Outside LBs
Eric Mangini Senior Offensive Consultant John Morton Wide Receivers Tom Rathman Running Backs Tracy Smith Special Teams Assistant Mike Solari Offensive Line Jim Tomsula Defensive Line Paul Wulff Senior Offensive Assistant Mark Uyeyama Head Strength & Conditioning Kevin Tolbert Assistant Strength & Conditioning Kurt Schmidt Strength, Nutrition & Cond. Asst. Mick Lombardi Assistant to the Head Coach	Greg Jackson	Assistant Secondary
John Morton	Jim Leavitt	Linebackers
John Morton	Eric Mangini	Senior Offensive Consultant
Tracy Smith	John Morton	Wide Receivers
Mike Solari Offensive Line Jim Tomsula Defensive Line Paul Wulff Senior Offensive Assistant Mark Uyeyama Head Strength & Conditioning Kevin Tolbert Assistant Strength & Conditioning Kurt Schmidt Strength, Nutrition & Cond. Asst. Mick Lombardi Assistant to the Head Coach		
Jim Tomsula		
Paul WulffSenior Offensive Assistant Mark UyeyamaHead Strength & Conditioning Kevin TolbertAssistant Strength & Conditioning Kurt SchmidtStrength, Nutrition & Cond. Asst. Mick LombardiAssistant to the Head Coach		
Mark UyeyamaHead Strength & Conditioning Kevin TolbertAssistant Strength & Conditioning Kurt SchmidtStrength, Nutrition & Cond. Asst. Mick LombardiAssistant to the Head Coach	Jim Tomsula	Defensive Line
Kevin Tolbert Assistant Strength & Conditioning Kurt SchmidtStrength, Nutrition & Cond. Asst. Mick LombardiAssistant to the Head Coach		
Kurt SchmidtStrength, Nutrition & Cond. Asst. Mick LombardiAssistant to the Head Coach	Mark Uyeyama	Head Strength & Conditioning
Mick LombardiAssistant to the Head Coach	Kevin Tolbert	. Assistant Strength & Conditioning
l	Kurt Schmidt	Strength, Nutrition & Cond. Asst.
DeAnna McDanielAdministrative Assistant to the HC	1	
	DeAnna McDaniel .	.Administrative Assistant to the HC

2013 SAN FRANCISCO 49ERS ALPHABETICAL ROSTER

AS (OF NOVEMBER 19, 2013							
NO	PLAYER	POS	HT	WT	Birthdate	EXP	COLLEGE	HOMETOWN
84 5	Baldwin, Jon Bethel—Thompson, McLeod	WR QB	6–4 6–3	230 230	8–10–89 7–3–88	3 2	Pittsburgh Sacramento State	Aliquippa, PA San Francisco, CA
81	Boldin, Anquan	WR	6–1	220	10-3-80	11	Florida State	Pahokee, FL
75	Boone, Alex	G/T	6–8	300	5-4-87	4	Ohio State	Cleveland, OH
53 26	Bowman, NaVorro Brock, Tramaine	LB CB	6–0 5–10	242 197	5–28–88 8–20–88	4 4	Penn State Belhaven	Forestville, MD Long Beach, MS
26 55	Brooks, Ahmad	LB	6–3	259	3-14-84	8	Virginia	Woodbridge, VA
25	Brown, Tarell	CB	5-10	193	1-6-85	7	Texas	Mesquite, TX
95 46	Carradine, Tank Carrier, Derek	DT TE	6–4 6–4	273 241	2–18–90 7–25–90	R 1	Florida State Beloit	Cincinnati, OH Edgerton, WI
88	Celek, Garrett	ΤΈ	6–4 6–5	252	5-29-88	2	Michigan State	Cincinnati, OH
43	Dahl, Craig	S T	6–1	212	6-17-85	6	North Dakota State	Madison Lake, MN
76	Davis, Anthony	Ţ	6–5	323	10-11-89	4	Rutgers	Piscataway, NJ
85 9	Davis, Vernon Dawson, Phil	TE K	6–3 5–11	250 200	1-31-84 1-23-75	8 15	Maryland Texas	Washington, DC Dallas, TX
71	Dial, Quinton	DT	6–5	318	7-21-90	R	Alabama	Pinson, AL
24	Dixon, Anthony	RB	6–1	233	9-24-87	4	Mississippi State	Terry, MS
83 90	Dobbs, Demarcus Dorsey, Glenn	TE/DT DL	6–2 6–1	282 297	11–30–87 8–1–85	3 6	Georgia Louisiana State	Savannah, GA Baton Rouge, LA
59	Goodwin, Jonathan	С	6–3	318	12-2-78	12	Michigan	Columbia, SC
21	Gore, Frank	RB	5-9	217	5-14-83	9	Miami	Coral Gables, FL
32 77	Hunter, Kendall Iupati, Mike	RB G	5–7 6–5	199 331	9–16–88 5–12–87	3	Oklahoma State Idaho	Tyler, TX Anaheim, CA
23	James, LaMichael	RB	5–9	195	10-22-89	4 2 2	Oregon	Texarkana, TX
63	Jerod–Eddie, Tony	DT	6–5	301	3-29-90	2	Texas A&M	DeSoto, TX
7	Kaepernick, Colin	QB	6-4	230	11-3-87	3	Nevada	Turlock, CA
67 4	Kilgore, Daniel Lee, Andy	G/C P	6–3 6–2	308 180	12–18–87 8–11–82	3 10	Appalachian State Pittsburgh	Kingsport, TN Westminster, SC
96	Lemonier, Corey	ĹВ	6–3	255	11-19-91	R	Auburn	Hialeah, FL
78	Looney, Joe	G	6-3	315	8-31-90	2 6	Wake Forest	Lake Worth, FL
82 2	Manningham, Mario McCoy, Colt	WR QB	6–0 6–1	185 215	5–25–86 9–5–86	6 4	Michigan Texas	Warren, OH Tuscola, TX
47	McDermott, Kevin	LS	6–4	234	1-12-90	Ř	UCLA	Nashville, TN
91	McDonald, Ray	DT	6-3	290	9-2-84	7	Florida	Belle Glade, FL
89 49	McDonald, Vance Miller, Bruce	TE FB	6–4 6–2	267 248	6–13–90 8–6–87	R 3	Rice Central Florida	Winnie, TX Woodstock, GA
54	Moody, Nick	LB	6–1	236	1-29-90	Ř	Florida State	Philadelphia, PA
40	Morris, Darryl	CB	5-10	188	9-4-90	R	Texas State	San Antonio, TX
14 11	Osgood, Kassim Patton, Quinton	WR WR	6–5 6–0	220 204	5–20–80 8–9–90	11 R	San Diego State Louisiana Tech	Boston, MA
35	Reid, Eric	S	6–0 6–1	213	12–10–91	R	Louisiana State	Nashville, TN Baton Rouge, LA
22	Rogers, Carlos	CB	6-0	192	7-2-81	9	Auburn	Augusta, GA
51	Skuta, Dan	LB	6-2	250	4-21-86	5	Grand Valley State	Burton, MI
99 94	Smith, Aldon Smith, Justin	LB DT	6–4 6–4	265 285	9–25–89 9–30–79	3 13	Missouri Missouri	Raytown, MO Jefferson City, MO
68	Snyder, Adam	G	6–6	325	1-30-82	9	Oregon	Whittier, CA
27	Spillman, C.J.	S T	6-0	199	5-6-86	5	Marshall	Louisville, KY
74 41	Staley, Joe Ventrone, Bubba	S	6–5 5–10	315 200	8-30-84 10-21-82	7 8	Central Michigan Villanova	Rockford, MI Pittsburgh, PA
31	Whitner, Donte	S	5-10	208	7-24-85	8	Ohio State	Cleveland, OH
57	Wilhoite, Michael	LB	6-0	240	12–7–86	2 7	Washburn	Topeka, KS
52 30	Willis, Patrick Wright, Eric	LB CB	6–1 5–10	240 200	1–25–85 7–24–85	7	Mississippi UNLV	Bruceton, TN San Francisco, CA
	•	OD	0 10	200	7 21 00	,	ONE	can randoos, or
RESE 38	RVE/NFI Lattimore, Marcus	RB	5–11	221	10-29-91	R	South Carolina	Duncan, SC
50 61	Marquardt, Luke	nd T	5–11 6–8	315	3-23-90	R	Azusa Pacific	Sammamish, WA
DECE	RVE/PHYSICALLY UNABLE TO	DEDECOM						,
15	Crabtree, Michael	WR	6–1	214	9-14-87	5	Texas Tech	Dallas, TX
IN III	RED RESERVE							
11430	Carswell, Brandon	WR	6–1	201	5-22-89	1	USC	Milpitas, CA
29	Culliver, Ćhris	CB	6-0	199	8-17-88	3	South Carolina	Garner, NC
58	Debniak, Alex Fleming, Darius	FB LB	6–2	240 255	1–5–90 7–19–89	R 2	Stanford Notre Dame	Hudsonville, MI
98	Okoye, Lawrence	DL	6–2 6–6	304	10-6-91	R	No College	Chicago, IL Croydon, England
93	Williams, lan	NT	6–1	305	8-31-89	3	Notre Dame	Altamonte Springs, FL
PRAG	CTICE SQUAD							
69	Bykowski, Carter	Ţ	6-7	306	7-25-90	R	lowa State	Eden Prairie, MN
33 17	Hampton, Jewel Jacobs, Chuck	RB WR	5–9 6–0	210 178	12–23–89 5–11–90	2 R	Southern Illinois Utah State	Indianapolis, IN Richmond, CA
65	Netter, Al	G	6–0 6–6	310	7–21–90	n 1	Northwestern	Richmond, CA Rohnert Park, CA
64	Purcell, Mike	NT	6-3	303	4-20-91	R	Wyoming	Highlands Ranch, CO
92	Reed, D'Aundre	LB	6–4 5–11	260	1–1–88	2	Arizona	Sacramento, CA
28 36	Swanson, Dax Thomas, Michael	CB S	5–11 5–11	191 196	3–21–91 3–17–90	R 1	Sam Houston State Stanford	Waco, TX Houston, TX
55	omao, monaoi	-	J 11	, 55	5 11 50	'	Startford	110001011, 171

San Francisco 49ers

2013 SAN FRANCISCO 49ERS NUMERICAL ROSTER

2 Colf McCoy		F NOVEMBER 19, 2013	DOC	υт	WT	ACE	EVD	COLLECE	ACOURED
Analyse	NO 2	PLAYER Colt McCoy	POS QB		WT 215	AGE 27	EXP 4	COLLEGE Texas	ACQUIRED TR in '13 (Cle.)
7 Colin Keepernick QB 6-4 230 25 3 Neveads D-2 in '11	4	Andy Lee	Р	6–2	180	31		Pittsburgh	D-6A in '04
9. Phil Dewison K 5-11 200 38 15 Fexas FA in 13	5 7		QB OB		230 230	25 26	2		
14 Kassim Osgood WR 6-5 220 33 11 San Diego State FAin 173 Fain Körner RB 5-9 271 30 9 Mainn FAin 171 75 75 75 75 75 75 75	9	Phil Dawson	K	5–11	200	38	15	Texas	FA in '13
21						23			
22 Carlos Rogers					217	30			
24 Ambony Dixon	22	Carlos Rogers	CB	6-0	192	32	9	Auburn	FA in '11
25 Tarell Brown CB 5-10 193 28 7 Texas D-5 in '07	23 24		RB KB		195 233	24 26	2 1		
27	25	Tarell Brown	CB	5–10	193	28	7	Texas	D-5 in '07
Section						25	4		FA in '10
2016 Whither S 5-10 208 28 8 Ohio State FA in '11	30		S CB		200	21 28	5 7	UNLV	
See Fice Reid See	31	Donte Whitner	S		208	28	8	Ohio State	FA in '11
August Bubb Ventrore S S-10 188 23 R Texas State FA in 13	32 35				199 213	25 21	3 B		D-4 IN '11 D-1 in '13
Craig Dahl S				5–10	188	23			FA in '13
Berêk Carrier			S			31			
47 Kevin McDermott LS 6-4 234 23 R UCLA FA in 13 9 Bruce Miller FB 6-2 248 26 3 Central Florida 1-7A in 11 51 Dan Skuta LB 6-2 250 27 5 Membre State FA in 13 51 Dan Skuta LB 6-2 250 27 5 Membre State FA in 13 51 Dan Skuta LB 6-1 240 28 7 Messissippi D-1A in 10 52 Patrick Willis LB 6-1 240 28 7 Messissippi D-1A in 10 53 NaVoro Bowman LB 6-1 240 28 7 Messissippi D-1A in 10 54 Nick Moody 1-8 6-1 240 28 7 Messissippi D-1A in 10 55 Michael Willhorte LB 6-1 220 29 8 R Fordta State D-8 in 110 56 Nick Moody 1-8 6-2 250 29 8 R Fordta State D-8 in 10 57 Michael Willhorte LB 6-0 240 26 2 Weshburn FA in 31 Clin.) 57 Michael Willhorte LB 6-0 240 26 2 Weshburn FA in 31 Clin.) 58 Jonathan Goodwin C 6 6-3 318 34 12 Meshburn FA in 11 68 Jony Jerod-Eddie DT 6-5 301 23 2 Texas A&M FA in 12 69 Jonathan Goodwin C 6 6-6 325 31 9 Oregon FA in 11 68 Adam Snyder G 6 6-6 325 31 9 Oregon FA in 11 69 Touris Millor DI DT 6-5 318 23 R Alabama D-5 in 11 60 Jonathan State D-5 in 11 60 Jonathan State D-5 in 11 60 Jonathan State D-5 in 11 61 Joe State T 7 6-5 315 29 7 Central Michael Michael D-18 in 10 62 Adam Snyder G 6 6-6 325 31 9 Oregon FA in 13 63 Touris Metal State FA in 10 64 Authorn Dala DT 6-5 315 29 7 Central Michael D-18 in 10 65 Alex Bowles T 7 6-5 315 29 7 Central Michael D-18 in 10 67 Alex Bowles T 7 6-5 323 25 24 4 Rutgers D-1A in 10 67 Alex Bowles T 7 6-5 323 25 25 2 4 Rutgers D-1A in 11 68 Adam Snyder G 6 6-6 325 31 31 9 Oregon FA in 13 69 Alex Bowles T 7 6-5 325 25 2 5 3 Georgia FA in 11 60 Jonathan State FA in 10 60 Jonathan State FA in 10 61 Jonathan State FA in 10 62 Jonathan State FA in 10 63 Jonathan State FA in 11 64 Jonathan State FA in 11 65 Jonathan State FA in 11 65 Jonathan State FA in 11 66 Jonathan State FA in 11 67 Jonathan State FA in 11 67 Jonathan State FA in 11 68 Jonathan State FA in 11 68 Jonathan State FA in 11 68 Jonathan State FA in 11 69 Jonathan State FA in 11 60 Jonath			5 TF	• .		28 23			
Dan Skuta	47	Kevin McDermott	LS	6–4	234	23	R	UCLA	FA in '13
Section Sect			FB	6–2	248	26 27	3		
Say NaVorro Bowman	52				240	28	3 7		
55 Ahmad Bróoks	53				242	25	4		D-3 in '10
57 Michael Wilholte LB 6-0 240 26 2 Washburn FA in '11 ' 59 Jonathan Goodwin C 6-3 318 34 12 Michigan FA in '11 ' 63 Tony Jerod-Eddie DT 6-5 301 23 2 Texas A&M FA in '12 ' 67 Daniel Kilgore GC 6-3 308 25 3 Appalachian State D-5 in '11 ' 68 Adam Snyder G 6-6 325 31 9 Oregon FA in '13 ' 71 Quinton Dial DT 6-5 318 23 R Alabama D-5 in '13 ' 74 Joe Staley T 6-5 315 29 7 Central Michigan D-18 in '07 ' 75 Alex Boone GT 6-8 300 26 4 Ohio State FA in '09 ' 76 Anthony Davis T 6-5 323 24 4 Rutgers D-1A in '10 ' 77 Mike lupati G 6-5 331 26 4 Uaghers D-1A in '10 ' 78 Joe Looney G 6-3 315 23 2 Wake Forest D-1A in '10 ' 78 Joe Looney G 6-3 315 23 2 Wake Forest D-4 in '12 ' 81 Anquan Boldin WR 6-1 220 33 11 Florida State TR in '13 (Bal) 82 Mario Manningham WR 6-0 185 27 6 Michigan FA in '12 ' 83 Demarcus Dobbs TF/DT 6-2 282 25 3 Georgia FA in '11 ' 84 Jon Baldwin WR 6-4 230 24 3 Pittsburgh TR in '13 (RC) 85 Vermon Davis T E 6-3 250 29 Wake Forest Davis TR in '13 (RC) 86 Garrett Celek T E 6-5 252 25 2 Michigan State FA in '12 ' 87 Vermon Davis T E 6-3 250 29 Wake Forest Davis TR in '13 (RC) 88 Garrett Celek T E 6-5 252 25 2 Michigan State FA in '12 ' 89 Vance McDonald T E 6-4 267 23 R Rice D-2B in '13 ' 90 Glenn Dorsey DL 6-1 297 28 6 Louisiana State FA in '13 ' 91 Ray McDonald T E 6-4 265 24 3 Missouri UFA in '08 ' 94 Vance McDonald T E 6-4 265 24 3 Missouri UFA in '08 ' 95 Tank Carradine DT 6-4 285 34 13 Missouri UFA in '13 ' 96 Corey Lemonier LB 6-3 255 24 2 R South Carolina D-3 in '11 ' 97 Mike Lawrence Okoye DL 6-6 304 22 R South Carolina D-3 in '11 ' 98 Lawrence Okoye DL 6-6 304 22 R Norte Dame FA in '13 ' 98 Bardus Helming LB 6-2 255 24 2 Norte Dame FA in '13 ' 98 Bardus Helming LB 6-2 255 24 2 R South Carolina D-3 in '11 ' 98 Lawrence Okoye DL 6-6 304 22 R Norte Dame FA in '13 ' 98 Bardus Helming LB 6-2 255 24 2 R South Carolina D-3 in '11 ' 99 Aldor Smith B G-2 255 24 2 R South Carolina D-3 in '11 ' 99 Correction R FA in '13 ' 90 Glenn Darswell WR 6-1 20 20 20 20 R South Carolina D-3 in '11 ' 98 Lawrence Okoye					236 259	23 29			
63 Tony Jerod-Eddie DT 6-5 301 23 2 Texas A&M FA In '12 67 Daniel Kilgore GV 6-3 308 25 3 Appalachian State D-5 in '11 68 Adam Snyder G 6-6-6 325 31 9 Oregon FA In '13 7 Ouinton Dial DT 6-5 318 23 R Alabama D-5 in '11 3 74 Joe Staley T 6-5 315 29 7 Central Michigan D-16 in '17 75 Alex Boone GV 6-8 300 26 4 Ohio State FA In '09 76 Anthony Davis T 6-5 323 24 4 Rutgers D-1A in '10 17 76 Mike lupati G 6-5 331 26 4 Rutgers D-1A in '10 17 76 Mike lupati G 6-5 331 26 4 Rutgers D-1A in '10 18 18 19 19 19 19 19 19 19 19 19 19 19 19 19	57	Michael Wilhoite	LB	6–0	240	26	2	Washburn	FA in '11`
67 Daniel Kilgore G/C 6-3 308 25 3 Appalachian State D-5 in '11 68 Adam Snyder G 6-6 325 31 9 0regon Progon	59			6-3	318	34	12	Michigan	
68 Adam Snyder G 6-6-6 325 31 9 0 0 0 0 0 0 0 0 0 0 0 0 0 0 0 0 0 0						25 25	3		D-5 in '11
74 Joe Staley T 6-5 315 29 7 Central Michigan D-18 in '07 5 Alex Boone G/T 6-8 300 26 4	68	Adam Snyder	G	6–6	325	31	9	Oregon	FA in '13
75 Alex Booñe G/T 6-8 300 26 4 Ohio State FA in '09 FA Anthony Davis T 6-5 323 24 4 Rutgers D-14 in '10 77 Mike lupati G 6-5-5 331 26 4 Idaho D-18 in '10 77 Mike lupati G 6-5-5 331 26 4 Idaho D-18 in '10 78 Joe Looney G 6-3 315 23 2 Wake Forest D-4 in '12 81 Anquan Boldin WR 6-1 220 33 11 Florida State TR in '13 (Bal.) 82 Mario Manningham WR 6-0 185 27 6 Michigan FA in '12 83 Demarcus Dobbs TE/DT 6-2 282 25 3 Georgia FA in '12 84 Jon Baldwin WR 6-4 230 24 3 Pittsburgh TR in '13 (Bcl.) 84 Jon Baldwin WR 6-4 230 24 3 Pittsburgh TR in '13 (IKC) 83 Georgia FA in '12 84 Jon Baldwin WR 6-4 230 29 8 Maryland D-1A in '06 83 Garrett Celek TE 6-5 252 25 2 Michigan State FA in '12 90 Glenn Dorsey DL 6-1 297 28 6 Louisiana State FA in '12 90 Glenn Dorsey DL 6-1 297 28 6 Louisiana State FA in '13 91 Ray McDonald TE 6-4 265 34 13 Missouri UFA in '08 94 Justin Smith DT 6-4 285 34 13 Missouri UFA in '08 95 Tank Carradine DT 6-4 285 34 13 Missouri UFA in '08 95 Tank Carradine DT 6-4 265 24 3 R Florida State D-2A in '13 99 Aldon Smith LB 6-4 265 24 3 R South Carolina D-3 in '10 PA in '10						23			
77 Mike lupati	75			6–8	300	26			
Reserve G G G G G G G G G	76 77				323	24		Rutgers	
81 Anquan Boldin WR 6-1 220 33 11 Florida State TR in '13 (Bal.) 82 Mario Manningham WR 6-0 185 27 6 Michigan FA in '12 83 Demarcus Dobbs TE/DT 6-2 282 25 3 Georgia FA in '11 84 Jon Baldwin WR 6-4 230 24 3 Pittsburgh TR in '13 (KC) 85 Vernon Davis TE 6-3 250 29 8 Maryland D-1A in '06 88 Garrett Celek TE 6-5 252 25 2 Michigan State FA in '12 99 Vance McDonald TE 6-4 267 23 R Rice D-2B in '13 90 Glenn Dorsey DL 6-1 297 28 6 Louisiana State FA in '13 91 Ray McDonald DT 6-3 290 29 7 Florida D-3B in '07 94 Justin Smith DT 6-4 285 34 13 Missouri UFA in '08 95 Tank Carradine DT 6-4 273 23 R Florida State D-2A in '13 96 Core Lemonier LB 6-3 255 21 R Auburn D-3 in '13 99 Aldon Smith LB 6-4 265 24 3 Missouri D-1 in '11 **RESERVE/NFI** 38 Marcus Lattimore RB 5-11 221 22 R South Carolina D-4B in '13 **RESERVE/PHYSICALLY UNABLE TO PERFORM** 15 Michael Crabtree WR 6-1 214 26 5 Texas Tech D-1 in '09 **INJURED RESERVE** 29 Chris Culliver CB 6-0 199 25 3 South Carolina D-3 in '11 80 Bartus Fieming LB 6-2 255 24 2 Notre Dame D-5 in '12 91 Bay Marcus Lattimore RB 6-2 255 24 2 Notre Dame D-5 in '12 92 Aldon Smith LB 6-2 255 24 2 Notre Dame D-5 in '13 93 Lawrence Okoye DL 6-6 304 22 R No College FA in '13 PRACTICE SQUAD 17 Chuck Jacobs WR 6-1 201 24 1 USC FA in '13 PRACTICE SQUAD 17 Chuck Jacobs WR 6-0 178 23 R Sam Houston State FA in '13 28 Dax Swanson CB 5-11 191 22 R Sam Houston State FA in '13 39 Jevel Hampton RB 5-9 210 23 2 Southern Illinois FA in '13 40 Michigan FA in '13 40 Michigan FA in '13 41 March Maryland D-4 In '19 42 RB Carrett Celek CB FA in '13 43 Michigan State FA in '13 44 Michigan State FA in '13 45 Michigan State FA in '13 46 Michigan State FA in '13 47 Michigan State FA in '13 48 Lawrence Okoye DL 6-6 304 22 R No College FA in '13 49 Lawrence Okoye DL 6-6 304 22 R No College FA in '13 40 Michigan FA in '13 40 Michigan FA in '13 40 Michigan State FA in '13 41 Michigan FA in '14 42 Michigan FA in '15 (Bactara FA in '15 (Bactara FA in '15 (Bactara FA in '15 (Bactara FA	77 78					26 23	2		
Bas Demarcus Dobbs TE/DT 6-2 282 25 3 Georgia FA in '11	81	Anquan Boldin	WR	6–1	220	33	11	Florida State	TR in '13 (Bal.)
184					185	27 25			FA in '12
85 Vernon Davis TE 6-3 250 29 8 Maryland D-1A in '06 88 Garrett Celek TE 6-5 252 25 25 2 Michigan State FA in '12 89 Vance McDonald TE 6-4 267 23 R Rice D-2B in '13 90 Glenn Dorsey DL 6-1 297 28 6 Louisiana State FA in '13 91 Ray McDonald DT 6-3 290 29 7 Florida D-3B in '07 94 Justin Smith DT 6-4 285 34 13 Missouri UFA in '08 95 Tank Carradine DT 6-4 273 23 R Florida State D-2A in '13 96 Corey Lemonier LB 6-3 255 21 R Auburn D-3 in '13 99 Aldon Smith LB 6-4 265 24 3 Missouri D-1 in '11 1 **RESERVE/NFI** 38 Marcus Lattimore RB 5-11 221 22 R South Carolina D-4B in '13 61 Luke Marquardt T 6-8 315 23 R Azusa Pacific FA in '13 **RESERVE/PHYSICALLY UNABLE TO PERFORM** 15 Michael Crabtree WR 6-1 214 26 5 Texas Tech D-1 in '09 **INJURED RESERVE** 29 Chris Culliver CB 6-0 199 25 3 South Carolina D-3 in '11 58 Darius Fleming LB 6-2 255 24 2 Notre Dame D-5 in '12 8 Jan Williams NT 6-1 305 24 3 Notre Dame FA in '13 Brandon Carswell WR 6-1 201 22 R Notre Dame FA in '13 Brandon Carswell WR 6-1 201 22 R Notre Dame FA in '13 Brandon Carswell WR 6-1 201 23 R Stanford FA in '13 PRACTICE SQUAD 17 Chuck Jacobs WR 6-0 178 23 R Sam Houston State FA in '13 28 Dax Swanson CB 5-11 191 22 R Sam Houston State FA in '13 3 Jewel Hampton RB 5-9 210 23 2 Southern Illinois FA in '13 64 Mike Purcell NT 6-3 303 22 R Wyoming FA in '13 64 Mike Purcell NT 6-3 303 22 R Wyoming FA in '13 64 Mike Purcell NT 6-3 30 30 22 R Wyoming FA in '13 64 Mike Purcell NT 6-3 30 30 22 R Wyoming FA in '13 64 Mike Purcell NT 6-3 30 30 22 R Wyoming FA in '13				6–4	230	24	3		TR in '13 (KC)
89 Vance McDonald TE 6-4 267 23 R R Rice D-2B in '13 90 Glenn Dorsey DL 6-1 297 28 6 Louisiana State FA in '13 91 Ray McDonald DT 6-3 290 29 7 Florida D-3B in '07 94 Justin Smith DT 6-4 285 34 13 Missouri UFA in '08 95 Tank Carradine DT 6-4 273 23 R Florida State D-2A in '13 96 Corey Lemonier LB 6-3 255 21 R Auburn D-3 in '13 99 Aldon Smith LB 6-4 265 24 3 Missouri D-1 in '11 RESERVE/NFI 38 Marcus Lattimore RB 5-11 221 22 R South Carolina D-4B in '13 61 Luke Marquardt T 6-8 315 23 R Azusa Pacific FA in '13 RESERVE/PHYSICALLY UNABLE TO PERFORM 15 Michael Crabtree WR 6-1 214 26 5 Texas Tech D-1 in '09 INJURED RESERVE 29 Chris Culliver CB 6-0 199 25 3 South Carolina D-3 in '11 58 Darius Fleming LB 6-2 255 24 2 Notre Dame D-5 in '12 93 Ian Williams NT 6-1 305 24 3 Notre Dame FA in '13 98 Lawrence Okoye DL 6-6 304 22 R No College FA in '13 Alex Debniak FB 6-2 240 23 R Sam Houston State FA in '13 PRACTICE SQUAD 17 Chuck Jacobs WR 6-0 178 23 R Sam Houston State FA in '13 33 Jewel Hampton RB 5-9 210 23 2 Southern Illinois FA in '13 64 Mike Purcell NT 6-3 303 22 R Womming FA in '13 65 Michael Thomas S 5-11 196 24 1 Stanford FA in '13 65 Michael Thomas S 5-11 196 24 1 Stanford FA in '13			ŢĘ	6–3	250	29	8		D-1A in '06
90 Glenn Dorsey DL 6-1 297 28 6 Louisiana State FA in '13 91 Ray McDonald DT 6-3 290 29 7 Florida D-3B in '07 94 Justin Smith DT 6-4 285 34 13 Missouri UFA in '08 95 Tank Carradine DT 6-4 273 23 R Florida State D-2A in '13 96 Corey Lemonier LB 6-3 255 21 R Auburn D-3 in '13 96 Aldon Smith LB 6-4 265 24 3 Missouri D-1 in '11 1 RESERVE/NFI 38 Marcus Lattimore RB 5-11 221 22 R South Carolina D-4B in '13 61 Luke Marquardt T 6-8 315 23 R Azusa Pacific FA in '13 RESERVE/PHYSICALLY UNABLE TO PERFORM 15 Michael Crabtree WR 6-1 214 26 5 Texas Tech D-1 in '09 INJURED RESERVE 29 Chris Culliver CB 6-2 255 24 2 Notre Dame D-5 in '12 93 lan Williams NT 6-1 305 24 2 Notre Dame D-5 in '12 93 lan Williams NT 6-1 305 24 2 Notre Dame FA in '11 98 Lawrence Okoye DL 6-6 304 22 R No College FA in '13 Alex Debniak FB 6-2 240 23 R Stanford FA in '13 PRACTICE SQUAD 17 Chuck Jacobs WR 6-1 191 22 R Sam Houston State FA in '13 3 Jewel Hampton RB 5-9 210 23 2 Southern Illinois FA in '13 54 Michael Irlinois FA in '13 55 Michael Irlinoi					252 267	25 23	Z R		D=2R in '13
94 Justin Smith DT 6-4 285 34 13 Missouri UFA in '08 95 Tank Carradine DT 6-4 273 23 R Florida State D-2A in '13 99 Aldon Smith LB 6-3 255 21 R Auburn D-3 in '13 99 Aldon Smith LB 6-4 265 24 3 Missouri D-1 in '11 RESERVE/NFI 38 Marcus Lattimore RB 5-11 221 22 R South Carolina D-4B in '13 61 Luke Marquardt T 6-8 315 23 R Azusa Pacific FA in '13 RESERVE/PHYSICALLY UNABLE TO PERFORM 15 Michael Crabtree WR 6-1 214 26 5 Texas Tech D-1 in '09 INJURED RESERVE 29 Chris Culliver CB 6-0 199 25 3 South Carolina D-3 in '11 58 Darius Fleming LB 6-2 255 24 2 Notre Dame D-5 in '12 93 lan Williams NT 6-1 305 24 3 Notre Dame D-5 in '12 93 Lawrence Okoye DL 6-6 304 22 R No College FA in '13 Paradon Carswell WR 6-1 201 24 1 USC FA in '13 Alex Debniak FB 6-2 240 23 R Sam Houston State FA in '13 PRACTICE SQUAD 17 Chuck Jacobs WR 6-0 178 23 R Sam Houston State FA in '13 3 Jewel Hampton RB 5-9 210 23 2 Southern Illinois FA in '13 12 36 Michael Thomas S 5-11 196 24 1 Stanford FA in '13 64 Michael Thomas S 5-11 196 24 1 Stanford FA in '13 64 Michael Thomas S 5-11 196 24 1 Stanford FA in '13 64 Michael Thomas S 5-11 196 24 1 Stanford FA in '13 64 Michael Thomas S 5-11 196 24 R Wyoming FA in '13 6-1 in '13 6-1 11 11 11 11 11 11 11 11 11 11 11 11 1	90	Glenn Dorsey	DL	6–1	297	28	6	Louisiana State	FA in '13
95 Tank Carradine DT 6-4 273 23 R Florida State D-2A in '13 96 Corey Lemonier LB 6-3 255 21 R Auburn D-3 in '13 P3 Aldon Smith LB 6-4 265 24 3 Missouri D-1 in '11 D-3 in '13 D-1 in '11 D-4 In '13 D-4 In '14 D-5 In '15 D-4 In '15 D-5 In '15 D-		Ray McDonald			290	29 24			D-3B in '07
96	95	Tank Carradine	DT	6–4	273	23	R	Florida State	D-2A in '13
RESERVE/NFI 38 Marcus Lattimore RB 5-11 221 22 R South Carolina D-4B in '13 61 Luke Marquardt T 6-8 315 23 R Azusa Pacific FA in '13 RESERVE/PHYSICALLY UNABLE TO PERFORM 15 Michael Crabtree WR 6-1 214 26 5 Texas Tech D-1 in '09		Corey Lemonier	LB		255	21	R		D-3 in '13
38 Marcus Lattimore RB 5-11 221 22 R South Carolina Azusa Pacific D-4B in '13 RESERVE/PHYSICALLY UNABLE TO PERFORM 15 Michael Crabtree WR 6-1 214 26 5 Texas Tech D-1 in '09 INJURED RESERVE 29 Chris Culliver CB 6-0 199 25 3 South Carolina D-3 in '11 58 Darius Fleming LB 6-2 255 24 2 Notre Dame D-5 in '12 93 lan Williams NT 6-1 305 24 3 Notre Dame FA in '11 98 Lawrence Okoye DL 6-6 304 22 R No College FA in '13 Brandon Carswell WR 6-1 201 24 1 USC FA in '13 Alex Debniak FB 6-2 240 23 R Stanford FA in '13 28 Dax Swanson CB 5-11 <td>99</td> <td>Aldon Smith</td> <td>LB</td> <td>b—4</td> <td>265</td> <td>24</td> <td>3</td> <td>IVIISSOUTI</td> <td>D-I IN III</td>	99	Aldon Smith	LB	b—4	265	24	3	IVIISSOUTI	D-I IN III
61 Luke Marquardt T 6–8 315 23 R Azusa Pacific FA in '13 RESERVE/PHYSICALLY UNABLE TO PERFORM 15 Michael Crabtree WR 6–1 214 26 5 Texas Tech D–1 in '09 INJURED RESERVE 29 Chris Culliver CB 6–0 199 25 3 South Carolina D–3 in '11 58 Darius Fleming LB 6–2 255 24 2 Notre Dame D–5 in '12 93 Ian Williams NT 6–1 305 24 3 Notre Dame FA in '11 98 Lawrence Okoye DL 6–6 304 22 R No College FA in '13 98 Lawrence Okoye DL 6–6 304 22 R No College FA in '13 98 Lawrence Okoye DK 6–1 201 24 1 USC FA in '13 98 Lawrence Okoye DK </td <td></td> <td></td> <td>DD</td> <td>F 44</td> <td>004</td> <td>00</td> <td></td> <td>0 11 0 11</td> <td>D 4D: (40</td>			DD	F 44	004	00		0 11 0 11	D 4D: (40
RESERVE/PHYSICALLY UNABLE TO PERFORM 15 Michael Crabtree WR 6-1 214 26 5 Texas Tech D-1 in '09						22			
INJURED RESERVE	RESE	·	PERFORM						
29 Chris Culliver CB 6-0 199 25 3 South Carolina D-3 in '11 58 Darius Fleming LB 6-2 255 24 2 Notre Dame D-5 in '12 93 Ian Williams NT 6-1 305 24 3 Notre Dame FA in '11 98 Lawrence Okoye DL 6-6 304 22 R No College FA in '13 Brandon Carswell WR 6-1 201 24 1 USC FA in '13 Alex Debniak FB 6-2 240 23 R Stanford FA in '13 PRACTICE SQUAD 17 Chuck Jacobs WR 6-0 178 23 R Utah State FA in '13 28 Dax Swanson CB 5-11 191 22 R Sam Houston State FA in '13 33 Jewel Hampton RB 5-9 210 23 2 Southern Illinois <td< td=""><td></td><td></td><td></td><td>6–1</td><td>214</td><td>26</td><td>5</td><td>Texas Tech</td><td>D-1 in '09</td></td<>				6–1	214	26	5	Texas Tech	D-1 in '09
93 lan Williams NT 6-1 305 24 3 Notre Dame FA in '11 98 Lawrence Okoye DL 6-6 304 22 R No College FA in '13 Brandon Carswell WR 6-1 201 24 1 USC FA in '13 Alex Debniak FB 6-2 240 23 R Stanford FA in '13 PRACTICE SQUAD 17 Chuck Jacobs WR 6-0 178 23 R Utah State FA in '13 28 Dax Swanson CB 5-11 191 22 R Sam Houston State FA in '13 33 Jewel Hampton RB 5-9 210 23 2 Southern Illinois FA in '12 36 Michael Thomas S 5-11 196 24 1 Stanford FA in '12 36 Michael Thomas S 5-11 196 24 1 Stanford FA in '13 64 Mike Purcell NT 6-3 303 22 R Wyoming FA in '13	INJU								
93 lan Williams NT 6-1 305 24 3 Notre Dame FA in '11 98 Lawrence Okoye DL 6-6 304 22 R No College FA in '13 Brandon Carswell WR 6-1 201 24 1 USC FA in '13 Alex Debniak FB 6-2 240 23 R Stanford FA in '13 PRACTICE SQUAD 17 Chuck Jacobs WR 6-0 178 23 R Utah State FA in '13 28 Dax Swanson CB 5-11 191 22 R Sam Houston State FA in '13 33 Jewel Hampton RB 5-9 210 23 2 Southern Illinois FA in '12 36 Michael Thomas S 5-11 196 24 1 Stanford FA in '12 36 Michael Thomas S 5-11 196 24 1 Stanford FA in '13 64 Mike Purcell NT 6-3 303 22 R Wyoming FA in '13	29	Chris Culliver	CB	6-0	199	25	3		D-3 in '11
98 Lawrence Okoye DL 6-6 304 22 R No College FA in '13 Brandon Carswell WR 6-1 201 24 1 USC FA in '13 Alex Debniak FB 6-2 240 23 R Stanford FA in '13 PRACTICE SQUAD 17 Chuck Jacobs WR 6-0 178 23 R Utah State FA in '13 28 Dax Swanson CB 5-11 191 22 R Sam Houston State FA in '13 33 Jewel Hampton RB 5-9 210 23 2 Southern Illinois FA in '12 36 Michael Thomas S 5-11 196 24 1 Stanford FA in '13 64 Mike Purcell NT 6-3 303 22 B Wyoming FA in '13	93				305	24 24	3		
Alex Debniak FB 6-2 240 23 R Stanford FA in '13 PRACTICE SQUAD 17 Chuck Jacobs WR 6-0 178 23 R Utah State FA in '13 28 Dax Swanson CB 5-11 191 22 R Sam Houston State FA in '13 33 Jewel Hampton RB 5-9 210 23 2 Southern Illinois FA in '12 36 Michael Thomas S 5-11 196 24 1 Stanford FA in '12 64 Mike Purcell NT 6-3 303 22 R Wyoming FA in '13	98	Lawrence Okoye	DL	6–6	304	22	R	No College	FA in '13
PRACTICE SQUAD 17 Chuck Jacobs WR 6-0 178 23 R Utah State FA in '13 28 Dax Swanson CB 5-11 191 22 R Sam Houston State FA in '13 33 Jewel Hampton RB 5-9 210 23 2 Southern Illinois FA in '12 36 Michael Thomas S 5-11 196 24 1 Stanford FA in '12 64 Mike Purcell NT 6-3 303 22 B Wyoming FA in '13						24 23			FA IN '13 FΔ in '13
17 Chuck Jacobs WR 6-0 178 23 R Utah State FA in '13 28 Dax Swanson CB 5-11 191 22 R Sam Houston State FA in '13 33 Jewel Hampton RB 5-9 210 23 2 Southern Illinois FA in '12 36 Michael Thomas S 5-11 196 24 1 Stanford FA in '12 64 Mike Purcell NT 6-3 303 22 R Wyoming FA in '13	DD 4.5		. 5	J L	2 10	20	**	otaliioi u	10
36 Michael Thomas S 5–11 196 24 1 Stanford FA in '12 64 Mike Purcell NT 6–3 303 22 B Wyoming FA in '13	17		WR	6–0	178	23	R	Utah State	FA in '13
36 Michael Thomas S 5–11 196 24 1 Stanford FA in '12 64 Mike Purcell NT 6–3 303 22 B Wyoming FA in '13	28	Dax Swanson	CB	5–11	191	22	R	Sam Houston State	FA in '13
64 Mike Purcell NT 6-3 303 22 R Wyoming FA in '13	33 36	Jewel Hampton Michael Thomas	RB S	5-9 5-11		23 24	2 1		FA IN '12 F∆ in '12
0 00 00 00 00 00 00 00 00 00 00 00 00 0	64	Mike Purcell	ŇT	6-3	303	22		Wyoming	FA in '13
65 Al Netter G 6–6 310 24 1 Northwestern FA in '13	65	Al Netter	G	6-6	310	24	1	Northwestern	FA in '13
65 Al Netter G 6-6 310 24 1 Northwestern FA in '13 69 Carter Bykowski T 6-7 306 23 R lowa State D-7B in '13 92 D'Aundre Reed LB 6-4 260 25 2 Arizona FA in '13	92	D'Aundre Reed	ĹB			25 25	n 2		וו פז – נו FA in '13

2013 SAN FRANCISCO 49ERS POSITIONAL ROSTER

AS OF I	NOVEMBER 19, 2013 PLAYER	POS	нт	WT	DOB	EXP	COLLEGE	HOMETOWN	ACQUIRED
Quar 2 5 7	terbacks (3) McCoy, Colt Bethel–Thompson, McLeod Kaepernick, Colin	QB	6-1 6-3 6-4	215 230 230	9-5-86 7-3-88 11-3-87	4 2	Texas Sacramento State Nevada	Tuscola, TX San Francisco, CA Turlock, CA	TR in '13 (Cle.) W in '13 (Min.) D-2 in '1 1
Runn 21 23 24 32 49	ing Backs (5) Gore, Frank James, LaMichael Dixon, Anthony Hunter, Kendall Miller, Bruce	RB RB RB RB FB	5-9 5-9 6-1 5-7 6-2	217 195 233 199 248	5-14-83 10-22-8 9-24-87 9-16-88 8-6-87	9 2	Miami Oregon Mississippi State Oklahoma State Central Florida	Coral Gables, FL Texarkana, TX Terry, MS Tyler, TX Woodstock, GA	D–3A in '05 D–2 in '12 D6–A in '10 D–4 in '11 D–7A in '11
Wide 11 14 81 82 84	Receivers (5) Patton, Quinton Osgood, Kassim Boldin, Anquan Manningham, Mario Baldwin, Jon	WR WR WR WR	6-0 6-5 6-1 6-0 6-4	204 220 220 185 230	8-9-90 5-20-80 10-3-80 5-25-86 8-10-89	11 6	Louisiana Tech San Diego State Florida State Michigan Pittsburgh	Nashville, TN Boston, MA Pahokee, FL Warren, OH Aliquippa, PA	D-4A in '13 FA in '13 TR in '13 (Bal.) FA in '12 TR in '13 (KC)
Tight 46 83 85 88 89	Ends (5) Carrier, Derek Dobbs, Demarcus Davis, Vernon Celek, Garrett McDonald, Vance	TE TE/DT TE TE TE	6-4 6-2 6-3 6-5 6-4	241 282 250 252 267	7-25-90 11-30-8 1-31-84 5-29-88 6-13-90	7 3 8 2	Beloit Georgia Maryland Michigan State Rice	Edgerton, WI Savannah, GA Washington, DC Cincinnati, OH Winnie, TX	FA in '13 FA in '11 D-1A in '06 FA in '12 D-2B in '13
Offen 59 67 68 74 75 76 77	sive Line (8) Goodwin, Jonathan Kilgore, Daniel Snyder, Adam Staley, Joe Boone, Alex Davis, Anthony lupati, Mike Looney, Joe	C G/C G T G/T T G	6-3 6-3 6-6 6-5 6-8 6-5 6-5 6-3	318 308 325 315 300 323 331 315	12-2-78 12-18-8 1-30-82 8-30-84 5-4-87 10-11-8 5-12-87 8-31-90	7 3 9 7 4 9 9 4	Michigan Appalachian State Oregon Central Michigan Ohio State Rutgers Idaho Wake Forest	Columbia, SC Kingsport, TN Whittier, CA Rockford, MI Cleveland, OH Piscataway, NJ Anaheim, CA Lake Worth, FL	FA in '11 D-5 in '11 FA in '13 D-1B in '07 FA in '09 D1-A in '10 D1-B in '10 D-4 in '12
Defer 63 71 83 90 91 94	nsive Line (7) Jerod–Eddie, Tony Dial, Quinton Dobbs, Demarcus Dorsey, Glenn McDonald, Ray Smith, Justin Carradine, Tank	DT DT TE/DT DL DT DT DT	6-5 6-5 6-2 6-1 6-3 6-4	301 318 282 297 290 285 273	3-29-90 7-21-90 11-30-8 8-1-85 9-2-84 9-30-79 2-18-90	R 7 3 6 7	Texas A&M Alabama Georgia Louisiana State Florida Missouri Florida State	DeSoto, TX Pinson, AL Savannah, GA Baton Rouge, LA Belle Glade, FL Jefferson City, MO Cincinnati, OH	FA in '12 D-5 in '13 FA in '11 FA in '13 D-3B in '07 UFA in '08 D-2A in '13
Lineb 51 52 53 54 55 57 96 99	Sackers (8) Skuta, Dan Willis, Patrick Bowman, NaVorro Moody, Nick Brooks, Ahmad Wilhoite, Michael Lemonier, Corey Smith, Aldon	LB LB LB LB LB LB LB	6-2 6-1 6-0 6-1 6-3 6-0 6-3 6-4	250 240 242 236 259 240 255 265	4-21-86 1-25-85 5-28-88 1-29-90 3-14-84 12-7-86 11-19-9 9-25-89	4 R 8 2 1 R	Grand Valley State Mississippi Penn State Florida State Virginia Washburn Auburn Missouri	Burton, MI Bruceton, TN Forestville, MD Philadelphia, PA Woodbridge, VA Topeka, KS Hialeah, FL Raytown, MO	FA in '13 D-1A in '07 D-3 in '10 D-6 in '13 W in '08 (Cin.) FA in '11 D-3 in '13 D-1 in '11
Defer 22 25 26 27 30 31 35 40 41 43	Spillman, C.J. Wright, Fric	CB CB CB S CB S CB S CB S	6-0 5-10 5-10 6-0 5-10 5-10 6-1 5-10 6-1	192 193 197 199 200 208 213 188 200 212	7-2-81 1-6-85 8-20-88 5-6-86 7-24-85 7-24-85 12-10-9 9-4-90 10-21-8 6-17-85	5 7 8 1 R R 2 8	Auburn Texas Belhaven Marshall UNLV Ohio State Louisiana State Texas State Villanova North Dakota State	Augusta, GA Mesquite, TX Long Beach, MS Louisville, KY San Francisco, CA Cleveland, OH Baton Rouge, LA San Antonio, TX Pittsburgh, PA Madison Lake, MN	FA in '11 D-5 in '07 FA in '10 W in '10 (SD) FA in '13 FA in '11 D-1 in '13 FA in '13 FA in '13 FA in '13
Spec i 4 9 47	ialists (3) Lee, Andy Dawson, Phil McDermott, Kevin	P K LS	6-2 5-11 6-4	180 200 234	8–11–82 1–23–75 1–12–90	10 15 R	Pittsburgh Texas UCLA	Westminster, SC Dallas, TX Nashville, TN	D–6A in '04 FA in '13 FA in '13
Rese 38 61	rve/NFI (2) Lattimore, Marcus Marquardt, Luke	RB T	5–11 6–8	221 315	10-29-9 3-23-90	1 R R	South Carolina Azusa Pacific	Duncan, SC Sammamish, WA	D–4B in '13 FA in '13
Rese	rve/Physically Unable to P Crabtree, Michael	erform WR	(1) 6–1		9-14-87		Texas Tech	Dallas, TX	D-1 in '09
29 58 93 98	Culliver, Chris Fleming, Darius Williams, Ian	WR FB CB LB NT DL	6-1 6-2 6-0 6-2 6-1 6-6	201 240 199 255 305 304	5-22-89 1-5-90 8-17-88 7-19-89 8-31-89 10-6-91	R 3 2 3	USC Stanford South Carolina Notre Dame Notre Dame No College	Milpitas, CA Hudsonville, MI Garner, NC Chicago, IL Altamonte Springs, FL Croydon, England	FA in '13 FA in '13 D-3 in '11 D-5 in '12 FA in '11 FA in '13

San Francisco 49ers

2013 SAN FRANCISCO 49ERS ROSTER BREAKDOWN

PLAYER		ROSTER BY EXF	PERIENCE		T	HOW THEY WERE BUILT	
Justin Smith				W/ SF	YEAR		ACQ
Jonathan Goodwin							
Reastim Ospood 11 150/18 8/0 2007 Patrick Willis D1a Anguan Boldin 11 150/14 10/10 Jes Staley D1b Anguan Boldin 11 150/14 16/40 Jes Staley D1b Anguan Boldin 11 150/14 16/40 Jes Staley D1b Anguan Boldin 15/40 Jes Staley D1b Anguan Boldin D1b Anguan Boldin							
Anguan Boldin 11 150/147 10/10 Joe Staley D1 Andy Lee 10 154/0 154/0 Tarell Brown D5 Adam Snyder 9 131/83 117/69 Ray McDonald D3 Frank Gore 9 126/112 2008 Justin Smith FA Carlos Rogers 9 120/110 42/42 Ahmad Brooks W Wernon Davis 8 113/111 113/111 2009 Michael Crabtreef D1 John Mills 11 101 100 McMinder Alex Boone FA Almand Brooks 8 84/50 80/42 2010 Anthony Davis D1 Bubba Ventrone 8 83/0 10/0 Milke Jupat D1 D1 Tarlo Brown 7 10/0 10/10 NaVeror Bowman D3 B4 Bubba Ventrone 8 83/0 10/0 Milke Jupat D1 C1 C1 S1 C1 C1 Jupat C1							
Andy Lee 10 154/0 154/0 Tarel Brown D Adam Smyder 9 12/81/12 208 Bay McDonald D3b Frank Gore 9 12/61/12 126/11/2 208 Justin Smith FA Carlos Rogers 9 12/01/10 42/42 Ahmad Brooks W Vernon Davis 8 113/11 113/11 2009 Michael Crabtbeer D1 Donte Whitner 8 109/106 40/40 Alex Boone FA Almad Brooks 8 84/50 80/43 2010 Anthory Down D1a Almad Brooks 8 84/50 80/49 Anthory Down D1a Almad Brooks 8 84/50 80/49 Anthory Down D1a Almad Brooks 8 84/50 80/49 Anthory Down D0 Almad Brooks 7 97/49 96/49 Anthory Down Anthory Down D0 C2 C3 Jamid Brooks L C4 C4					2007		
Adam Snyder 9 13/83 117/89 Bay McDonald D3b Frank Gore 9 126/112 126/112 2081 Justin Smith FA Carlos Rogers 9 120/110 42/42 Abmad Brooks W Wernon Davis 8 113/111 113/111 1200 Michael Crabtee# D1 Jonte Willine 8 109/106 40/40 Alex Boone FA Almad Brooks 8 84/50 80/43 2010 Anthony Davis D1a Bubba Ventrone 8 83/0 10/0 Michael Crabtee D1 Bubba Ventrone 8 83/0 10/0 Maltony Dixon D3 Bar McDonald 7 96/49 96/49 Anthony Dixon D3 Bar Staley 7 97/92 92/92 C. J. Spillman W Frie Wright 7 86/81 1/0 2011 Alkon Smith D1 Crisi Staley 7 97/67 97/47 97/47 Tramaine Brook							
Frank Gore 9 126/110 42/42							
Carlos Rogers 9 120/110 42/42 Ahmad Brooks W Wernon Davis 8 113/111 113/111 2009 Michael Crabtee# D1 Donte Wilhiter 8 109/106 40/40 Alex Boone FA Ahmad Brooks 8 84/50 80/43 2010 Anthony Davis D1a Bubba Ventrone 8 83/00 10/0 Mike lupat D1b D					2000		
Vernon Davis 8					2008		
Donte Whitner					2000		
Ahmad Brooks					2009		
Bubba Ventrone					2010		
Patrick Willis					2010		
Ray McDonald 7 96/49 Anthony Dixon D5a Iarell Brown 7 97/47 Tramene Brock FA Joe Staley 7 92/92 92/92 C.J. Spillman W Eric Wright 7 86/81 1/0 2011 Aldon Smith D1 Craig Dahl 6 80/42 10/0 Colin Kaepernick D2 Glenn Dorsey 6 76/73 10/7 Chris Culliver* D3 Dan Skuta 5 66/10 10/7 Kendall Hunter D4 Mario Manningham 5 63/40 14/11 Danlel Kilgore D5 J. Spillman 5 63/1 53/1 Brue Miller D7a Michael Crabitee# 5 58/56 58/56 Demarcus Dobbs FA Anthony Davis 4 58/58 58/58 Jonathan Goodwin FA Allex Inpati 4 58/58 58/58 Jonathan Goodwin FA Alver Dorney 4 48/23							
Tarell Brown							
Joe Staley 7 92/92 92/92 C.J. Spillman W Fric Wright 7 7 86/81 1/0 2011 Aldon Smith D1 Craig Dahl 6 80/42 10/0 Colin Kaepernick D2 Glem Dorsey 6 76/73 10/7 Chris Culliver* D3 D3 Skuta 5 66/10 10/7 Kendall Hunter D4 Mario Manningham 5 63/40 14/11 Daniel Kilgore D5 C.J. Spillman 5 5 63/40 14/11 Daniel Kilgore D5 Michael Crabitee# 5 58/56 58/56 Demarcus Dobbs FA Anthony Davis 4 58/58 58/56 Demarcus Dobbs FA Mike lupatl 4 58/58 58/58 Jonathan Goodwin FA Mike lupatl 4 58/58 58/58 Jonathan Goodwin FA Mike lupatl 4 58/58 58/58 Carlos Rogers FA Mike lupatl 4 58/68 58/58 Carlos Rogers FA Anthony Dixon 4 58/0 58/0 58/0 Lan Williams* FA Anthony Dixon 4 58/0 58/0 58/0 Lan Williams* FA Anthony Dixon 4 58/0 58/0 58/0 Lan Williams* FA Anthony Dixon 4 58/0 58/0 58/0 Lan Williams* FA Anthony Dixon 4 58/0 58/0 58/0 Lan Williams* FA Alex Boone 4 43/26 43/26 Michael Williams* FA Anthony Dixon 4 58/0 58/0 Lan Williams* FA Alex Boone 4 40/1 40/1 2012 Lallichael James D2 Colf McCoy 4 28/21 3/0 Joe Looney D4 Colf McCoy 4 28/21 3/0 Joe Looney D4 Cont McCoy 4 28/21 3/0 Joe Looney D4 Aldon Smith 3 37/19 37/1 Mario Manningham FA Aldon Smith 3 37/19 37/1 Mario Manningham FA Aldon Smith 3 37/19 37/1 Mario Manningham FA Aldon Smith 3 37/19 37/19 2013 Tony Jerod-Eddie FA Aldon Smith 3 37/19 37/10 Dan Skuta FA Aldon Smith 3 37/19 37/10 Dan Skuta FA Aldon Smith 3 37/19 37/10 Dan Skuta FA Aldon Smith 3 37/19 2013 Tony Jerod-Eddie FA Aldon Smith 3 37/19 2014 Alax Benoine FA Aldon Smith 5 7/10 Dan Skuta FA Aldon Smith 6 7/10 Dan Skuta FA Aldon Smith 6 7/10 Dan Skuta FA Aldon Smith 7 Pahl Davson FA Alex Be		7					
Fric Wright 7 86/81 1/0 2011 Aldon Smith D1 Craig Dahl 6 80/42 10/0 Colin Kaepernick D2 Clenn Dorsey 6 76/73 10/7 Chris Culliver* D3 Dan Skuta 5 66/10 10/7 Kendall Hunter D4 Mario Manningham 5 63/40 14/11 Daniel Kilgore D5 C.J. Spillman 5 63/40 14/11 Daniel Kilgore D5 C.J. Spillman 5 63/41 53/1 Bruce Miller D7a Michael Crabtree# 5 58/56 Demarcus Dobbs FA Anthony Davis 4 58/58 58/56 Demarcus Dobbs FA Anthony Davis 4 58/58 58/58 Jonathan Goodwin FA Milke lupati 4 58/58 58/58 Jonathan Goodwin FA Malvorro Bowman 4 58/43 58/43 Donte Whitner FA Anthony Dixon 4 58/43 58/43 Donte Whitner FA Anthony Dixon 4 58/40 58/0 S8/0 Michael James D2 Colt McCoy 4 28/21 3/0 Joe Looney D4 Chris Culliver* 3 32/6 32/6 Darius Fleming* D5 Kendall Hunter 3 37/1 37/1 Mario Manningham FA Ruce Miller 3 33/20 33/0 Garrett Celek FA Aldon Smith 3 37/19 37/19 2013 Tony Jerod-Eddie FA Jonale Kilgore 3 22/11 6/1 Anquan Boldin FR Anthony Dixon 3 32/11 6/1 Anquan Boldin FR Aldon Smith 3 37/19 37/19 2013 Tony Jerod-Eddie FA Jonale Kilgore 3 27/10 27/10 Dan Skuta FA Aldon Smith 3 37/19 37/19 2013 Tony Jerod-Eddie FA Jonale Kilgore 3 27/10 27/10 Dan Skuta FA Aldon Smith 3 37/11 37/11 Craig Dahl FA Anguan Boldin FR Almon Williams* 3 5/1 5/1 Phili Dawson FA Almon Williams* 4 5/2 5/2 5/2 Eric Reid D1 Tony Jerod-Eddie 2 10/1 10/1 Tank Carradine D2a Lawlichael James 2 8/0 8/0 Williams* FA Alick Moody Phili Parend Parter FA Alick Moody FA Alex Debniak* FA Alex De		7		92/92			
Selent Dorsey 6 76/73 10/7 Chris Culliver* D3 Dan Skuta 5 66/10 10/7 Kendall Hunter D4 Mario Manningham 5 63/40 14/11 Daniel Kilgore D5 C.J. Spillman 5 63/4 53/1 Bruce Miller D7a Michael Crabtree# 5 58/56 Bemarcus Dobbs FA Anthony Davis 4 58/58 58/56 Demarcus Dobbs FA Anthony Davis 4 58/58 58/58 Jonathan Goodwin FA Mike Lipati 4 58/58 58/58 Jonathan Goodwin FA Mike Lipati 4 58/58 58/58 Jonathan Goodwin FA Malvorro Bowman 4 58/43 58/43 Donte Whitner FA Anthony Dixon 4 58/40 58/0 Ian Williams* FA Alex Boone 4 43/26 43/26 Michael Wilholte FA Tramaine Brock 4 40/1 40/1 2012 LaMichael James D2 Colf McCoy 4 28/21 3/0 Joe Looney D4 Chris Culliver* 3 32/6 32/6 Darius Fleming* D5 Kendall Hunter 3 37/1 37/1 Mario Manningham FA Bruce Miller 3 40/30 40/30 Garrett Celek FA Jon Baldwin 3 32/11 6/1 Anquan Boldin TR Demarcus Dobbs 3 33/19 33/19 2013 Tony Lend-Eddie FA Jonale Kilgore 3 27/10 27/10 Dan Skuta FA Garrett Celek 2 22/1 22/1 Colt McCoy TR Michael Williotte 2 16/2 15/2 Eric, Beid D1 Jony, Jerod-Eddie 2 10/1 10/1 Jank Carradine D2a LaMichael James 2 8/0 8/0 Wance McDonald D2b Darus Fleming* 2 0/0 0/0 Quinton Patton D4a Michael Williotte 7 7 7 Carig Daniel FA Darus Fleming* 2 0/0 0/0 Quinton Patton D4a Michael Williotte 7 7/0 Lawrence Okoye* FA Darus Fleming* 2 0/0 0/0 Garrett Celek FA Nacke McDonald R 10/2 10/2 Alex Debnalc* FA Nacke McDonald		7	86/81	1/0	2011		D1
Dan Skuta	Craig Dahl	6	80/42	10/0		Colin Kaepernick	D2
Mario Manningham 5 63/40 14/11 Daniel Kilgore D5 C.J. Spillman 5 63/1 53/1 Bruce Miller D7a D7a Milchael Crabtree# 5 58/56 58/56 Demarcus Dobbs FA Anthony Davis 4 58/58 58/58 S6/58 Jonathan Goodwin FA Anthony Davis 4 58/58 58/58 Garos Rogers FA NaVorro Bowman 4 58/43 58/43 Donte Whitner FA FA FA FA FA FA FA F	Glenn Dorsey	6	76/73	10/7		Chris Culliver*	D3
C.J. Spillman 5 63/1 53/1 Bruce Millier D7a Michael Crabtre# 5 58/56 58/56 Demarcus Dobbs FA Anthony Davis 4 58/58 58/58 Jonathan Goodwin FA Mike lupati 4 58/58 58/58 Jonathan Goodwin FA Mike lupati 4 58/58 58/58 Garlos Rogers FA Anthony Dixon 4 58/0 58/0 Ian Williams* FA Anthony Dixon 4 58/0 58/0 Ian Williams* FA Anthony Dixon 4 43/26 43/26 Michael Wilhoite FA FA Michael Wilhoite FA Michael Wilhoite FA FA Michael Wilhoite FA Michael Wilhoite FA FA Michael Wilhoite FA Michael W	Dan Skuta	5	66/10	10/7		Kendall Hunter	
Michael Crabtree# 5							
Anthony Davis							
Mike lupati							
Nation N							
Anthony Dixon							
Alex Boone							
Tramaine Brock		· · · · · · · · · · · · · · · · · · ·					
Colt McCoy 4 28/21 3/0 Joe Looney D4 Chris Culliver* 3 32/6 32/6 Darfus Fleming* D5 Kendall Hunter 3 37/1 37/1 Mario Manningham FA Bruce Miller 3 40/30 40/30 Garrett Celek FA Aldon Smith 3 37/19 37/19 2013 Tony Jerod-Eddie FA Jon Baldwin 3 33/11 6/1 Anquan Boldin TR Demarcus Dobbs 3 33/0 33/0 Glenn Dorsey FA Daniel Kilgore 3 27/0 27/0 Dan Skuta FA Loolin Kaepernick 3 26/17 26/17 Craig Dahl FA Ian Williams* 3 5/1 5/1 Phil Dawson FA Garrett Celek 2 22/1 22/1 Colt McCoy TR Michael Willhoite 2 15/2 15/2 Eric Reid D1 Tony Jerod-Eddie 2<		· · · · · · · · · · · · · · · · · · ·			0010		
Chris Culliver* 3 32/6 32/6 Darius Fleming* D5 Kendall Hunter 3 37/1 37/1 Mario Manningham FA Bruce Miller 3 40/30 40/30 Garrett Celek FA Aldon Smith 3 37/19 37/19 2013 Tony Jerod-Eddie FA Jon Baldwin 3 32/11 6/1 Anquan Boldin TR Demarcus Dobbs 3 33/0 33/0 Glenn Dorsey FA Daniel Kilgore 3 27/0 27/0 Dan Skuta FA Colin Kaepernick 3 26/17 26/17 Craig Dahl FA Garrett Celek 2 22/1 22/1 Colit McCoy TR Michael Wilhoite 2 15/2 15/2 Eric Reid D1 Jory Jerod-Eddie 2 10/1 10/1 Tank Carradine D2a LaMichael James 2 8/0 8/0 Vance McDonald D2b Joe Looney					2012		
Kendall Hunter 3 37/1 Mario Manningham FA Bruce Miller 3 40/30 40/30 Garrett Celek FA Aldon Smith 3 37/19 2013 Tony Jerod-Eddie FA Jon Baldwin 3 32/11 6/1 Anquan Boldin TR Demarcus Dobbs 3 33/0 33/0 Glenn Dorsey FA Daniel Kilgore 3 22/10 27/0 Dan Skuta FA Colin Kaepernick 3 26/17 26/17 Craig Dahl FA Ian Williams* 3 5/1 5/1 Phill Dawson FA Ian Williams* 3 5/1 5/1 Phill Dawson FA Garrett Celek 2 22/1 22/1 Cott McCoy TR Michael Wilhoite 2 15/2 15/2 Eric Reid D1 Iony Jerod-Eddie 2 10/1 10/1 Tank Carradine D2a LaMichael James 2 8/0 8/0<							
Bruce Miller 3 40/30 40/30 Garrett Celek FA Aldon Smith 3 37/19 37/19 2013 Tony Jerod-Eddie FA Jon Baldwin 3 32/11 6/1 Anquan Boldin TR Demarcus Dobbs 3 33/0 Glenn Dorsey FA Daniel Kilgore 3 27/0 27/0 Dan Skuta FA Colin Kaepernick 3 26/17 26/17 Craig Dahl FA Alan Williams* 3 5/1 5/1 Phil Dawson FA Garrett Celek 2 22/1 22/1 Colt McCoy TR Michael Wilhoite 2 15/2 15/2 Eric Reld D1 Tony Jerod - Eddie 2 10/1 10/1 Tank Carradine D2 LaMichael Wilhoite 2 15/2 15/2 Eric Reld D1 Tony Jerod - Eddie 2 10/1 10/1 Tank Carradine D2 LaMichael James 2							
Aldon Smith 3 37/19 37/19 2013 Tony Jerod–Eddie FA Jon Baldwin 3 32/11 6/1 Anquan Boldin TR Demarcus Dobbs 3 33/0 33/0 Glenn Dorsey FA Daniel Kilgore 3 27/0 27/0 Dan Skuta FA Colin Kaepernick 3 26/17 26/17 Craig Dahl FA Iam Williams* 3 5/1 5/1 Phil Dawson FA Garrett Celek 2 22/1 22/1 Colt McCoy TR Michael Wilhoite 2 15/2 15/2 Eric Reid D1 Tony Jerod–Eddie 2 15/2 15/2 Eric Reid D1 Tony Jerod–Eddie 2 10/1 10/1 Tank Carradine D2a LaMichael James 2 8/0 8/0 Vance McDonald D2b Joe Looney 2 0/0 0/0 Corey Lemonier D3 Darius Fleming* 2							
Jon Baldwin 3 32/11 6/1 Anquan Boldin TR					2013		
Demarcus Dobbs 3 33/0 33/0 Glenn Dorsey FA Daniel Kilgore 3 27/0 27/0 Dan Skuta FA Colin Kaepernick 3 26/17 26/17 Craig Dahl FA Ian Williams* 3 5/1 5/1 Phil Dawson FA Garrett Celek 2 22/1 22/1 Colt McCoy TR Michael Wilhoite 2 15/2 15/2 Eric Reid D1 Tony Jerod-Eddie 2 10/1 10/1 Tank Carradine D2a LaMichael James 2 8/0 8/0 Vance McDonald D2b Joe Looney 2 0/0 0/0 Corey Lemonier D3 Darius Fleming* 2 0/0 0/0 Quinton Patton D4a McLeod Bethel—Thompson 2 0/0 0/0 Marcus Lattimore^h D4b Brandon Carswell* 1 0/0 0/0 Marcus Lattimore Dala D5 Berek Carrier 1 <td></td> <td></td> <td></td> <td></td> <td>2010</td> <td></td> <td></td>					2010		
Daniel Kilgore 3 27/0 27/0 Dan Skuta FA Colin Kaepernick 3 26/17 26/17 Craig Dahl FA Ian Williams* 3 5/1 5/1 Phil Dawson FA Garrett Celek 2 22/1 22/1 Colt McCoy TR Michael Wilhoite 2 15/2 15/2 Eric Reid D1 Tony Jerod-Eddie 2 10/1 10/1 Tank Carradine D2a LaMichael James 2 8/0 8/0 Vance McDonald D2b Joe Looney 2 0/0 0/0 Corey Lemonier D3 Darius Fleming* 2 0/0 0/0 Corey Lemonier D3 Baradon Carswell* 1 0/0 0/0 Marcus Lattimore^\tau D4b Brandon Carswell* 1 0/0 0/0 Marcus Lattimore^\tau D4b Brandon Carswell* 1 0/0 0/0 Quinton Dial D5 Berek Carrier 1 <td></td> <td></td> <td></td> <td></td> <td></td> <td></td> <td></td>							
Colin Kaepernick 3 26/17 26/17 Craig Dahl FA Ian Williams* 3 5/1 5/1 Phil Dawson FA Garrett Celek 2 22/1 22/1 Colt McCoy TR Michael Wilhoite 2 15/2 15/2 Eric Reid D1 Tony Jerod—Eddie 2 10/1 10/1 Tank Carradine D2a LaMichael James 2 8/0 8/0 Vance McDonald D2b Joe Looney 2 0/0 0/0 Corey Lemonier D3 Darius Fleming* 2 0/0 0/0 Quinton Patton D4 McLeod Bethel—Thompson 2 0/0 0/0 Marcus Lattimore^\ D4b Brandon Carswell* 1 0/0 0/0 Quinton Dial D5 Breek Carrier 1 1/0 1/0 Nick Moody D6 Eric Reid R 10/10 1/0 Adam Snyder FA Vance McDonald R 10							
Ian Williams* 3 5/1 5/1 Phil Dawson FA							
Michael Wilhoite 2 15/2 15/2 Eric Reid D1 Tony Jerod-Eddie 2 10/1 10/1 Tank Carradine D2a LaMichael James 2 8/0 8/0 Vance McDonald D2b Joe Looney 2 0/0 0/0 Corey Lemonier D3 Darius Fleming* 2 0/0 0/0 Quinton Patton D4a McLeod Bethel-Thompson 2 0/0 0/0 Marcus Lattimore^\ D4b Brandon Carswell* 1 0/0 0/0 Quinton Dial D5 Brandon Carswell* 1 0/0 0/0 Quinton Dial D5 Derek Carrier 1 1/0 1/0 Nick Moody D6 Eric Reid R 10/10 1/0 Nick Moody D6 Eric Reid R 10/10 1/0 Nick Moody D6 Eric Reid R 10/10 10/1 Nick Moody D6 Eric Reid R 10/10		3		5/1			FA
Tony Jerod–Eddie 2 10/1 Tank Carradine D2a LaMichael James 2 8/0 8/0 Vance McDonald D2b Joe Looney 2 0/0 0/0 Corey Lemonier D3 Darius Fleming* 2 0/0 0/0 Quinton Patton D4a McLeod Bethel—Thompson 2 0/0 0/0 Marcus Lattimore^ D4b Brandon Carswell* 1 0/0 0/0 Quinton Dial D5 Derek Carrier 1 1/0 1/0 Nick Moody D6 Eric Reid R 10/10 10/10 Adam Snyder FA Vance McDonald R 10/2 10/2 Alex Debniak* FA Vance McDonald R 10/2 10/2 Alex Debniak* FA Corey Lemonier R 10/0 10/0 Luke Marquardt^ FA Kevin McDermott R 10/0 10/0 Kevin McDermott FA Buryl Morris R 7/0	Garrett Celek	2	22/1	22/1		Colt McCoy	TR
LaMichael James 2 8/0 Vance McDonald D2b Joe Looney 2 0/0 0/0 Corey Lemonier D3 Darius Fleming* 2 0/0 0/0 Quinton Patton D4a McLeod Bethel—Thompson 2 0/0 0/0 Marcus Lattimore^ D4b Brandon Carswell* 1 0/0 0/0 Quinton Dial D5 Derek Carrier 1 1/0 1/0 Nick Moody D6 Eric Reid R 10/10 10/10 Adam Snyder FA Vance McDonald R 10/2 10/2 Alex Debniak* FA Kevin McDermott R 10/0 10/0 Kevin McDermott FA Kevin McDermott R 10/0	Michael Wilhoite		15/2	15/2		Eric Reid	D1
Joe Looney 2 0/0 0/0 Corey Lemonier D3 Darius Fleming* 2 0/0 0/0 Quinton Patton D4a McLeod Bethel-Thompson 2 0/0 0/0 Marcus Lattimore^ D4b Brandon Carswell* 1 0/0 0/0 Quinton Dial D5 Derek Carrier 1 1/0 1/0 Nick Moody D6 Eric Reid R 10/10 10/10 Adam Snyder FA Vance McDonald R 10/2 10/2 Alex Debniak* FA Corey Lemonier R 10/10 10/10 Adam Snyder FA Vance McDonald R 10/2 10/2 Alex Debniak* FA Corey Lemonier R 10/10 10/0 Luke Marquardt^\hamparate* FA Kevin McDermott R 10/0 10/0 Kevin McDermott FA Darryl Morris R 7/0 7/0 Lawrence Okoye* FA Quinton Patton <td< td=""><td></td><td></td><td></td><td></td><td></td><td></td><td></td></td<>							
Darius Fleming* 2 0/0 0/0 Quinton Patton D4a McLeod Bethel—Thompson 2 0/0 0/0 Marcus Lattimore^ D4b Brandon Carswell* 1 0/0 0/0 Quinton Dial D5 Derek Carrier 1 1/0 1/0 Nick Moody D6 Eric Reid R 10/10 10/10 Adam Snyder FA Vance McDonald R 10/2 10/2 Alex Debniak* FA Corey Lemonier R 10/0 10/0 Luke Marquardt^ FA Kevin McDermott R 10/0 10/0 Kevin McDermott FA Darryl Morris R 7/0 7/0 Lawrence Okoye* FA Quinton Patton R 4/0 4/0 Bubba Ventrone FA Quinton Dial R 2/0 2/0 Brandon Carswell* FA Nick Moody R 1/0 1/0 Eric Wright FA Tank Carradine R							
McLeod Bethel—Thompson 2 0/0 0/0 Marcus Lattimore^ D4b Brandon Carswell* 1 0/0 0/0 Quinton Dial D5 Derek Carrier 1 1/0 1/0 Nick Moody D6 Eric Reid R 10/10 10/10 Adam Snyder FA Vance McDonald R 10/2 10/2 Alex Debniak* FA Corey Lemonier R 10/0 10/0 Luke Marquardt^ FA Kevin McDermott R 10/0 10/0 Kevin McDermott FA Darryl Morris R 7/0 7/0 Lawrence Okoye* FA Quinton Patton R 4/0 4/0 Bubba Ventrone FA Quinton Dial R 2/0 2/0 Brandon Carswell* FA Nick Moody R 1/0 1/0 Eric Wright FA Nick Moody R 1/0 0/0 Jon Baldwin TR Marcus Lattimore^A R 0							
Brandon Carswell* 1 0/0 0/0 Quinton Dial D5 Derek Carrier 1 1/0 1/0 Nick Moody D6 Eric Reid R 10/10 10/10 Adam Snyder FA Vance McDonald R 10/2 10/2 Alex Debniak* FA Corey Lemonier R 10/0 10/0 Luke Marquardt^ FA Kevin McDermott R 10/0 10/0 Kevin McDermott FA Darryl Morris R 7/0 7/0 Lawrence Okoye* FA Quinton Patton R 4/0 4/0 Bubba Ventrone FA Quinton Dial R 2/0 2/0 Brandon Carswell* FA Nick Moody R 1/0 1/0 Eric Wright FA Nick Moody R 1/0 0/0 Jon Baldwin TR Marcus Lattimore^A R 0/0 0/0 Kassim Osgood FA Alex Debniak* R 0/0							
Derek Carrier 1 1/0 1/0 Nick Moody D6 Eric Reid R 10/10 10/10 Adam Snyder FA Vance McDonald R 10/2 10/2 Alex Debniak* FA Corey Lemonier R 10/0 10/0 Luke Marquardt^ FA Kevin McDermott R 10/0 10/0 Kevin McDermott FA Darryl Morris R 7/0 7/0 Lawrence Okoye* FA Quinton Patton R 4/0 4/0 Bubba Ventrone FA Quinton Dial R 2/0 2/0 Brandon Carswell* FA Nick Moody R 1/0 1/0 Eric Wright FA Nick Moody R 1/0 0/0 Jon Baldwin TR Marcus Lattimore^A R 0/0 0/0 Kassim Osgood FA Alex Debniak* R 0/0 0/0 Darryl Morris FA Luke Marquardt^A R 0/0							
Eric Reid R 10/10 10/10 Adam Snyder FA Vance McDonald R 10/2 10/2 Alex Debniak* FA Corey Lemonier R 10/0 10/0 Luke Marquardt^ FA Kevin McDermott R 10/0 10/0 Kevin McDermott FA Darryl Morris R 7/0 7/0 Lawrence Okoye* FA Quinton Patton R 4/0 4/0 Bubba Ventrone FA Quinton Dial R 2/0 2/0 Brandon Carswell* FA Nick Moody R 1/0 1/0 Eric Wright FA Nick Moody R 1/0 1/0 Eric Wright FA Tank Carradine R 0/0 0/0 Jon Baldwin TR Marcus Lattimore^A R 0/0 0/0 Exassim Osgood FA Alex Debniak* R 0/0 0/0 Darryl Morris FA Luke Marquardt^A R 0/0							
Vance McDonald R 10/2 10/2 Alex Debniak* FA Corey Lemonier R 10/0 10/0 Luke Marquardt^ FA Kevin McDermott R 10/0 10/0 Kevin McDermott FA Darryl Morris R 7/0 7/0 Lawrence Okoye* FA Quinton Patton R 4/0 4/0 Bubba Ventrone FA Quinton Dial R 2/0 2/0 Brandon Carswell* FA Nick Moody R 1/0 1/0 Eric Wright FA Nick Moody R 1/0 1/0 Eric Wright FA Tank Carradine R 0/0 0/0 Jon Baldwin TR Marcus Lattimore^A R 0/0 0/0 Kassim Osgood FA Alex Debniak* R 0/0 0/0 Darryl Morris FA Luke Marquardt^A R 0/0 0/0 McLeod Bethel—Thompson FA		<u> </u>					
Corey Lemonier R 10/0 10/0 Luke Marquardt^ FA Kevin McDermott R 10/0 10/0 Kevin McDermott FA Darryl Morris R 7/0 7/0 Lawrence Okoye* FA Quinton Patton R 4/0 Bubba Ventrone FA Quinton Dial R 2/0 2/0 Brandon Carswell* FA Nick Moody R 1/0 1/0 Eric Wright FA Tank Carradine R 0/0 0/0 Jon Baldwin TR Marcus Lattimore^ R 0/0 0/0 Kassim Osgood FA Alex Debniak* R 0/0 0/0 Darryl Morris FA Luke Marquardt^^ R 0/0 0/0 McLeod Bethel—Thompson FA							
Kevin McDermott R 10/0 10/0 Kevin McDermott FA Darryl Morris R 7/0 7/0 Lawrence Okoye* FA Quinton Patton R 4/0 4/0 Bubba Ventrone FA Quinton Dial R 2/0 2/0 Brandon Carswell* FA Nick Moody R 1/0 1/0 Eric Wright FA Tank Carradine R 0/0 0/0 Jon Baldwin TR Marcus Lattimore^ R 0/0 0/0 Kassim Osgood FA Alex Debniak* R 0/0 0/0 Darryl Morris FA Luke Marquardt^ R 0/0 0/0 McLeod Bethel—Thompson FA							
Darryl Morris R 7/0 7/0 Lawrence Okoye* FA Quinton Patton R 4/0 4/0 Bubba Ventrone FA Quinton Dial R 2/0 2/0 Brandon Carswell* FA Nick Moody R 1/0 1/0 Eric Wright FA Tank Carradine R 0/0 0/0 Jon Baldwin TR Marcus Lattimore^ R 0/0 0/0 Kassim Osgood FA Alex Debniak* R 0/0 0/0 Darryl Morris FA Luke Marquardt^ R 0/0 0/0 McLeod Bethel—Thompson FA							
Quinton Patton R 4/0 4/0 Bubba Ventrone FA Quinton Dial R 2/0 2/0 Brandon Carswell* FA Nick Moody R 1/0 1/0 Eric Wright FA Tank Carradine R 0/0 0/0 Jon Baldwin TR Marcus Lattimore^ R 0/0 0/0 Kassim Osgood FA Alex Debniak* R 0/0 0/0 Darryl Morris FA Luke Marquardt^ R 0/0 0/0 McLeod Bethel—Thompson FA							
Quinton Dial R 2/0 2/0 Brandon Carswell* FA Nick Moody R 1/0 1/0 Eric Wright FA Tank Carradine R 0/0 0/0 Jon Baldwin TR Marcus Lattimore^ R 0/0 0/0 Kassim Osgood FA Alex Debniak* R 0/0 0/0 Darryl Morris FA Luke Marquardt^ R 0/0 0/0 McLeod Bethel—Thompson FA							
Nick Moody R 1/0 1/0 Eric Wright FA Tank Carradine R 0/0 0/0 Jon Baldwin TR Marcus Lattimore^ R 0/0 0/0 Kassim Osgood FA Alex Debniak* R 0/0 0/0 Darryl Morris FA Luke Marquardt^ R 0/0 0/0 McLeod Bethel—Thompson FA							
Tank Carradine R 0/0 0/0 Jon Baldwin TR Marcus Lattimore^ R 0/0 0/0 Kassim Osgood FA Alex Debniak* R 0/0 0/0 Darryl Morris FA Luke Marquardt^ R 0/0 0/0 McLeod Bethel—Thompson FA							
Marcus Lattimore^ R 0/0 0/0 Kassim Osgood FA Alex Debniak* R 0/0 0/0 Darryl Morris FA Luke Marquardt^ R 0/0 0/0 McLeod Bethel—Thompson FA							
Alex Debniak*R0/00/0Darryl MorrisFALuke Marquardt^R0/00/0McLeod Bethel-ThompsonFA	Marcus Lattimore^						
Luke Marquardt^ R 0/0 0/0 McLeod Bethel-Thompson FA							

^{*}Injured Reserve List

[^]Reserve/NFI

[#]Reserve/Physically Unable to Perform

2013 SAN FRANCISCO 49ERS PARTICIPATION CHART

	GB	at SEA	IND	at STL	HOII	ARZ	at TEN	at IAY	CAR	at NO	at WAS STL	. SEA	at TB	ATL	at ARZ			
PLAYER	9–8		9-22								11-25 12-					GP 0	as I	ONP IA
Asomugha, Nnamdi	NB	P	P	IA	IA	IA	IA		NR	NR							1	0 5
Baldwin, Jon	IA	IA ND	IA	P	WR	P	P		P	P							1	0 4
Bethel—Thompson, M. Boldin, Anguan	NR WR	<u>NR</u> WR	<u>NR</u> WR	NR WR	NR WR	<u>IA</u> WR	IA WR		<u>IA</u> WR	<u>IA</u> WR							<u>0</u> 10	0 5
Boone, Alex	RG	RG	RG	RG	RG	RG			RG	RG							10	0 0
Bowman, NaVorro	ILB	ILB	ILB	ILB	ILB	ILB			ILB	ILB							10	0 0
Brock, Tramaine	P	Р	Р	Р	NB	P		<u> </u>	<u>P</u>	P						-10	1	0 0
Brooks, Ahmad Brown, Tarell	OLB RCB	OLB RCB	OLB RCB	OLB RCB	OLB RCB	OLB RCB			<u>OLB</u> RCB	OLB RCB							10 10	0 0
Bykowski, Carter	PS	PS	PS	PS	PS	PS			PS	PS							0	0 0
Carradine, Tank	NFI	NFI	NFI	NFI	NFI	NFI			IA	IA							0	0 2
Carrier, Derek	PS	PS	PS	PS	PS	PS			PS	P							0	0 0
Carswell, Brandon Celek, Garrett	IR P	<u>IR</u> TE	IR P	IR P	IR P	<u>IR</u> P			IR P	IR IA							<u>0</u> 1	0 0
Cox. Perrish	P	P	P	P	P	P			<u>.</u> Р	NR							0	0 0
Crabtree, Michael	PUP	PUP	PUP	PUP	PUP	PUP			PUP	PUP						0	0	0 0
Culliver, Chris	IR	<u>IR</u>	IR	<u>IR</u>	<u>IR</u>	<u>IR</u>	<u>IR</u>		IR	IR							0	0 0
Cunningham, Jermaine Dahl, Craig	<u>NR</u> P	<u>NR</u> P	NR P	NR P	IA P	IA P	IA P		<u>NR</u> P	NR P							<u>0</u> 0	0 4
Daniels, B.J.	ΪΑ	IA	ĪA .	IA .	NR	NR		-	NR	NR							0	0 4
Davis, Anthony	RT	RT	RT	RT	RT	RT	RT		RT	RT						10 1	10	0 0
Davis, Vernon	TE	<u>TE</u>	<u>IA</u>	<u>TE</u>	TE	<u>TE</u>	<u>TE</u>		<u>TE</u>	<u>TE</u>							9	0 1
<u>Dawson, Phil</u> Debniak, Alex	P IR	P IR	P IR	P IR	P IR	P IR	P IR	•	<u>P</u> IR	P IR							0	0 0
Dial. Quinton	NFI	NFI	NFI	NFI	NFI	NFI	P P		in IA	DNP							0	1 1
Dixon, Anthony	Р	Р	Р	Р	Р	Р	P	P	Р	Р							0	0 0
Dobbs, Demarcus	SUS	P	Р	Р	P	P			P	P							0	0 0
Dorsey, Glenn	P	P IR	NT	NT	Р	NT			NT	NT							7 0	0 0
Fleming, Darius Goodwin, Jonathan	IR C	C	IR C	IR C	IR C	IR C	IR C		<u>IR</u> C	IR C							<u>u</u> 10	0 0
Gore, Frank	RB	RB	RB	RB	RB	RB	RB		RB	RB							10	0 0
Hampton, Jewel	PS	PS	PS	PS	PS	PS			PS	PS							0	0 0
Harper, Chris	IA P	IA P	IA P	IA P	IA P	IA P	NR P		NR P	NR P							0	0 6
Hunter, Kendall Jupati, Mike	LG	LG	LG	LG	LG	LG	•		LG	LG							<u>0</u> 10	0 0
Jacobs, Chuck	PS	PS	PS	PS	PS	PS			PS PS	PS							0	0 0
James, LaMichael	IA	IA	IA	Р	Р	IA	IA	., .	Р	Р							0	0 6
Jerod-Eddie, Tony	P	IA	P	Р	P	P	P	•	<u>P</u>	LDT							1	0 1
Kaepernick, Colin Kilgore, Daniel	QB P	<u>QB</u> P	QB P	QB P	QB P	QB P	QB P		<u>QB</u> P	QB P							10 0	0 0
Lattimore, Marcus	NFI	NFI	NFI	NFI	NFI	NFI		•	NFI	NFI							0	0 0
Lee, Andy	Р	Р	Р	Р	Р	Р	Р	P	P	Р							0	0 0
Lemonier, Corey	P	P	P	P	P	P	P	<u> </u>	<u>P</u>	P							0	0 0
Looney, Joe Manningham, Mario	<u>IA</u> PUP	<u>ia</u> Pup	<u>ia</u> Pup	<u>ia</u> Pup	<u>IA</u> PUP	IA PUP	<u>IA</u> PUP		<u>IA</u> WR	IA WR							<u>0</u> 2	0 10 0 0
Marecic, Owen	NR	NR	DNP	IA	NR	NR			NR	NR							0	1 1
Marquardt, Luke	NFI	NFI	NFI	NFI	NFI	NFI	NFI		NFI	NFI							0	0 0
McCoy, Colt	DNP	DNP	DNP	<u>P</u>	<u>P</u>	DNP	DNP		<u>DNP</u>	DNP							0	7 0
McDermott, Kevin McDonald, Ray	<u>P</u> LDT	P LDT	P LDT	P LDT	P LDT	P LDT	P LDT		<u>P</u> LDT	P IA							<u>0</u> 9	0 0
McDonald, Vance	P	P	TE	TE	P	P	Р		P	P							2	0 0
Miller, Bruce	FB	FB	FB	FB	FB	FB	FB		FB	FB							10	0 0
Moody, Nick	<u>P</u>	<u>IR</u>	<u>IR</u>	<u>IR</u>	<u>IR</u>	<u>IR</u>	<u>IR</u>		<u>IR</u>	IA							0	0 1
Moore, Marlon Morris, Darryl	P PS	P PS	P PS	IA P	P P	P P	IA P		<u>NR</u> P	NR P							0	0 2
Netter, Al	NR	NR	NR	NR	NR	NR			PS	PS							0	0 0
Okoye, Lawrence	IR	IR	IR	IR	IR	IR	IR	IR	IR	IR						0	0	0 0
Omameh, Patrick	PS	PS	PS	PS	PS	NR	NR		NR	NR							0	0 0
Osgood, Kassim Patton, Quinton	NR P	P P	<u>Р</u> Р	P P	P IA	P IA	P IA		<u>IA</u> IA	P IA							<u>0</u> 0	0 1 0 6
Purcell, Mike	PS	PS	PS	PS	PS	PS	PS		PS PS	PS							0	0 0
Reed, D'Aundre	NR	NR	NR	PS	PS	PS	PS	PS	PS	PS						0	0	0 0
Reid, Eric	FS	FS	FS	FS	FS	FS	FS		FS	FS							10	0 0
Rogers, Carlos Skelton, John	LCB NR	LCB NR	LCB NR	LCB NR	LCB IA	LCB NR	LCB NR		<u>LCB</u> NR	<u>LCB</u> NR							<u>10</u> 0	0 0
Skuta, Dan	P P	P P	P P	OLB	OLB	OLB	OLB		OLB	OLB							7	0 0
Smith, Aldon	0LB	OLB	OLB	NFI	NFI	NFI	NFI		P	P							3	0 0
Smith, Justin	RDT	RDT	RDT	RDT	RDT	RDT	RDT		RDT	RDT							10	0 0
Snyder, Adam	<u>Р</u> Р	<u>Р</u> Р	P P	<u>Р</u> Р	P	P P	P P	<u> </u>	<u>Р</u> Р	<u>Р</u> Р							0	0 0
Spillman, C.J. Staley, Joe	LT LT	LT LT	LT LT	LT LT	P LT	LT LT	LT LT	•	<u>P</u> LT	LT LT							<u>0</u> 10	0 0
Stupar, Nate	IA	IA	IA	P	P	P	P		NR	NR							0	0 3
Thomas, Michael	PS	PS	PS	PS	PS	PS	PS	PS	PS	PS						0	0	0 0
Tukuafu, Will	IA D	NR	NR	NR	NR	NR	NR		NR D	NR D							0	0 1
Ventrone, Bubba Whitner, Donte	P SS	P SS	P SS	P SS	P SS	P SS	P SS		P SS	P SS							<u>0</u> 10	0 0
Wilhoite, Michael	<u>55</u> P	<u>აა</u> P	<u>აა</u> P	ILB	ILB	<u> </u>	<u> </u>		<u>აა</u> P	<u>აა</u> P							2	0 0
Williams, lan	P	NT	İR	IR	IR	İR	İR		İR	İR							1	0 0
Williams, Kyle	WR	Р	WR	Р	Р	WR	WR	WR	Р	NR						9	5	0 0
Willis, Patrick	ILB	ILB	ILB	IA NEI	IA	ILB	ILB		ILB	ILB P							8	0 2
Wright, Eric Position = Starter, P = P	NFI	NFI DND D	NFI Nd Not D	NFI lov IA —	NFI Inactive	NFI ND — Ini	NFI Jurad Baa		IA — Emore		untorhook DLI	D _ Dhyoior	ally Unoble	to Dorfo		_1_	0	0 1

Position = Starter, P = Played, DNP = Did Not Play, IA = Inactive, IR = Injured Reserve, EQ = Emergency Quarterback, PUP = Physically Unable to Perform, NR = Not on Roster, PS = Practice Squad, NFI = Non-Football Injury, SUS = Suspended, EXP = Roster Exemption, PSI = Practice Squad/Injured, BYE – Week 9

2013 SAN FRANCISCO 49ERS GAME-BY-GAME STARTERS

	OFFENSE													
Opp GB at Sea Ind at StL Hou Arz at Ten at Jax	WR Boldin Boldin Boldin Boldin Boldin Boldin Boldin Boldin	LT Staley Staley Staley Staley Staley Staley Staley	LG lupati lupati lupati lupati lupati lupati lupati	C Goodwin Goodwin Goodwin Goodwin Goodwin Goodwin Goodwin	RG Boone Boone Boone Boone Boone Boone Boone	RT A. Davis A. Davis A. Davis A. Davis A. Davis A. Davis A. Davis A. Davis A. Davis A. Davis	TE V. Davis V. Davis McDonald V. Davis V. Davis V. Davis V. Davis V. Davis V. Davis V. Davis	WR Williams Williams Baldwin Williams Williams Williams	FB Miller Miller Miller Miller Miller Miller Miller	RB Gore Gore Gore Gore Gore Gore Gore	QB Kaepernick Kaepernick Kaepernick Kaepernick Kaepernick Kaepernick Kaepernick Kaepernick	Other Celek (TE) McDonald (TE)		
car at NO at Was StL Sea at TB Atl at Arz	Boldin Boldin	Staley Staley Staley	lupati lupati	Goodwin Goodwin	Boone Boone	A. Davis A. Davis A. Davis	V. Davis V. Davis V. Davis	Manningham Manningham	Miller Miller	Gore Gore	Kaepernick Kaepernick			

DEFENSE Dpp LDT NT RDT OLB ILB ILB OLB LCB RCB SS FS Other														
LDT	NT	RDT	OLB	ILB	ILB	OLB	LCB	RCB	SS	FS	Other			
McDonald		J. Smith	Brooks	Bowman	Willis	A. Smith	Rogers	T. Brown	Whitner	Reid	Asomugha (CB)			
McDonald	I. Williams	J. Smith	Brooks	Bowman	Willis	A. Smith	Rogers	T. Brown	Whitner	Reid				
McDonald	Dorsey	J. Smith	Brooks	Bowman	Willis	A. Smith	Rogers	T. Brown	Whitner	Reid				
McDonald	Dorsey	J. Smith	Brooks	Bowman	Wilhoite	Skuta	Rogers	T. Brown	Whitner	Reid				
McDonald	-	J. Smith	Brooks	Bowman	Wilhoite	Skuta	Rogers	T. Brown	Whitner	Reid	Brock (CB)			
McDonald	Dorsey	J. Smith	Brooks	Bowman	Willis	Skuta	Rogers	T. Brown	Whitner	Reid				
McDonald	Dorsey	J. Smith	Brooks	Bowman	Willis	Skuta	Rogers	T. Brown	Whitner	Reid				
McDonald	Dorsey	J. Smith	Brooks	Bowman	Willis	Skuta	Rogers	T. Brown	Whitner	Reid				
McDonald	Dorsey	J. Smith	Brooks	Bowman	Willis	Skuta	Rogers	T. Brown	Whitner	Reid				
Jerod-Eddie	e Dorsey	J. Smith	Brooks	Bowman	Willis	Skuta	Rogers	T. Brown	Whitner	Reid				
	-						•							
	McDonald McDonald McDonald McDonald McDonald McDonald McDonald McDonald McDonald	McDonald McDonald I. Williams McDonald Dorsey McDonald Dorsey McDonald Dorsey McDonald Dorsey McDonald Dorsey McDonald Dorsey McDonald Dorsey	McDonald McDonald I. Williams J. Smith McDonald Dorsey J. Smith McDonald Dorsey J. Smith McDonald Dorsey J. Smith McDonald Dorsey J. Smith McDonald Dorsey J. Smith McDonald Dorsey J. Smith McDonald Dorsey J. Smith McDonald Dorsey J. Smith McDonald Dorsey J. Smith	McDonald McDonald McDonaldJ. Smith I. Williams DorseyJ. Smith J. Smith J. SmithBrooks BrooksMcDonald McDonaldDorsey DorseyJ. Smith J. SmithBrooksMcDonald McDonaldDorsey DorseyJ. Smith J. SmithBrooksMcDonald McDonaldDorsey DorseyJ. Smith J. SmithBrooksMcDonaldDorsey DorseyJ. SmithBrooksMcDonaldDorseyJ. SmithBrooksMcDonaldDorseyJ. SmithBrooks	LDTNTRDTOLBILBMcDonaldJ. SmithBrooksBowmanMcDonaldI. WilliamsJ. SmithBrooksBowmanMcDonaldDorseyJ. SmithBrooksBowmanMcDonaldDorseyJ. SmithBrooksBowmanMcDonaldDorseyJ. SmithBrooksBowmanMcDonaldDorseyJ. SmithBrooksBowmanMcDonaldDorseyJ. SmithBrooksBowmanMcDonaldDorseyJ. SmithBrooksBowmanMcDonaldDorseyJ. SmithBrooksBowmanMcDonaldDorseyJ. SmithBrooksBowman	LDTNTRDTOLBILBILBMcDonaldJ. SmithBrooksBowmanWillisMcDonaldDorseyJ. SmithBrooksBowmanWillisMcDonaldDorseyJ. SmithBrooksBowmanWillisMcDonaldDorseyJ. SmithBrooksBowmanWilhoiteMcDonaldDorseyJ. SmithBrooksBowmanWillisMcDonaldDorseyJ. SmithBrooksBowmanWillisMcDonaldDorseyJ. SmithBrooksBowmanWillisMcDonaldDorseyJ. SmithBrooksBowmanWillisMcDonaldDorseyJ. SmithBrooksBowmanWillis	LDTNTRDTOLBILBILBOLBMcDonaldJ. SmithBrooksBowmanWillisA. SmithMcDonaldDorseyJ. SmithBrooksBowmanWillisA. SmithMcDonaldDorseyJ. SmithBrooksBowmanWillisA. SmithMcDonaldDorseyJ. SmithBrooksBowmanWilhoiteSkutaMcDonaldDorseyJ. SmithBrooksBowmanWillisSkutaMcDonaldDorseyJ. SmithBrooksBowmanWillisSkutaMcDonaldDorseyJ. SmithBrooksBowmanWillisSkutaMcDonaldDorseyJ. SmithBrooksBowmanWillisSkutaMcDonaldDorseyJ. SmithBrooksBowmanWillisSkuta	LDTNTRDTOLBILBILBOLBLCBMcDonald McDonald McDonaldJ. Smith DorseyBrooks J. SmithBrooks Bowman BrooksBowman Bowman Brooks Bowman WillisA. Smith Willis Willis Bowman WillisA. Smith Rogers Willis Skuta Willis Skuta RogersMcDonald McDonald McDonaldDorsey Dorsey Dorsey J. Smith J. Smith J. Smith Brooks Brooks Brooks Bowman Brooks Bowman Brooks Bowman Willis Brooks Bowman Willis Brooks Bowman Willis Brooks Bowman Willis Brooks Bowman Willis Willis Willis Skuta Skuta Rogers Rogers Rogers	LDTNTRDTOLBILBILBOLBLCBRCBMcDonaldJ. SmithBrooksBowmanWillisA. SmithRogersT. BrownMcDonaldDorseyJ. SmithBrooksBowmanWillisA. SmithRogersT. BrownMcDonaldDorseyJ. SmithBrooksBowmanWilhoiteSkutaRogersT. BrownMcDonaldDorseyJ. SmithBrooksBowmanWilhoiteSkutaRogersT. BrownMcDonaldDorseyJ. SmithBrooksBowmanWillisSkutaRogersT. BrownMcDonaldDorseyJ. SmithBrooksBowmanWillisSkutaRogersT. BrownMcDonaldDorseyJ. SmithBrooksBowmanWillisSkutaRogersT. BrownMcDonaldDorseyJ. SmithBrooksBowmanWillisSkutaRogersT. BrownMcDonaldDorseyJ. SmithBrooksBowmanWillisSkutaRogersT. Brown	LDTNTRDTOLBILBILBOLBLCBRCBSSMcDonald McDonald McDonald DorseyJ. Smith J. Smith J. Smith DorseyBrooks Brooks J. Smith Brooks Brooks Brooks Brooks Bowman Brooks Bowman Willis Brooks Bowman Willis Brooks Bowman Willis Brooks Bowman Willoite Willis Willis Willis Willis Willis Skuta Willis Skuta Rogers Rogers Rogers Rogers Rogers Rogers T. Brown Whitner Whitner Whitner Whitner Whitner Willis Willis Skuta Rogers Rogers Rogers Rogers T. Brown T. Brown Whitner Whitner Whitner Whitner McDonald Dorsey J. Smith Dorsey J. Smith Brooks Brooks Bowman Willis Brooks Bowman Willis Skuta Willis Skuta Rogers Rogers Rogers T. Brown T. Brown Whitner Whitner	LDTNTRDTOLBILBILBOLBLCBRCBSSFSMcDonald McDonald McDonaldJ. Smith DorseyBrooks J. Smith J. SmithBrooks Bowman Brooks Bowman Brooks Bowman Willis Brooks Bowman Willis Bowman Willis Willis Willis Willis Willis Willis A. Smith Willis Skuta Willis Skuta Rogers Rogers Rogers Rogers T. Brown T. Brown Whitner Whitner Whitner Reid Whitner Reid Whitner Willis Skuta Willis Skuta Rogers Rogers Rogers T. Brown T. Brown T. Brown Whitner Whitner Whitner Reid Whitner Reid McDonald McDonald Dorsey Dorsey J. Smith Dorsey J. Smith Brooks Brooks Bowman Brooks Bowman Willis Brown Willis Skuta Willis Skuta Rogers Skuta Rogers T. Brown T. Brown T. Brown Whitner Whitner Reid Whitner Reid			

INACTIVES

Opp GB at Sea Ind at StL Hou Arz at Ten at Jax Car at NO at Was StL Sea at TB Atl at Arz	Daniels/Harper/James/Tukuafu/Stupar/Looney/Baldwin Daniels/Harper/James/Stupar/Jerod—Eddie/Looney/Baldwin Daniels/Harper/James/Stupar/Looney/Baldwin/V. Davis Daniels/Harper/Moore/Asomugha/Marecic/Willis/Looney Patton/Harper/Skelton/Asomugha/Cunningham/Willis/Looney Bethel—Thompson/Patton/Harper/James/Asomugha/Cunningham/Looney Bethel—Thompson/Patton/Moore/James/Asomugha/Cunningham/Looney Bethel—Thompson/Patton/James/Asomugha/Cunningham/Looney/Baldwin Bethel—Thompson/Patton/Osgood/Wright/Dial/Looney/Carradine Bethel—Thompson/Patton/Moody/Looney/Celek/R. McDonald/Carradine

2013 SAN FRANCISCO 49ERS TRANSACTIONS

- Signed DT Lamar Divens, WR Ricardo Lockette, G Al Netter, LB Nate 2 - 7Stupar, G Wayne Tribue and T Kenny Wiggins to Reserve/Future contracts.
- Signed S Michael Thomas to a Reserve/Future contract. 2 - 11
- Released K David Akers.
- Tendered a one-year contract to restricted free agent CB Tramaine Brock. The team also signed WR Joe Hastings to a one-year deal.
- Signed NT lan Williams to a two-year contract extension through the 2015 season.
- Traded QB **Alex Smith** to the Kansas City Chiefs for an undisclosed 2013 draft choice, and a conditional pick in the 2014 NFL Draft. 3 - 12Acquired WR Anquan Boldin from the Baltimore Ravens for an undisclosed 2013 draft pick.
- Signed defensive lineman **Glenn Dorsey** to a two-year contract. 3 - 13
- 3 14Signed LB Dan Skuta to a two-year contract.
- 3 16
- Signed S Craig Dahl to a three-year deal.
 Signed K Phil Dawson and WR Marlon Moore both to a one-year con-3 - 19
- Signed S Darcel McBath to a one-year contract. 3 - 21
- Acquired QB Colt McCoy and an undisclosed 2013 draft pick from the 4–2 Cleveland Browns, sending the Browns two undisclosed 2013 draft picks.
- Signed CB Nnamdi Asomugha to a one-year contract.
- Traded 1st round pick (31st overall) and 3rd round pick (74th overall) to 4 - 25Dallas for 18th overall pick. Selected S Eric Reid in the 1st round (18th
- 4 26Traded 34th overall to Tennessee for 2013 2nd round pick (40th overall), a 2013 7th round pick (216th overall) and a 3rd round pick in 2014. Selected DT Cornellius "Tank" Carradine (40th overall) and TE Vance McDonald (55th overall) in the 2nd round. Traded pick (61st overall) along with 2013 6th round pick (173rd overall) to Green Bay for 2nd round pick (55th overall). Traded 3rd round pick (93rd overall) and 6th round pick (216th overall) to
- in the 3rd round. 4 - 27Selected WR Quinton Patton (128th overall) and RB Marcus Lattimore (131st overall) in the 4th round.
 - Selected DT Quinton Dial (157th overall) in the 5th round. Selected LB Nick Moody (180th overall) in the 6th round.

Green Bay for 88th overall pick. Selected LB Corey Lemonier (88th overall)

- Selected QB B.J. Daniels (237th overall), T Carter Bykowski (246th overall) and CB Marcus Cooper (252nd overall) in the 7th round.
- Signed G Adam Snyder to a two-year contract.
- Signed P Anthony Santella to a one-year deal and signed the following 12 undrafted free agents: C Sherman Carter, FB Alex Debniak, TE MarQueis Gray, RB D.J. Harper, WR Chuck Jacobs, T Luke Marquardt, LS Kevin McDermott, CB Darryl Morris, DL Lawrence Okoye, G Patrick Omameh, NT Mike Purcell and CB Lowell Rose.
- Signed the following five draft picks to four-year deals: DT Quinton Dial, 5 - 10LB Nick Moody, QB B.J. Daniels, T Carter Bykowski, and CB Marcus
- Signed FB Jason Schepler to a three-year deal. 5 - 14
- 5 22Signed WR Quinton Patton to a four-year deal. The team also claimed TE/ LS Kyle Nelson off of waivers from the San Diego Chargers and waived P Anthony Santella.
- Signed S Raymond "Bubba" Ventrone to a two-year contract and waived 6 - 3FB Jason Schepler.
- Hired Eric Mangini as senior offensive consultant. Signed WR Kassim Os-6-4 good to a one-year contract and waived WR Joe Hastings.
- Signed rookie LB Corey Lemonier to a four-year deal.
- Signed FB **Jason Schepler** to a three—year deal. To make room on the roster for Schepler, the team has waived/injured FB **Alex Debniak**.
- Placed FB Alex Debniak on the injured reserve list.
- Signed WR Brandon Carswell to a two-year contract and waived TE 6 - 12Cameron Morrah.
- 6 19Placed WR Brandon Carswell on the injured reserve list.
- Waived TE/LS Kyle Nelson 7 - 10
- Claimed WR **Charly Martin** off of waivers from Seattle. Signed P **Colton Schmidt** to a three—year deal. 7-11
- 7-15
- 7-19 Waived CB Lowell Rose.
- LB Darius Fleming, RB Kendall Hunter, WR Mario Manningham and WR 7 - 20Kyle Williams have been placed on the Active/Physically Unable to Perform List. DT Tank Carradine, DT Quinton Dial, RB Marcus Lattimore and T Luke Marquardt have been placed on the Active/Non-Football Injury List.
- 7 23
- Signed CB **Lowell Rose** to a three—year deal. LB **Darius Fleming** and WR **Kyle Williams** have been activated from the 7-25 Active/Physically Unable to Perform List. WR Michael Crabtree has been placed on the Active/Physically Unable to Perform List and DT Lamar Divens has been placed on the Active/Non-Football Injury List.

- 7-26 Activated DT Lamar Divens from the Active/Non-Football Injury List.
- 7-30 The team waived/injured LB Darius Fleming and signed LB Travis Johnson to a three-year deal.
- Placed LB Darius Fleming on the Injured Reserve List. 7 - 31
- 8-2 Waived P Colton Schmidt and C Sherman Carter. Signed WRs Austin Collie and Lavelle Hawkins to one-year deals.
- Waived WR Charly Martin and signed P Colton Schmidt to a three-year 8-6
- 8-8 Signed CB **Eric Wright** to a one-year contract and placed him on the Non-Football Injury/Illness List. Waived CB Lowell Rose to make room on the roster for Wright.
- 8-10 Activated RB Kendall Hunter from the Active/Physically Unable to Perform List
- Made a trade with the Kansas City Chiefs. The 49ers acquired WR Jon 8 - 19Baldwin in return for sending WR A.J. Jenkins to the Chiefs.
- Signed QB Seneca Wallace to a one-year deal and waived WR Ricardo 8-22 Lockette
 - Placed S Darcel McBath on the Injured Reserved List and claimed LB Joe Holland off of waivers from Tampa Bay.
- Waived the following players: RB **D.J. Harper**, G **Al Netter**, QB **Scott Tolzien**, LB **Joe Holland** and P **Colton Schmidt**. 8-26
- 8-27 Traded LB Parys Haralson to the New Orleans Saints for an undisclosed draft pick.
 - Placed DT Tank Carradine, DT Quinton Dial, RB Marcus Lattimore, T Luke Marquardt and CB Eric Wright on the Reserve/Non Football Injury
 - Placed WR Michael Crabtree and WR Mario Manningham on the Reserve/Physically Unable to Perform List
 - Placed CB Chris Culliver on the Injured Reserve List, and waived/injured DT Lamar Divens and DT Lawrence Okoye.
 - Signed LB Joe Holland to a one-year deal.
- Waived S Darcel McBath from the Injured Reserve List.
 - Placed DT Lamar Divens and DT Lawrence Okoye on the Injured Reserve
- 8-31 Placed TE/DT Demarcus Dobbs on the Reserve/Suspended List. Waived the following 21 players: T Carter Bykowski, WR Austin Collie, CB Marcus Cooper, TE MarQueis Gray, WR Chad Hall, RB Jewel Hampton, WR Lavelle Hawkins, LB Joe Holland, WR Chuck Jacobs, LS Brian Jennings, LB Travis Johnson, CB Darryl Morris, G Patrick Omameh, WR Kassim Osgood, NT Mike Purcell, S Trenton Robinson, FB Jason Sche pler, S Michael Thomas, G Wayne Tribue, QB Seneca Wallace and T Kenny Wiggins.
- 9 2Traded LB Cam Johnson to the Indianapolis Colts for an undisclosed draft pick. Waived DT Lamar Divens from the Injured Reserve List.
 - Signed the following 7 players to the practice squad: T Carter Bykowski, RB Jewel Hampton, WR Chuck Jacobs, CB Darryl Morris, G Patrick Omameh, NT Mike Purcell, S Michael Thomas. Signed WR Chris Harper to a three-year deal.
- Waived/injured FB/DT Will Tukuafu and removed TE/DT Demarcus Dobbs 9 - 10from the Reserve/Suspended List.
- Placed LB Nick Moody on the Injured Reserve/Designated for Return List 9 - 11and signed WR Kassim Osgood to a one-year deal.
- 9-17 Placed NT Ian Williams on the Injured Reserve List and signed FB Owen Marecic to a one-year deal.
- Placed LB Aldon Smith on the Reserve/NFI List. 9-23
- Promoted CB **Darryl Morris** from the practice squad to the 53—man roster. 9 - 24Signed LB **D'Aundre Reed** to the team's practice squad.
- 10-1 Waived QB B.J. Daniels and FB Owen Marecic
- Signed LB Jermaine Cunningham to a one-year deal.
- 10 2
- Signed QB **John Skelton** to a one–year deal.

 Waived QB **John Skelton** and claimed QB **McLeod Bethel–Thompson** off 10-9 of waivers from the Minnesota Vikings.
- Signed G Al Netter to the team's practice squad. 10-14
- Waived WR Chris Harper. 10 - 17
- 10-19 Activated DT Quinton Dial from the Reserve/NFI List.
- 10-29 Waived LB Jermaine Cunningham and activated DT Tank Carradine from the Reserve/NFI List.
- 10-30 Waived WR Marlon Moore.
- 10-31 Activated LB Aldon Smith from the Reserve/NFI List.
 - Waived LB Nate Stupar.
- 11–1 11 - 4Waived CB Nnamdi Asomugha. Activated WR Mario Manningham from the Physically Unable to Perform List and CB Eric Wright from the Reserve/ NFI List
- Activated LB Nick Moody from the Injured Reserve/Designated to Return 11-12 List. Waived CB Perrish Cox and WR Kyle Williams.
- Promoted TE **Derek Carrier** to the 53-man roster from the team's practice 11-16 squad.
- 11-18 Signed CB Dax Swanson to the team's practice squad.

2013 SAN FRANCISCO 49ERS REGULAR SEASON STATISTICS

Date 9/8 9/15 9/22 9/26 10/6 10/13 10/20 10/27 11/10 11/17 11/25 12/1	W/L W L W W W W W L	Sco 34- 3-2 7-2 35- 34- 32- 31- 42- 9-1 20-	28 9 7 11 3 20 17 10		Gree at S India at S Hou Arize at Te at Ja Card at N at W		ille ans	Atte	69,732 69,732 56,640 69,732 56,640 69,732 69,732 69,143 83,559 69,732 73,025	Rushin F. Gore C. Kaep K. Hunte L. Jame A. Dixor K. Willia M. Moo B. Mille C. McCc 49ers Oppone	ernick er er er er er er er nms er er er	No 175 56 50 10 15 2 1 4 3 316 268		Yds 748 335 219 37 35 23 9 7 -3 1,410 1,038	1	Avg 4.3 6.0 4.4 3.7 2.3 1.5 9.0 1.8 -1.0 4.5 3.9		Long 34t 28 41 11 8 13 9 3 -1 41 30		TD 7 3 3 0 2 0 0 0 0 0 15 9
12/15 12/23 12/29					Atla	ampa Ba nta rizona	у			Receivi A. Boldi V. Davis B. Mille F. Gore	n	47 34 16 12		630 553 176 125	1 1 1	Avg 3.4 6.3 1.0 0.4		43 64t 43 29		TD 3 8 0 0
3rd D 4th D	t Downs ing ing lty Down: Mac Down Pct. Down: Mac Down Pct.				;	49ers 171 77 81 13 1/135 37.8% 6/8 75.0% 29:31		Орр	57 109 19 50/143 35.0% 6/12 50.0% 30:29	K. Willia V. McDo	onald ningham vin er K re ss	12 12 7 4 3 2 1 1 1		123 113 96 38 28 13 30 6 4 3	3	9.4 9.4 3.7 9.5 9.3 6.5 80.0 6.0 4.0 3.0 0.0		16 25 14 15 9 30 6 4 3		0 0 0 0 0 0
Total Net Avg. I Total Avg. I Net Yards Avg. I	Yards Per Game Plays Per Play Rushing Per Game Rushes	I				3,090 309.0 592 5.2 1410 141.0 316 1,680			3238 323.8 654 5.0 1038 103.8 268 2200	49ers Oppone Interce T. Brock E. Reid A. Brool C. Roge	ents ptions (KS rs	142 212 No 4 3 1	! !	1,815 2,350 Yds 82 54 22 11 6	1 1 2 1 2 1 2	2.8 1.1 Avg 20.5 8.0 22.0		64t 75t Long 41 53 22 11 6		11 11 TD 1 0 0
Sacki Gross Atten Comp	Per Game ed/Yards I s Yards npts/Compoletion Pc ntercepte	Lost pletion t.	S		25	168.0 4/135 1,815 62/142 56.3%		3	220.0 21/150 2350 365/212 58.1%	T. Jeroc D. White 49ers Oppone	ner ents	11 11 7 No 54		0 175 115 Avg 48.7	1		TB 5	53 43 In	Lg 62	0 1 0 B
Punts/Avo Net Punti Penalties Fumbles/	erage ng Avg. /Yards					4/48.7 42.9 4/538 13/8			54/44.7 40.6 60/559 17/10	A. Lee 49ers Oppone		54 54 53	2,631 2,413 Ret	48.7 44.7 FC	42.9 41.4 Yds	9 4	5 3 Avg	16 16 21	62 65 .ong	0 0 1
Touchdov Rushi Passi Retur	vns ing ing					29 15 11 3			20 9 11 0	K.Willia <u>L. Jame</u> 49ers Oppone	ms es		12 5 17 29	20 0 20 15	61 58 119 214	}	5.1 11.6 7.0 7.4		22 18 22 33	0 0 0 0
Score By 49ers Opponents Scoring	Periods S	r D	Q1 54 31 Ru	8	2 8 9 Rt	Q3 41 33 PAT	Q4 64 75 FG	OT 0 0 2Pt	Pts 247 178 Pts	K. Willia A. Dixor P. Cox	1	No 7 4 3	- -	Yds 134 95 82	1 2 2	Avg 9.1 23.8 27.3		35 47 30		TD 0 0 0
P. Dawson V. Davis F. Gore A. Boldin	1	0 8 7 3	0 0 7 0	0 8 0 3	0 0 0 0	29/29 0/0 0/0 0/0	14/17 0/0 0/0 0/0	0 0 0 0	71 48 42 18	K. Hunto L. Jame Q. Patto 49ers Oppone	es in	2 1 1 18 29	,	29 29 7 376 653	2	4.5 29.0 7.0 20.9 22.5		20 29 7 47 82		0 0 0 0 0
C. Kaeperi K. Hunter A. Dixon D. Skuta T. Brock K. Osgood		3 2 1 1	3 2 0 0	0 0 0 0 0	0 0 0 1 1	0/0 0/0 0/0 0/0 0/0 0/0	0/0 0/0 0/0 0/0 0/0 0/0 0/0	0 0 0 0 0	18 18 12 6 6	Field Government P. Daws 49ers Oppone	oals on	1–19 0/ 0 0/ 0 0/ 0		20-29 6/6 6/6 1/1	30-	-39 3/3 3/3 5/5		40-49 3/4 3/4 5/7		50+ 2/4 2/4 1/2
C. Lemoni 49ers Opponent	ier 2	0 29 20	0 15 9	0 11 11	3 0	0/0 0/0 29/29 18/18	0/0 14/17	0 0 1	247 178	(55G, 29	n: (48N, 270 9G) ents: () (30G ₎				•					

49ers: A. Brooks 6.5, A. Smith 4.5, J. Smith 2.5, N. Bowman 2.0, G. Dorsey 2.0, R. McDonald 1.5, C. Lemonier 1.0, P. Willis 1.0 Total: 21.0, Opponents: 24.0

2-Pt. Converstions: 49ers 0/0, Opponents 1/2

Passing	Att	Cmp	Yds	Cmp%	Yds/Att	TD	TD%	Int	Int%	Long	Sack/Lost	Rating
C. Kaepernick	251	141	1,802	56.2%	7.2	11	4.4%	7	2.8%	64t	24/135	81.8
C. McCoy	1	1	13	100.0%	13.0	0	0.0%	0	0.0%	13	0/0	118.8
49ers	252	142	1,815	56.3%	7.2	11	4.4%	7	2.8%	64t	24/135	82.0
Opponents	365	212	2.350	58.1%	6.4	11	3.0%	11	3.0%	75t	21/150	74.8

Fumbles Lost: C. Kaepernick 4, F. Gore 2, P. Cox 1, K. Hunter 1 Total: 8

Opponent Fumble Recoveries: E. Reid 2, N. Bowman 1, T. Brown 1, T. Jerod-Eddie 1, K. Osgood 1, D. Skuta 1, B. Ventrone 1, D. Whitner 1 Total: 9

2013 DEFENSIVE & SPECIAL TEAM STATISTICS

DEFENSIVE STATISTICS															
PLAYER	N. Bowman 126 76 50 4 2.0 7 13 0 6 2 1														
N. Bowman	126	76	50		2.0	7	13	0	6	2	1				
P. Willis	78	52	26	3	1.0	4	8	0	0	2	0				
J. Smith	75	47	28	5.5	2.5	38	56	0	0	0	0				
D. Whitner	66	40	26	0	0.0	0	0	1	8	2	1				
G. Dorsey	59	34	25	2.5	2.0	3	8	0	0	0	0				
E. Reid	55	42	13	0	0.0	0	0	3	7	0	1				
R. McDonald	53	37	16	6	1.5	23	36	0	0	0	0				
A. Brooks	52	44	8	11.5	6.5	18	34	1	5	1	1				
T. Brown	34	29	5	0	0.0	0	0	0	9	0	2				
C. Rogers	32	23	9	0	0.0	2	4	1	4	0	0				
T. Jerod-Eddie	30	14	16	2	0.0	9	15	1	1	0	1				
D. Skuta	25	15	10	4	0.0	7	14	0	2	0	1				
T. Brock	23	20	3	0	0.0	0	0	4	9	0	0				
M. Wilhoite	21	11	10	1	0.0	0	0	0	1	0	0				
D. Dobbs	21	7	14	0	0.0	5	11	0	1	0	0				
A. Smith	21	14	7	7.5	4.5	12	21	0	0	0	0				
C. Lemonier	12	7	5	1	1.0	9	15	0	3	1	0				
C. Dahl	9	3	6	0	0.0	0	0	0	0	0	0				
C. Spillman	5	3	2	0	0.0	0	0	0	0	0	0				
I. Williams	4	2	2	0	0.0	0	0	0	0	0	0				
P. Cox	4	2	2	0	0.0	0	0	0	0	0	0				
E. Wright	4	4	0	0	0.0	0	0	0	0	0	0				
N. Asomugha 3 2 1 0 0.0 0 0 2 0 0															
Q. Dial															
TOTALS															
Includes own a	nd op	oonen	t fumi	ble rec	overies										

SACKS (21.0)

Brooks (6.5) - 1.0 at Sea., 1.5 at StL, 1.0 at Ten., 2.0 vs. Car., 1.0 at NO **A. Smith (4.5)** - 1.5 vs. GB; 2.0 at Sea., 1.0 vs. Ind.

J. Smith (2.5) - 0.5 at StL, 2.0 at Ten. **Bowman (2.0)** - 2.0 at StL

Dorsey (2.0) - 1.0 at Sea., 1.0 at StL **McDonald (1.5)** - 0.5 vs. GB, 1.0 vs.

Lemonier (1.0) - 1.0 vs. Arz. **Willis (1.0)** - 1.0 vs. Car.

INTERCEPTIONS (11)

Brock (4) - 2-31 vs. Hou., 1-10 at Ten., 1-41 vs. Car.

Reid (3) - 1-0 vs. GB, 1-1 at Sea., 1-53 vs. Arz.

Brooks (1) - 1-22 at NO Jerod-Eddie (1) - 1-6 vs. Hou. Rogers (1) - 1-11 vs. Arz. Whitner (1) - 1-0 at StL

TOUCHDOWNS (2)

Brock (1) - 18-yd. INT return vs. Hou. **Skuta (1)** - 47-yd. fumble return at Jax.

SAFETIES (1)

Lemonier (1) - Sacked Cardinals QB Carson Palmer in the end zone vs. Arz.

SINGLE-GAME BESTS

Tackles: 16, 2 times, last by NaVorro Bowman at NO

Tackles for Loss: 4.0, two times, last by NaVorro Bowman at StL

Sacks: 2.0, four times, last by Ahmad Brooks vs. Car.

Passes Defensed: 3 by Tarell Brown at StL **Interceptions:** 2 by Tramaine Brock vs. Hou.

Forced Fumbles: 1, eight times, last by Ahmad Brooks at NO Fumble Recoveries: 1, six times, last by Dan Skuta at Jax.

Special Teams Tackles: 3, two times, last by Kassim Osgood vs. Arz.

•	JF L	.CIA	<u>- '</u>	LAI	113			
PLAYER	Tot	Solo	Ast	KDs	FF	FR	BP	PTS
C. Spillman	13	8	5	3	0	0	13	542
C. Dahl	5	4	1	13	0	0	4	447
B. Ventrone	7	5	2	5	0	1	5	420
A. Dixon	1	0	1	4	1	0	3	398
M. Wilhoite	10	9	1	2	0	0	3	376
K. Osgood	8	4	4	5	0	1	11	361
P. Dawson	0	0	0	0	0	0	1	348
A. Lee	0	0	0	0	0	0	0	272
C. Lemonier	4	2	2	4	0	0	2	249
T. Brock	2	2	0	3	0	0	0	249
D. Skuta	4	3	1	3	0	0	0	244
D. Dobbs	1	0	1	1	0	0	0	233
N. Stupar	5	1	4	2	0	0	3	210
D. Morris	6	4	2	0	0	0	6	207
K. McDermott	0	0	0	0	0	0	0	190
B. Miller	4	2	2	0	0	0	3	173
D. Kilgore	0	0	0	3	0	0	0	172
V. McDonald	0	0	0	0	0	0	0	152
E. Reid	4	1	3	0	0	1	5	124
K. Williams	0	0	0	0	0	0	2	122
G. Celek	0	0	0	3	0	0	0	119
J. Smith	0	0	0	2	0	0	0	101
P. Cox	0	0	0	3	0	0	0	98
J. Staley	0	0	0	1	0	0	0	95
A. Brooks	0	0	0	0	0	0	0	94
A. Boone	0	0	0	0	0	0	0	92
A. Davis	0	0	0	0	0	0	0	92
A. Snyder	0	0	0	0	0	0	0	92
T. Jerod-Eddie	0	0	0	1	0	0	0	92
M. lupati	0	0	0	0	0	0	0	90
T. Brown	0	0	0	0	0	0	0	87
G. Dorsey	0	0	0	0	0	0	0	66
P. Willis	0	0	0	0	0	0	0	64
A. Smith	0	0	0	0	0	0	0	48
N. Bowman	1	0	1	0	0	0	0	48
L. James	0	0	0	0	0	0	2	48
N. Moody	0	0	0	0	0	0	0	44
R. McDonald	0	0	0	0	0	0	0	22
M. Moore	0	0	0	0	0	0	0	21
Q. Dial	0	0	0	0	0	0	0	16
K. Hunter	0	0	0	0	0	0	0	14
D. Carrier	0	0	0	0	0	0	0	14
Q. Patton	0	0	0	0	0	0	0	13
J. Goodwin	0	0	<u>0</u>	<u>1</u>	<u>0</u>	0	0	9
I. Williams	0	0	0	01	0	0	0	8
E. Wright	0	0	0	1	0	0	0	8
A. Boldin	<u>0</u>	<u>0</u>	0	0	0	<u>0</u>	0	4000
TOTALS	75	45	30	60	1	3	63	6988

SPECIAL TEAMS

Special Teams Key: Tot (total tackles), Solo (solo tackle), Ast (assisted tackle), KDs (knock down), FF (forced fumble), FR (fumble recovery), BP (big play), PTS (production points as graded by coaching staff)

TOUCHDOWNS (1)

Osgood (1) - fumble recovery in the endzone at Ten.

2013 49ERS OFFENSIVE GAME-BY-GAME TEAM STATISTICS

	GB	ର Sea	Ind	ര StL	Hou	Arz	@ Ten	ര Jax	Car	а ио	@ Was	StL	Sea	а тв	Atl	ര Arz Totals
First Downs	-					7			-				-			
Total	23	12	14	19	17	20	19	25	10	12						<u>171</u>
Rushing	6	5	6	8	11	9	9	14	6	3						77
Passing	17	6	8	8	5	9	8	9	3	8						<u>81</u>
Penalty	0	1	0	3	1	2	2	2	1	1						<u>13</u>
Third Down	_	_	_				_		_							
Conversions	9	3	3	6	4	4	8	6	2	6						<u>51</u>
Attempts	18	12	12	15	11_	14	16	9	13	15						135
<u>Percentage</u>	50.0	25.0	25.0	40.0	36.4	28.6	50.0	66.7	15.4	40.0						37.8
4th Down																
Conversions	1	0	1	1	0	1	0	2	0	0						6
Attempts	1	1	1	1	1	1	0	2	0	0						<u>6</u> 8
Attempts		<u>'</u>	'	<u>'</u>												<u> </u>
Time of Posses	ssion															
49ers	38:35	23:17	23:35	31:45	26:08	34:19	35:46	28:29	27:57	25:21						<u> 29:31</u>
Total Net Yards																
Plays	75	51	53	65	52	69	64	55	52	56						<u>592</u>
<u>Yards</u>	494	207	254	370	284	387	349	398	151	196						3,090
Average	6.6	4.1	4.8	5.7	5.5	5.6	5.5	7.2	2.9	3.5						5.2
Ducking																
Rushing	27	20	23	40	36	20	/ 1	20	27	22						217
<u>Attempts</u> Yards	<u>34</u> 90	100	115	219	<u>36</u> 177	38 149	<u>41</u> 153	38 221	24 105	81						316 1,410
	2.6	5.0	5.0	5.5	4.9	3.9	3.7	5.8	4.4	3.7						4.5
<u>Average</u>	2.0	5.0	5.0	5.5	4.7	3.7	3.7	5.6	4.4	3.7						4.5
Passing																
Net	404	107	139	151	107	238	196	177	46	115						1,680
Sacks	2	3	3	2	1	2	2	0	6	3						24
Yards	8	20	<u> </u>	16	6	14	3	0	45	12						135
Gross	412	127	150	167	113	252	199	177	91	127						1,815
Attempts	39	28	27	23	15	29	21	17	22	31						252
Completions	27	13	13	15	6	16	13	11	11	17						142
Percentage	69.2	46.4	48.1	65.2	40.0	55.2	61.9	64.7	50.0	54.8						56.3
Interceptions	0	3	1	0	0	1	0	0	1	1						7
Punting	_		_	_					_	_						
Number	5	4	7	7	4	66	6	11	7	7						54
Average	47.2	49.0	43.6	54.7	48.8	48.0	46.7	61.0	48.7	49.4						48.7
Net	38.2	36.3	38.4	52.0	43.8	41.7	43.5	45.0	39.4	48.7						42.9
Penalties																
Number	11	12	6	10	3	4	5	4	4	5						64
Yards	85	121	48	85	17	35	42	35	25	45						538
laras	- 00	121			17	- 00	72			40						<u> </u>
Fumbles																
Number	0	2	1	2	1	2	0	3	1	1						<u>13</u>
Lost	0	2	1	2	0	1	0	1	1	0						8
Red Zone																
Number	5	2	1	3	5	4	2	5	11	3						<u>31</u>
<u>Touchdowns</u>	3	0	11	3	2	1	2	5	0	2						<u>19</u>
Field Goals	2	1	0	0	2	2	0	0	11	11						9
Tauchd																
Touchdowns	1	0	1	0	0	4	2	,	0	0						45
Rushing Passing	<u>1</u> 3	<u> </u>	0	<u>3</u> 2	<u>2</u> 1	<u> </u>	<u>3</u> 0	<u>4</u> 1	<u>0</u> 0	<u>0</u> 2						15 11
Returns	0	0	0	0	<u> </u>	0	<u>U</u> 1	<u> </u>	0	0						<u>11</u> 3
1/6/11/112	U	U	U	U	<u> </u>	U	ı	ı	U	U						<u> </u>

2013 49ERS DEFENSIVE GAME-BY-GAME TEAM STATISTICS

	GB	ର Sea	Ind	ര StL	Hou	Arz	ର Ten	@ Jax	Car	а ио	@ Was	StL	Sea	а тв	Atl	ര Arz Totals
First Downs																
Total	23	19	23	14	17	16	15	20	15	23						185
Rushing	5	10	9	0	7	6	2	8	4	6						<u>100</u> 57
Passing	16	5	9	12	9	10	12	10	11	15						109
Penalty	2	4	5	2	1	0	1	2	0	2						19
renatty							<u> </u>									
Third Down																
Conversions	4	5	5	3	6	5	5	4	7	6						<u>50</u>
Attempts	10	16	12	17	16	13	14	14	17	14						143
Percentage	40.0	31.3	41.7	17.6	37.5	38.5	35.7	28.6	41.2	42.9						35.0
4th Down	_		_	_	_	_	_	_	_	_						_
Conversions	0	1	0	0	2	00	0	3	0	00						<u>6</u>
Attempts	0	2	0	0	3	11	0	5	0	11						12
Time of Posses	ccion															
Opponents		34.43	34.25	28.15	33.52	25.7.1	2/.1/.	31.31	32.03	3/20						30:29
орропента	21.23	30.43	30.23	20.13	33.32	23.41	24.14	31.31	32.03	34.37						30.27
Total Net Yards	5															
Plays	58	70	67	65	71	63	57	70	66	67						<u>654</u>
Yards	385	290	336	188	313	403	368	318	250	387						3,238
Average	6.6	4.1	5.0	2.9	4.4	6.4	6.5	4.5	3.8	5.8						<u>5,266</u> 5.0
rwerage	0.0	7.1	0.0	2.7	7.7	0.4	0.0	4.0	0.0	0.0						<u>0.0</u>
Rushing																
Attempts	19	47	40	19	30	21	13	25	31	23						268
Yards	63	172	184	18	131	109	70	90	109	92						1,038
Average	3.3	3.7	4.6	0.9	4.4	5.2	5.4	3.6	3.5	4.0						3.9
Passing																
Net	322	118	152	170	182	294	298	228	141	295						2,200
Sacks	2	4	1	5	1	1	3	0	3	1						21
Yards	11	24	7	32	6	4	28	0	28	10						150
Gross	333	142	159	202	188	298	326	228	169	305						2,350
Attempts	37	19	26	41	40	41	41	45	32	43						365
Completions		8	17	19	22	25	25	29	16	30						212
Percentage	56.8	42.1	65.4	46.3	55.0	61.0	61.0	64.4	50.0	69.8						58.1
Interceptions		1	0	1	3	2	1	0	1	1						11
Punting																
Number	6	5	4	11	3	5	6	4	7	3						<u>54</u>
Average	46.2	34.0	48.0	44.5	50.3	43.6	43.8	44.5	45.7	51.3						<u>44.7</u>
Net	44.8	34.0	44.5	42.7	41.0	42.2	43.8	38.5	37.9	43.7						<u>41.4</u>
Penalties																
Number	5	10	1	8	7	6	10	6	3	4						<u>60</u>
<u>Yards</u>	44	84	10	82	52	38	100	76	25	48						<u>559</u>
Fumbles	1	1	0	0	0	0	4	4	0	0						45
Number	1	1	0	2	2	3	<u> </u>	<u> </u>	3	3						<u>17</u>
Lost	11	0	0	11	11	2	1	11	11	2						10
Red Zone																
Number	1.	L	1.	1	1	2	2	2	0	5						27
Touchdowns	<u>4</u> 4	<u>6</u> 3	3	<u> </u>	0	<u>2</u> 2	<u>Z</u> 1	<u> </u>	0	2						
		<u>3</u> 2	<u>3</u> 1	0	0	<u>Z</u> 0	<u> </u>	0	<u>U</u>	3						16 7
Field Goals	0			U	U	U	<u> </u>	U	U	<u>J</u>						
Touchdowns																
Rushing	1	2	3	0	0	1	0	0	1	1						9
Passing	3	1	0	1	0	2	2	1	0	1						11
Returns	0	0	0	0	0	0	0	0	0	0						0
recuins																<u> </u>

2013 SAN FRANCISCO 49ERS TEAM HIGHS & LOWS

SAN FRANCISCO 49ERS										
В	ests/High	Opponent	Date	Worsts/Lows	Opponent	Date				
First Downs	25	at Jacksonville	10/27/13	10	vs. Carolina	11/10/13				
Third-Down %	6-9-67%	at Jacksonville	10/27/13	2-13-15%	vs. Carolina	11/10/13				
Total Net Yards	494	vs. Green Bay	9/8/13	151	vs. Carolina	11/10/13				
Offensive Plays	75	vs. Green Bay	9/8/13	51	at Seattle	9/15/13				
Avg. Per Play	7.2	at Jacksonville	10/27/13	2.9	vs. Carolina	11/10/13				
Rushing Yards	221	at Jacksonville	10/27/13	81	at New Orleans	11/17/13				
Rushes	41	at Tennessee	10/20/13	20	at Seattle	9/15/13				
Rushing Avg.	5.8	at Jacksonville	10/27/13	2.6	vs. Green Bay	9/8/13				
Net Passing Yards	404	vs. Green Bay	9/8/13	46	vs. Carolina	11/10/13				
Completions	27	vs. Green Bay	9/8/13	6	vs. Houston	10/6/13				
Attempts	39	vs. Green Bay	9/8/13	15	vs. Houston	10/6/13				
Completions %	69.2	vs. Green Bay	9/8/13	40.0	vs. Houston	10/6/13				
Avg. Gain Per Passing Play	10.4	at Jacksonville	10/27/13	1.6	vs. Carolina	11/10/13				
Interceptions Thrown	0	5 times, last at Jax.	10/27/13	3	at Seattle	9/15/13				
Fumbles Lost	0	4 times, last at NO	11/17/13	2	2 times, last at StL	9/26/13				
Turnovers	0	3 times, last at Ten.	10/20/13	5	at Seattle	9/15/13				
Penalties	3	vs. Houston	10/6/13	12	at Seattle	9/15/13				
Penalty Yards	17	vs. Houston	10/6/13	121	at Seattle	9/15/13				
Gross Punting Avg.	61.0	at Jacksonville	10/27/13	43.6	vs. Indianapolis	9/22/13				
Net Punting Avg.	52.0	at St. Louis	9/26/13	36.3	at Seattle	9/15/13				
Time of Poss.	38:35	vs. Green Bay	9/8/13	23:17	at Seattle	9/15/13				

OPPONENTS OPPONENTS										
Wors	sts/Lows	Opponent	Date	Bests/Highs	Opponent	Date				
First Downs	14	at St. Louis	9/26/13	23	3 times, last at NO	11/17/13				
Third-Down % 3	-17-18%	at St. Louis	9/26/13	6-14-43%	at New Orleans	11/17/13				
Total Net Yards	188	at St. Louis	9/26/13	403	vs. Arizona	10/13/13				
Offensive Plays	57	at Tennessee	10/20/13	71	vs. Houston	10/6/13				
Avg. Per Play	2.9	at St. Louis	9/26/13	6.6	vs. Green Bay	9/8/13				
Rushing Yards	18	at St. Louis	9/26/13	184	vs. Indianapolis	9/22/13				
Rushes	13	at Tennessee	10/20/13	47	at Seattle	9/15/13				
Rushing Avg.	0.9	at St. Louis	9/26/13	5.4	at Tennessee	10/20/13				
Net Passing Yards	118	at Seattle	9/15/13	322	vs. Green Bay	9/8/13				
Completions	8	at Seattle	9/15/13	30	at New Orleans	11/17/13				
Attempts	19	at Seattle	9/15/13	45	at Jacksonville	10/27/13				
Completions %	42.1	at Seattle	9/15/13	69.8	at New Orleans	11/17/13				
Avg. Gain Per Passing Play	3.7	at St. Louis	9/26/13	8.3	vs. Green Bay	9/8/13				
Interceptions Thrown	3	vs. Houston	10/6/13	0	2 times, last at Jax.	10/27/13				
Fumbles Lost	2	vs. Arizona	10/13/13	0	2 times, last vs. Ind.	9/22/13				
Turnovers	4	2 times, last vs. Arz.	10/13/13	0	vs. Indianapolis	9/22/13				
Penalties	10	2 times, last at Ten.	10/20/13	1	vs. Indianapolis	9/22/13				
Penalty Yards	100	at Tennessee	10/20/13	10	vs. Indianapolis	9/22/13				
Gross Punting Avg.	34.0	at Seattle	9/15/13	51.3	at New Orleans	11/17/13				
Net Punting Avg.	34.0	at Seattle	9/15/13	44.8	vs. Green Bay	9/8/13				
Time of Poss.	21:25	vs. Green Bay	9/8/13	36:43	at Seattle	9/15/13				

2013 SAN FRANCISCO 49ERS INDIVIDUAL HIGHS

Long Plays		Player	Opponent	Date
Longest Run (yards)	41	Kendall Hunter	at Jacksonville	10/27/13
Longest TD Run (yards)	34t	Frank Gore	at St. Louis	9/26/13
Longest Pass Completion (yards)	64t	Colin Kaepernick - Vernon Davis	vs. Houston	10/6/13
Longest TD Pass	64t	Colin Kaepernick - Vernon Davis	vs. Houston	10/6/13
Longest Punt Return (yards)	22	Kyle Williams	vs. Houston	10/6/13
Longest Kickoff Return (yards)	47	Anthony Dixon	at Jacksonville	10/27/13
Longest Interception Return (yards)	53	Eric Reid	vs. Arizona	10/13/13
Longest Punt (yards)	62	Andy Lee	vs. Indianapolis	9/22/13
Longest Field Goal (yards)	55	Phil Dawson	at New Orleans	11/17/13
Single-Game Highs		Player	Opponent	Date
Most Points Scored	12	Six times, most recently		
		Frank Gore & Colin Kaepernick	at Jacksonville	10/27/13
Most Touchdowns	2	Five times, most recently		
		Frank Gore & Colin Kaepernick	at Jacksonville	10/27/13
Most Field Goals	3	Two times, most recently		
		Phil Dawson	vs. Carolina	11/10/13
Most Field Goal Attempts	3	Three times, most recently		
		Phil Dawson	vs. Carolina	11/10/13
Most Rushing Yards	153	Frank Gore	at St. Louis	9/26/13
Most Rushing Attempts	25	Frank Gore	vs. Arizona	10/13/13
Highest Rushing Avg. (Min. 10 att.)	7.7	Frank Gore	at St. Louis	9/26/13
Most Pass Completions	27	Colin Kaepernick	vs. Green Bay	9/8/13
Most Pass Attempts	39	Colin Kaepernick	vs. Green Bay	9/8/13
Most Gross Passing Yards	412	Colin Kaepernick	vs. Green Bay	9/8/13
Highest Avg. Yards/Per Att. (Min. 10 att.)	10.3	Colin Kaepernick	at Jacksonville	10/27/13
Fewest Interceptions Thrown (Min. 10 att.)	0	Five times, most recently		
		Colin Kaepernick	at Jacksonville	10/27/13
Fewest Times Sacked (Min. 10 att.)	0	Colin Kaepernick	at Jacksonville	10/27/13
Most Receptions	13	Anquan Boldin	vs. Green Bay	9/8/13
Most Receiving Yards	208	Anquan Boldin	vs. Green Bay	9/8/13
Most Punt Returns	3	LaMichael James	vs. Carolina	11/10/13
Most Punt Return Yardage	35	LaMichael James	vs. Carolina	11/10/13
Most Kickoff Returns	4	Kyle Williams	vs. Arizona	10/13/13
Most Kickoff Return Yardage	87	Kyle Williams	vs. Arizona	10/13/13
Most Interceptions	2	Tramaine Brock	vs. Houston	10/6/13
Most Interception Return Yardage	53	Eric Reid	vs. Arizona	10/13/13
Most Tackles	16	Two times, most recently		
		NaVorro Bowman	at New Orleans	11/17/13
Most Sacks	2.0	Four times, most recently		
		Ahmad Brooks	vs. Carolina	11/10/13

2013 SAN FRANCISCO 49ERS TURNOVER BREAKDOWN

		TAF	(EAWAYS				
Date	Opponent	Turnover	Starting L.O.S	Point of Turnover	Resulting L.O.S.	Qtr.	Result (pts)
9/8	GB	T. Brown FR (N. Bowman FF)	GB 10	GB 13	GB 14	2	Touchdown (7)
		E. Reid INT (A. Rodgers)	GB 41	SF 44	SF 44	2	Missed FG (0)
9/15	at Sea.	E. Reid INT (R. Wilson)	SEA 30	SF 24	SF 25	1	Punt (0)
9/22	Ind.	None					
9/26	at StL	D. Whitner INT (S. Bradford)	SF 34	SF 0	SF 20	2	Touchdown (7)
		T. Jerod-Eddie FR (N. Bowman FF)	STL 25	STL 18	STL 3	4	Touchdown (7)
10/6	Hou.	T. Brock INT (M. Schaub)	HOU 16	HOU 18	Endzone	1	Touchdown (7)
		T. Brock INT (M. Schaub)	HOU 46	HOU 45	HOU 32	2	Touchdown (7)
		T. Jerod-Eddie INT (M. Schaub)	SF 27	SF 25	SF 31	3	Touchdown (7)
		D. Whitner FR (D. Whitner FF)	HOU 16	HOU 27	HOU 8	4	Field Goal (3)
10/13	Arz.	E. Reid INT (C. Palmer)	ARZ 47	SF 40	ARZ 7	1	Field Goal (3)
		C. Rogers INT (C. Palmer)	ARZ 3	ARZ 22	ARZ 11	1	Field Goal (3)
		E. Reid FR (P. Willis FF)	SF 31	SF 23	SF 11	3	Touchdown (7)
		N. Bowman FR (C. Lemonier FF)	ARZ 29	ARZ 31	ARZ 31	4	Field Goal (3)
10/20	at Ten.	T. Brock INT (J. Locker)	TEN 25	SF 45	TEN 45	2	Touchdown (7)
		K. Osgood FR (ST)	SF 34	TEN 11	Endzone	4	Touchdown (7)
10/27	at Jax.	D. Skuta FR (P. Willis FF)	JAX 39	JAX 45	Endzone	4	Touchdown (7)
11/10	Car.	E. Reid FR (ST)	SF 30	CAR 41	CAR 41	1	Field Goal (3)
		T. Brock INT (C. Newton)	CAR 49	SF 35	CAR 24	2	Field Goal (3)
11/17	at NO	B. Ventrone FR (ST)	NO 48	NO 11	NO 11	2	Touchdown (7)
		C. White FUMBLE out of end zone	SF 36	SF 44	SF 20	2	Field Goal (3)
		A. Brooks INT (D. Brees)	NO 46	NO 44	NO 22	3	Touchdown (7)

Regular Season Totals: 21 takeaways resulted in 105 points

L.O.S. - Line of scrimmage * - Red zone play ST - Special teams play (TB) - Touchback

2013 SAN FRANCISCO 49ERS TURNOVER BREAKDOWN

	GIVEAWAYS										
Date	Opponent	Turnover	Starting L.O.S	Point of Turnover	Resulting L.O.S.	Qtr.	Result (pts)				
9/8	GB	None									
9/15	at Sea.	C. Kaepernick INT (E. Thomas)	SEA 5*	SEA 1	SEA 12	1	Interception (0)				
		C. Kaepernick FUMBLE (C. Avril FF)	SF 40	SF 33	SF 29	2	Field Goal (3)				
		C. Kaepernick INT (R. Sherman)	SF 19	SEA 47	SF 25	4	Field Goal (3)				
		C. Kaepernick INT (K. Chancellor)	SF 13	SF 32	SF 2	4	Touchdown (7)				
		P. Cox FUMBLE (H. Farwell FF) (ST)	SEA 35	SF 20	SF 20	4	End of Game (0)				
9/22	Ind.	C. Kaepernick FUMBLE (J. Freeman FF)	SF 11	SF 8	SF 8	4	Touchdown (7)				
		C. Kaepernick INT (C. Vaughn)	IND 21	IND 3	IND 4	4	End of Game (0)				
9/26	StL	F. Gore FUMBLE (A. Ogletree FF)	SF 29	SF 42	SF 44	3	Punt (0)				
		C. Kaepernick FUMBLE	SF 25	SF 22	SF 24	4	Touchdown (8)				
10/6	Hou.	None									
10/13	Arz.	C. Kaepernick INT (Y. Bell)	ARZ 2*	ARZ 1	ARZ 1	2	Safety (0)				
		C. Kaepernick FUMBLE	ARZ 49	SF 44	SF 44	2	Punt (0)				
10/20	at Ten.	None									
10/27	at Jax.	F. Gore FUMBLE (J. Babin FF)	SF 34	SF 34	SF 28	3	Touchdown (7)				
11/10	Car.	K. Hunter FUMBLE (T. Davis FF)	CAR 39	CAR 39	CAR 45	3	Punt (0)				
		C. Kaepernick INT (D. Florence)	SF 14	SF 42	SF 40	4	End of Game (0)				
11/17	at NO	C. Kaepernick INT (C. White)	SF 36	SF 44	SF 20	2	Fumble (0)				

Regular Season Totals: 15 giveaways resulted in 35 points

L.O.S. - Line of scrimmage * - Red zone play ST - Special teams play

(TB) - Touchback

GAME-BY-GAME T	'URNOVER DI	IFFERENTIAL
----------------	-------------	-------------

<u>Date</u>	<u>Opp</u>	<u>Takeways</u>	<u>Giveaways</u>	Game Total	<u>Total</u>
9/8	GB	2	0	+2	+2
9/15	at Sea.	1	5	-4	-2
9/22	Ind.	0	2	-2	-4
9/26	at StL	2	2	0	-4
10/6	Hou.	4	0	+4	0
10/13	Arz.	4	2	+2	+2
10/20	at Ten.	2	0	+2	+4
10/27	at Jax.	1	1	0	+4
11/10	Car.	2	2	0	+4
11/17	at NO	3	1	+2	+6
11/25	at Was.				
12/1	StL				
12/8	Sea.				
12/15	at TB				
12/23	Atl.				
12/29	at Arz.				

2013 SAN FRANCISCO 49ERS THIRD DOWN EFFICIENCY

	49ERS THIRD-AND												
Date	Орр	1	2	3	4	5	6	7	8	9	10	10+	Totals
9/8	GB	1/1	1/1	0/0	1/1	2/4	1/2	0/1	1/1	2/2	0/1	0/4	9/18
9/15	at Sea.	1/1	0/0	0/1	1/2	0/1	0/1	1/1	0/0	0/0	0/2	0/3	3/12
9/22	Ind.	0/0	1/1	0/1	0/3	0/0	0/1	1/2	1/1	0/0	0/2	0/1	3/12
9/26	at StL	0/1	1/1	0/0	0/1	0/1	0/0	0/1	0/1	1/1	1/2	3/6	6/15
10/6	Hou.	0/0	0/1	0/0	0/0	2/3	0/0	0/0	0/1	1/2	1/2	0/2	4/11
10/13	Arz.	2/2	1/1	0/2	0/1	0/0	0/0	1/4	0/0	0/1	0/1	0/2	4/14
10/20	at Ten.	1/2	1/1	1/1	1/2	1/2	1/2	1/1	0/0	0/0	0/1	1/4	8/16
10/27	at Jax.	1/2	0/0	0/0	0/0	1/2	0/0	2/2	0/0	2/2	0/0	0/1	6/9
11/10	Car.	1/2	0/1	0/0	0/0	0/1	0/0	0/2	0/0	0/1	1/1	0/5	2/13
11/17	at NO	0/0	0/2	3/3	1/2	0/0	0/0	1/1	1/1	0/3	0/1	0/2	6/15
11/25	at Was.												
12/1	StL												
12/8	Sea.												
12/15	at TB												
12/23	Atl.												
12/29	at Arz.												
Regular Season Totals:		7/11 63.6	5/9 55.6	4/8 50.0	4/12 33.3	6/14 42.9	2/6 33.3	7/15 46.7	3/5 60.0	6/12 50.0	3/13 23.1	4/30 13.3	51/135 37.8

	OPPONENTS THIRD-AND												
Date	Орр	1	2	3	4	5	6	7	8	9	10	10+	Totals
9/8	GB	2/2	0/1	0/1	1/1	0/0	0/0	0/1	0/1	0/0	0/1	1/2	4/10
9/15	at Sea.	1/2	0/0	0/0	1/2	0/0	0/1	1/2	1/1	0/0	0/2	1/6	5/16
9/22	Ind.	1/2	0/2	2/2	0/0	1/1	0/0	0/0	0/0	1/2	0/2	0/1	5/12
9/26	at StL	0/1	0/2	0/0	0/0	0/0	0/1	0/1	2/2	1/2	0/4	0/4	3/17
10/6	Hou.	0/1	2/2	0/1	0/0	1/1	1/2	0/0	1/1	1/3	0/2	0/3	6/16
10/13	Arz.	2/3	1/1	0/0	0/2	2/3	0/1	0/1	0/0	0/0	0/1	0/1	5/13
10/20	at Ten.	0/0	1/2	1/2	0/2	1/1	1/1	0/0	1/1	0/1	0/0	0/4	5/14
10/27	at Jax.	0/1	0/1	0/0	0/3	0/1	0/2	1/1	0/1	0/1	1/1	2/2	4/14
11/10	Car.	1/1	0/1	0/2	1/1	1/1	1/1	2/2	1/2	0/1	0/1	0/4	7/17
11/17	at NO	2/2	1/3	1/2	0/2	1/2	0/0	0/0	0/0	0/0	0/0	1/3	6/14
11/25	at Was.												
12/1	StL												
12/8	Sea.												
12/15	at TB												
12/23	Atl.												
12/29	at Arz.												
Regula	r Season Totals:	9/15	5/15	4/10	3/13	7/10	3/9	4/8	6/9	3/10	1/14	5/30	50/143
		60.0	33.3	40.0	23.1	70.0	33.3	50.0	66.7	30.0	7.1	16.7	35.0

2013 SAN FRANCISCO 49ERS RED ZONE PRODUCTION

	SAN FRANCISCO 49ERS															
Date	Орр	Poss	TD	PAT	2-Pt.	FG	MFG	INT	FUM	DWNS, Punt	, HF	GM	PTS	TD%	SCORE PCT.	PTS/ POSS
9/8	GB	5	3	3	0	2	0	0	0	0	0	0	27	60.0%	100.0%	5.4
9/15	at Sea.	2	0	0	0	1	0	1	0	0	0	0	3	0.0%	50.0%	1.5
9/22	Ind.	1	1	1	0	0	0	0	0	0	0	0	7	100.0%	100.0%	7.0
9/26	at StL	3	3	3	0	0	0	0	0	0	0	0	21	100.0%	100.0%	7.0
10/6	Hou.	5	2	2	0	2	0	0	0	1	0	0	20	40.0%	80.0%	4.0
10/13	Arz.	4	1	1	0	2	0	1	0	0	0	0	13	25.0%	75.0%	3.3
10/20	at Ten.	2	2	2	0	0	0	0	0	0	0	0	14	100.0%	100.0%	7.0
10/27	at Jax.	5	5	5	0	0	0	0	0	0	0	0	35	100.0%	100.0%	7.0
11/10	Car.	1	0	0	0	1	0	0	0	0	0	0	3	0.0%	100.0%	3.0
11/17	at NO	3	2	2	0	1	0	0	0	0	0	0	17	66.7%	100.0%	5.7
11/25	at Was.															
12/1	StL															
12/8	Sea.															
12/15	at TB															
12/23	Atl.															
12/29	at Arz.															
TOTALS		31	19	19	0	9	0	2	0	1	0	0	160	61.3%	90.3%	5.2

	OPPONENTS CONTRACTOR OF THE PROPERTY OF THE PR															
Date	Орр	Poss	TD	PAT	2-Pt.	FG	MFG	INT	FUM	DWNS/ Punt	/ HF	GM	PTS	TD%	SCORE PCT.	PTS/ POSS
9/8	GB	4	4	4	0	0	0	0	0	0	0	0	28	100.0%	100.0%	7.0
9/15	at Sea.	6	3	3	0	2	0	0	0	0	0	1	27	50.0%	83.3%	4.5
9/22	Ind.	4	3	3	0	1	0	0	0	0	0	0	24	75.0%	100.0%	6.0
9/26	at StL	1	1	0	1	0	0	0	0	0	0	0	8	100.0%	100.0%	8.0
10/6	Hou.	1	0	0	0	0	1	0	0	0	0	0	0	0.0%	0.0%	0.0
10/13	Arz.	2	2	1	0	0	0	0	0	0	0	0	13	100.0%	100.0%	6.5
10/20	at Ten.	2	1	1	0	1	0	0	0	0	0	0	10	50.0%	100.0%	5.0
10/27	at Jax.	2	0	0	0	0	0	0	0	2	0	0	0	0.0%	0.0%	0.0
11/10	Car.	0	0	0	0	0	0	0	0	0	0	0	0	0.0%	0.0%	0.0
11/17	at NO	5	2	2	0	3	0	0	0	0	0	0	23	40.0%	100.0%	4.6
11/25	at Was.															
12/1	StL															
12/8	Sea.															
12/15	at TB															
12/23	Atl.															
12/29	at Arz.															
TOTALS		27	16	14	1	7	1	0	0	2	0	1	133	59.3%	85.2%	4.9

2013 SAN FRANCISCO 49ERS BIG PLAYS

Rushes of 10-yards or more; Pass completions of 20-yards or more; Returns of 30-yards or more

9/8/13 VS. GREEN BAY

			49ERS	PACKERS							
n	Pass	Ret.	Description	Run	Pass	Ret.	Description				
	25		Colin Kaepernick to Vance McDonald		31		Aaron Rodgers to Jordy Nelson				
	20t		Colin Kaepernick to Vernon Davis		31		Aaron Rodgers to Eddie Lacy				
		30	Perrish Cox kickoff return		22		Aaron Rodgers to Jordy Nelson				
	22		Colin Kaepernick to Anquan Boldin		37		Aaron Rodgers to Jordy Nelson				
	22		Colin Kaepernick to Anguan Boldin		38		Aaron Rodgers to Randall Cobb				
		30	Anthony Dixon kickoff return				•				
	22		Colin Kaepernick to Anguan Boldin								
	30		Colin Kaepernick to Anguan Boldin								
	37		Colin Kaepernick to Vernon Davis								
5			Colin Kaepernick run								
	43		Colin Kaepernick to Anguan Boldin								
3			Kendall Hunter run								

9/15/13 AT SEATTLE

			49ERS		SEAHAWKS						
Run	Pass	Ret.	Description	Run	Pass	Ret.	Description				
12			Colin Kaepernick run			33	Golden Tate punt return				
28			Colin Kaepernick run	21			Marshawn Lynch run				
16			Colin Kaepernick run		35		Russell Wilson to Marshawn Lynch				
14			Colin Kaepernick run	14			Marshawn Lynch run				
				10			Russell Wilson run				
				11			Russell Wilson run				
					51		Russell Wilson to Doug Baldwin				
				13			Robert Turbin run				
				14t			Marshawn Lynch run				
						30	Kam Chancellor INT return				

9/22/13 VS. INDIANAPOLIS

			49ERS				COLTS
Run	Pass	Ret.	Description	Run	Pass	Ret.	Description
14			Colin Kaepernick run	13			Ahmad Bradshaw run
22			Frank Gore run	15			Andrew Luck run
11			Frank Gore run	16			Donald Brown run
21			Frank Gore run		25		Andrew Luck to Reggie Wayne
13t			Kendall Hunter run	27			Ahmad Bradshaw run
	24		Colin Kaepernick to Anquan Boldin				
	30		Colin Kaepernick to Garrett Celek				

9/26/13 AT ST. LOUIS

			49ERS	RAMS							
Run	Pass	Ret.	Description	Run	Pass	Ret.	Description				
18			Frank Gore run		20		Sam Bradford to Chris Givens				
27			Frank Gore run		27		Sam Bradford to Austin Pettis				
	42		Colin Kaepernick to Anquan Boldin								
	20t		Colin Kaepernick to Anguan Boldin								
17			Frank Gore run								
34t			Frank Gore run								
13			Frank Gore run								
12			Kendall Hunter run								
29t			Kendall Hunter run								

2013 SAN FRANCISCO 49ERS BIG PLAYS

Rushes of 10-yards or more; Pass completions of 20-yards or more; Returns of 30-yards or more

10/6/13 VS. HOUSTON

		49ERS				TEXANS
Run	Pass Ret.	Description	Run	Pass	Ret.	Description
13		Kyle Williams run	11			Arian Foster run
11		Kendall Hunter run	16			Arian Foster run
26		Frank Gore run	11			Ben Tate run
14		Colin Kaepernick run	17			Arian Foster run
16		Frank Gore run				
26		Frank Gore run				
	64t	Colin Kaepernick to Vernon Davis				
13		Kendall Hunter run				
11		LaMichael James run				

10/13/13 VS. ARIZONA

			49ERS	CARDINALS							
Run	Pass	Ret.	Description	Run	Pass	Ret.	Description				
		53	Eric Reid INT return		75t		Carson Palmer to Larry Fitzgerald				
		35	Kyle Williams kickoff return		53		Carson Palmer to Brittan Golden				
	26		Colin Kaepernick to Vernon Davis	15t			Andre Ellington run				
17			Colin Kaepernick run	11			Rashard Mendenhall run				
10			Frank Gore run	14			Andre Ellington run				
	61t		Colin Kaepernick to Vernon Davis				· ·				
	28		Colin Kaepernick to Vernon Davis								
	35t		Colin Kaepernick to Vernon Davis								
		32	Kyle Williams kickoff return								
32			Frank Gore run								
15			Frank Gore run								

10/20/13 AT TENNESSEE

		49ERS			TITANS	
Run	Pass Ret.	Description	Run	Pass	Ret.	Description
	24	Colin Kaepernick to Vernon Davis		21		Jake Locker to Kendall Wright
10		Colin Kaepernick run		21		Jake Locker to Delanie Walker
	25	Colin Kaepernick to Anquan Boldin		42		Jake Locker to Nate Washington
20t		Colin Kaepernick run	16			Jake Locker run
20		Colin Kaepernick run		20		Jake Locker to Kendall Wright
	20	Colin Kaepernick to Vance McDonald		66t		Jake Locker to Chris Johnson
	29	Colin Kaepernick to Frank Gore			39	Darius Reynaud kickoff return
				26t		Jake Locker to Delanie Walker

10/20/13 AT JACKSONVILLE

			49ERS	JAGUARS							
un	Pass	Ret.	Description	Run	Pass	Ret.	Description				
	43		Colin Kaepernick to Bruce Miller	11			Maurice Jones-Drew run				
9t			Frank Gore run			40	Jordan Todman kickoff return				
	21		Colin Kaepernick to Anguan Boldin	30			Maurice Jones-Drew run				
2t			Colin Kaepernick run		29t		Chad Henne to Mike Brown				
0			Kyle Williams run								
7			Colin Kaepernick run								
	31		Colin Kaepernick to Vernon Davis								
)			Frank Gore run								
		47	Anthony Dixon kickoff return								
1			Kendall Hunter run								
3			Kendall Hunter run								

2013 SAN FRANCISCO 49ERS BIG PLAYS

Rushes of 10-yards or more; Pass completions of 20-yards or more; Returns of 30-yards or more

11/10/13 VS. CAROLINA

	11/10/13 VS. CARULINA											
			49ERS					PANTHERS				
Run	Pass	Ret.	Description		Run	Pass	Ret.	Description				
11			Frank Gore run		27t			DeAngelo Williams run				
17			Frank Gore run									
13			Frank Gore run									
11			Kendall Hunter run									
14			Frank Gore run									
16			Colin Kaepernick run									

11/17/13 AT NEW ORLEANS

			49ERS	PANTHERS								
Run	Pass	Ret.	Description	Run	Pass	Ret.	Description					
24			Frank Gore run	15			Mark Ingram run					
11			Frank Gore run		44		Drew Brees to Robert Meachem					
16			Colin Kaepernick run			82	Travaris Cadet kickoff return					
				10			Pierre Thomas run					
					34		Drew Brees to Robert Meachem					
					26		Drew Brees to Marques Colston					
					20		Drew Brees to Marques Colston					

TEAM TOTALS

Won in Overtime

By 49ers: 11/14/10 49ers win vs. St. Louis, 23-20 By Opponent: 12/2/12 Rams win at St. Louis, 16-13

1/22/12 Giants win vs. New York, 20-17 - NFC-C

Won by Scoring in the Last Two Minutes of Regulation

By 49ers: 10/16/11 49ers win at Detroit, 25-19 (last score at 1:02)

1/14/12 49ers win vs. New Orleans, 36-32 (last score at 0:09) – NFC-D

By Opponent: 11/17/13 Saints win at New Orleans, 23-20 (last score at 0:00)

1/20/91 Giants win vs. New York, 15-13 (last score at 0:00) - NFC-C

Tied Game by Scoring in the Last Two Minutes of Regulation

By 49ers: 11/11/12 49ers tied vs. St. Louis, 24-24 (tied game at 0:03) By 0pponent: 12/2/12 Rams tied at St. Louis, 13-13 (tied game at 0:00)

Shutout

By 49ers: 9/30/12 49ers win at New York Jets, 34-0

12/29/96 49ers win vs. Philadelphia, 14-0 - NFC-WC

By Opponent: 11/21/10 Buccaneers win vs. Tampa Bay, 21-0

Won by 20-or-More Points

By 49ers: 10/27/13 49ers win at Jacksonville, 42-10

1/29/95 49ers win at San Diego, 49-26 – SB XXIX

By Opponent: 9/22/13 Colts win vs. Indianapolis, 27-7

1/12/03 Buccaneers win at Tampa Bay, 31-6 - NFC-D

Won After Trailing by 20-or-More Points

By 49ers: 10/2/11 49ers win at Philadelphia, 24-23 (Eagles ahead 23-3 in 3rd Q)

1/5/03 49ers win vs. New York, 39-38 (Giants ahead 38-14 in 3rd Q) - NFC-WC

By Opponent: 11/6/88 Cardinals win at Arizona, 24-23 (49ers ahead 23-0 in 3rd Q)

Held a 28-or-More Point Lead

By 49ers: 10/27/13 49ers win at Jacksonville, 42-10 (49ers ahead 42-10, 4th Q)

1/29/95 49ers win vs. San Diego, 49-26 (49ers ahead 49-18 in 4th Q) – SB XXIX

By Opponent: 12/23/12 Seahawks win at Seattle, 42-13 (29)

1/4/87 Giants win at New York, 49-3 (46) - NFC-D

Held a 21-or-More Point Lead

By 49ers: 10/27/13 49ers win at Jacksonville, 42-10 (49ers ahead 42-10, 4th Q)

1/12/13 49ers win vs. Green Bay, 45-31 (49ers ahead 45-24 in 4th Q) - NFC-D

By Opponent: 9/15/13 Seahawks win at Seattle, 29-3 (26)

2/3/13 Ravens win vs. Baltimore, 34-31 (Ravens ahead 28-6 in 3rd Q) - SB XLVII

Scored 20-or-More Points in a Quarter

By 49ers: 10/7/12 49ers win vs. Buffalo, 45-3 (21 points, 4th Q)

1/15/94 49ers win vs. Dallas, 38-28 (21 points, 1st Q) – NFC-D 12/16/12 Patriots loss at New England, 34-41 (24 points, 4th Q)

1/12/03 Buccaneers win at Tampa Bay, 31-6 (21 points, 2nd Q) – NFC-D

Scored 20-or-More Points in a Half

By Opponent:

By 49ers: 10/27/13 49ers win at Jacksonville, 42-10 (28 points, 1st half)

2/3/13 49ers loss vs. Baltimore, 31-34 (25 points, 2nd half) - SB XLVII

By Opponent: 9/15/13 Seahawks win at Seattle, 29-3 (24 points, 2nd half)

2/3/13 Ravens win vs. Baltimore, 34-31 (21 points, 1st half) - SB XLVII

Held Opponent without a Touchdown

By 49ers: 10/6/13 49ers win vs. Houston, 34-3 (1 FG)

12/29/96 49ers win vs. Philadelphia, 14-0 – NFC-WC By Opponent: 11/10/13 Panthers win vs. Carolina, 10-9 (3 FGs)

1/12/03 Buccaneers win at Tampa Bay, 31-6 (2 FG) – NFC-D

Touchdowns Scored by Offense and Defense

By 49ers: 10/27/13 49ers win at Jacksonville, 42-10 (5 offense, 1 defense)

1/3/98 49ers win vs. Minnesota, 38-22 (5 offense, 1 defense) – NFC-D

By Opponent: 10/10/10 Eagles win vs. Philadelphia, 27-24 (2 offense, 1 defense)

1/13/12 Packers loss vs. Green Bay, 31-45 (3 offense, 1 defense) - NFC-D

TEAM TOTALS

Touchdowns Scored by Offense, Defense and Special Teams

By 49ers: 10/4/09 49ers win vs. St. Louis, 35-0 (2 offense, 2 defense, 1 special teams)
By 0pponent: 9/23/07 Steelers win at Pittsburgh, 37-16 (2 offense, 1 defense, 1 special teams)

Safety Scored

By 49ers: 10/13/13 Corey Lemonier sacked QB Carson Palmer in the end zone vs. Arizona

2/3/13 Sam Koch OB in end zone, forced by Chris Culliver vs. Baltimore - SB XLVII

By Opponent: 9/15/13 Penalty on Bruce Miller enforced in end zone

Successful Two Point Conversion

By 49ers: 11/13/11 Alex Smith pass to Michael Crabtree vs. NY Giants

1/5/03 Jeff Garcia pass to Terrell Owens vs. New York Giants – NFC-WC

By Opponent: 9/26/13 Benny Cunningham run at St. Louis

1/14/12 Drew Brees pass to Darren Sproles vs. New Orleans - NFC-D

Failed Two Point Conversion Attempt

By 49ers: 11/23/08 Pass failed from Shaun Hill to Isaac Bruce at Dallas

2/3/13 Pass failed from Colin Kaepernick to Randy Moss vs. Baltimore - SB XLVII

By Opponent: 10/13/13 Pass failed from Patrick Peterson to Larry Fitzgerald vs. Arizona

1/13/02 Pass failed from Brett Favre to Bubba Franks at Green Bay – NFC-WC

OFFENSIVE TOTALS

500-or-More Total Net Yards of Offense

By 49ers: 10/7/12 49ers win vs. Buffalo, 45-3 (621; 311 rushing, 310 passing)

1/12/13 49ers win vs. Green Bay, 45-31 (579, 323 rushing, 256 passing) - NFC-D

By Opponent: 12/16/12 Patriots loss at New England, 34-41 (520; 95 rushing, 425 passing)

400-or-More Total Net Yards of Offense

By 49ers: 9/8/13 49ers win vs. Green Bay, 34-28 (494, 90 rushing, 404 passing)

2/3/13 49ers loss vs. Baltimore, 31-34 (468, 182 rushing, 286 passing)

By Opponent: 10/13/13 Cardinals loss vs. Arizona, 20-32 (403; 109 rushing, 294 passing)

1/20/13 Falcons loss at Atlanta, 24-28 (477, 81 rushing, 396 passing) - NFC-C

300-or-More Net Yards Rushing by Team

By 49ers: 10/7/12 49ers win vs. Buffalo, 45-3 (311)

1/12/13 49ers win vs. Green Bay, 45-31 (323) - NFC-D

By Opponent: 10/8/72 Rams win at Los Angeles, 31-7 (302)

200-or-More Net Yards Rushing by Team

By 49ers: 10/27/13 49ers win at Jacksonville, 42-10 (221)

1/12/13 49ers win vs. Green Bay, 45-31 (323) - NFC-D

By Opponent: 9/26/10 Chiefs win at Kansas City, 31-10 (207)

1/4/87 Giants win at New York (216) - NFC-D

Individual 200-Yard Rushing Game

By 49ers: 9/20/09 Frank Gore (16-207-2 TDs) vs. Seattle

By Opponent: Never

Individual 150-Yard Rushing Game

By 49ers: 9/26/13 Frank Gore (20-153-1 TD) at St. Louis

1/12/13 Colin Kaepernick (16-181-2 TDs) vs. Green Bay - NFC-D

By Opponent: 11/7/04 Shaun Alexander (26-160-2 TDs) at Seattle

1/4/87 Joe Morris (24-159, 2 TDs) at New York Giants – NFC-D

Individual 100-Yard Rushing Game

By 49ers: 10/13/13 Frank Gore (25-101) vs. Arizona

2/3/13 Frank Gore (19-110-1 TD) vs. Baltimore - SB XLVII

By Opponent: 12/23/12 Marshawn Lynch (26-111-1 TD) at Seattle

1/5/03 Tiki Barber (26-115, 1 TD) vs. New York Giants – NFC-WC

Two 100-Yard Rushers in the Same Game

By 49ers: 11/13/77 Wilbur Jackson (22-123) & Delvin Williams (25-110-1 TD) vs. New Orleans

1/12/13 Colin Kaepernick (16-181-2 TDs) and Frank Gore (23-119-1 TD) vs. Green Bay - NFC-D

By Opponent: 11/8/53 Skeets Quinlan (11-119) & Tank Younger (12-101-1 TD) at Los Angeles Rams

OFFENSIVE TOTALS

Consecutive 100-Yard Rushing Games

By 49ers: 10/2/11-11/6/11 Frank Gore (15-127-1 TD) at Phi.; Frank Gore (20-125-1 TD) vs. TB; Frank Gore (15-141-1 TD) at

Det., Frank Gore (31-134-1 TD) vs. Cle., Frank Gore (19-107) at Was.

By Opponent: 10/14/12-10/18/12 Ahmad Bradshaw (27-116-1 TD) vs. New York Giants; Marshawn Lynch (19-103) vs. Seattle

12/31/83-1/8/84 Billy Sims [20-114-2 TDs] vs. Detroit - NFC-D; John Riggins [36-123-2 TDs] at Washington -

NFC-C

Combined 200-Yard Rushing by Two Players

By 49ers: 9/26/13 202 by Frank Gore (20-153-1 TD) and Kendall Hunter (11-49-1 TD) at St. Louis

1/12/13 300 by Colin Kaepernick (16-181-2 TDs) and Frank Gore (23-119-1 TD) vs. Green Bay - NFC-D

By Opponent: 10/8/72 211 by Bob Thomas (19-142) and Larry Smith (2-69-1 TD) at Los Angeles

Individual with 30-or-More Carries

By 49ers: 10/30/11 Frank Gore (31-134) vs. Cleveland By Opponent: 12/21/08 Steven Jackson (32-108) at St. Louis

1/8/84 John Riggins (36-123) at Washington – NFC-C

Individual with 25-or-More Carries

By 49ers: 10/13/13 Frank Gore (25-101) vs. Arizona

1/3/98 Terry Kirby (25-120) vs. Minnesota – NFC-D 9/15/13 Marshawn Lynch (28-98-2 TDs) at Seattle

By Opponent: 9/15/13 Marshawn Lynch (28-98-2 TDs) at Seattle

1/5/03 Tiki Barber (26-115) vs. New York Giants – NFC-WC

Rushing Play of 80-or-More Yards

By 49ers: 9/20/09 80t by Frank Gore vs. Seattle

1/1/89 80t by Roger Craig vs. Minnesota - NFC-D

By Opponent: 12/9/07 84t by Chester Taylor vs. Minnesota

Rushing Play of 60-or-More Yards

By 49ers: 10/17/10 64 by Frank Gore vs. Oakland

1/1/89 80t by Roger Craig vs. Minnesota - NFC-D

By Opponent: 12/9/07 84t by Chester Taylor vs. Minnesota

Rushing Play of 40-or-More Yards

By 49ers: 10/27/13 41 by Kendall Hunter at Jacksonville

1/12/13 56t by Colin Kaepernick vs. Green Bay - NFC-D

By Opponent: 10/17/10 43 by Louis Murphy vs. Oakland 56 by Billy Sims vs. Detroit – NFC-D

Individual with Two-or-More Rushing Touchdowns

By 49ers: 10/27/13 Frank Gore (19-71-2 TDs) and Colin Kaepernick (7-54-2 TDs) at Jacksonville

1/20/13 Frank Gore (21-90-2 TDs) at Atlanta - NFC-C

By Opponent: 9/15/13 Marshawn Lynch (28-98-2 TDs) at Seattle

1/12/03 Mike Alstott (17-60, 2 TDs) at Tampa Bay – NFC-D

400 Net Yards Passing by Team

By 49ers: 9/8/13 49ers win vs. Green Bay, 34-28 (404)
By Opponent: 12/16/12 Patriots loss at New England, 34-41 (425)

1/14/12 Saints loss vs. New Orleans, 32-36 (435) - NFC-D

300 Net Yards Passing by Team

By 49ers: 9/8/13 49ers win vs. Green Bay, 34-28 (404)

1/5/03 49ers win vs. New York Giants, 39-38 (356) - NFC-WC

By Opponent: 9/8/13 Packers loss vs. Green Bay, 28-34 (322)

1/20/13 Falcons loss at Atalnta, 24-28 (396)

Individual with 50-or-More Pass Attempts

By 49ers: 10/10/04 Tim Rattay (57-38-417-0 INTs-2 TDs) at Arizona

1/6/96 Steve Young (65-32-328-2 INTs-0 TDs) vs. Green Bay - NFC-D

By Opponent: 12/16/12 Tom Brady (65-36-443-2 INTs-1 TD) at New England

1/22/12 Eli Manning (58-32-316-0-2 TDs) vs. New York Giants - NFC-C

Individual with 40-or-More Pass Attempts

By 49ers: 9/26/10 Alex Smith (42-23-232-1 INT-1 TD) at Kansas City

1/14/12 Alex Smith (42-24-299-0 INTs-3 TDs) vs. New Orleans – NFC-D

By Opponent: 11/17/13 Drew Brees (43-30-305-1 INT-1 TD) at New Orleans

1/20/13 Matt Ryan (42-30-396-1 INTs-3 TDs) at Atlanta - NFC-C

OFFENSIVE TOTALS

Individual with 30-or-More Pass Completions

By 49ers: 12/14/08 Shaun Hill (46-30-233-0 INTs-0 TDs) at Miami

1/6/96 Steve Young (65-32-328-2 INT-0 TD) vs. Green Bay – NFC-D

By Opponent: 11/17/13 Drew Brees (43-30-305-1 INT-1 TD) at New Orleans

1/20/13 Matt Ryan (42-30-396-1 INTs-3 TDs) at Atlanta - NFC-C

Individual with 25-or-More Pass Completions

By 49ers: 9/8/13 Colin Kaepernick (39-27-412-0 INTs-3 TDs) vs. Green Bay

1/5/03 Jeff Garcia (44-27-331-1 INT-3 TDs) vs. New York Giants – NFC-WC

By Opponent: 11/17/13 Drew Brees (43-30-305-1 INT-1 TD) at New Orleans

1/20/13 Matt Ryan (42-30-396-1 INTs-3 TDs) at Atlanta - NFC-C

No Sacks Allowed

By 49ers: 10/27/13 49ers win at Jacksonville, 42-10 (16 attempts - Colin Kaepernick, 1 attempt - Colt McCoy)

1/5/03 49ers win vs. New York Giants, 39-38 (44 attempts – Jeff Garcia) – NFC-WC

By Opponent: 10/27/13 49ers win at Jacksonville (45 attempts - Chad Henne)

1/7/95 49ers win vs. Chicago, 44-15 (19 attempts – Steve Walsh) – NFC-D

Individual 300-Yard Passing Game

By 49ers: 9/8/13 Colin Kaepernick (39-27-412-0 INTs-3 TDs) vs. Green Bay

2/3/13 Colin Kaepernick (28-16-302-1 INT-1 TD) vs. Baltimore - SB XLVII

By Opponent: 11/17/13 Drew Brees (43-30-305-1 INT-1 TD) at New Orleans

1/20/13 Matt Ryan (42-30-396-1 INTs-3 TDs) at Atlanta - NFC-C

Consecutive 300-Yard Passing Games

By 49ers: 12/10/00-12/17/00 Jeff Garcia (38-25-305-2 INTs-2 TDs) vs. New Orleans; Garcia (44-36-402-0 INTs-2 TDs) vs.

Chicago

By Opponent: 10/24/10-10/31/10 Matt Moore (41-28-308-1 INT-2 TDs) at Carolina; Kyle Orton (40-28-369-1 INT-1 TD) vs. Denver

1/14/12-1/22/12 Drew Brees (63-40-462-2 INTs-4 TDs) vs. New Orleans - NFC-D; Eli Manning (58-32-316-0-2

TDs) vs. New York Giants - NFC-C

Individual Four-or-More Touchdown Passes

By 49ers: 12/16/12 Colin Kaepernick (25-14-216-1 INT-4 TDs) at New England

1/29/95 Steve Young (36-24-325-0 INT-6 TDs) at San Diego – SB XXIX

By Opponent: 12/23/12 Russell Wilson (21-15-171-1 INT-4 TDs) at Seattle

1/14/12 Drew Brees (63-40-462-2 INTs-4 TDs) vs. New Orleans - NFC-D

Individual with Three-or-More Touchdown Passes

By 49ers: 9/8/13 Colin Kaepernick (39-27-412-0 INTs-3 TDs) vs. Green Bay

1/14/12 Alex Smith (42-24-299-0 INTs-3 TDs) vs. New Orleans - NFC-D

By Opponent: 9/8/13 Aaron Rodgers (37-21-333-1 INT-3 TDs) vs. Green Bay

2/3/13 Joe Flacco (33-22-287-0 INTs-3 TDs) vs. Baltimore - SB XLVII

Individual with 10-or-More Receptions

By 49ers: 9/8/13 Anguan Boldin (13-208-1 TD) vs. Green Bay

1/6/96 Jerry Rice (11-117) vs. Green Bay - NFC-D

By Opponent: 12/16/12 Brandon Lloyd (10-190) & Aaron Hernandez (10-92-1 TD) at New England

Individual with 150-Yard Receiving Game

By 49ers: 10/13/13 Vernon Davis (8-180-2 TDs) vs. Arizona

1/14/12 Vernon Davis (7-180-2 TDs) vs. New Orleans - NFC-D

By Opponent: 12/30/12 Michael Floyd (8-166-1 TD) vs. Arizona

1/20/13 Julio Jones (11-182-2 TDs) at Atlanta - NFC-C

Individual with 100-Yard Receiving Game

By 49ers: 10/13/13 Vernon Davis (8-180-2 TDs) vs. Arizona

2/3/13 Michael Crabtree (5-109-1 TD) & Vernon Davis (6-104) vs. Baltimore - SB XLVII

By Opponent: 10/13/13 Larry Fitzgerald (6-117-1 TD) vs. Arizona

2/3/13 Anguan Boldin (6-104-1 TD) vs. Baltimore - SB XLVII

Two 100-Yard Receivers in the Same Game

By 49ers: 10/7/12 Michael Crabtee (6-113-1 TD) & Vernon Davis (5-106) vs. Buffalo

2/3/13 Michael Crabtree (5-109-1 TD) & Vernon Davis (6-104) vs. Baltimore - SB XLVII

By Opponent: 9/8/13 Jordy Nelson (7-130-1 TD) & Randall Cobb (7-108-1 TD) vs. Green Bay

1/20/13 Julio Jones (11-182-2 TDs) & Roddy White (7-100) at Atlanta - NFC-C

OFFENSIVE TOTALS

Consecutive 100-Yard Receiving Games

12/16/10 & 12/26/10 Joshua Morgan (7-106) at San Diego; Michael Crabtree (6-122-1 TD) at St. Louis By 49ers:

1/14/12 - 2/3/13

Vernon Davis (7-180-2 TDs) vs. New Orleans - NFC-D; V. Davis (3-112-2 TDs) vs. New York Gi ants - NFC-C; Michael Crabtree (9-119-2 TDs) vs. Green Bay - NFC-D; V. Davis (5-106-1 TD) at

Atlanta -NFC-C; M. Crabtree (5-109-1 TD) & V. Davis (6-104) vs. Baltimore - SB XLVII

By Opponent: 10/24/10 & 10/31/10 David Gettis (8-125-2 TDa) at Carolina; Brandon Lloyd (7-169-1 TD) vs. Denver

1/20/13 & 2/3/13 Julio Jones (11-182-2 TDs) & Roddy White (7-100) at Atlanta - NFC-C; Anguan Boldin (6-104-1

TD) vs. Baltimore - SB XLVII

Pass Play of 80-or-More Yards

By 49ers: 9/25/05 89t. Tim Rattay to Brandon Lloyd vs. Dallas By Opponent: 10/11/09 90t, Matt Ryan to Roddy White vs. Atlanta

Pass Play of 60-or-More Yards

By 49ers: 10/13/13 61t, Colin Kaepernick to Vernon Davis vs. Arizona

> 1/22/12 73t, Alex Smith to Vernon Davis vs. New York Giants - NFC-C

10/20/13 By Opponent: 66t, Jake Locker to Chris Johnson at Tennessee

> 1/14/12 66t, Drew Brees to Jimmy Graham vs. New Orleans - NFC-D

Pass Play of 40-or-More Yards

By 49ers: 10/27/13 43, Colin Kaepernick to Bruce Miller at Jacksonville

> 1/12/13 44, Colin Kaepernick to Vernon Davis vs. Green Bay - NFC-D

11/17/13 44, Drew Brees to Robert Meachem at New Orleans By Opponent:

2/3/13 56t, Joe Flacco to Jacoby Jones vs. Baltimore - SB XLVII

Individual with Three-or-More Touchdown Receptions

10/25/09 By 49ers: Vernon Davis (7-93-3 TDs) at Houston

1/29/95 Jerry Rice (10-149-3 TDs) at San Diego - SB XXIX

By Opponent: 9/18/11 Miles Austin (9-143-3 TDs) vs. Dallas

1/5/03 Amani Toomer (8-136-3 TDs) vs. New York Giants - NFC-WC

Individual with Two-or-More Touchdown Receptions

Vernon Davis (8-180-2 TDs) vs. Arizona By 49ers: 10/13/13

> 1/12/13 Michael Crabtree (9-119-2 TDs) vs. Green Bay - NFC-D

12/23/12 Doug Baldwin (4-53-2 TDs) at Seattle By Opponent:

1/20/13 Julio Jones (11-182-2 TDs) at Atlanta - NFC-D

Led Team in Both Rushing and Receiving Yards in the Same Game

10/18/12 Frank Gore (16-131 rushing, 5-51 receiving) vs. Seattle By 49ers:

1/15/94 Ricky Watters (24-118 rushing, 5-46 receiving) vs. New York Giants - NFC-D

By Opponent: 10/12/08 Correll Buckhalter (18-93-1 TD rushing, 7-85 receiving) vs. Philadelphia

100-Yard Rusher & Receiver in the Same Game

10/13/13 Frank Gore (25-101) & Vernon Davis (8-180-2 TDs) vs. Arizona By 49ers:

Frank Gore (19-110-1 TD), Michael Crabtree (5-109-1 TD) & Vernon Davis (6-104) vs. Baltimore - SB 2/3/13

XLVII

By Opponent: 11/11/12 Steven Jackson (29-101-1 TD) & Danny Amendola (11-102) vs. St. Louis

Tiki Baber (26-115-1 TD) & Amani Toomer (8-136-3 TDs) vs. New York Giants - NFC-WC 1/5/03

100-Yard Rusher, 100-Yard Receiver & 300-Yard Passer in the Same Game

Frank Gore (14-106-1 TD), Michael Crabtree (6-113-1 TD), Vernon Davis (5-106) & Alex Smith (24-18-By 49ers: 10/7/12

303-0 INTs-3 TDs) vs. Buffalo

2/3/13 Frank Gore (19-110-1 TD), Michael Crabtree (5-109-1 TD) & Vernon Davis (6-104) & Colin Kaeperncik

(28-16302-1 INT-1 TD) vs. Baltimore - SB XLVII

Ryan Grant (21-129-1 TD), Greg Jennings (5-126-1 TD) & Aaron Rodgers (45-32-344-0 INTs-2 TDs) at By Opponent: 11/22/09

Green Bay

1/5/03 Tiki Baber (26-115-1 TD), Amani Toomer (8-136-3 TDs), & Kerry Collins (43-29-342-1 INT-4 TDs) vs. New

York Giants - NFC-WC

Individual with at Least One Rushing and One Receiving Touchdown in the Same Game

By 49ers: 9/20/10 Frank Gore (20-112-1 TD rushing, 7-56-1 TD receiving) vs. New Orleans

1/29/95 Ricky Watters (15-47-1 TD rushing, 3-61-2 TDs receiving) at San Diego - SB XXIX

By Opponent: 9/15/13 Marshawn Lynch (28-98-2 TDs rushing, 3-37-1 TD receiving) at Seattle

1/23/94 Emmitt Smith (23-88-1 TD rushing, 7-85-1 TD receiving) at Dallas - NFC-C

OFFENSIVE TOTALS

Individual with at Least One Rushing Touchdown and One Touchdown Pass in the Same Game

By 49ers: 10/27/13 Colin Kaepernick (16-10-164-0 INT -1 TD passing, 7-54-2 TDs rushing) at Jacksonville

2/3/13 Colin Kaepernick (28-16-302-1 INT-1 TD passing, 7-62-1 TD rushing) vs. Baltimore - SB XLVII

By Opponent: 12/16/12 Tom Brady (65-36-443-2 INTs-1 TD passing, 3-11-1 TD rushing) at New England

No Turnovers

By 49ers: 10/20/13 49ers win at Tennessee, 31-17

1/3/98 49ers win vs. Minnesota, 38-22 - NFC-D

By Opponent: 9/22/13 Colts win vs. Indianapolis, 27-7

1/22/12 Giants win vs. New York, 20-17 (OT) - NFC-C

Touchdown Scored on First Drive

By 49ers: 10/27/13 49ers win at Jacksonville, 42-10

1/5/03 49ers win vs. New York Giants, 39-38 - NFC-WC

By Opponent: 9/22/13 Colts win vs. Indianapolis, 27-7

2/3/13 Ravens win vs. Baltimore, 34-31 - SB XLVII

DEFENSIVE TOTALS

Held Opponent Under 200 Net Yards of Total Offense

By 49ers: 9/26/13 49ers win at St. Louis, 35-11 (188, 18 rushing, 170 passing)

1/15/94 49ers win vs. New York Giants, 44-3 (194; 41 rushing, 153 passing) - NFC-D

By Opponent: 11/17/13 Saints Win at New Orleans, 23-20 (196; 81 rushing, 115 passing)

1/4/97 Packers win at Green Bay, 35-14 (196; 68 rushing, 128 passing) - NFC-D

Held Opponent Under 300 Net Yards of Total Offense

By 49ers: 11/10/13 49ers loss vs. Carolina, 9-10 (250; 111 rushing, 139 passing)

1/9/99 49ers loss at Atlanta, 20-18 (289; 136 rushing, 153 passing) – NFC-D

By Opponent: 11/17/13 Saints Win at New Orleans, 23-20 (196; 81 rushing, 115 passing)

1/12/03 Buccaneers win at Tampa Bay, 31-6 (228; 62 rushing, 166 passing) – NFC-D

Held Opponent Under 50 Yards Rushing

By 49ers: 9/26/13 49ers win at St. Louis, 35-11 (18)

1/14/12 49ers win vs. New Orleans, 36-32 (37) - NFC-D

By Opponent: 9/26/10 Chiefs win at Kansas City, 31-10 (43)

1/11/98 Packers win vs. Green Bay, 23-10 (33) - NFC-C

Held Opponent Under 75 Yards Rushing

By 49ers: 10/20/13 49ers win at Tennessee, 31-17 (70)

1/14/12 49ers win vs. New Orleans, 36-32 (37) - NFC-D

By Opponent: 11/24/11 Ravens win at Baltimore, 16-6 (74)

1/12/03 Buccaneers win vs. Tampa Bay, 31-6 (62) - NFC-D

Held Opponent Under 100 Yards Rushing

By 49ers: 11/17/13 49ers loss at New Orleans, 20-23 (92)

2/3/13 49ers loss vs. Balitmore, 31-34 (93) - SB XLVII

By Opponent: 11/17/13 Saints win at New Orleans, 23-20 (81)

1/12/03 Buccaneers win vs. Tampa Bay, 31-6 (62) – NFC-D

Held Opponent Under 100 Net Yards Passing

By 49ers: 10/17/10 49ers win vs. Oakland, 17-9, (69)

1/4/97 49ers loss at Green Bay, 35-14 (71) – NFC-D

By Opponent: 11/10/13 Panthers win vs. Carolina, 10-9 (46)

Held Opponent Under 150 Net Yards Passing

By 49ers: 11/10/13 49ers loss vs. Carolina, 9-10 (139)

1/4/97 49ers loss at Green Bay, 35-14 (71) – NFC-D

By Opponent: 11/17/13 Saints win at New Orleans, 23-20 (115)

1/4/97 Packers win at Green Bay, 35-14 (128) - NFC-D

Interception Return for a Touchdown

By 49ers: 10/6/13 Tramaine Brock, 18 (QB Matt Schaub) vs. Houston

1/3/98 Ken Norton, 23 (QB Randall Cunningham) vs. Minnesota – NFC-D

By Opponent: 9/12/10 Marcus Trufant, 32 (QB Alex Smith) at Seattle

1/12/13 Sam Shields, 52 (QB Colin Kaepernick) vs. Green Bay - NFC-D

DEFENSIVE TOTALS

Individual with Three-or-More Interceptions

By 49ers: 10/8/06 Walt Harris (1-Andrew Walter, 2-Marcus Tuiasosopo) vs. Oakland By Opponent: 11/20/77 Bill Simpson (1-Scott Bull, 2-Jim Plunkett) vs. Los Angeles Rams

Individual with Two-or-More Interceptions

By 49ers: 10/6/13 Tramaine Brock (2-Matt Schaub) vs. Houston
1/15/95 Eric Davis (2-Troy Aikman) vs. Dallas – NFC-C

By Opponent: 10/14/12 Antrel Rolle (2 - Alex Smith) vs. New York Giants
1/9/99 William White (2-Steve Young) at Atlanta – NFC-D

Seven-or-More Sacks by Team

By 49ers: 1/3/10 49ers win at St. Louis, 28-6 (8) 1/6/85 49ers win vs. Chicago, 23-0 (9) – NFC-C

By Opponent: 11/24/11 Ravens win at Baltimore, 16-6 (9)

Six-or-More Sacks by Team

By 49ers: 11/19/12 49ers win vs. Chicago, 32-7 (6)

1/22/12 49ers loss vs. New York Giants, 17-20 (OT) (6) - NFC-C

By Opponent: 11/10/13 Panthers win vs. Carolina, 10-9 (6)

Five-or-More Sacks by Team

By 49ers: 9/26/13 49ers win at St. Louis, 35-11 (5)

1/22/12 49ers loss vs. New York Giants, 17-20 (OT) (6) - NFC-C

By Opponent: 11/10/13 Panthers win vs. Carolina, 10-9 (6)

Individual with Three-or-More Sacks

By 49ers: 11/19/12 Aldon Smith (5.5 of QB Jason Campbell) vs. Chicago

1/9/93 Pierce Holt (3.0 of QB Mark Rypien) vs. Washington – NFC-D

By Opponent: 11/24/11 Terrell Suggs (3.0 of Alex Smith) at Baltimore

1/17/93 Tony Casillas (3.0 of QB Steve Young) vs. Dallas – NFC-C

Individual with Two-or-More Sacks

By 49ers: 11/10/13 Ahmad Brooks (2.0 of Cam Newton) vs. Carolina

1/22/12 Ray McDonald (2.5 of Eli Manning) vs. New York Giants - NFC-C

By Opponent: 10/29/12 Daryl Washington (2.0 of Alex Smith) at Arizona

2/3/13 Paul Kruger (2.0 of Colin Kaepernick) vs. Baltimore - SB XLVII

Fumble Recovered for Touchdown

By 49ers: 10/27/13 Dan Skuta recovered a Marcedes Lewis fumble and returned it 47 yards at Jacksonville

12/26/71 Bob Hoskins recovered a Gossett fumble in end zone vs. Washington – NFC-D

By Opponent: 12/2/12 Janoris Jenkins recovered a Colin Kaepernick fumble and returned it 2 yards at St. Louis

1/4/97 Antonio Freeman recovered an Edgar Bennet fumble in end zone at Green Bay – NFC-D

SPECIAL TEAMS TOTALS

Kickoff Return for a Touchdown

By Opponent:

By 49ers: 9/11/11 Ted Ginn Jr., 102 yards vs. Seattle

1/11/98 Chuck Levy, 95 yards vs. Green Bay – NFC-C 12/12/10 Leon Washington, 92 yards vs. Seattle

2/3/13 Jacoby Jones, 108 yards vs. Baltimore - SB XLVII

Kickoff Return for a Touchdown on the Opening Kickoff

By 49ers: 11/10/08 Allen Rossum, 104 yards at Arizona

12/23/72 Vic Washington, 97 yards vs. Dallas - NFC-D

By Opponent: (could not find an instance when it occurred)

Punt Return for a Touchdown

By 49ers: 9/11/11 Ted Ginn Jr., 55 yards vs. Seattle
By Opponent: 9/9/12 Randall Cobb, 75 yards at Green Bay

1/4/97 Desmond Howard, 71 yards at Green Bay – NFC-D

SPECIAL TEAMS TOTALS

Blocked Punt Recovered for Touchdown

By 49ers: 10/3/10 Taylor Mays recovered Michael Koenen's punt (blocked by D. Zeigler) in the end zone at Atlanta By Opponent: 10/14/90 Bobby Butler recovered Barry Helton's punt (blocked by Thomas) returned 35 yards at Atlanta

Blocked Punt

By 49ers: 9/15/13 Craig Dahl blocked Jon Ryan's punt at Seattle

1/6/90 Spencer Tillman blocked Bucky Scribner's punt vs. Minnesota – NFC-D

By Opponent: 12/24/11 Heath Farwell blocked Andy Lee's punt at Seattle

12/16/71 Jon Jaqua blocked Steve Spurrier's punt vs. Washington – NFC-D

Blocked PAT

By 49ers: 12/14/09 Ray McDonald blocked a PAT attempt by Neil Rackers vs. Arizona
By 0pponent: 11/2/03 Tyoka Jackson blocked a PAT attempt by Todd Peterson vs. St. Louis

Missed (not blocked) PAT

By 49ers: 10/12/03 Owen Pochman at Seattle By Opponent: 10/31/10 Matt Prater vs. Denver

Blocked Field Goal

By 49ers: 10/14/12 Tarell Brown blocked a 40-yard attempt by Lawrence Tynes vs. New York Giants

By Opponent: 12/23/12 Red Bryant blocked a 21-yd. attempt by David Akers at Seattle

Blocked Field Goal returned for a TD

By 49ers: 9/27/09 Nate Clements, 59-yard return after Ray McDonald blocked a 44-yd. att. by Ryan Longwell at Minnesota

By Opponent: 12/23/12 Richard Sherman, 90-yard after Red Bryant blocked a 21-yd. att. by David Akers at Seattle

Individual with Five-or-More Field Goals

By 49ers: 10/30/05 Joe Nedney (5-6) vs. Tampa Bay By Opponent: 10/2/05 Neil Rackers (6-6) at Arizona

1/20/91 Matt Bahr (5-6) vs. New York Giants – NFC-C

Individual with Four-or-More Field Goals

By 49ers: 12/24/11 David Akers (4-5) at Seattle

1/24/82 Ray Wersching (4-4) at Cincinnati – SB XVI 10/14/12 Lawrence Tynes (4-5) vs. New York Giants

By Opponent: 10/14/12 Lawrence Tynes (4-5) vs. New York Giants 1/20/91 Matt Bahr (5-6) vs. New York Giants – NFC-C

Individual with Three-or-More Field Goals

By 49ers: 11/10/13 Phil Dawson (3-3) vs. Carolina

2/3/13 David Akers (3-3) vs. Baltimore - SB XLVII
By Opponent: 11/17/13 Garrett Hartley (3-3) at New Orleans

1/11/98 Ryan Longwell (3-4) vs. Green Bay – NFC-C

Successful Onsides Kick

By 49ers: 11/13/11 David Akers kick recovered by 49ers Delanie Walker vs. New York Giants (2nd Q)

By Opponent: 1/1/12 Josh Brown kick recovered by Rams Bryan Kehl at St. Louis (4th Q)

Failed Onsides Kick Attempt

By 49ers: 11/8/09 Joe Nedney kick recovered by Gerald McRath vs. Tennessee (4th Q) By Opponent: 10/20/13 Rob Bironas kick recovered by Bruce Miller at Tennessee (4th Q)

1/12/13 Mason Crosby kick recovered by Delanie Walker vs. Green Bay (4th Q) - NFC-D



JON BALDWIN

WIDE RECEIVER

H: 6-4 W: 230

BORN 8.10.89 // ALIQUIPPA, PA // ALIQUIPPA HS, ALIQUIPPA, PA PITTSBURGH // 3RD YEAR // ACQUIRED TRADE IN '13

ormer first-round draft pick Jon Baldwin joins the 49ers after spending the first two seasons of his NFL career with the Kansas City Chiefs. The big-bodied receiver gives Colin Kaepernick another talented weapon on offense to add to his arsenal. Baldwin's football pedigree runs deep, as his father, Jeffery, played defensive line at the University of Pittsburgh and Jon's cousin, Charles Fisher, played defensive back for the Cincinnati Bengals.

// GOLDMINE

• Baldwin was the fourth, first-round pick out of Aliquippa HS, joining Tampa Bay Buccaneers CB Darrelle Revis, retired NFL CB Ty Law and retired NFL DT Sean Gilbert, "You see the names hung up in the high school, their jerseys hung up and things like that. Being an athlete, those things push you and you want to get where they went. Those things definitely were things that pushed me growing up."

	В	BALC	MIN	l'S G/	AME-BY-	GAME		
2013								
Date	Орр	W/L	P/S	Rec	Yds	Avg	Lg	TD
Sep 8	GB	W	_	_	INACTIVE	_	_	_
Sep 15	at Sea	L	_	_	INACTIVE	_	_	_
Sep 22	Ind	L	_	_	INACTIVE	_	_	_
Sep 26	at StL	W	1/0	2	19	9.5	15	0
Oct 6	Hou	W	1/1	0	0	_	_	0
Oct 13	Arz	W	1/0	1	9	9.0	9	0
Oct 20	at Ten	W	1/0	0	0	_	_	0
Oct 27	at Jax	W	_	_	INACTIVE	_	_	_
Nov 10	Car	L	1/0	0	0	_	_	0
Nov 17	at NO	L	1/0	0	0	_	_	0
Nov 25	at Was							
Dec 1	StL							
Dec 8	Sea							
Dec 15	at TB							
Dec 23	Atl							
Dec 29	at Arz							
Totals			6/1	3	28	9.3	15	0

	BALDWIN'S CAREER STATISTICS													
	RECEIVING RUSHING													
YEAR	TEAM	<u>GP</u>	<u>GS</u>	NO NO	<u>YDS</u>	<u>AVG</u>	<u>LG</u>	<u>TD</u>	<u>ATT</u>	<u>YDS</u>	<u>AVG</u>	<u>LG</u>	<u>TD</u>	
2011	KC	11	3	21	254	12.1	39t	1	0	0	_	_	0	
2012	KC	15	7	20	325	16.3	57	1	0	0	_	_	0	
2013	SF	6	1	3	28	9.3	15	0	0	0	-	_	0	
TOTALS		32	11	44	607	13.8	57	2	0	0	_	_	0	

Milestones:

NFL Debut: at Oak. (10/23/11); First Start: at Oak. (10/23/11); First Reception: at Oak. (10/23/11 – 14-yd. pass from QB Matt Cassel); First TD Reception: vs. SD (10/31/11 - 39-yd. TD pass from QB Matt Cassel)

BALDWIN'S CAREER HIGHS

Receptions: 5 vs. SD (10/31/11)

Long Reception: 57 vs. Ind. (12/23/12) TD Receptions: 1 (2 times) Last vs. Car. (12/2/12) Receiving Yards: 82 vs. SD (10/31/11)

Farewell Candlestick San Francisco 49ers

// TRANSACTIONS

Originally drafted in the 1st-round (26th overall) by KC in the 2011 NFL Draft...Traded by KC to SF for WR A.J. Jenkins on 8/19/13.

// 2012 (KANSAS CITY)

- Appeared in 15 games (7 starts), tallying 20 recepts. for 325 yds. and 1 TD.
- Hauled in 3 recepts. for 62 yds. at Buf. (9/16).
- Tallied 4 recepts. for 50 yds. vs. SD (9/30).
- Caught 2 recepts for 37 yds. and 1 TD in a win vs. Car. (12/2).
- Notched 2 recepts. for 64 yds., including a career-long 57-yd. recept. vs. Ind. (12/23).

// 2011 (KANSAS CITY)

- Played in 11 games (3 starts), registering 21 recepts. for 254 yds. and 1 TD in his rookie season. Caught at least 1 pass in every game he played in during the 2011 season.
- Notched 1st career recept. for a 14-yd. gain in his NFL debut at Oak. (10/23).
- Recorded career-highs vs. SD (10/31) with 5 recepts. for 82 yds. and his 1st career TD on a season-long 39-yd. recept.

// COLLEGE

Played in 39 games (28 starts) during his career at Pittsburgh, where he caught 128 passes for 2,337 yds. (18.3 avg.) and 16 TDs. The two-time All-Big East first-team selection ranks 8th in career receiving yds. and is t-8th in career recepts. in Pitt Panthers history. In 2010 as a junior, started all 13 games and led Pittsburgh with 53 recepts. for 822 yds. and 5 TDs. Played in 13 games (12 starts) as a sophomore, and recorded 57 recepts. for 1,111 yds. and 8 TDs. His 1,111 yds. receiving in 2009 is 4th best all-time in school history for a single-season. Appeared in all 13 games (3 starts) as a freshman, snagging 18 recepts. for 404 yds. and 3 TDs.

// PERSONAL

- An All-Pennsylvania Class AA first-team selection by the Associated Press, was also named SuperPrep All-American and Northeast Offensive Player of the Year while attending Aliquippa (Aliquippa, PA) HS.
- The five-star recruit, according to Scout.com and Rivals.com, was picked to play in the U.S. Army All-American Bowl and Big 33 Football Classic.
- Baldwin also earned First-Team All-State in basketball, averaging 21.9 points, 8.6 rebounds and 2.0 blocks a game his senior year.
- His father, Jeffery, played defensive line at the University of Pittsburgh from 1981-84.
- His cousin, Charles Fisher, played defensive back for the Cincinnati Bengals from 1999-2001.
- Born Jonathan Dupree Baldwin (8/10/89) in Aliquippa, PA.

// INJURY REPORT

2011: Inactive for the first five games of the regular season [vs. Buf. (9/11), at Det. (9/18), at SD (9/25), vs. Min. (10/2) and at Ind. (10/9)] with a thumb injury.

2012: Inactive vs. Cin. (11/18) with a head/neck injury.

	BALDWIN'S GAME-BY-GAME																
2011 (Ka		• •	D/0		V.I.				2012 (Ka		,,	D.(0		W.I.			
<u>Date</u>		W/L	P/S	Rec	Yds	Avg	Lg	<u>TD</u>	<u>Date</u>	Орр	W/L	P/S	Rec	Yds	Avg	Lg	<u>TD</u>
Sep 11	Buf	L	_		ACTIVE (Thun	,	_	_	Sep 9	Atl	L	1/0	0	0	_	_	0
Sep 18	at Det	L	_	IN.	ACTIVE (Thun	nb) –	_	_	Sep 16	at Buf	L	1/0	3	62	20.7	26	0
Sep 25	at SD	L	_	IN.	ACTIVE (Thun	nb) –	_	_	Sep 23	at NO	W	1/0	3	36	12.0	14	0
Oct 2	Min	W	_	IN.	ACTIVE (Thun	nb) –	_	_	Sep 30	SD	L	1/0	4	50	12.5	25	0
Oct 9	at Ind	W	_	IN.	ACTIVE (Thun	nb) –	_	_	Oct 7	Bal	L	1/1	1	26	26.0	26	0
Oct 23	at Oak	W	1/0	1	14	14.0	14	0	Oct 14	at TB	L	1/0	2	19	9.5	10	0
Oct 31	SD	W	1/0	5	82	16.4	39t	1	Oct 28	0ak	L	1/1	1	7	7.0	7	0
Nov 6	Mia	L	1/1	1	12	12.0	12	0	Nov 1	at SD	L	1/0	1	13	13.0	13	0
Nov 13	Den	L	1/0	1	15	15.0	15	0	Nov 12	at Pit	L	1/1	1	11	11.0	11	0
Nov 21	at NE	L	1/1	3	16	5.3	10	0	Nov 18	Cin	L	_	INAC	TIVE (Head/	Neck)	_	_
Nov 27	Pit	L	1/0	2	26	13.0	20	0	Nov 25	Den	L	1/1	0	Ò	_	_	0
Dec 4	at Chi	W	1/0	1	7	7.0	7	0	Dec 2	Car	W	1/0	2	37	18.5	34	1
Dec 11	at NYJ	L	1/1	2	28	14.0	18	0	Dec 9	at Cle	L	1/1	0	0	_	_	0
Dec 18	GB	W	1/0	1	17	17.0	17	0	Dec 16	at 0ak	L	1/1	0	0	_	_	0
Den 24	0ak	L	1/0	1	10	10.0	10	0	Dec 23	Ind	L	1/1	2	64	32.0	57	0
Jan 1	at Den	W	1/0	3	27	9.0	15	0_	Dec 30	at Den	L	1/0	0	0	_	_	0
TOTALS			11/3	21	254	12.1	39t	1	TOTALS			15/7	20	325	16.3	57	1



McLEOD BETHEL-THOMPSON

5

QUARTERBACK

H: 6-3 W: 230

BORN 7.3.88 // SAN FRANCISCO, CA // BALBOA HS, SAN FRANCISCO, CA SACRAMENTO STATE // 2ND YEAR // ACQUIRED WAI. IN '13 - MIN.

cLeod Bethel-Thompson rejoins the 49ers, where he first broke into the NFL as an undrafted free agent in 2011, spening the entire preseason on the 90-man roster. Since that time, made a brief stop in Sacramento with the UFL's Mountain Lions and then in Miami with the Dolphins for the final two weeks of the 2011 season. He spent all of 2012 on the Vikings 53-man roster. A Bay Area native, McLeod attended Balboa HS in San Francisco.

// GOLDMINE

- McLeod's grandfather, Wilbur Thompson, was a Gold Medalwinning shot putter in the 1948 Olympic Games for the United States. Wilbur won the Gold Medal in 1948 with a toss of 56' 2", setting his career-best and the olympic record at that time.
- Bethel-Thompson is very much interested in the political process, having served an internship at the California state house during college.

// 2013

• Spent the first five weeks of the regular season with Min. and was waived on 10/8. Claimed off waivers by SF on 10/9.

						ВЕ	THEL	-THO	MPSON'S	GAME-I	BY-GA	ME				
2013 Date	Орр	W/L	P/S	Att	Cmp	Pct	Yds	TD	Int Lg	Sk/Yds	Rtg	Rsh	Yds	TD	Total Net Yds.	Pct. Offense
							WI	TH MIN	. THROUGH FIR	ST 4 GAMES	OF 2013					
Sep 8	at Det	L	_	_	_	_	_	_	INACTIVE	_	_	-	_	_	_	_
Sep 15	at Chi	L	_	_	_	_	_	_	INACTIVE	_	_	_	_	_	_	_
Sep 22	Cle	L	_	_	_	_	_	_	INACTIVE	_	_	_	_	_	_	_
Sep 29	Pit	W	_	_	_	_	_	_	DID NOT F	PLAY -	_	-	_	_	_	_
							CL	AIMED	OFF WAIVERS	FROM MIN. O	N 10/9					
Oct 13	Arz	W	_	_	_	_	_	_	INACTIVE	_	_	_	_	_	_	_
Oct 20	at Ten	W	_	_	_	_	_	_	INACTIVE	_	_	-	_	_	_	_
Oct 27	at Jax	W	_	_	_	_	_	_	INACTIVE	_	_	-	_	_	_	_
Nov 10	Car	L	_	_	_	_	_	_	INACTIVE	_	_	-	_	_	_	_
Nov 17	at NO	L	_	_	_	_	_	_	INACTIVE	_	_	-	_	_	_	_
Nov 25	at Was	3														
Dec 1	StL															
Dec 8	Sea															
Dec 15	at TB															
Dec 23	Atl															
Dec 29	at Arz															
TOTALS			_	_	_	_	_	_		_	_	_	_	_	_	_

// TRANSACTIONS

Originally signed by SF as an undrafted free agent on 7/28/11... Released by SF on 9/3/11... Signed to Mia. practice squad on 12/20/11... Signed by Min. on 1/13/12... Waived by Min. on 10/8/13... Claimed off waivers by SF on 10/9/13.

// 2012 (MINNESOTA)

- Made the Vikings 53-man roster following the preseason, earning the 3rd QB role.
- Was inactive for all 16 regular season games.
- Active for the first time of his career for the Wild Card playoff game at GB (1/5/13), serving as the backup QB.

// 2011 (SAN FRANCISCO/SACRAMENTO MOUNTAIN LIONS/MIAMI/SAN JOSE SABERCATS)

- Began pro football career in the spring of 2011 with the AFL's San Jose Sabercats, playing in all 18 games. He completed 20 of 30 pass atts. with 3 TDs.
- Spent training camp and all 4 preseason games with SF before being released on 9/3.
- Following his release from the 49ers, Bethel-Thompson joined the UFL's Sacramento Mountain Lions, coached by former Vikings head coach Dennis Green.
- Was added to the Dolphin's practice squad on 12/20 and spent the final 2 weeks of the NFL regular season with Mia.

// COLLEGE

Played in 24 games during his collegiate career, which included 5 games at UCLA before trasferring to Sacramento State where he appeared in 19 contests. Completed 136 of 252 atts. for 1,615 yds. with 8 TDs and also added 2 rushing TDs while in college. As a senior in 2010, played in 5 games, completing 21 of 38 atts. for 161 yds. and 1 TD. As a junior, appeared in 10 games, completing 64 of 110 atts. for 746 yds. with 4 TDs and 1 rushing TD. In 2008, played in 4 games, completing 28 of 49 atts. for 415 yds. with 2 TDs and 1 rushing TD. At UCLA in 2007, appeared in 5 games for the Bruins, completing 23 of 55 atts. for 293 yds. and 1 TD. Redshirted his first year at UCLA in 2006.

// PERSONAL

- Attended Balboa (San Francisco, CA) HS where he was named first-team All-City and All-Metro as a senior.
- His father, John Skelton, served as an assistant coach at Burges HS.
- A multi-sport athlete, Bethel-Thompson also played basketball, baseball and soccer in HS.
- Named second-team All-City in baseball after hitting .610 his senior season
- Born McLeod John Baltazar Bethel-Thompson (7/3/88) in San Francisco, CA.
- Graduated with a degree in history.



ANQUAN BOLDIN

81

WIDE RECEIVER

H: 6-1 W: 220

BORN 10.3.80 // PAHOKEE, FL // PAHOKEE HS, PAHOKEE, FL FLORIDA STATE // 11TH YEAR // ACQUIRED TRADE IN '13 - BAL.

ne of the most productive wide receivers in recent NFL history, Anquan Boldin returns to the NFC West, after spending three seasons with the Baltimore Ravens. The 10-year veteran and three-time Pro Bowler debuted for the 49ers in historic fashion, earning NFC Offensive Player of the Week in Week 1 by notching 13 receptions for 208 yards, breaking Jerry Rice's franchise record for the most receiving yards on opening day. Boldin is the fastest player in NFL history to haul in his 400th, 500th and 600th career receptions and notched his 800th career reception on a 7-yard pass by QB Colin Kaepernick vs. Arizona (10/13), becoming the 4th fastest in NFL history to accomplish that

milestone, doing so in 146 games. He originally entered the NFL as a 2nd round draft pick (54th overall) of the Arizona Cardinals in 2003. Boldin started his NFL career the same way he started his 49ers career, historically, by setting the NFL rookie records for most receptions (101) in a season and most receiving yards in the first game of a career (217), on his way to earning NFL Offensive Rookie of the Year and Pro Bowl honors. Only one other person in NFL history, besides Boldin, has recorded 10+receptions and 200+receiving yards on Kickoff Weekend, Anquan has done it twice.

// CAREER HIGHLIGHTS

- Set the 49ers franchise record for most rec. yds. on opening day with 208 yds. vs. GB (9/8). The previous mark of 169 rec. yds. was held by WR Jerry Rice vs. LA (9/5/94).
- There have been only three 10+ catch, 200+ yd. rec. performances on Kickoff Weekend in NFL history and Boldin has two of them. In his NFL debut with the Cardinals, Boldin had 10 recepts. for 217 yds. and 2 TDs at Det. (9/7/03), and in his first game with the 49ers he registered 13 recepts. for 208 yds. vs. GB (9/8). The only other player with such a game on Kickoff Weekend is Dallas' Frank Clarke, who had 10 recepts. for 241 yds. and 3 TDs on 9/16/62.
- Notched his 800th career recept. on a 7-yd. pass by QB Colin Kaepernick vs. Arz. (10/13), becoming the 4th fastest in NFL history to accomplish that milestone, doing so in 146 games (WR Marvin Harrison – 131 games; WR Andre Johnson – 137 games; WR Torry Holt – 142 games]. He finished the game with 3 recepts. for 28 yds.
- Is the fastest player in NFL history to record 600 career recepts., reaching the milestone on 9/26/10 vs. Cle. in his 98th-career game, four games faster than the Colts' Marvin Harrison (102).
- Also holds the NFL record for the fastest to tally 500 career recepts., reaching the milestone on 12/14/08 vs. Min. in his 80thcareer game, nine games faster than Denver's Lionel Taylor (89 games).

- Was the fastest in NFL history to reach 400 career recepts., connecting against Atl. (12/23/07) in his 67th-career game, five games faster than the previous record holder (Hall of Famer Kellen Winslow Sr.).
- Recorded the 700th recept. of his career at Cle. (12/4/11), reaching the milestone in his 123rd game (3rd fastest all-time: Marvin Harrison 114 and Andre Johnson 120).
- Finished his Cardinals career as the franchise's all-time recepts. leader (586, since broken by Larry Fitzgerald). Also ranks 3rd in rec. yds. (7,520) and 5th in rec. TDs (44).
- In 2003, set NFL rookie records for the most pass recepts.
 (101), most rec. yds. in the first game of a career (217) and the Cardinals' then single-season recepts. record (101) en route to Offensive Rookie of the Year honors.
- Reached the 4,000-yd. rec. mark in his 48th career game and became the 3rd-fastest player in NFL history to reach the milestone behind Lance Alworth (42) and Randy Moss (47); Charley Hennigan and Jerry Rice also did it in 48 games.
- Despite missing two games in the middle of the 2005 season, caught 102 passes, breaking his previous personal best and franchise record of 101 (2003).
- Boldin joined Pro Football Hall of Famer James Lofton (1978) and Terrell Owens (2004) as the only players in NFL history with 3 TD recepts. in the first home game of a season with a new team.
- Won his first Player of the Week Award (Week 3, 2010); He was the first Baltimore wide receiver to win Offensive Player of the Week since Qadry Ismail in 1999 (Week 14).
- Is the Ravens' all-time playoff leader in recepts. (38) rec. yds. (616) and TD recepts. (6).

		BOL	.DIN'	S GAN	ME-BY-	GAME		
2013	_							
<u>Date</u>	Орр	W/L	P/S	Rec	Yds	Avg	Lg	<u>TD</u>
Sep 8	GB	W	1/1	13	208	16.0	43	1
Sep 15	at Sea	L	1/1	1	7	7.0	7	0
Sep 22	Ind	L	1/1	5	67	13.4	24	0
Sep 26	at StL	W	1/1	5	90	18.0	42	1
Oct 6	Hou	W	1/1	2	21	10.5	12	0
Oct 13	Arz	W	1/1	3	28	9.3	15	0
Oct 20	at Ten	W	1/1	5	74	14.8	25	0
Oct 27	at Jax	W	1/1	4	56	14.0	21	0
Nov 10	Car	L	1/1	3	23	7.7	9	0
Nov 17	at NO	L	1/1	6	56	9.3	14	1
Nov 25	at Was							
Dec 1	StL							
Dec 8	Sea							
Dec 15	at TB							
Dec 23	Atl							
Dec 29	at Arz							
Totals			10/10	47	630	13.4	43	3

// 2013 HIGHLIGHTS

- Boldin hauled in 13 recepts. for 208 yds. and 1 TD vs. GB (9/8). The 208 yds. are the 2nd most in a single-game in his career and his 13 recepts. are t-2nd most in a single-game.
- Set the 49ers franchise record for most rec. yds. on opening day with 208 yds. vs. GB (9/8). The previous mark of 169 yds. was held by WR Jerry Rice vs. LA (9/5/94).
- There have been only three 10+ catch, 200+ yd. rec. performances on Kickoff Weekend in NFL history and Boldin has two of them. In his NFL debut with the Cardinals, Boldin had 10 recepts. for 217 yds. and 2 TDs at Det. (9/7/03), and in his first game with the 49ers he registered 13 recepts. for 208 yds. vs. GB (9/8). The only other player with such a game on Kickoff Weekend is Dallas' Frank Clarke, who had 10 recepts. for 241 yds. and 3 TDs on 9/16/62.
- Boldin is the first 49er to register at least 10 recepts. in a game since TE Vernon Davis notched 10 recepts. for 102 yds. vs. Ten. (11/8/09).
- Boldin tallied 5 recepts. for 90 yds. and 1 TD at StL (9/26). He hauled in his 2nd TD of the season, and 60th of his career, on a 20-yd. TD pass from QB Colin Kaepernick.
- Notched his 800th career recept. on a 7-yd. pass by QB Colin Kaepernick vs. Arz. (10/13), becoming the 4th fastest in NFL history to accomplish that milestone, doing so in 146 games (WR Marvin Harrison – 131 games; WR Andre Johnson – 137 games; WR Torry Holt – 142 games].
- Hauled in an 11-yd. TD pass from QB Colin Kaepernick at NO (11/17). He finished the game with 6 recepts. for 56 yds. and 1 TD.

// GOLDMINE

- Established the Anquan Boldin Foundation in 2004, which is dedicated to expanding the educational and life opportunities of underprivileged children. Core services of the foundation support after-school programs, full-time scholarships with the support of the University of Phoenix, and dental care and food programs. More information on the Anquan Boldin Foundation is available at www.Q81.org.
- In April of this year, Boldin hosted the ninth annual Q-Festival, with proceeds benefiting his foundation. The weekend-long event takes place in Boldin's hometown area of South Florida and includes free activities for youth and families. This year's activities included a golf tournament, a celebrity basketball game at his alma mater, Pahokee High School, and a "Fun Day in the Park." The golf tournament alone raised \$71,000 and over 3,000 participants attended the three-day event. "We had a great turnout, each year it continues to grow," said Boldin. "We probably had about 20 NFL guys come out and participate. We had nothing but great feedback from the community and as usual I'm looking forward to it again next year."

- This past March, Boldin went on a trip to Senegal, with Arizona Cardinals WR Larry Fitzgerald, to try to help understand and change the mining policies that allow the natives to be stripped from their land and left with nothing. "We wanted to go over there, see the entire process, see how things are run and just come back to the U.S. and advocate for the people who really don't have a voice. We have a trip scheduled to Washington D.C. so that we can actually talk to congress and try to get the policies changed."
- Boldin was inducted into the Palm Beach County Sports Hall
 of Fame on March 25, 2012, and was honored as a 2012 Distinguished Alumni by the Education Foundation of Palm Beach
 County, Inc. Another special honor that Boldin has earned in his
 hometown of Pahokee, FL, is the name of Pahokee High School's
 football stadium, Anguan Boldin Stadium.
- In April 2012, Boldin made a mission trip to Ethiopia, also with Arizona Cardinals WR Larry Fitzgerald, to bring attention to the horrible drought in East Africa. "One of the villages that we went to had a canal around their crops and they had a huge problem with hippos," he said. "So they needed some kind of protection to keep the hippos out. We went there, bought fences, and built fences around the crops so that the hippos couldn't damage the crops anymore." He also helped build retaining walls in one village so that when it did eventually rain, the villagers could catch the water and grow vegetation.
- He was named the Baltimore Ravens' 2012 and 2010 Walter Payton Man of the Year, as well as the Arizona Cardinals Walter Payton Man of the Year in 2004, for his efforts on and off the field.
- After the destruction of Hurricane Katrina in 2005, Boldin, along with several teammates, visited hurricane refugees that were displaced to Phoenix, AZ. He helped serve food and drinks to the Louisiana residents, while also donating money to the Hurricane Relief Disaster Fund.

					BOLDIN'	S CARE	ER ST	ATISTICS					
					R	ECEIVING				R	USHING		
YEAR	TEAM	<u>GP</u>	<u>GS</u>	NO.	<u>YDS</u>	<u>AVG</u>	<u>LG</u>	<u>TD</u>	<u>ATT</u>	<u>YDS</u>	<u>AVG</u>	<u>LG</u>	<u>TD</u>
2003	ARZ	16	16	101	1,377	13.6	71t	8	5	40	8.0	23	0
2004	ARZ	10	9	56	623	11.1	31t	1	1	3	3.0	3	0
2005	ARZ	14	14	102	1,402	13.7	54t	7	12	45	3.8	11	0
2006	ARZ	16	16	83	1,203	14.5	64	4	5	28	5.6	18	0
2007	ARZ	12	11	71	853	12.0	44t	9	1	14	14.0	14	0
2008	ARZ	12	11	89	1,038	11.7	79t	11	9	67	7.4	30	0
2009	ARZ	15	15	84	1,024	12.2	44	4	3	12	4.0	5t	1
2010	BAL	16	16	64	837	13.1	61	7	2	2	1.0	3	0
2011	BAL	14	14	57	887	15.6	56	3	0	0	_	_	0
2012	BAL	15	15	65	921	14.2	43	4	1	3	3.0	3	0
2013	SF	10	10	47	630	13.4	43	3	0	0	-	-	0
TOTALS		150	147	819	10,795	13.2	79t	61	39	214	5.5	30	1

PLAYOFFS

					R	ECEIVING				R	JSHING		
YEAR	TEAM	<u>GP</u>	<u>GS</u>	NO NO	<u>YDS</u>	<u>AVG</u>	<u>LG</u>	<u>TD</u>	ATT	<u>YDS</u>	AVG	<u>LG</u>	<u>TD</u>
2008	ARZ	3	3	14	190	13.6	71t	1	0	0	-	-	0
2009	ARZ	_	_	-	INAC	TIVE (Ankle/	/Knee)	_	_	-	_	_	_
2010	BAL	2	2	6	62	10.3	27	1	0	0	-	-	0
2011	BAL	2	2	10	174	17.4	37	1	0	0	_	_	0
2012	BAL	4	4	22	380	17.3	50	4	0	0	-	-	0
TOTALS		11	11	52	806	15.5	71t	7	0	0	_	_	0

Additional Statistics:

Punt Returns – 20: 2003 (20) **Punt Return Yards – 130:** 2003 (130)

Fumbles - Lost - 17-12: 3-3 in 2003, 1-1 in 2004, 2-1 in 2005, 1-0 in 2006, 2-1 in 2007, 4-3 in 2008, 3-2 in 2009, 1-1 in 2010

Passing – 3–1–9–(–6)–1–0 TDs: 2003 (1–0–0–1–0 TDs); 2005 (1–0–0–0–0 TDs); 2010 (1–1–(–6)–0–0 TDs)

Milestones:

NFL Debut: at Det. (9/7/03); **First Start:** at Det. (9/7/03); **First Reception:** at Det. (9/7/03 – 20–yd. pass from QB Jeff Blake); **First TD Reception:** at Det. (9/7/03 – 7–yd. pass from QB Jeff Blake); **100–yd. Games:** 34, Last vs. GB (9/8/13 – 208 yds.); **200–yd. Games:** 2, Last vs. GB (9/8/13 – 208 yds.); **1,000–yd. Seasons:** 5, Last in 2009 (1,024)

BOLDIN'S CAREER HIGHS

Receptions: Regular Season - 14 at Bal. (9/23/07); Postseason - 8 vs. Pit. (2/1/89)

 $\textbf{Receiving Yards:} \ \text{Regular Season} - 217 \ \text{at Det.} \ (9/7/03); \ \text{Postseason} - \\$

145 vs. Ind. (1/6/13)

Long Reception: 79t vs. Mia. (9/14/08)

TD Receptions: Regular Season -3 (2 times) Last vs. Cle. (9/26/10);

Postseason – 2 (3 times) Last at GB (1/9/05)

Rushes: 2 at NE (1/20/13)

Rushing Yards: 30 at Car. (10/26/08) **Long Rush:** 30 at Car. (10/26/08)



ALEX BOONE

75

GUARD/TACKLE

H: 6-8 W: 300

BORN 5.4.87 // LAKEWOOD, OH // ST. EDWARD HS, CLEVELAND, OH OHIO STATE // 4TH YEAR // ACQUIRED FA IN '09

In just four seasons, Alex Boone has developed into a Pro Bowl alternate at guard after originally signing as a rookie free agent tackle with the 49ers, in 2009. That year, he spent the entire season on the team's practice squad. When Boone reported to minicamp the following year, he had lost 40 pounds of fat and replaced it with 25 pounds of lean muscle. He competed at both right and left tackle, and eventually proved his worth as he earned a spot on the 53-man roster. In 2011, Boone entered each game in short-yardage situations, and contributed on special teams. He was rewarded with a four-year contract extension on December 8, 2011, that runs through 2015. Boone became solidified as the starting right guard in 2012, and was part of a 49ers offensive line that used the same five starters for all 16 regular season games and was regarded by most as the best unit in the leaque.

// 2013 HIGHLIGHTS

- Was part of an offensive line that helped amass the 2nd most total net yds. on opening day in 49ers franchise history with 494 yds. (404 passing yds. and 90 rushing yds.) vs. GB (9/8).
- Helped pave the way for 219 yds. rushing at StL (9/26). It marked the first time the 49ers had three different RBs score a rushing TD in the same game since 12/2/01 vs. Buf. (Garrison Hearst, Fred Beasley and Paul Smith).
- The offensive line did not allow a sack on 17 total atts. by QB Colin Kaepernick and QB Colt McCoy at Jax. (10/27). The last time the 49ers did not allow a sack was 11/25/12 at NO. The 49ers also rushed for 221 yds. and 4 TDs on 38 carries at Jax., the most rushing yds. in a game by the team this season. The 4 rushing TDs are tied for the most by any team in a game in the NFL this season [Ten. at StL (11/3); Was. vs. SD (11/3)].

// GOLDMINE

- For fans traveling to the San Francisco Zoo, they can keep an eye out for the zoo's endangered black rhinoceros named Boone, whom the zoo chose to name after the 49ers guard. In January of 2013, the San Francisco Zoo invited Alex to be the zookeeper for a day, where he fed giraffes, polar bears and other animals, learned the tools of the trade and met the black rhino who now shares his name. The black rhinos are the most aggressive species of rhinoceros. Black rhinos are known for their power in plowing through and running over things, which matches Boone's playing style on the gridiron to blast open holes and get into the open field when pulling on sweep plays. "We're very similar. It's very fitting. I'm very humbled and very honored to have a rhino named after me," Boone said. "I got to feed him, got to pet him, a very soft face, the horn, unbelievable to touch that. It's an honor and a blessing to have such a beautiful animal named after me." This also earned Alex the nickname "The Rhino."
- During the 2010 offseason, following his rookie season, Alex returned home to Lakewood, OH, where he began working out with former NFL O-lineman LeCharles Bentley. With Bentley's help and guidance, Alex returned for training in the best shape of his life, dropping 40 pounds before putting 25 pounds of muscle back on. "LeCharles helped me realize what it takes to be successful in the NFL," Alex said. "He has helped me with my footwork, my initial burst and my quickness. I know I'll be ready for whatever the coaches throw at me this season."
- The one person Alex always admired and wanted to be like was his grandfather. "My grandfather raised my brother and I with good morals and good values," said Alex. "He was always there for us." Alex saw him as a smart person who everyone looked up to. A very religious man, the two of them prayed together regularly and attended church every Sunday. His grandfather passed away when he was young, which left a void in his life. "It crushed me. I never really had to be by myself." Alex vividly remembers the moment he heard the news. "I remember I was eating pizza and I was 13 years old." Talking to his grandmother about him has been a breath of fresh air, reassuring Alex that his grandfather will always be with him. "He was a funny guy who loved to laugh. He was real jokester. I try to be like him every day."

BOONE'S CAREER STATISTICS

GAMES/STARTS – 43/26; 2010 (1/0); 2011 (16/0); 2012 (16/16); 2013 (10/10) **POSTSEASON GAMES/STARTS – 5/3**; 2011 (2/0); 2012 (3/3)

Milestones:

NFL Debut: vs. Arz. (1/2/11) **First Start:** at GB (9/9/12)



NaVORRO BOWMAN

53

LINEBACKER

H: 6-0 W: 242

BORN 5.28.88 // DISTRICT HEIGHTS, MD // SUITLAND HS, FORESTVILLE, MD PENN STATE // 4TH YEAR // ACQUIRED D-3 IN '10

alent, hustle, toughness and determination are all attributes 49ers linebacker NaVorro Bowman has displayed during his first three seasons in the NFL. He was named First-Team All-Pro in both 2011 and 2012, and was selected to his first Pro Bowl in 2012. A rock in the middle of the 49ers defense, he led the team in tackles in each of the last two seasons. On November 27, 2012, Bowman was all the contractions and the seasons.



last two seasons. On November 27, 2012, Bowman was rewarded with a five-year contract extension through 2018, solidifying one of the league's most talented linebacking groups for years to come. Growing up in the crime-infested neighborhood of District Heights, MD, Bowman relied on sports and a strong support system to keep him pointed in the right direction. He now shares his insights with the youth of the Bay Area and his hometown.

// 2013 HIGHLIGHTS

- Bowman notched his 2nd-career FF, vs. GB (9/8), stripping the ball from Packers RB Eddie Lacy. The loose ball was recovered by CB Tarell Brown. The takeaway led to a 10-yd. TD pass from QB Colin Kaepernick to WR Anguan Boldin.
- Bowman recorded 9 tackles, 2.0 sacks, 1 FF and 1 PD at StL (9/26), marking the first multi-sack game of his career. Part of a defense that held the Rams offense to only 18 yds. rushing on 19 carries, the 7th-fewest rushing yards allowed in a single-game performance in franchise history.
- Recovered his 1st fumble of the season and 4th of his career vs. Arz. (10/13), after LB Corey Lemonier jarred the ball loose from RB Alfonso Smith. The takeaway led to a 44-yd. FG by K Phil Dawson.

// GOLDMINE

 NaVorro was born and raised just outside of Washington D.C. in a high-crime area. It was a tough environment to avoid, but sports became his outlet and a means for not giving into the streets and drugs. "My parents had been with me since day one. Also, having a support system like my high school coach. He really let me know early on that I had something special and I shouldn't mess it up."

- NaVorro earned his degree in criminal law and justice, and one
 day would like to use that to help out his hometown. With all of
 the violence and drugs in District Heights, MD, he believes being
 from that area will help others listen to him and understand that
 there are other ways to live life than what they currently know.
 "That's one of the reasons I got in that field to open doors and
 possibly be able to get into a young child's head from my neighborhood."
- Two important and influential people in NaVorro's life recently and abruptly passed away. His father passed away from a blood clot that reached his heart, while his high school coach died in a car accident before Penn State's bowl game in 2009. "Dealing with as much adversity as I have in a short period of time has made me the man I am today. It's made me stay on track and strive to do those things that will possibly help me be successful, not just on the football field, but off the field also."

BOWMAN'S GAME-BY-GAME

2013														
Date	Орр	W/L	P/S	Tot	Sol	Ast	Sk	Yds	Int	Yds	PD	FF	FR	<u>Yds</u>
Sep 8	GB	W	1/1	13	7	6	0.0	0.0	0	0	1	1	0	0
Sep 15	at Sea	L	1/1	15	6	9	0.0	0.0	0	0	0	0	0	0
Sep 22	Ind	L	1/1	16	10	6	0.0	0.0	0	0	2	0	0	0
Sep 26	at StL	W	1/1	9	6	3	2.0	21.0	0	0	1	1	0	0
Oct 6	Hou	W	1/1	12	10	2	0.0	0.0	0	0	0	0	0	0
Oct 13	Arz	W	1/1	10	7	3	0.0	0.0	0	0	0	0	1	0
Oct 20	at Ten	W	1/1	8	5	3	0.0	0.0	0	0	1	0	0	0
Oct 27	at Jax	W	1/1	14	7	7	0.0	0.0	0	0	1	0	0	0
Nov 10	Car	L	1/1	13	7	6	0.0	0.0	0	0	0	0	0	0
Nov 17	at NO	L	1/1	16	11	5	0.0	0.0	0	0	0	0	0	0
Nov 25	at Was													
Dec 1	StL													
Dec 8	Sea													
Dec 15	at TB													
Dec 23	Atl													
Dec 29	at Arz													
TOTALS			10/10	126	76	50	2.0	21.0	0	0	6	2	1	0

Special Teams Tackles: 1

2013 Media Guide

						BOWI	MAN'S (CAREER	STAT	ISTICS	5					
					TACKLES					II	NTERCEP	TIONS			FUMBLES	
YEAR	TEAM	<u>GP</u>	<u>GS</u>	<u>T0T</u>	<u>S0L</u>	AST	SACKS	<u>YDS</u>	<u>INT</u>	YDS	<u>LG</u>	<u>TD</u>	<u>PD</u>	FF	FR	YDS
2010	SF	16	1	35	22	13	0.0	0.0	0	0	_	0	0	0	0	0
2011	SF	16	16	173	81	92	2.0	11.0	0	0	_	0	8	0	3	0
2012	SF	16	16	183	93	90	2.0	9.0	1	11	11	0	6	1	0	0
2013	SF	10	10	126	76	50	2.0	21.0	0	0	0	0	6	2	1	0
TOTALS	;	58	43	517	272	245	6.0	41.0	1	11	11	0	20	3	4	0
PLAYOF	FS															
					TACKLES					ll ll	NTERCEP	TIONS		1	FUMBLES	
YEAR	TEAM	<u>GP</u>	GS	<u>T0T</u>	SOL	AST	SACKS	YDS	INT	YDS	<u>LG</u>	TD	PD	FF	FR	YDS
2011	SF	2	2	27	13	14	0.5	3.5	0	0	_	0	0	0	0	0
2012	SF	3	3	30	16	14	0.0	0.0	0	0	_	0	3	0	0	0

Additional Statistics:

Special Teams Tackles: Regular Season - 42: 2010 (26), 2011 (9), 2012 (6); 2013 (1); Postseason - 1: 2011 (1)

Milestones:

TOTALS

NFL Debut: vs. Sea. (9/12/10); First Career Start: vs. Arz. (1/2/11); First FR: at Phi. (10/2/11 – RB Ronnie Brown); First FF: at NE (12/16/12 – RB Shane Vereen); First Sack: at Sea. (12/24/11 – QB Tarvaris Jackson); First INT: at GB (9/9/12 – QB Aaron Rodgers)

0.5

BOWMAN'S CAREER HIGHS

Total Tackles: Regular Season - 19 at Sea. (12/23/12); Postseason - 14 vs. NO (1/14/12)

Solo: Regular Season - 11 at NO (11/17/13); Postseason - 8 vs. Bal (2/3/13)

Assists: Regular Season - 11 at Det. (10/16/11); Postseason - 7 vs. NO (1/14/12)

Passes Defensed: Regular Season – 2 (3 times) Last vs. Ind. (9/22/13);

0

Postseason – 2 vs. GB (1/12/13)

Fumble Recoveries: 1 (4 times) Last vs. Arz. (10/13/13) Forced Fumbles: 1 (3 times) Last at StL (9/26/13) Sacks: Regular Season – 2.0 at StL (9/26/13);

Postseason — 0.5 vs. NYG (1/22/12) **Interceptions:** 1 at GB (9/9/12)



TRAMAINE BROCK

26

CORNERBACK

H: 5-10 W: 197

BORN 8.20.88 // GULFPORT, MS // LONG BEACH SENIOR HS, LONG BEACH, MS BELHAVEN // 4TH YEAR // ACQUIRED FA IN '10

ramaine Brock made the 49ers opening day roster in 2010, becoming the first undrafted rookie free agent to do so in five seasons. Now entering his 4th professional season, not only does he continue to contribute on the 49ers special teams units, having led the team in production points (681) and tackles (15) in 2012, but he has also evolved into a playmaker on defense. Brock registered his first multi-interception game against the Texans (10/6), picking off QB Matt Schaub twice and returning one of those interceptions 18 yards for his first career touchdown, earning NFC Defensive Player of the Week honors in Week 5. A converted strong safety out of Belhaven University, Brock only played a dozen snaps at cornerback during his collegiate career, which also included stops at Mississippi Gulf Coast Junior College and the University of Minnesota.

// 2013 HIGHLIGHTS

- In his first career start, Brock registered 4 tackles, 2 PDs and his first-career multi-INT game, picking off Texans QB Matt Schaub. It marked the first multi-INT game by a 49ers player since 1/1/12 (CB Tarell Brown – 2 INTs at StL) vs. Hou. (10/6). His performance earned him NFC Defensive Player of the Week for week 5.
- Brock picked off Texans QB Matt Schaub and returned it 18 yds. for a TD on the third play of the game, marking his first-career pick-six and third career INT. It is the first INT returned for a TD by the 49ers since 11/25/12 [S Donte Whitner (42-yd. return) and LB Ahmad Brooks (50-yd. return) at NO]. Brock notched his 2nd INT of the day in the 2nd qtr., picking off Schaub and returning it 13 yds. The INT led to a 2-yd. TD run by RB Anthony Dixon.
- Tallied his 3rd INT of the season and 5th of his career at Ten. (10/20). The INT led to a 1-yd. TD run by RB Frank Gore.
- Notched a career-high 6 tackles at Jax. (10/27).
- Registered his 4th INT of the season vs. Car. (11/10). It was the 6th of his career, picking off Panthers QB Cam Newton and returning it for a career-long 41 yds. The INT led to a 25-yd. FG by K Phil Dawson.

// GOLDMINE

- Brock's path to the NFL was not an easy one by any means. From
 the small country town of Gulfport, MS, he traveled 30 miles
 north to Mississippi Gulf Coast Community College in Perkinston, MS, where he spent two seasons before transferring to the
 University of Minnesota. Why would a southern boy decide on
 Minnesota? "I wanted to see what a big city felt like," Brock said.
 After one year, he transferred back down south to Belhaven University in Jackson, MS, a small Christian NAIA school.
- In February of 2011, Belhaven retired Brock's jersey for his accomplishments on both the collegiate and professional levels.
 He is the only player in the history of the school's program to have played in the NFL.

Brock's passion for sports was developed at an early age and he
would like to remain in athletics either as a coach or personal
trainer after his playing career is through. "I want to teach people what I know and watch them perform and compete," Brock
said. His father encouraged him join as football league in elementary school, and he also played basketball and ran track for
his school's team. Recreationally, he played kick ball and baseball in his neighborhood. "My friends were all competitive with
each other," he said. "We all wanted to be the best in the group."

BROCK'S GAME-BY-GAME

2013														
<u>Date</u>	Орр	W/L	P/S	Tot	Sol	<u>Ast</u>	Sk	Yds	Int	Yds	PD	FF	FR	<u>Yds</u>
Sep 8	GB	W	1/0	0	0	0	0.0	0.0	0	0	0	0	0	0
Sep 15	at Sea	L	1/0	1	0	1	0.0	0.0	0	0	0	0	0	0
Sep 22	Ind	L	1/0	0	0	0	0.0	0.0	0	0	0	0	0	0
Sep 26	at StL	W	1/0	3	3	0	0.0	0.0	0	0	2	0	0	0
Oct 6	Hou	W	1/1	4	2	2	0.0	0.0	2	31	2	0	0	0
Oct 13	Arz	W	1/0	4	4	0	0.0	0.0	0	0	0	0	0	0
Oct 20	at Ten	W	1/0	2	2	0	0.0	0.0	1	10	2	0	0	0
Oct 27	at Jax	W	1/0	6	6	0	0.0	0.0	0	0	1	0	0	0
Nov 10	Car	L	1/0	2	2	0	0.0	0.0	1	41	1	0	0	0
Nov 17	at NO	L	1/0	1	1	0	0.0	0.0	0	0	1	0	0	0
Nov 25	at Was													
Dec 1	StL													
Dec 8	Sea													
Dec 15	at TB													
Dec 23	Atl													
Dec 29	at Arz													
TOTAL S			10/1	23	20	3	0.0	0.0	4	82	9	0	0	0

Special Teams Tackles: 2

						BRO	CK'S C	AREER S	STATI!	STICS						
				•	TACKLES			•	•		NTERCEP	TIONS		F	UMBLES	;
YEAR	TEAM	<u>GP</u>	GS	TOT	<u>S0L</u>	AST	SACKS	YDS	INT	YDS	<u>LG</u>	<u>TD</u>	PD	FF	FR	<u>YDS</u>
2010	SF	3	0	3	3	0	0.0	0.0	0	0	-	0	0	0	0	0
2011	SF	11	0	5	5	0	0.0	0.0	2	18	18	0	4	0	0	0
2012	SF	16	0	3	2	1	0.0	0.0	0	0	-	0	1	0	0	0
2013	SF	10	1	23	20	3	0.0	0.0	4	82	41	1	9	0	0	0
TOTALS		40	1	34	30	4	0.0	0.0	6	100	41	1	14	0	0	0

PLAYOFFS

					TACKLES	;				II.	NTERCEP	TIONS		F	UMBLES	
YEAR	TEAM	<u>GP</u>	GS	TOT	<u>SOL</u>	AST	SACKS	<u>YDS</u>	<u>INT</u>	YDS	<u>LG</u>	<u>TD</u>	<u>PD</u>	FF	FR	YDS
2011	SF	2	0	5	4	1	0.0	0.0	0	0	-	0	0	0	0	0
2012	SF	3	0	3	3	0	0.0	0.0	0	0	_	0	0	0	0	0
TOTALS		5	0	8	7	1	0.0	0.0	0	0	_	0	0	0	0	0

Additional Statistics:

 $\textbf{Special Teams Tackles:} \ \text{Regular Season} - 22: 2010 \ (3); \ 2011 \ (2); \ 2012 \ (15); \ 2013 \ (2); \ \text{Postseason} - 2: 2011 \ (1); \ 2012 \ (1);$

Special Teams Forced Fumbles - 1: 2012 (1)

Milestones:

NFL Debut: vs. Den. (10/31/10); First Start: vs. Hou. (10/6); First INT: vs. Sea. (9/11/11 - QB Tarvaris Jackson); First INT Return for a TD: vs. Hou. (10/6 - QB Matt Schaub - 18 yds.)

BROCK'S CAREER HIGHS

Total Tackles: Regular Season -6 at Jax. (10/27/13); Postseason -5 vs.

NYG (1/22/12)

Solo: Regular Season - 6 at Jax. (10/27/13); Postseason - 4 vs. NYG

(1/22/12)

Assists: 2 vs. Hou. (10/6/13)

Interceptions: 2 vs. Hou. (10/6/13)
Interception Yards: 41 vs. Car. (11/10/13)
Long Interception Return: 41 vs. Car. (11/10/13)
Interception Returns for TDs: 1 vs. Hou. (10/6/13)
Passes Defensed: 2 (4 times) Last at Ten. (10/20/13)



AHMAD BROOKS



LINEBACKER

H: 6-3 W: 259

BORN 3.14.84 // FAIRFAX, VA // C.D. HYLTON HS, WOODBRIDGE, VA VIRGINIA // 8TH YEAR // ACQUIRED WAI. IN '08 - CIN.

hmad Brooks established himself as a full-time starter at OLB in 2011 by working his way up the depth chart since joining the team as a MLB in 2008. In each of his last five seasons, he has tallied at least 5.0 sacks, and his 31.0 sacks as a 49er rank 3rd-most in franchise history among linebackers. Originally selected in the 3rd round of the 2006 supplemental draft by the Cincinnati Bengals, Brooks joined the 49ers late in the 2008 season. After not dressing that year, he had a breakthrough year in 2009, when he registered 6.0 sacks and 5 forced fumbles, despite only playing in 14 games as a reserve. His 5 FFs also set a single-season team record among linebackers and ranked t-2nd among NFL linebackers that year. Brooks followed up his solid '09 campaign by posting 5.0 sacks in 2010, after battling through a kidney injury suffered in training camp.

// CAREER HIGHLIGHTS

- Set a career high with 7.0 sacks in 2011.
- Set the 49ers record for most FFs by a LB in a single-season with 5 in 2009. The 5 FFs ranked t-2nd among all NFL LBs that year.

// 2013 HIGHLIGHTS

- Brooks notched 9 tackles, 1.5 sacks and 1 PD at StL (9/26). Part
 of a defense that held the Rams offense to only 18 yds. rushing
 on 19 carries, the 7th-best single-game defensive rushing
 performance in franchise history.
- Brooks tallied 3 tackles, 1 PD and added 1.0 sack at Ten. (10/20), giving him 3.5 sacks on the season and 30.0 for his career. He has now registered the 2nd-most sacks (28.0) by a LB in franchise history.
- Sacked Panthers QB Cam Newton 2.0 times, giving him 5.5 sacks on the season and 32.0 sacks for his career. He has now registered 30.0 sacks since joining the 49ers in 2008, and ranks t-10th in franchise history, moving past DE Pierce Holt (29.5).
- Picked off Saints QB Drew Brees for his 1st INT of the season, and returned it 22 yds., setting up a TD pass by QB Colin Kaepernick to TE Vernon Davis. He also added 4 tackles, 1.0 sack, 1 FF, 1 FR and 1 PD at NO (11/17). He has now recorded 31.0 career sacks as a 49er, which ranks 9th in franchise history, moving past DE Roy Barker (30.0) and DE Jeff Stover (30.5).

// GOLDMINE

- Ahmad is no stranger to the NFL. His father, Perry Brooks, played in 92 games at DT for the Washington Redskins from 1978-84.
 Perry ran a barber shop since Ahmad was a freshman in college, which has been left to his family after he passed away.
- Last year, Brooks returned to Woodbridge, VA, where he attended high school at C.D. Hylton High School, and was inducted into The Hall of Fame.

BROOKS' GAME-BY-GAME

2013														
<u>Date</u>	Орр	W/L	P/S	Tot	Sol	Ast	Sk	Yds	Int	Yds	PD	FF	FR	<u>Yds</u>
Sep 8	GB	W	1/1	2	1	1	0.0	0.0	0	0	1	0	0	0
Sep 15	at Sea	L	1/1	12	9	3	1.0	8.0	0	0	0	0	0	0
Sep 22	Ind	L	1/1	8	8	0	0.0	0.0	0	0	0	0	0	0
Sep 26	at StL	W	1/1	9	7	2	1.5	2.5	0	0	1	0	0	0
Oct 6	Hou	W	1/1	2	2	0	0.0	0.0	0	0	0	0	0	0
Oct 13	Arz	W	1/1	2	2	0	0.0	0.0	0	0	0	0	0	0
Oct 20	at Ten	W	1/1	3	3	0	1.0	9.0	0	0	1	0	0	0
Oct 27	at Jax	W	1/1	4	3	1	0.0	0.0	0	0	0	0	0	0
Nov 10	Car	L	1/1	6	6	0	2.0	20.0	0	0	1	0	0	0
Nov 17	at NO	L	1/1	4	3	1	1.0	10.0	1	22	1	1	1	0
Nov 25	at Was													
Dec 1	StL													
Dec 8	Sea													
Dec 15	at TB													
Dec 23	Atl													
Dec 29	at Arz													
TOTALS			10/10	52	44	8	6.5	49.5	1	22	5	1	1	0

Includes own and opponent fumble recoveries

						BRO	OKS' C	AREER S	TATIS	STICS						
	•			•	TACKLES					- II	NTERCEP'	TIONS		F	UMBLES	;
YEAR	TEAM	<u>GP</u>	<u>GS</u>	<u>TOT</u>	<u>S0L</u>	<u>AST</u>	SACKS	<u>YDS</u>	<u>INT</u>	YDS	<u>LG</u>	<u>TD</u>	<u>PD</u>	FF	FR	YDS
2006	CIN	11	5	46	29	17	1.0	6.0	0	0	-	0	2	0	0	0
2007	CIN	2	2	8	6	2	1.0	7.0	0	0	_	0	0	1	0	0
2008	SF	0	0	0	0	0	0.0	0.0	0	0	_	0	0	0	0	0
2009	SF	14	0	23	18	5	6.0	33.0	0	0	_	0	2	5	0	0
2010	SF	15	1	33	27	6	5.0	33.0	1	32	32	0	2	0	0	0
2011	SF	16	16	59	41	18	7.0	44.0	0	0	_	0	3	1	0	0
2012	SF	16	16	74	50	24	6.5	49.5	1	50	50t	1	6	2	0	0
2013	SF	10	10	52	44	8	6.5	49.5	1	22	22	0	5	1	1	0
TOTALS		84	50	295	215	80	33.0	222.0	3	104	50t	1	20	10	1	0

PLAYOFFS

					TACKLES	;					NTERCEP	TIONS			UMBLES	5
YEAR	TEAM	<u>GP</u>	GS	<u>TOT</u>	<u>SOL</u>	<u>AST</u>	SACKS	<u>YDS</u>	<u>INT</u>	YDS	<u>LG</u>	<u>TD</u>	<u>PD</u>	<u>FF</u>	FR	YDS
2011	SF	2	2	9	4	5	1.0	7.0	0	0	-	0	1	0	0	0
2012	SF	3	3	11	8	3	1.0	8.0	0	0	_	0	2	0	0	0
TOTALS		5	5	20	12	8	2.0	15.0	0	0	_	0	3	0	0	0

Additional Statistics:

Special Teams Tackles: - 9: 2010 (9)

Milestones:

NFL Debut: at Pit. (9/24/06); First Start: at TB (10/15/06); First Sack: vs. Car. (10/22/06 – QB Jake Delhomme); First FF: vs. Bal. (9/10/07 – QB Steve McNair); First FR: at NO (11/17/13 – own recovery); First INT: vs. Arz. (1/2/11 – QB John Skelton); First INT Returned for a TD: at NO (11/25/12 – QB Drew Brees)

BROOKS' CAREER HIGHS

Total Tackles: 14 at TB (10/15/06)

Solo: 10 at TB (10/15/06) **Assists:** 5 vs. Pit. (12/19/11)

Interception: 1 (3 times) Last at NO (11/17/13)


Sacks: Regular Season -3.0 vs. Arz. (12/14/09); Postseason -1.0 (2

times) Last vs. Bal. (2/3/13)

Passes Defensed: 3 vs. StL (11/11/12)

Forced Fumbles: 2 (2 times) Last vs. Det. (12/27/09)

Fumble Recoveries: 1 at NO (11/17/13)



TARELL BROWN

25

CORNERBACK

H: 5-10 W: 193

BORN 1.6.85 // NEW YORK CITY, NY // NORTH MESQUITE HS, MESQUITE, TX TEXAS // 7TH YEAR // ACQUIRED D-5 IN '07

arell Brown has become a mainstay in the 49ers secondary since taking over a starting role at cornerback in 2011, having started all 42 games since that time. Over the past three years, Brown has recorded 6 interceptions, 2 fumble recoveries and 38 pass break-ups, and logged a career-high 59 tackles, in 2012. Brown is known for possessing a tremendous work ethic, a trait that helped him overcome a significant amount of adversity throughout his young life. Following his rookie season, Brown was presented with the team's coveted Thomas Herrion Award, which is given to a player, by the coaching staff, who has taken advantage of every opportunity, turned it into a positive situation and made their dream into a reality.

// 2013 HIGHLIGHTS

- Scooped up his 1st career FR vs. GB (9/8), after LB NaVorro Bowman knocked the ball loose from Packers RB Eddie Lacy. Brown's recovery led to a 10-yd. TD pass from QB Colin Kaepernick to WR Anguan Boldin.
- Brown recorded 3 tackles and 2 PDs vs. Hou. (10/6), and also recovered S Donte Whitner's fumble, returning it 16 yds. to set up a Phil Dawson FG.

// GOLDMINE

- In 2007, Tarell was the recipient of the Thomas Herrion Award, honoring the rookie or first-year player who has taken advantage of every opportunity, turned it into a postive and made their dream come true like Thomas Herrion. The award is voted on by the coaches
- In June 2010, Tarell was recognized for his contributions to his hometown, receiving a proclamation from the city of Mesquite.
- Tarell won the Punt, Pass & Kick Championship at Texas Stadium as a 9-year-old after advancing through the city and regional finals. He was then flown to San Diego for the National Championships, where he placed 3rd.
- Tarell is a tremendous example of perseverance. At the age of 9, Tarell's mother was killed as she was getting into her car to go to work early one morning. Following his mother's death, Tarell moved in with his father, Robert, who not only saw football as an escape for his son, but also as an opportunity for him to earn a scholarship and a solid education. Just prior to the NFL Draft, his father died of a heart attack on Valentine's Day. "A day doesn't go by that I don't think about my mother and father. Everything I do nowadays is dedicated to my parents. I know without them, I wouldn't be where I'm now."

- When his NFL career is over, Tarell is looking forward to working with kids. "I want to open up a gym and train athletes, train kids. I like to be around kids and I still want to be surrounded by sports. Maybe have a little AAU basketball team and travel around to different cities and states."
- Tarell hosted his 5th Annual Summer Sportsfest in Dallas in June of 2012. The highlights of the weekend included free football and cheerleading camps, in addition to a celebrity basketball game featuring a large group of NFL players. Proceeds raised through the raffle and celebrity basketball game benefitted Tarell's Born Again Foundation. The foundation is dedicated to becoming the nation's foremost full-service, ex-offender program. It provides an opportunity for all ex-offenders who desire a significant change to make a positive transition into a new life. The foundation offers job counseling, educational and vocational training, and personal and family support to all who desire to not be defined by negativity in their past. Visit TarellBrown.net

BROWN'S GAME-BY-GAME 2013 W/L P/S **Date** Opp Tot Sol Ast Sk Yds Int Yds PD FF FR Yds GB 0.0 0.0 Sep 8 W 1/1 1 1 0 0 0 0 1 0 Sep 15 at Sea L 1/1 0 0.0 0.0 0 0 0 0 0 Sep 22 1/1 3 1 0.0 0.0 0 0 0 0 0 at StL W 8 6 2 3 0 0 Sep 26 1/1 0.0 0.0 0 0 Oct 6 Hou W 1/1 3 1 00 00 0 0 0 1 16 Oct 13 W 1/1 3 0 0.0 0.0 0 0 1 0 0 0 Ar7 0 0 0 Oct 20 at Ten W 1/1 1 0.0 0.0 0 0 Oct 27 at Jax W 1/1 4 4 0 0.0 0.0 0 0 0 0 0 0 2 4 4 0 0.0 0.0 n n 0 0 Nov 10 Car L 1/1 0.0 0.0 0 0 at NO 1/1 n N 0 **Nov 17** 1 Nov 25 at Was Dec 1 StL Dec 8 Sea Dec 15 at TB Dec 23 Atl Dec 29 at Arz

10/10 34 29 5 0.0 0.0 0

Includes own and opponent fumble recoveries

San Francisco 49ers Farewell Candlestick

TOTALS

BROWN'S CAREER STATISTICS TACKLES INTERCEPTIONS

					MONEED						TILLIOLI				OIIIDELO	
YEAR	TEAM	<u>GP</u>	<u>GS</u>	<u>TOT</u>	<u>S0L</u>	<u>AST</u>	SACKS	<u>YDS</u>	<u>INT</u>	YDS	<u>LG</u>	<u>TD</u>	<u>PD</u>	<u>FF</u>	<u>FR</u>	<u>YDS</u>
2007	SF	9	0	0	0	0	0.0	0.0	0	0	-	0	0	0	0	0
2008	SF	15	1	15	14	1	0.0	0.0	2	1	1	0	3	0	0	0
2009	SF	16	4	37	31	6	0.0	0.0	2	52	51	0	8	0	0	0
2010	SF	15	0	18	18	0	0.0	0.0	1	62	62t	1	5	0	0	0
2011	SF	16	16	46	34	12	0.0	0.0	4	15	11	0	15	0	0	0
2012	SF	16	16	59	49	10	0.0	0.0	2	17	12	0	14	0	0	0
2013	SF	10	10	34	29	5	0.0	0.0	0	0	_	0	9	0	2	16
TOTALS		97	47	209	175	34	0.0	0.0	11	147	62t	1	54	0	2	16

PLAYOFFS

					TACKLES					ll ll	NTERCEP	TIONS		F	UMBLES	
YEAR	TEAM	<u>GP</u>	<u>GS</u>	TOT	<u>SOL</u>	<u>AST</u>	SACKS	<u>YDS</u>	<u>INT</u>	YDS	<u>LG</u>	<u>TD</u>	<u>PD</u>	FF	FR	YDS
2011	SF	2	2	9	8	1	0.0	0.0	1	0	0	0	3	0	0	0
2012	SF	3	3	13	11	2	0.0	0.0	1	39	39	0	3	1	1	0
TOTALS		5	5	22	19	3	0.0	0.0	2	39	39	0	6	1	1	0

Additional Statistics:

Special Teams Tackles – 54: 2007 (4), 2008 (16), 2009 (16), 2010 (18)

NFL Debut: vs. Arz. (9/10/07); First Start: at Arz. (11/10/08); First INT: vs. Det. (9/21/08 – QB Jon Kitna); First INT Returned for TD: vs. Arz. (1/2/11 – QB Richard Bartel); First FF: Postseason – vs. Bal. (2/3/13 – RB Ray Rice); First FR: Regular Season – vs. GB (9/8/13 – RB Eddie Lacy); Postseason – vs. Bal. (2/3/13 - RB Ray Rice)

BROWN'S CAREER HIGHS

Total Tackles: 8 (3 times) Last at StL (9/26/13)

Solo: 8 at NE (12/16/12) **Assists:** 3 vs. StL (11/11/12)

Passes Defensed: 6 at Arz. (10/29/12)

Interceptions: Regular Season -2 at StL (1/1/12); Postseason - 1 (2 times) Last vs. GB (1/12/13)

Long Interception Return: Regular Season – 62t vs. Arz. (1/2/11);

Postseason - 39 vs. GB (1/12/13)

Forced Fumbles: Postseason – 1 vs. Bal. (2/3/13)

Fumble Recoveries: Regular Season -1 (2 times) Last vs. Hou. (10/6/13);

FUMBLES

Postseason - 1 vs. Bal. (2/3/13)

Farewell Candlestick San Francisco 49ers



TANK CARRADINE

95

DEFENSIVE TACKLE

H: 6-4 W: 273

BORN 2.18.90 // CINCINNATI, OH // TAFT HS, CINCINNATI, OH FLORIDA STATE // ROOKIE // ACQUIRED D-2A IN '13

icknamed "Tank" at a young age, Cornellius Carradine was a Third-Team All-American and consensus First-Team All-ACC selection, as a senior. He helped lead a Florida State defense that ranked second in total defense and third in rush defense, in 2012. Prior to enrolling at Florida State, Carradine earned Region VI Defensive Player of the Year honors at Butler Community College in Kansas, in 2010.

// 2013 HIGHLIGHTS

- Placed on the Reserve/NFI List on 8/27.
- Activated from the Reserve/NFI List on 10/29.

// GOLDMINE

- Born Cornellius Carradine, he was given the nickname "Tank" from his mom. He always used to have a little toy army tank with him. "I could never go anywhere without that army tank," he said. "I just had to have it with me, and I used to always push people over, try to run over people." His mom still has the original toy tank
- Carradine grew up in a rough neighborhood in Cincinnati, where many of the people he knew got into bad situations with drugs and violence. He grew up without much money and his family struggled to put food on the table. Through it all, he learned to walk the other way. "I saw how certain situations can end up. Talking to the older people and coaches, they told me to do the right thing," he said. "Good things happen when you try to do the right things. That was the biggest thing I learned." Football was the biggest opportunity which propelled Carradine out of the area, earning him a college scholarship, where he earned a degree in sociology from Florida State. "People kept telling me, 'Man, I wish I had that opportunity to play this sport.' I'd seen my opportunity and knew the chances I had, knew what I would be doing if I didn't accomplish these goals. That's why I thrive on football. I give it all I've got and I try to play every play like it's my last. I respect this game because of what this game has gotten me through. I take advantage of it by doing the right thing, being a positive player and being good to my teammates and for the organization."

- After going through a rough childhood, Tank has a passion for telling his story to kids. He volunteers his time at charity foundations and football camps. "If kids can hear the importance of doing the right thing, if I can help them succeed in life, if they can get it when they're young, they'll live up to those things instead of trying to get knowledge as they got older," he said. "Then it might be too late, because they've already been on their own in certain situations."
- Tank loves animals, and has a large collection of exotic pets, including snakes, lizards, ferrets, a monkey, a bird, piranhas and a shark. "I could see myself doing animal research working in a zoo," he said.

CARRADINE'S GAME-BY-GAME

2013														
Date	Орр	W/L	P/S	Tot	Sol	Ast	Sk	Yds	Int	Yds	PD	FF	FR	<u>Yds</u>
Sep 8	GB	W	_	_	_	RE	SER\	/E/NF	l –	_	_	-	_	_
Sep 15	at Sea	L	_	_	_	RE	SER\	/E/NF	l –	_	_	–	_	_
Sep 22	Ind	L	_	_	_	RE	SER\	/E/NF	l –	_	_	-	_	_
Sep 26	at StL	W	_	_	_	RE	SER\	/E/NF	l –	_	_	–	_	_
Oct 6	Hou	W	_	_	_	RE	SER\	/E/NF	l –	_	_	-	_	_
Oct 13	Arz	W	_	_	_	RE	SER\	/E/NF	l –	_	_	-	_	_
Oct 20	at Ten	W	_	_	_	RE	SER\	/E/NF	l –	_	_	–	_	_
Oct 27	at Jax	W	_	_	_	RE	SER\	/E/NF	l –	_	_	–	_	_
Nov 10	Car	L	_	_	_	IN	ACTI	VE	-	_	_	-	_	_
Nov 17	at NO													
Nov 25	at Was													
Dec 1	StL													
Dec 8	Sea													
Dec 15	at TB													
Dec 23	Atl													
Dec 29	at Arz													
TOTALS			0/0	0	0	0	0.0	0.0	0	0	0	0	0	0



DEREK CARRIER

46

TIGHT END

H: 6-4 W: 241

BORN 7.25.90 // EDGERTON, WI // EDGERTON HS, EDGERTON, WI BELOIT // 1ST YEAR // ACQUIRED FA IN '13

erek Carrier, an athletic tight end out of Beloit College in Wisconsin, made his NFL debut with the 49ers at New Orleans (11/17/13). The Edgerton, WI, native joins San Francisco after spending the entire 2012 regular season on the Philadelphia Eagles practice squad. At Beloit College, Carrier set school records for career receptions (189), yards (3,111) and receiving touchdowns (29) while playing wide receiver for the Buccaneers. He earned All-Midwest Conference honors twice and was named the Wisconsin Football Coaches Association Private College Player of the Year as a senior.

// 2013 HIGHLIGHTS

• Made his NFL debut at NO (11/17).

// GOLDMINE

 Spent a summer, while still at Beloit College, interning with the Chicago Bulls' strength and conditioning department, with aspirations of one day working in physical therapy.

CARRIER'S GAME-BY-GAME											
2013											
<u>Date</u>	Орр	W/L	P/S	Rec	Yds	Avg	Lg	TD			
Sep 8	GB	W	-		ACTICE SQU		_	_			
Sep 15	at Sea	L	_	PRA	ACTICE SQU	IAD –	_	_			
Sep 22	Ind	L	_	PRA	ACTICE SQU	AD –	_	_			
Sep 26	at StL	W	_	PRA	ACTICE SQU	AD –	_	_			
Oct 6	Hou	W	_	PRA	ACTICE SQU	AD –	_	_			
Oct 13	Arz	W	_	PRA	ACTICE SQU	AD –	_	_			
Oct 20	at Ten	W	_	PRA	ACTICE SQU	AD –	_	_			
Oct 27	at Jax	W	_	PRA	ACTICE SQU	AD –	_	_			
Nov 10	Car	L	_	PRA	ACTICE SQU	AD –	_	_			
Nov 17	at NO	L	1/0	0	0	_	_	0			
Nov 25	at Was										
Dec 1	StL										
Dec 8	Sea										
Dec 15	at TB										
Dec 23	Atl										
Dec 29	at Arz										
Totals			1/0	0	0	-	_	0			

CARRIER'S CAREER STATISTICS																
	RECEIVING									RUSHING						
YEAR	TEAM	<u>GP</u>	<u>GS</u>	NO NO	<u>YDS</u>	<u>AVG</u>	<u>LG</u>	<u>TD</u>	<u>ATT</u>	<u>YDS</u>	<u>AVG</u>	<u>LG</u>	<u>TD</u>			
2012	PHI	-	-	-	PRAC	TICE SQUAD	-	_	-	-	-	-	_			
2013	SF	1	0	0	0	_	_	0	0	0	_	_	0			
TOTALS		1	0	0	0	_	_	0	0	0	_	_	0			

Milestones:

NFL Debut: at NO (11/17/13)

// TRANSACTIONS

Originally signed as an undrafted free agent by Oak. on 5/11/12... Released by Oak. on 8/31/12... Signed to Phi. practice squad on 9/11/12... Signed with Phi. on 12/31/12... Released by Phi. on 8/25/13... Signed to SF practice squad on 9/3/13... Promoted to SF active roster on 11/16/13.

// 2012 (PHILADELPHIA)

• Signed to the Phi. practice squad on 9/11, where he spent the entire regular season with the Eagles.

// COLLEGE

Played in 39 games for the Buccaneers, earning All-Midwest Conference honors twice and was named the Wisconsin Football Coaches Association Private College Player of the Year as a WR following his senior season. In 39 career games, he set school records with 189 recepts. for 3,111 yds. and 29 TDs. He also added 7 carries for 42 yds. and 2 TDs. As senior, played in 10 games and notched 75 recepts. for 1,250 yds. and 12 TDs. He added 6 carries for 39 yds. and 2 TDs. As a junior, he played in 10 games and tallied 64 recepts. for 1,044 yds. and 12 TDs, which broke the single-season school rec. TD record. In 2009, he played in 10 games and totaled 34 recepts. for 600 yds. and 4 TDs. As a freshman, he played in 9 games and recorded 16 recepts. for 217 yds. and 1 TD.

// PERSONAL

- Attended Edgerton (Edgerton, WI) HS, where he was a two year starter in football.
- Played two years of basketball at Beloit College, starting in 21 games and averaged 8.3 points per game.
- Named to the Beloit College dean's list six straight semesters.
- Majored in health and society.



BRANDON CARSWELL

WIDE RECEIVER

H: 6-1 W: 201

BORN 5.22.89 // MILPITAS, CA // MILPITAS HS, MILPITAS, CA SOUTHERN CALIFORNIA // 1ST YEAR // ACQUIRED FA IN '13

Born and raised in nearby Milpitas, CA, Brandon Carswell has already made his fair share of big time plays in the Bay Area, having starred at Milpitas High School. He originally entered the NFL in 2012 as an undrafted free agent with the Oakland Raiders, and spent a brief time on the Raiders practice squad that year. Carswell suffered a knee injury during the 2013 offseason and is currently on the 49ers Injured Reserve List.

// 2013 HIGHLIGHTS

• Placed on the Injured Reserve List on 6/19.

// GOLDMINE

 He grew up on the Tongan island of Vavau and played rugby as a youth.

// TRANSACTIONS

Originally signed as an undrafted free agent by Oak. on 5/11/12... Released by Oak. on 8/31/12...Signed to Oak. practice squad on 9/1/12...Released from the Oak. practice squad on 9/12/12... Signed a two-year contract with SF on 6/12/13.

// 2012

• Spent some time at the beginning of the 2012 regular season on the Raiders practice squad.

// COLLEGE

Carswell attended the University of Southern California, where he appeared in 45 games, notching 40 receptions for 386 yards and two touchdowns. As a senior, played in 12 games and recorded 18 recepts. for 153 yds. and 1 TD. In 2010, Carswell appeared in 13 contests and registered 16 recepts. for 205 yds. and 1 TD. As a sophomore, he appeared in 9 games and hauled in 5 catches for 21 yds. Carswell played in 11 games as a freshman and notched 1 recept. for 7 yds. He also returned 5 punts for 31 yds. and recorded 1 tackle.

// PERSONAL

- Attended Milpitas (Milpitas, CA) HS, where he earned San Francisco Chronicle All-Metro First-Team and San Jose Mercury News All-Area MVP honors, as a senior.
- As a senior, he threw for 1,406 yds. and 15 TDs, and ran for 1,503 yds. with 19 TDs as a quarterback, as well as hauling-in 13 recepts. for 364 yds. On defense he recorded 11 INTs as a CB.
- Born Brandon Carswell (5/22/89) in Milpitas, CA.



GARRETT CELEK

88

TIGHT END

H: 6-5 W: 252

BORN 5.29.88 // CINCINNATI, OH // LA SALLE HS, CINCINNATI, OH MICHIGAN STATE // 2ND YEAR // ACQUIRED FA IN '12

arrett Celek was the only undrafted free agent to make the 49ers 2012 opening day roster. He went on to play in 13 games during the regular season and all three postseason contests as a reserve TE. Celek appeared in 38 games (12 starts) at Michigan State and recorded 14 recepts. for 135 yds. and 3 TDs in his collegiate career. The brother of Philadelphia Eagles TE Brent Celek, he became just the fifth undrafted free agent to make the 49ers opening day roster since 2005.

// GOLDMINE

- Football runs in the bloodlines of the Celek family. Garrett's older brother, Brent, plays tight end for the Philadelphia Eagles. Growing up, the brothers were constantly involved in athletics. "My dad was always pushing us just to be into sports. It didn't matter if it was soccer, baseball, football or basketball. As long as we were doing something and we were having fun with it, he was the happiest guy in the world," Celek said. Garrett didn't begin playing football until high school, but Brent's success became a driving motivation for him. "He got a scholarship to Cincinnati my freshman year in high school," Garrett said. "Right then I had my goals set. I needed to make it to college, and once I got to college, my brother got drafted in the NFL. There's my next goal. I've got to make it to the NFL, I've got to do what my brother did. Honestly, I've been trying to follow in his footsteps and because of him I'm here today. I wouldn't be who I am without him."
- The Celek family has a lake house in Northern Michigan where everyone gathers on vacation, cooks out and goes jet skiing. Closer to the Bay Area, Garrett recently became a dog owner with a Chesapeake Bay retriever that occupies most of his current free time. "I love playing with her and teaching her tricks."

Garrett has a strong passion for the packaging industry, which he
majored in at Michigan State and plans to go into after his football
career. The growing industry looks to cut shipping costs on products and is commonplace in the food and medical fields. "There's
so many different areas you can get into, it's crazy. I enjoy the science behind it. It was a great major for me to choose and the possibilities are endless."

		CEL	_EK'	5 GAM	IF-RA-	GAME		
2013								
Date	Орр	W/L	P/S	Rec	Yds	Avg	Lg	TD
Sep 8	GB	W	1/0	0	0	_	_	0
Sep 15	at Sea	L	1/1	0	0	-	_	0
Sep 22	Ind	L	1/0	1	30	30.0	30	0
Sep 26	at StL	W	1/0	0	0	_	_	0
Oct 6	Hou	W	1/0	0	0	-	_	0
Oct 13	Arz	W	1/0	0	0	-	_	0
Oct 20	at Ten	W	1/0	0	0	_	_	0
Oct 27	at Jax	W	1/0	0	0	-	_	0
Nov 10	Car	L	1/0	0	0	_	_	0
Nov 17	at NO	L	_	INAC	TIVE (Hams	string)	_	_
Nov 25	at Was							
Dec 1	StL							
Dec 8	Sea							
Dec 15	at TB							
Dec 23	Atl							
Dec 29	at Arz							
Totals			9/1	1	30	30.0	30	0

	CELEK'S CAREER STATISTICS												
					F	ECEIVING				R	JSHING		
YEAR	TEAM	<u>GP</u>	<u>GS</u>	NO NO	YDS	AVG	<u>LG</u>	<u>TD</u>	ATT	YDS	<u>AVG</u>	<u>LG</u>	TD
2012	SF	13	0	4	51	12.8	35	0	0	0	-	_	0
2013	SF	9	1	1	30	30.0	30	0	0	0	_	_	0
TOTALS		22	1	5	81	16.2	35	0	0	0	-	-	0
PLAYOFFS	8												
					F	RECEIVING				R	USHING		
YEAR	TEAM	<u>GP</u>	<u>GS</u>	NO NO	YDS	<u>AVG</u>	<u>LG</u>	<u>TD</u>	ATT	YDS	<u>AVG</u>	<u>LG</u>	<u>TD</u>
2012	SF	3	0	0	0	_	_	0	0	0	-	_	0
TOTALS		3	0	0	0	_	_	0	0	0	_	_	0

Milestones:

NFL Debut: at NYJ (9/30/12); First Start: at Sea. (9/15/13); First Reception: vs. Buf. (10/7/12 - 4-yd. pass from QB Alex Smith)

CELEK'S CAREER HIGHS

Receptions: 2 at Sea. (12/23/12) **Long Reception:** 35 at Sea. (12/23/12) **Receiving Yards:** 41 at Sea. (12/23/12)



MICHAEL CRABTREE

15

WIDE RECEIVER

H: 6-1 W: 214

BORN 9.14.87 // DALLAS, TX // CARTER HS, DALLAS, TX TEXAS TECH // 5TH YEAR // ACQUIRED D-1 IN '09

As the 10th overall pick in the 2009 NFL Draft by San Francisco, Michael Crabtree has showcased his rare combination of size, hands and run-after-the-catch ability during his first four seasons with the 49ers. A reliable receiver, Crabtree has caught a pass in each of his 58 NFL games played, which includes recording at least three receptions in 49 of those contests. He excelled in 2012, as he led the team in receptions and receiving yards for the second straight season. Crabtree set career highs last year with 85 receptions for 1,105 yards and 9 touchdowns. He became the first 49ers wide receiver to record a 1,000 yard season since Terrell Owens in 2003. Widely considered one of the most prolific receivers in college football history, Crabtree earned the coveted Biletnikoff Award - given to the nation's best receiver - in each of his two seasons played at Texas Tech.

// CAREER HIGHLIGHTS

- Became the first 49ers player since WR Terrell Owens in 2003 to post a 1,000-yd. receiving season, tallying a career year in 2012 with 85 recepts. for 1,105 yds. and 9 TDs.
- Registered 2, 100-yd. receving games in the 2012 postseason with 3 TD recepts.

// 2013 HIGHLIGHTS

• Placed on the Reserve/PUP List on 8/27.

// GOLDMINE

• In 2012, Crabtree teamed with the video game "The Hip-Hop Dance Experience," to create a new touchdown dance, the Crab Shake. Each time Crabtree performed the routine in a game, the gaming company donated \$1,000 to Crabtree's favorite charity, the Boys & Girls Club. With help from Bay Area musician Too Short, he worked with a choreographer to perfect his dance moves. "Gotta show the Bay Area some love. I'm from Texas and the Crab Shake is straight from the south side, but the music, that's the Bay right there," Crabtree said. "The south side mixed with the Bay Area, to me, that's the best of both worlds." He also competed with Broncos LB Von Miller and Eagles RB LeSean McCoy to win fan votes on Twitter for the best dance moves.

With every Crab Shake touchdown dance, he chose to donate \$1,000 to the Boys & Girls Club because the organization meant so much to him from his own personal experiences. Growing up, Michael found refuge at his local Boys & Girls Club in Dallas. "This is real, because every day when I was growing up, I was at the Boys & Girls Club just playing everything," he said. "We played pool and ping pong. We were running and racing, playing football and basketball and boxing. I just grew up there, and they were even there for me when I needed tutoring, so I felt it was only right that I support them back. That's what's so great about this, I'm dancing and celebrating in the end zone, and I'm giving back at the same time. It really means a lot to me." In 2012, he rewarded the club with a career-high 9 touchdowns.

- A Jordan Brand athlete, Michael has big plans for unveiling some cleats during the 2012 season. Michael knows fashion and really gives his input on the details of the shoe design, "I tell them what material and color I want and where. I may tell them that I want this leather, this part suede and this part mesh." He hopes to set his own trends, "If everybody is doing it, then I'm not going to wear it."
 - Michael received a basketball scholarship as well as football coming out of high school, so it's understandable how humbling it is to wear the Jordan brand. "It's the best of both worlds right now. Jordan is real big on who represents him with his brand. He looks for sharp guys with good character."
- A nationally-ranked basketball player at Carter HS in Dallas, TX, Michael was rated among the top 50 prospects in Texas and received several scholarship offers from major colleges. As a senior, he averaged 20.8 points, 6.7 rebounds and 3.1 assists per game. Michael limited his college options to those that would allow him to play both basketball and football. He chose Texas Tech because both Bob Knight and Mike Leach recruited him.
- Michael has so many pairs of shoes he can't put a number on it. Shoes take up his parents' garages, his house in Dallas, and any other place he can store them. Some may say that's excessive, but they may not know the real reason behind his shoe collection. "Growing up I didn't have many shoes. I used to love shoes and cherish the ones that I had. I'd clean them up every day and polish them." Crabtree has big plans for a shoe rack at his home in the Bay Area so he can put them all on display. The shoes are not in boxes though, "I want to see them, my closet is going to look like Niketown."
- Michael's desire to play football can be traced to video games when he was young. "Growing up, all I did was play video games. I was a big Madden fan, and even before that, I was a big Tecmo Bowl guy," Crabtree said. "Tecmo Bowl, that was the game. It was so simple, but at the same time, I think that's what made it so much fun. There weren't even any flags, you could run all around the field with Bo Jackson. I love that game." Even now, he'll have fans come up to him to talk not just his play on the football field, but Crabtree's digital character in the video game and in fantasy football. He said he'd like to have the Crab Shake dance be used in the upcoming Madden game and laughed about being rated higher in the game. "They need to give me some more speed in there. I check the ratings, and I couldn't believe my score. My speed is a little suspect in that game, but I'm going to keep my cool [laughing]," he said, jokingly.

2013 Media Guide

				C	RABTRE	E'S CAR	EER S	TATISTIC	S				
					R	ECEIVING				R	USHING		
YEAR	TEAM	<u>GP</u>	<u>GS</u>	<u>NO</u>	YDS	<u>AVG</u>	<u>LG</u>	<u>TD</u>	ATT	YDS	<u>AVG</u>	<u>LG</u>	<u>TD</u>
2009	SF	11	11	48	625	13.0	50	2	0	0	-	-	0
2010	SF	16	15	55	741	13.5	60t	6	0	0	_	_	0
2011	SF	15	14	72	874	12.1	52t	4	1	6	6.0	6	0
2012	SF	16	16	85	1,105	13.0	49t	9	1	8	8.0	8	0
2013	SF	-	-	PLA	CED ON RESE	RVE/PUP LIS	T ON 8/27	' –	_	_	-	-	_
TOTALS		58	56	260	3,345	12.9	60t	21	2	14	7.0	8	0
PLAYOFF	S												
					R	ECEIVING				R	USHING		
YEAR	TEAM	<u>GP</u>	<u>GS</u>	NO	YDS	AVG	<u>LG</u>	<u>TD</u>	ATT	YDS	AVG	<u>LG</u>	TD
2011	SF	2	2	5	28	5.6	9	1	0	0	_	_	0
2012	SF	3	3	20	285	14.3	33	3	0	0	_	_	0
TOTALS		5	5	25	313	12.5	33	4	0	0	_	_	0

Additional Statistics:

Fumble - Lost: Regular Season 1-1: 1-1 in 2009; Postseason 1-1: 1-1 in 2012

Milestones:

NFL Debut: at Hou. (10/25/09); First Start: at Hou. (10/25/09); First Reception: at Hou. (10/25/09 – 4–yd. pass from QB Shaun Hill); First TD Reception: at GB (11/22/09 – 38–yd. pass from QB Alex Smith); 100–yd. Games: 7, Last vs. Arz. (12/30/12 – 172 yds.); Reached 1,000 rec. yds: vs. Den. (10/31/10 – 28–yd. TD pass from QB Troy Smith); Reached 2,000 rec. yds: at Arz. (12/11/11 – 15–yd. pass from QB Alex Smith); Reached 3,000 rec. yds: vs. Mia. (12/9/12 – 3–yd. pass from QB Colin Kaepernick)

CRABTREE'S CAREER HIGHS

Receptions: Regular Season – 9 (3 times) Last vs. Mia (12/9/12);

Postseason – 9 vs. GB (1/12/13)

Receiving Yards: Regular Season - 172 vs. Arz. (12/30/12); Postseason -

119 vs. GB (1/12/13)

Rushes: 1 (2 times) Last at Arz. (10/29/12)

Long Rush: 8 at Arz. (10/29/12)

Long Reception: Regular Season -60t at StL (12/26/10); Postseason -33 at Atl (1/20/13)

TD Receptions: Regular Season – 2 (4 times) Last vs. Arz. (12/30/12);

Postseason - 2 vs. GB (1/12/13)



CHRIS CULLIVER

29

CORNERBACK

H: 6-0 W: 199

BORN 8.17.88 // PHILADELPHIA, PA // GARNER MAGNET HS, GARNER, NC SOUTH CAROLINA // 3RD YEAR // ACQUIRED D-3 IN '11

hris Culliver saw action in all 32 regular season games and 5 postseason games over the course of his first two seasons in the NFL. He started six games in 2012 and recorded a careerhigh 56 tackles and 2 INTs. After beginning his collegiate career at safety, Culliver made the transition to cornerback as a senior.

// 2013 HIGHLIGHTS

• Placed on Injured Reserve on 8/27.

	CULLIVER'S CAREER STATISTICS															
					TACKLES					ll.	NTERCEP'	TIONS		F	UMBLES	,
YEAR	TEAM	<u>GP</u>	GS	TOT	SOL	<u>AST</u>	SACKS	YDS	INT	YDS	<u>LG</u>	TD	PD	FF	FR	YDS
2011	SF	16	0	36	31	5	0.0	0.0	1	23	23	0	7	0	0	0
2012	SF	16	6	56	43	13	0.0	0.0	2	4	4	0	14	0	1	0
2013	SF	-	-	_	PLA	CED ON I	NJURED RES	ERVE ON 8/	27 –	-	-	-	-	-	-	_
TOTALS		32	6	92	74	18	0.0	0.0	3	27	23	0	21	0	1	0

PLAYOFFS

TACKLES									INTERCEPTIONS FUI							
YEAR	TEAM	<u>GP</u>	<u>GS</u>	<u>TOT</u>	<u>SOL</u>	<u>AST</u>	SACKS	<u>YDS</u>	<u>INT</u>	YDS	<u>LG</u>	<u>TD</u>	<u>PD</u>	FF	<u>FR</u>	YDS
2011	SF	2	0	10	8	2	0.0	0.0	0	0	-	0	1	0	0	0
2012	SF	3	2	12	10	2	0.0	0.0	1	6	6	0	3	0	0	0
TOTALS		5	2	22	18	4	0.0	0.0	1	6	6	0	4	0	0	0

Additional Statistics:

Special Teams Tackles: Regular Season - 11: 2011 (4): 2012 (7); Postseason - 1: 2011 (1)

Milestones:

NFL Debut: vs. Sea. (9/11/11); First Start: at GB (9/9/12); First INT: vs. TB (10/9/11 – QB Josh Freeman); First FR: at NE (12/16/12 – RB Shane Vereen)

CULLIVER'S CAREER HIGHS

Total Tackles: Regular Season – 8 (2 times) Last at NE (12/16/12);

Postseason - 6 vs. NYG (1/22/12)

Solo: Regular Season – 7 at NE (12/16/12); Postseason – 5 vs. NYG

(1/22/12)

Assists: 2 (3 times) Last at StL (12/2/12); Postseason – 1 (2 times) Last vs.

GB (1/12/13)

Passes Defensed: Regular Season -4 at Arz. (10/29/12); Postseason -2 vs. Bal. (2/3/13)

Fumble Recoveries: 1 at NE (12/16/12)

Interceptions: Regular Season – 1 (2 times) Last vs. Buf. (10/7/12);

Postseason – 1 at Atl. (1/20/13)



CRAIG DAHL

43

SAFETY

H: 6-1 W: 212

BORN 6.17.85 // MADISON LAKE, MN // MANKATO EAST HS, MANKATO, MN NORTH DAKOTA STATE // 7TH YEAR // ACQUIRED FA IN '13

he 49ers signed six-year NFL veteran Craig Dahl as a free agent in 2013, after he started all 16 games for the NFC West rival St. Louis Rams the year before. Since signing with the New York Giants as an undrafted free agent from North Dakota State, he has played in 80 games (42 starts) over the last seven seasons. Dahl has registered 344 tackles, 2.0 sacks, 4 INTs, 3 FFs, 3 FRs and 1 blocked punt in his career.

// 2013 HIGHLIGHTS

 Registered his first-career blocked punt, at Sea. (9/15), on Seahawks P Jon Ryan, marking the first blocked punt by the 49ers since former LB Larry Grant blocked P Robert Malone's punt at NYJ (9/30/12).

// GOLDMINE

- Growing up in Minnesota where there are lakes everywhere, Dahl grew fond of water sports. In the summer time he enjoyed fishing, boating and water skiing. Now out in sunny and mild California, Dahl has taken up golf as a new hobby.
- Dahl's interest in mechanical engineering must have been peaked by working at his father, Terry's, home automation business growing up. A mechanical engineering major, Dahl was lucky enough to land an internship with an inventor in college. "We worked on about 12 projects of his. Inventions, ideas and new designs," said Dahl. "We did some studies in geothermal heating and cooling, which really interested me."
- He is a part owner of a commercial real estate company named 43 LLC. They handle real estate mostly in Minnesota, but have branched out into Texas as well.

	DAHL'S GAME-BY-GAME													
2013														
Date	Орр	W/L	P/S	Tot	Sol	Ast	Sk	Yds	Int	Yds	PD	FF	FR	Yds
Sep 8	GB	W	1/0	0	0	0	0.0	0.0	0	0	0	0	0	0
Sep 15	at Sea	L	1/0	4	1	3	0.0	0.0	0	0	0	0	0	0
Sep 22	Ind	L	1/0	0	0	0	0.0	0.0	0	0	0	0	0	0
Sep 26	at StL	W	1/0	0	0	0	0.0	0.0	0	0	0	0	0	0
Oct 6	Hou	W	1/0	0	0	0	0.0	0.0	0	0	0	0	0	0
Oct 13	Arz	W	1/0	0	0	0	0.0	0.0	0	0	0	0	0	0
Oct 20	at Ten	W	1/0	0	0	0	0.0	0.0	0	0	0	0	0	0
Oct 27	at Jax	W	1/0	2	0	2	0.0	0.0	0	0	0	0	0	0
Nov 10	Car	L	1/0	3	2	1	0.0	0.0	0	0	0	0	0	0
Nov 17	at NO	L	1/0	0	0	0	0.0	0.0	0	0	0	0	0	0
Nov 25	at Was													
Dec 1	StL													
Dec 8	Sea													
Dec 15	at TB													
Dec 23	Atl													
Dec 29	at Arz													
TOTALS			10/0	9	3	6	0.0	0.0	0	0	0	0	0	0

Special Teams Tackles: 5 **Blocked Punts:** 1

DAHL'S CAREER STATISTICS TACKLES INTERCEPTIONS FUMBLES YEAR TEAM GP GS TOT SOL **AST SACKS YDS** INT **YDS** LG TD PD FF FR **YDS** NYG 0.0 0.0 NYG INJURED RESERVE (Knee) _ STL 1.0 8.0 STL 10.0 1.0 STL 0.0 0.0 -3 STL 0.0 0.0 SF 0.0 0.0 **TOTALS** 2.0 18.0

Additional Statistics:

Special Teams Tackles – 54: 2007 (5), 2009 (11), 2010 (13), 2011 (10), 2012 (10); 2013 (5) **Blocked Punts – 1:** 2013 (1)

Milestones:

NFL Debut: vs. GB (9/16/07); First Start: at Phi. (12/9/07); First INT: at Arz. (12/5/10 – QB Derek Anderson); First FF: vs. Car. (10/31/10 – WR Steve Smith); First FR: at Jax. (10/18/09 – RB Maurice Jones–Drew); First Sack: vs. Min (10/11/09 – QB Brett Favre); First Blocked Punt: at Sea. (9/15/13 – by P Jon Ryan)

DAHL'S CAREER HIGHS

Total Tackles: 12 at SF (12/4/11) **Solo:** 7 (3 times) Last vs. NE (10/28/12)

Assists: 7 vs. GB (9/27/09)

Passes Defensed: 2 (2 times) Last vs. SF (12/26/10)

Interceptions: 1 (4 times) Last at Arz. (11/25/12) Long Interception Return: 38 at Arz. (11/25/12) Fumble Recoveries: 1 (3 times) Last vs. Arz. (9/12/10) Forced Fumbles: 1 (3 times) Last at SF (12/4/11)



ANTHONY DAVIS

76

TACKLE

H: 6-5 W: 323

BORN 10.11.89 // PISCATAWAY, NJ // PISCATAWAY HS, PISCATAWAY, NJ RUTGERS // 4TH YEAR // ACQUIRED D-1A IN '10

Armed with tremendous size, strength, and athleticism, Anthony Davis made an immediate impact at right tackle as a rookie after being selected with the 11th overall pick in the 2010 NFL Draft. Last season, Davis was recognized by his fellow offensive linemates as they selected him the 2012 recipient of the Bobb McKittrick Award, given annually to the 49ers offensive lineman who best exemplifies the dedication, excellence and commitment of its namesake. Davis, along with fellow offensive lineman G Mike Iupati, are two of only four members of the 2010 NFL Draft class to start every game from 2010-12 (Jax. DT Tyson Alualu & Sea. S Earl Thomas). They became just the third set of rookies to start every game on the offensive line since the 16-game schedule was instituted in 1978.

// 2013 HIGHLIGHTS

- Was part of an offensive line that helped amass the 2nd most total net yds. on opening day in 49ers franchise history with 494 yds. (404 passing yds. and 90 rushing yds.) vs. GB (9/8).
- Helped pave the way for 219 yds. rushing at StL (9/26). It marked the first time the 49ers had three different RBs score a rushing TD in the same game since 12/2/01 vs. Buf. (Garrison Hearst, Fred Beasley and Paul Smith).
- The offensive line did not allow a sack on 17 total atts. by QB Colin Kaepernick and QB Colt McCoy at Jax. (10/27). The last time the 49ers did not allow a sack was 11/25/12 at NO. The 49ers also rushed for 221 yds. and 4 TDs on 38 carries at Jax., the most rushing yds. in a game by the team this season. The 4 rushing TDs are tied for the most by any team in a game in the NFL this season [Ten. at StL (11/3); Was. vs. SD (11/3)].

// GOLDMINE

- In 2012, Anthony won the 49ers Bobb McKittrick Award, given annually to the 49ers offensive lineman who best represents the courage, intensity and sacrifice displayed by the longtime offensive line coach. It is voted on by the offensive line. At age 23, Davis became the youngest player in franchise history to win the award.
- Anthony saw first hand the struggles of life while growing up, but that never discouraged him, or the person he leaned on most, his mom. "My mom made it happen, she never played the victim. She always taught me you've got to do what you've got to do."
- Anthony got his first tattoo when he was 15 and has added many more to his arms. "The eye on my hand means wisdom and protection." His favorite tattoo is on the inside of his left forearm, "Wealth is of the heart and the mind, not the wallet." The other ink on his arms range from the Rutgers Scarlet Knight, a dream catcher and a clown in a straight jacket, "I haven't named him yet."

DAVIS' CAREER STATISTICS

GAMES/STARTS – 58/58; 2010 (16/16); 2011 (16/16); 2012 (16/16); 2013 (10/10) **POSTSEASON GAMES/STARTS – 5/5;** 2011 (2/2); 2012 (3/3)

Milestones:

NFL Debut: vs. Sea. (9/12/10); First Start: at Sea. (9/12/10)



VERNON DAVIS

85

TIGHT END

H: 6-3 W: 250

BORN 1.31.84 // WASHINGTON D.C. // DUNBAR HS, WASHINGTON, D.C. MARYLAND // 8TH YEAR // ACQUIRED D-1A IN '06

ernon Davis has solidified himself as the most versatile and explosive tight end in the game. Selected by the 49ers with the 6th overall pick in the 2006 NFL Draft, Davis' star has shined when the lights have been the brightest. After registering 10 catches for 292 yds. and 4 TDs during the 2011 playoffs, becoming just the fifth player in the Super Bowl era to register at least 2 receiving touchdowns in consecutive postseason games in the same season, he raised the ante the following year. Davis followed up his first trip to the playoffs with 254 receiving yards in the 2012 postseason, joining Cardinals WR Larry Fitzgerald as the only two players in NFL history to register 4, 100-yard receiving games in their first five playoff contests. Davis led the team in both receiving yards and touchdowns in 2009 and 2010, and was rewarded with a five-year contract extension on September 11, 2010. Davis is just as active off the field as he is on it, pursuing everything from curling and painting to humanitarian trips overseas.

// CAREER HIGHLIGHTS

- Ranks 1st in franchise history among TEs in TDs (48) and ranks 2nd in both recepts. (379) and rec. yds. (4,904), trailing TE Brent Jones in both categories. His 48 rec. TDs are t-5th most in 49ers history along with Dwight Clark. His 379 recepts. are 7th most in 49ers history, and his 4,904 rec. yds. ranks 8th in franchise history.
- Has 9, 100-yd. rec. games, which ranks 1st in franchise history among TEs (TE Monty Stickles ranks second with 6).
- Has tallied 546 career postseason rec. yds., ranking 6th most in NFL postseason history among TEs.
- Compiled 10, career 25+ yd. recepts. in 5 career postseason games, which ranks 2nd in 49ers postseason history, trailing WR Jerry Rice (14 recepts. in 23 games).
- Since 2009, Davis ranks 2nd in the NFL in rec. TDs (39), among all TEs, and ranks 3rd among all positions.
- Set single-season career highs with 78 recepts., 965 rec. yds.

MOST RECEIVING TDs	IN THE
NFL BY A TE SINCE	2009
<u>Player</u>	<u>TDs</u>
1. Rob Gronkowski, NE	40
2. Vernon Davis, SF	39
3t. Jimmy Graham, NO	35
Antonio Gates SD	35
4. Tony Gonzalez, Atl.	31

and 13 TD recepts., in 2009. He was one of only two TEs to lead their team in all three categories (Kellen Winlsow, TB). His rec. yds. and TD totals were both single-season records among 49ers TEs all-time.

In 2009, his 13 TD recepts. tied the then-NFL record for most in a season by a TE (Antonio Gates - 13 TDs in 2004). Davis' TD recepts. tied for the most in the NFL with Patriots WR Randy Moss and Cardinals WR Larry Fitzgerald, making him the sec-

	MOST TDs IN A SEASON TIGHT END IN NFL HIS	
	<u>Player</u>	<u>TDs</u>
1.	Rob Gronkowski, 2011	17
2t.	Vernon Davis, 2009	13
	Antonio Gates, 2004	13
4t.	Todd Christensen, 1983	12
	Mike Ditka, 1961	12
	Jerry Smith, 1967	12
	Wesley Walls, 1999	12

ond TE (TE Rob Gronkowski - 17) in the Super Bowl era to lead the league (or tie for the lead) in TD recepts.

- Registered his 4th career 100-yd. game in the postseason vs. Bal. (2/3/13) in Super Bowl XLVII. He now ranks t-1st in NFL postseason history for the most 100-yd. receiving games by a tight end, [TE Keith Jackson (40).
- Davis recorded 8 recepts. for a career-high 180 yds. and 2 TDs vs. Arz. (10/13/13). It marked his 6th career multi-TD game, and 2nd of the season. He became the first TE in franchise history to record a TD recept. of 60-yds.-or-more in consecutive weeks with his 61-yd. TD recept. vs. Arz. (10/13) [64-yd. TD recept. vs. Hou (10/6)], and the first in the NFL since 1969. Davis registered 7 recepts. for 171 yds. and 2 TDs in the first half, marking the 3rd time in his career he had 100-yds.-or-more in a half.

		DA	VIS'	GAME	E-BY-G	AME		
2013 Date	Орр	W/L	P/S	Rec	Yds	Avg	Lg	TD
Sep 8	GB	W	1/1	6	98	16.3	37	2
Sep 15	at Sea	L	1/1	3	20	6.7	8	0
Sep 22	Ind	L	_	INAC	TIVE (Hams	string)	_	_
Sep 26	at StL	W	1/1	2	18	9.0	12	1
Oct 6	Hou	W	1/1	3	88	29.3	64t	1
Oct 13	Arz	W	1/1	8	180	22.5	61t	2
Oct 20	at Ten	W	1/1	4	62	15.5	24	0
Oct 27	at Jax	W	1/1	3	52	17.3	31	1
Nov 10	Car	L	1/1	1	2	2.0	2	0
Nov 17	at NO	L	1/1	4	33	8.3	17t	1
Nov 25	at Was							
Dec 1	StL							
Dec 8	Sea							
Dec 15	at TB							
Dec 23	Atl							
Dec 29	at Arz							
Totals			9/9	34	553	16.3	64t	8

// 2013 HIGHLIGHTS

- Registered his 5th career multi-TD game, as he hauled in 6 recepts. for 98 yds. and 2 TDs vs. GB (9/8).
- Davis' 6 TD recepts. vs. GB are the most by a tight end in NFL history, according to STATs, Inc.
- Davis hauled in a 12-yd. pass from QB Colin Kaepernick in the 3rd qtr. at StL (9/26), giving him 3 rec. TDs in 3 games played this season.
- Hauled in a 64-yd. TD pass from QB Colin Kaepernick vs. Hou. (10/6), marking the third-longest TD recept. in his career [73t at StL (1/3/10); 66t at GB (12/5/10)].
- Davis recorded 8 recepts. for a career-high 180 yds. and 2 TDs vs. Arz. (10/13). This marked his 6th career multi-TD game, and 2nd of the season. His first score came on a 61-yd. TD strike and the second on a 35-yd. pitch and catch, both from QB Colin Kaepernick.
- Became the first TE in franchise history to record a TD recept. of 60-yds.-or-more in consecutive weeks with his 61-yd. TD recept. vs. Arz. (10/13) [64-yd. TD recept. vs. Hou (10/6)]. The last NFL TE to record 60-yd. TD recepts. in consecutive games was Cin. TE Bob Trumpy [78-yd. TD vs. SD (9/21/69); 80-yd. TD vs. KC (9/28/69); 62-yd. TD at SD (10/4/69)].
- Registered 7 recepts. for 171 yds. and 2 TDs in the first half vs. Arz. (10/13). This marks the 3rd time in his career he had 100-yds.-or-more in a half [104 yds. in 2nd half at GB (11/22/09); 101 yds. in 2nd half vs. Phi. (10/10/10). His 171 rec. yds. in the first half are the 3rd most by any player in a half this season. The last TE to have at least 171 rec. yds. in a half was Broncos TE Shannon Sharpe [172 rec. yds. in 2nd half at KC (10/20/02)].
- Notched his 8th TD of the season on a 17-yd. pass from QB Colin Kaepernick at NO (11/17). With 1 rec. TD against the Saints, Davis now has 48 career TD recepts. and is tied with WR Dwight Clark for the 5th most rec. TDs in franchise history. He finished the game with 4 recepts. for 33 yds. and 1 TD, moving past WR Freddie Solomon (4,873) into 8th place in franchise history with 4,904 career rec. yds.

// GOLDMINE

- Davis opened his own Jamba Juice location in Santa Clara, CA, on March 1 of this year. "Not only are you helping people with a job opportunity, you are helping them to stay healthy and live an active and healthy lifestyle," Davis said about his new business.
- On December 10, 2012, Davis celebrated the grand opening of his new art gallery, Gallery 85, which is located in San Jose's upscale Santana Row and features pieces by Davis himself.
 - Vernon has always had an affinity for art and is an avid admirer of Michelangelo and the Renaissance period. In 2010 and 2011, he got the opportunity to give back to his passion for art. Director of Cultural Affairs for the San Francisco Arts Commission Luis R. Cancel, in conjunction with the Young at Art Festival, a project of the San Francisco Unified School District and the Fine Arts Museum of San Francisco, announced the launch of "Art Impact." Vernon was the inaugural speaker for Art Impact, and the San Francisco Unified School District created a scholarship in Vernon's name, called the Vernon Davis Visual Arts Scholarship, which will provide tuition support to a San Francisco youth interested in pursuing a career in the visual arts. In May of 2011, he handed out his first scholarship to San Francisco high school student, Sheryl Quock, a promising fashion designer.

- After a breakout season in 2009, Vernon was named the recipient of the Len Eshmont Award, the 49ers most prestigious annual honor. The Len Eshmont Award honors the player who best exemplifies the "inspirational and courageous play" of Len Eshmont and is voted on by the players.
- Vernon was named an honorary captain of the USA Curling Team at the 2010 Winter Olympics in Vancouver, BC, Canada. He attended the games and served as an ambassador for the team in order to help gain support for the sport.
- During the 2010 offseason, Vernon also traveled to Afghanistan
 with five fellow NFL players as part of the NFL-USO tour. They
 first stopped at Al Udeid Air Force Base, 40 miles outside of
 Doha, Qatar, then traveled on to Bagram Air Force Base in Afghanistan. The trip gave Vernon perspective and knowledge of
 the efforts being put forth by our military in the Middle East.
- Vernon is not one to sit back and relax during the offseason. In March of 2010, he joined his younger brother, Vontae, and six other NFL players on a humanitarian trip to Uganda and Rwanda. The crew spent 10 days distributing 22,000 hearing aids throughout the African regions as part of the Pros for Africa organization. "It was amazing. It was breathtaking because you look at these kids who can't hear anything and you plug these hearing aids in their ears and all of a sudden they're responding. You can't do anything but be thankful to be able to help them hear and respond. It brought a lot of emotion. I'm already an emotional guy."
- During the 2010 offseason, Vernon and Vontae hosted a football and mentoring clinic at Howard University in their native Washington, D.C. "It means a lot to me, because I know how important it is to go out and give back and share some of the lessons and just the gifts that you always wanted as a kid," Davis said. "Growing up in a low-income, poverty area in the inner city of Washington, D.C., I know what it's like. When I think of the kids, it touches me in ways you can't even imagine."
- When Vernon was a freshman in college he wanted to honor the person who raised him to be the person he is today, his grandmother, Adaline. He decided to get a tattoo on the inside of his left arm with her name. His grandmother's reaction wasn't a good one at first, but she understood why he did it because in Vernon's words, he could look onto the inside of his left arm just to think of her. "She's really influenced me and really pushed me, made me open my eyes and see that besides football, there are other things that I can get involved with if I don't make it." Adaline was the one who raised most of his siblings and gave Vernon direction in his life, teaching him to set goals and molding him into the person he is today.

2013 Media Guide

					DAVIS'	CAREE	R STAT	ISTICS					
					R	ECEIVING				R	USHING		
YEAR	TEAM	<u>GP</u>	<u>GS</u>	NO NO	<u>YDS</u>	<u>AVG</u>	<u>LG</u>	<u>TD</u>	ATT	YDS	<u>AVG</u>	<u>LG</u>	<u>TD</u>
2006	SF	10	8	20	265	13.3	52t	3	2	5	2.5	9	0
2007	SF	14	14	52	509	9.8	31	4	0	0	_	_	0
2008	SF	16	16	31	358	11.5	57	2	1	11	11.0	11	0
2009	SF	16	16	78	965	12.4	73t	13	0	0	_	_	0
2010	SF	16	16	56	914	16.3	66t	7	0	0	-	_	0
2011	SF	16	16	67	792	11.8	44	6	2	-5	-2.5	-2	0
2012	SF	16	16	41	548	13.4	53	5	0	0	-	_	0
2013	SF	9	9	34	553	16.3	64t	8	0	0	_	_	0
TOTALS		113	111	379	4,904	12.9	73t	48	5	11	2.2	11	0
PLAYOFF:	S												
					R	ECEIVING				R	USHING		
YEAR	TEAM	<u>GP</u>	<u>GS</u>	NO.	<u>YDS</u>	AVG	<u>LG</u>	<u>TD</u>	ATT	YDS	AVG	<u>LG</u>	<u>TD</u>
2011	SF	2	2	10	292	29.2	73t	4	0	0	-	_	0
2012	SF	3	3	12	254	21.2	44	1	0	0	_	_	0
TOTALS		5	5	22	546	24.8	73t	5	0	0	_	_	0

Additional Statistics:

Fumbles-Lost - 6-3: 1-1 in 2006, 1-1 in 2007, 2-1 in 2008, 3-1 in 2011

Milestones:

NFL Debut: at Arz. (9/10/06); First Start: at Arz. (9/10/06); First Reception: at Arz. (9/10/06 - 31 - yd. pass from QB Alex Smith); 100th Reception: at StL (12/21/08 - 17 - yd. pass from QB Shaun Hill); 250th Reception: at Cin. (9/25/11 - 39 - yd. pass from QB Alex Smith); 350th Reception: vs. GB (9/8/13 - 37 - yd. pass from QB Colin Kaepernick); First TD Reception: at Arz. (9/10/06 - 31 - yd. pass from QB Alex Smith); 25th Career TD Reception: vs. Oak. (10/17/10 - 17 - yd. pass from QB Alex Smith); 100-Yd. Games: 9, Last vs. Arz. (10/14/13 - 180 yds.); Multi-TD Games: 6, Last vs. Arz. (10/13/13 - 2 TDs); 100th Career Game: at StL (12/2/12); 100th Career Start: at NE (12/16/12)

DAVIS' CAREER HIGHS

Receptions: Regular Season - 10 vs. Ten. (11/8/09); Postseason - 7 vs. NO (1/14/12)

Receiving Yards: Regular Season - 180 vs. Arz. (10/13/13); Postseason - 180 vs. NO (1/14/12)

Long Reception: Regular Season -73t at StL (1/3/10); Postseason -73t vs. NYG (1/22/12)

TD Receptions: 3 at Hou. (10/25/09); Postseason -2 (2 times) Last vs. NYG (1/22/12)



PHIL DAWSON

9

KICKER

H: 5-11 W: 200

BORN 1.23.75 // WEST PALM BEACH, FL // LAKE HIGHLANDS HS, DALLAS, TX TEXAS // 15TH YEAR // ACQUIRED FA IN '13

oming off the first Pro Bowl selection of his career, Phil Dawson joins the 49ers after spending the previous 14 seasons with the Cleveland Browns. Dawson makes the move to San Francisco after establishing himself as one of the most accurate kickers in NFL history, ranking 9th all-time with a FG percentage of 83.9% (319 of 380) and 3rd in NFL history from 50+ yards, making 68.4% (26 of 38) of his kicks. While the windy elements of Candlestick Park can create difficult kicking conditions, Dawson has proven himself to be one of the most reliable kickers in extreme weather conditions in NFL

// CAREER HIGHLIGHTS

history.

- Has the highest all-time FG percentage, among kickers with 300+ FG atts., in NFL history at 83.9%.
- Ranks as the Browns' franchise leader in FG percentage with a mark of 84% (305-363).
- Is 1st on the Browns' all-time FGs made list with 305 kicks made.
- Ranks 2nd in Browns' franchise history with 1,265 career points (Lou Groza - 1,349).
- Dawson's total of 26 50+ yd. FGs ranks t-7th in NFL history, while his percentage from the 50+ yd. range of 68.4% (26 of 38) ranks 3rd.
- Holds the Browns' franchise single-season record with 30 FGs made in 2008.
- Is the only player in Browns' franchise history to account for 6 100-point seasons.
- In 2008, he became the first player in Browns' franchise history to convert a 50+ yd. FG in three consecutive games.
- In 2004, he established a Browns' franchise record with 27 consecutive FGs made [vs. SD (10/19/03) vs. NYJ (11/21/04)], only to one-up his own record in 2012 with 29 consecutive FGs made [vs. Bal. (12/4/11) at Oak. (12/2/12)].

// 2013 HIGHLIGHTS

- Nailed a 53-yd. FG on the opening drive of the game vs. Car. (11/10), his longest of the season. Dawson went 3-of-3 on FG atts., hitting from 53, 43 and 25 yds.
- Dawson made both FGAs at NO (11/17), including a 55-yd. FG that was his longest made FG of the season and 2nd longest of his career [56-yd. FG at Buf. (11/17/08)].

// GOLDMINE

- During the 2008 and 2011 seasons, Dawson teamed up with the Adoption Network to invite families who have recently adopted children to each Browns home game so they can form new memories as a family. "The reason behind all this is my wife was adopted so we have a pretty special place in our hearts for families trying to adopt," Dawson said.
 - Was active in the Cleveland community and founded the "Daw-son's 4 Adoption" season ticket program which provided tickets, apparel and food for the Adoption Network Cleveland organization.
- His wife, Shannon, is a professional singer, who performed as a backup singer for Wayne Newton in Las Vegas. She's currently recording a country/contemporary Christian mix album that's set to come out at the end of the summer.
- Dawson's two main hobbies now are actually his first two parttime jobs growing up. His first official job, in middle school, was driving the tractor that picks up the golf balls at the driving range. "For every tray of balls I would bring in and pour in the washer, I'd get \$3," said Dawson. "The busier the driving range, the more money I made." His other job was mowing lawns. He and a friend would mow about 30 lawns every week during the summers. "I love golf and I love yard work," he said.

	D.	AWSO	N'S	GAME-I	BY-GAM	IE
2013						
Date	Орр	W/L	Pts	XP-XPA	FG-FGA	Kick-By-Kick
Sep 8	GB	W	10	4-4	2-3	48N, 27, 33
Sep 15	at Sea	L	3	0-0	1–1	21
Sep 22	Ind	L	1	1–1	0-0	
Sep 26	at StL	W	5	5-5	0-2	53N, 71N
Oct 6	Hou	W	10	4-4	2-2	38, 24
Oct 13	Arz	W	12	3-3	3-3	35, 26, 44
Oct 20	at Ten	W	7	4-4	1–1	44
Oct 27	at Jax	W	6	6-6	0-0	
Nov 10	Car	L	9	0-0	3-3	53, 43, 25
Nov 17	at NO	L	8	2-2	2-2	55, 29
Nov 25	at Was					
Dec 1	StL					
Dec 8	Sea					
Dec 15	at TB					
Dec 23	Atl					
Dec 29	at Arz					
TOTALS			71	29–29	14–17	Long: 55

DAWSON'S CAREER HIGHS

Most Field Goals: Regular Season – 6 at SD (11/5/06);

Postseason - 2 at Pit. (1/5/03)

Most Field Goal Attempts: Regular Season – 6 at SD (11/5/06);

Postseason -2 at Pit. (1/5/03)

Longest Field Goal: Regular Season – 56 yds. at Buf. (11/17/08);

Postseason – 31 at Pit. (1/5/03)

Most PATs: Regular Season - 6 (3 times) Last at Jax. (10/27/13);

Postseason - 3 at Pit. (1/5/03)

Most PAT Attempts: Regular Season – 6 (3 times) Last at Jax. (10/27/13);

Postseason -3 at Pit. (1/5/03)

Most Points: Regular Season -19 at SD (11/5/06);

Postseason – 9 at Pit. (1/5/03)

				DAWS	ON'S CARE	ER STAT	ISTICS				
YEAR	TEAM	<u>G</u>	<u>XP</u>	<u>XPA</u>	<u>PCT</u>	<u>FG</u>	<u>FGA</u>	<u>PCT</u>	<u>BLK</u>	<u>LG</u>	PTS
1999	CLE	15	23	24	95.8	8	12	66.7	0	49	47
2000	CLE	16	17	17	100.0	14	17	82.4	0	45	59
2001	CLE	16	29	30	96.7	22	25	88.0	0	48	95
2002	CLE	16	34	35	97.1	22	28	78.6	1	52	100
2003	CLE	13	20	21	95.2	18	21	85.7	0	52	74
2004	CLE	16	28	28	100.0	24	29	82.8	0	50	100
2005	CLE	16	19	21	90.5	27	29	93.1	0	44	100
2006	CLE	16	25	25	100.0	21	29	72.4	0	51	88
2007	CLE	16	42	43	97.7	26	30	86.7	1	51	120
2008	CLE	16	18	18	100.0	30	36	83.3	0	56	108
2009	CLE	11	18	19	94.7	17	19	89.5	0	49	69
2010	CLE	16	28	28	100.0	23	28	82.1	0	48	97
2011	CLE	16	20	20	100.0	24	29	82.8	2	54	92
2012	CLE	16	29	29	100.0	29	31	93.5	1	53	116
2013	SF	10	29	29	100.0	14	17	82.4	0	55	71
TOTALS	8	225	379	387	97.9	319	380	83.9	5	56	1,336
PLAYOF	FFS										
YEAR	TEAM	<u>G</u>	<u>XP</u>	<u>XPA</u>	<u>PCT</u>	<u>FG</u>	<u>FGA</u>	<u>PCT</u>	BLK	<u>LG</u>	<u>PTS</u>
2002	CLE	1	3	3	100.0	2	2	100.0	0	31	9
TOTALS	3	1	3	3	100.0	2	2	100.0	0	31	9

Additional Statistics:

Punting – 8–209: 2002 (2–36 yds.; 18.0 avg; 18.0 net avg.); 2003 (1–29 yds.; 29.0 avg.; 29.0 net avg.); 2005 (2–53 yds.; 26.5 avg.; 26.5 net avg.); 2006 (2–58 yds.; 29.0 avg.; 19.0 net avg.); 2008 (1–33 yds.; 33.0 avg.; 33.0 net avg.)

Passing – 1–1–10–0–0 TDs: 2009 (1–1–10–0–0 TDs) **Rushing – 2–18–1 TD:** 1999 (1–4–1 TD); 2003 (1–14)

Milestones:

NFL Debut: at Ten. (9/19/99); **First FG:** at Ten. (9/19/99); **100th FG Made:** at Bal. (11/7/04); **200th FG Made:** at Buf. (11/17/08); **300th FG Made:** at Oak. (12/2/12); **First PAT:** at Bal. (9/26/99); **100th PAT Made:** at Bal. (12/22/02); **200th PAT Made:** vs. Cin. (9/16/07); **300th PAT Made:** at Cin. (12/19/10); **500th Career Point:** vs. Chi. (10/9/05); **1,000th Career Point:** at NO (10/24/10); **100—Point Seasons:** 6, Last in 2012 (116)

			DAW	SON'S CA	AREER	FIELD 6	OAL S	TATISTIC	S			
YEAR	TEAM	1-19	PCT	<u>20–29</u>	PCT	<u>30–39</u>	PCT	<u>40–49</u>	PCT	<u>50+</u>	PCT	TOT
1999	CLE	0/0	-	2/2	100.0	3/5	60.0	3/5	60.0	0/0	-	8/12
2000	CLE	3/3	100.0	4/4	100.0	5/5	100.0	2/5	40.0	0/0	_	14/17
2001	CLE	0/0	_	10/10	100.0	8/9	88.9	4/6	66.7	0/0	-	22/25
2002	CLE	0/0	_	9/10	90.0	6/8	75.0	5/7	71.4	2/3	66.7	22/28
2003	CLE	2/2	100.0	7/7	100.0	4/5	80.0	3/5	60.0	2/2	100.0	18/21
2004	CLE	0/0	_	11/11	100.0	6/8	75.0	6/9	66.7	1/1	100.0	24/29
2005	CLE	2/2	100.0	11/11	100.0	9/11	81.8	5/5	100.0	0/0	_	27/29
2006	CLE	0/0	_	5/6	83.3	9/10	90.0	6/12	50.0	1/1	100.0	21/29
2007	CLE	2/2	100.0	9/10	90.0	7/8	87.5	7/8	87.5	1/2	50.0	26/30
2008	CLE	0/0	_	10/10	100.0	12/14	85.7	5/6	83.3	3/6	50.0	30/36
2009	CLE	0/0	_	7/7	100.0	5/5	100.0	5/6	83.3	0/1	0.0	17/19
2010	CLE	3/3	100.0	7/7	100.0	10/10	100.0	3/5	60.0	0/3	0.0	23/28
2011	CLE	0/0	-	7/9	77.8	3/4	75.0	7/8	87.5	7/8	87.5	24/29
2012	CLE	0/0	0.00	8/9	88.9	8/9	88.9	6/6	100.0	7/7	100.0	29/31
2013	SF	0/0	0.00	6/6	100.0	3/3	100.0	3/4	75.0	2/4	50.0	14/17
TOTALS		12/12	100.0	113/119	95.0	98/114	86.0	70/97	72.2	26/38	68.4	319/380
PLAYOFFS	8											
YEAR	TEAM	<u>1–19</u>	PCT	<u>20–29</u>	PCT	<u>30–39</u>	PCT	<u>40–49</u>	<u>PCT</u>	<u>50+</u>	<u>PCT</u>	<u>TOT</u>
2002	CLE	0/0	_	1/1	100.0	1/1	100.0	0/0	_	0/0	_	2/2
TOTALS		0/0	-	1/1	100.0	1/1	100.0	0/0	-	0/0	_	2/2



ALEX DEBNIAK

FULLBACK

H: 6-2 W: 240

BORN 1.5.90 // HUDSONVILLE, MI // HUDSONVILLE HS, HUDSONVILLE, MI STANFORD // ROOKIE // ACQUIRED FA IN '13

lex Debniak will spend his 1st NFL season on the Injured Reserve List after suffering a season-ending Achilles injury during the offseason OTAs. Debniak played his collegiate ball at Stanford University, where he learned from former Cardinal head coach and current 49ers head coach Jim Harbaugh for three years.

// 2013 HIGHLIGHTS

• Placed on Injured Reserve on 6/11.

// TRANSACTIONS

Originally signed as an undrafted free agent by SF on 5/7/13.

// COLLEGE

Saw action in 47 games over his five-year career at Stanford, where he played LB and on special teams units for the Cardinal. Tallied 56 tackles, 5.0 sacks, 6 TFLs and 2 FFs during his collegiate career. As a fifth-year senior in 2012, played in 14 games and registered 24 tackles, 4.0 sacks and 2 FFs. Was named All-Pac-12 honorable mention on special teams and earned Stanford's Outstanding Senior Award. In 2011, played in 12 games and finished the year with 10 tackles and 1 TFL and earned the Phil Moffat Award for the team's best special teams player. Played in 13 games in 2010, recording 18 tackles, 1.0 sack and 1 TFL. Redshirted in 2009. Played in 8 games as a true freshman in 2008, and finished the year with 4 tackles.

// PERSONAL

- Attended Hudsonville (MI) HS, where he registered 153 tackles and 26.0 sacks. As a senior, rushed for 1,387 yds. and 18 TDs on 167 carries., earning all-state, all-area and all-conference honors.
- Also competed on the track and field squad, where he set seven school records.
- Majored in human biology.



QUINTON DIAL

71

DEFENSIVE TACKLE

H: 6-5 W: 318

BORN 7.21.90 // PINSON, AL // CLAY-CHALKVILLE HS, CLAY, AL ALABAMA // ROOKIE // ACQUIRED D-5 IN '13

uinton Dial was activated from the 49ers Reserve/NFI List on October 19, 2013 and made his NFL debut at Tennessee the following day. He displayed a knack for making plays in big games at Alabama. Blessed with great size, he was used extensively along the defensive line. Dial notched 2.5 sacks, 45 tackles and 7.5 tackles for loss during his two years with the Crimson Tide.

// 2013 HIGHLIGHTS

 Made his NFL debut and registered his 1st career tackle at Ten. (10/20).

// GOLDMINE

- Dial's church family has played a major role in his life and has helped positively impact him, making him the man he is today. "They have supported me a lot throughout the years," said Dial. "They encouraged me and prayed with me. I would say my church family is my biggest supporter that I have right now and has helped me to get where I am today."
- Can you imagine going to the grocery store and seeing a 6-4, 270 pound, 16-year old bag boy? In Clay, AL, it was a reality because one of Dial's part-time jobs growing up was bagging groceries and pushing carts at his local grocery store. He also worked as a cook at a barbecue restaurant and cut grass to try to make some extra money.

		[DIAL	ĽS G	AN	1E-	BY	-GA	M	Ε				
2013 Date	Орр	W/L	P/S	Tot	Sol	Δet	Sk	Yds	lint	Vde	ΡN	FF	FR	Yde
Sep 8	GB	W		01	_			/E/NF	•			<u> </u>	-	
Sep 15	at Sea	Ľ	_	_	_			/E/NF	-	_	_	_	_	_
Sep 22	Ind	Ĺ	_	_	_			/E/NF		_	_	_	_	_
Sep 26	at StL	w	_	_	_			/E/NF	-	_	_	_	_	_
Oct 6	Hou	W	_	_	_			/E/NF	•	_	_	_	_	_
Oct 13	Arz	W	_	_	_			/E/NF	-	_	_	_	_	_
Oct 20	at Ten	W	1/0	1	0	1		0.0	0	0	0	0	0	0
Oct 27	at Jax	W	1/0	1	1	0	0.0	0.0	0	Ö	0	0	0	0
Nov 10	Car	Ĺ	_	_	_	IN	ACTI\	/E (An	ıkle)	_	_	_	_	_
Nov 17	at NO	Ĺ	_	_	_			T PLA	,	_	_	_	_	_
Nov 25	at Was													
Dec 1	StL													
Dec 8	Sea													
Dec 15	at TB													
Dec 23	Atl													
Dec 29	at Arz													
TOTALS			2/0	2	1	1	0.0	0.0	0	0	0	0	0	0

						DIA	AL'S CAI	REER ST	TATIS	TICS						
					TACKLES	6				ll.	NTERCEP	TIONS		F	UMBLES	,
YEAR	TEAM	<u>GP</u>	<u>GS</u>	<u>T0T</u>	<u>S0L</u>	<u>AST</u>	SACKS	YDS	INT	YDS	<u>LG</u>	<u>TD</u>	<u>PD</u>	FF	FR	<u>YDS</u>
2013	SF	2	0	2	1	1	0.0	0.0	0	0	_	_	0	0	0	0
TOTALS		2	0	2	1	- 1	0.0	0.0	0	0	_	_	0	0	0	0

Milestones:

NFL Debut: at Ten. (10/20/13)

DIAL'S CAREER HIGHS

Total Tackles: 1 (2 times) Last at Jax. (10/27/13)

Solo: 1 at Jax. (10/27/13)

Assists: 1 at Ten. (10/20/13)



ANTHONY DIXON

24

RUNNING BACK

H: 6-1 W: 233

BORN 9.24.87 // JACKSON, MS // TERRY HS, TERRY, MS MISSISSIPPI STATE // 4TH YEAR // ACQUIRED D-6A IN '10

Anthony Dixon is deceptively agile and quick for a back his size. Since entering the NFL in 2010 as the first of three, 6th-round draft choices (173rd overall), he has appeared in every game (58 regular season & 5 postseason games). In 2012, Dixon recorded 78 yards on the ground and 2 TDs, while making significant contributions on special teams, ranking 4th on those units in production points (621). Dixon had to overcome a variety of obstacles growing up, which included being homeless for quite some time. He and his three brothers have proven to be extremely resilient, as each has gone on to have successful athletic careers

- Anthony was the co-recipient (with FB Will Tukuafu) of the 2010 Thomas Herrion Award. The award is presented annually to a rookie or first-year player who has taken advantage of every opportunity, turned it into a positive and made their dream come true.
- Dixon has become the self proclaimed "cook" for his teammates during the offseason. Picking up tips here and there at a young age from his mother, Velma, father, Anthony, and uncle, Tommy. Growing up in the south, grilling and cooking was a frequent occurrence. "It's not hard, all you have to do is sit there, flip it, get it nice and it will do its own thing," Dixon said. "Once I figured that much out, I said, I like this. I can do this, it's easy."

// GOLDMINE

• Anthony was put in a unique situation when he was 10 years old. His parents had divorced the previous year and debts piled on to where the family became homeless. "As soon as we hit rock bottom, I knew what time it was," explained Dixon. "It was time for me to step up and become the man of the house. I'm just trying to provide for my family and provide for my momma so she doesn't have to go through that again. I'm really just sacrificing my body for them." Dixon had a lot of free time on his hands growing up while his mom worked three different jobs. It was his responsibility to watch his younger brothers until his mom got home from work. "I had to grow up before it was my time, but it made me stronger today just seeing that and going through that."

// 2013 HIGHLIGHTS

- Recorded his first career kickoff return for 30 yds. vs. GB (9/8).
- Dixon gained 6 yds. on 3 carries at StL (9/26), including his 1st rushing TD of the season and 7th of his career. Also added his 1st career FF on special teams.
- Dixon registered his 2nd TD of the season, 8th of his career, on a 2-yd. TD run vs. Hou. (10/6). This marked the first time in his career that Dixon registered a TD in back-to-back games [1-yd TD run at StL [9/26]].
- Recorded his third career kickoff return for 47 yds., the longest by a 49er this season, at Jax. (10/27).

								D	IXO	N'S	GAI	ME-BY-	GAMI	E										
2013												2013 Ret	turns											
<u>Date</u>	Орр	W/L	P/S	Rsh	Yds	Avg	Lg	TD	Rec	Yds	TD	<u>Date</u>	Орр	KR		Avg	Lg	TD	PR	FC	Yds	Avg	Lg	TD
Sep 8	GB	W	1/0	0	0	_	_	0	0	0	0	Sep 8	GB	1	30	30.0	30	0	0	0	0	_	_	0
Sep 15	at Sea	ιL	1/0	1	4	4.0	4	0	0	0	0	Sep 15	at Sea	0	0	_	_	0	0	0	0	_	_	0
Sep 22	Ind	L	1/0	1	-1	-1.0	-1	0	0	0	0	Sep 22	Ind	0	0	-	_	0	0	0	0	_	_	0
Sep 26	at StL	. W	1/0	3	6	2.0	3	1	0	0	0	Sep 26	at StL	0	0	-	_	0	0	0	0	_	_	0
Oct 6	Hou	W	1/0	5	12	2.4	6	1	0	0	0	Oct 6	Hou	0	0	_	_	0	0	0	0	_	_	0
Oct 13	Arz	W	1/0	3	4	1.3	2	0	1	3	0	Oct 13	Arz	1	0	0.0	0	0	0	0	0	_	_	0
Oct 20	at Ten	ı W	1/0	1	8	8.0	8	0	0	0	0	Oct 20	at Ten	0	0	_	_	0	0	0	0	_	_	0
Oct 27	at Jax	W	1/0	1	2	2.0	2	0	0	0	0	Oct 27	at Jax	1	47	47.0	47	0	0	0	0	_	_	0
Nov 10	Car	L	1/0	0	0	_	_	0	0	0	0	Nov 10	Car	1	18	18.0	18	0	0	0	0	_	_	0
Nov 17	at NO	L	1/0	0	0	_	_	0	0	0	0	Nov 17	at NO	0	0	_	_	0	0	0	0	_	_	0
Nov 25	at Was	S										Nov 25	at Was											
Dec 1	StL											Dec 1	StL											
Dec 8	Sea											Dec 8	Sea											
Dec 15	at TB											Dec 15	at TB											
Dec 23	Atl											Dec 23	Atl											
Dec 29	at Arz					-						Dec 29	at Arz											
TOTALS			10/0	15	35	2.3	8	2	1	3	0	TOTALS		4	95	23.8	47	0	0	0	0	_	_	0

Special Teams Tackles: 1 Special Teams Forced Fumbles: 1

2013 Media Guide

					DIXON'S	CAREE	ER STA	TISTICS					
					R	USHING				R	ECEIVING		
YEAR	TEAM	<u>GP</u>	GS	ATT	<u>YDS</u>	<u>AVG</u>	<u>LG</u>	<u>TD</u>	<u>NO</u>	<u>YDS</u>	<u>AVG</u>	<u>LG</u>	<u>TD</u>
2010	SF	16	0	70	237	3.4	34	2	5	11	2.2	8	0
2011	SF	16	0	29	87	3.0	9	2	1	6	6.0	6	0
2012	SF	16	0	21	78	3.7	9	2	0	0	-	-	0
2013	SF	10	0	15	35	2.3	8	2	1	3	_	_	0
TOTALS		58	0	135	437	3.2	34	8	7	20	2.9	8	0
PLAYOFFS	3					uoumo					FOERWING		
VEAD						USHING					ECEIVING		
<u>YEAR</u>	TEAM	<u>GP</u>	<u>GS</u>	ATT	<u>YDS</u>	<u>AVG</u>	<u>LG</u>	<u>TD</u>	<u>NO</u>	<u>YDS</u>	<u>AVG</u>	<u>LG</u>	<u>TD</u>
2011	SF	2	0	3	3	1.0	3	0	0	0	-	-	0
2012	SF	3	0	2	6	3.0	4	1	0	0	_	_	0
TOTALS		5	0	5	9	1.8	4	1	0	0	-	-	0
					KICKOFF RE	TURNS				PUNT R	ETURNS		
YEAR	TEAM		<u>NO</u>	YDS	<u>AVG</u>	<u>LG</u>	<u>TD</u>	<u>NO</u>	<u>FC</u>	YDS	<u>AVG</u>	<u>LG</u>	<u>TD</u>
2013	SF		4	95	23.8	47	0	0	0	0	_	_	0
TOTALS			4	95	23.8	47	0	0	0	0	_	_	0

Additional Statistics:

Special Teams Tackles: Regular Season -25:2010 (9), 2011 (7), 2012 (8); 2013 (1); Postseason <math>-2:2011 (1), 2012 (1) **Special Teams Forced Fumbles -1:2013 (1)**

Milestones:

NFL Debut: at Sea. (9/12/10); First Rushing TD: vs. NO (9/20/10 - 2-yd. run); First Reception: at Arz. (11/29/10 - 5-yd. recept. from QB Troy Smith)

DIXON'S CAREER HIGHS

Rushes: 14 (2 times) Last vs. Sea. (12/10/10) **Rushing Yards:** 60 vs. Sea. (12/12/10) **Long Rush:** 34 vs. Sea. (12/12/10)

Rushing TDs: 1 (8 times) Last vs. Hou. (10/6/13) **Receptions:** 1 (7 times) Last vs. Arz. (10/14/13)

Long Reception: 8 vs. Sea. (12/12/10)

Kickoff Returns: 1 (4 times) Last vs. Car. (11/10/13) Kickoff Return Yards: 47 at Jax. (10/27/13) Long Kickoff Return: 47 at Jax. (10/27/13)



DEMARCUS DOBBS

TIGHT END/DEFENSIVE TACKLE

H: 6-2 W: 282

BORN 11.30.87 // SAVANNAH, GA // CALVARY BAPTIST HS, SAVANNAH, GA GEORGIA // 3RD YEAR // ACQUIRED FA IN '11

s an undrafted free agent, Demarcus Dobbs took advantage of every opportunity presented to him throughout the 2011 training camp to earn a spot on the 49ers 53-man roster. With Dobbs, NT Ian Williams and one other player making the 2011 opening day roster, it marked the first time since 2001 that the 49ers had at least three undrafted rookie free agents make the team (4 in 2001 - DT John Schlect, LB Quincy Stewart, LB Shane Elam and P Jason Baker). In 2012, Dobbs proved even more valuable to the 49ers by becoming a rare, two-way player at both tight end and defensive tackle while also appearing on special teams, where he played in every phase of those units.

// 2013 HIGHLIGHTS

• Dobbs notched 2 tackles at StL (9/26). Part of a defense that held the Rams offense to only 18 yds. rushing on 19 carries, the 7thbest single-game defensive rushing performance in franchise history.

// GOLDMINE

• After growing up in foster care and overcoming a multitude of obstacles that would discourage almost anyone, Dobbs poured himself into his schoolwork and vowed to graduate high school - something no one in his family had yet accomplished. While working diligently in school, he managed to shine on the football field as well, earning a football scholarship to the University of Georgia. Dobbs excelled academically at Georgia, just as he had done his whole life. He majored in consumer economics and earned his degree a year early so that he would be able to have internships and job experience during his final year of football eligibility. After graduation, Dobbs was hopeful - but always realistic - about his chances of playing in the NFL. Many speculated he would be drafted, but when he did not receive a phone call from a team on draft night, Dobbs did not give up. He and his agent looked over NFL rosters and decided that he would fit best in San Francisco. They could not have been more accurate. Dobbs worked tirelessly during 49ers training camp and preseason. He impressed players, coaches and staff with his determination and athletic ability. "I've always been a guy to work hard," Dobbs said. "I was voted the Defensive Leadership Award by the coaches at Georgia. I've always been a guy that gave great effort on the field. When I got here, I knew each day I was going to push hard and whatever happens, happens. As long as I can say that I gave my all and I did all I could do."

		D	OBI	BS'	GA	ME	-B)	/-G/	ΔM	E				
2013														
<u>Date</u>	Орр	W/L	P/S	Tot	Sol	Ast	Sk	Yds	Int	Yds	PD	FF	FR	<u>Yds</u>
Sep 8	GB	W	_	_	_	SL	ISPE	NDED	_	_	_	-	_	_
Sep 15	at Sea	L	1/0	4	1	3	0.0	0.0	0	0	0	0	0	0
Sep 22	Ind	L	1/0	3	1	2	0.0	0.0	0	0	0	0	0	0
Sep 26	at StL	W	1/0	2	0	2	0.0	0.0	0	0	0	0	0	0
Oct 6	Hou	W	1/0	2	1	1	0.0	0.0	0	0	0	0	0	0
Oct 13	Arz	W	1/0	2	1	1	0.0	0.0	0	0	0	0	0	0
Oct 20	at Ten	W	1/0	0	0	0	0.0	0.0	0	0	0	0	0	0
Oct 27	at Jax	W	1/0	3	2	1	0.0	0.0	0	0	0	0	0	0
Nov 10	Car	L	1/0	3	1	2	0.0	0.0	0	0	1	0	0	0
Nov 17	at NO	L	1/0	2	0	2	0.0	0.0	0	0	0	0	0	0
Nov 25	at Was													
Dec 1	StL													
Dec 8	Sea													
Dec 15	at TB													
Dec 23	Atl													
Dec 29	at Arz													
TOTALS			9/0	21	7	14	0.0	0.0	0	0	1	0	0	0

Special Teams Tackles: 1

Farewell Candlestick San Francisco 49ers

2013 Media Guide

						DO	BBS' CA	REER S	TATIS	TICS						
					TACKLES	1				ll.	NTERCEP'	TIONS		F	UMBLES	;
YEAR	TEAM	<u>GP</u>	<u>GS</u>	TOT	<u>SOL</u>	AST	SACKS	<u>YDS</u>	INT	YDS	<u>LG</u>	<u>TD</u>	<u>PD</u>	FF	FR	YDS
2011	SF	12	0	3	1	2	0.0	0.0	0	0	0	0	0	0	0	0
2012	SF	12	0	7	3	4	0.0	0.0	0	0	0	0	0	0	0	0
2013	SF	9	0	21	7	14	0.0	0.0	0	0	0	0	1	0	0	0
TOTALS		33	0	31	11	20	0.0	0.0	0	0	0	0	1	0	0	0

PLAYOFFS

					TACKLES					ll ll	NTERCEP	TIONS		F	UMBLES	
YEAR	TEAM	<u>GP</u>	<u>GS</u>	<u>TOT</u>	<u>SOL</u>	AST	SACKS	YDS	INT	YDS	<u>LG</u>	<u>TD</u>	<u>PD</u>	<u>FF</u>	FR	YDS
2011	SF	2	0	0	0	0	0.0	0.0	0	0	0	0	0	0	0	0
2012	SF	_	_	-	_	IN	JURED RESE	RVE –	_	_	_	_	_	_	_	_
TOTAL	S	2	0	0	0	0	0.0	0.0	0	0	0	0	0	0	0	0

Additional Statistics:

Special Teams Tackles: Regular Season – 4: 2012 (3); 2013 (1)

Milestones

NFL Debut: vs. TB (10/9/11)

DOBBS' CAREER HIGHS

Total Tackles: 4 at Sea. (9/15/13) **Assists:** 3 at Sea. (9/15/13)

Solo: 2 at Jax. (10/27/13) **Passes Defensed:** 1 vs. Car. (11/10/13)



GLENN DORSEY

90

DEFENSIVE LINE

H: 6-1 W: 297

BORN 8.1.85 // BATON ROGUE, LA // EAST ASCENSION HS, GONZALES, LA LOUISIANA STATE // 6TH YEAR // ACQUIRED FA IN '13

lenn Dorsey is entering his 6th season in the NFL, and 1st with the 49ers, after having originally been selected by the Kansas City Chiefs in the 1st round (5th overall) of the 2008 NFL Draft. He became the Chiefs first defensive tackle to ever start all 16 games as a rookie. Dorsey went on to lead the defensive line with 60 tackles in 2010, and repeated that total in 2011. Dorsey grew up in Gonzales, LA, and went on to play at Louisiana State University where he became the first player in LSU history to win the Lombardi, Outland, Nagurski and Lott awards while helping the Tigers win the BCS National Championship in 2007.

// 2013 HIGHLIGHTS

- Notched his 1st sack as a member of the 49ers, bringing down Seahawks QB Russell Wilson, and also registered a single-game career-high with 12 tackles at Sea. (9/15).
- Recorded 8 tackles and 1.0 sack, his 2nd of the season, at StL (9/26). Part of a defense that held the Rams offense to only 18 yds. rushing on 19 carries, the 7th-best single-game defensive rushing performance in franchise history.

// GOLDMINE

- Growing up, Dorsey's grandmother, Pearl Nabor, introduced him to the San Francisco 49ers, foreshadowing his future with the team, "I used to watch the 49ers all the time when they had WR Jerry Rice and all of those great players. I used to watch them with my grandma. That was her favorite team. When I came here, it was like, 'Wow, I used to watch these guys all the time.' This was my favorite team and now I get to play for them. My grandmother passed away a few years ago, but she was the person that turned me on to the 49ers."
- In 2011, Dorsey teamed up with PETA, urging dog owners across
 the country to protect their pets during harsh weather conditions
 by bringing them indoors. "I love my dog. I don't have any kids,
 so he's like my best friend. PETA came to my house and did a
 photo shoot with myself, and my three-year-old English Bulldog,
 Bugsy. It was cool. It was a good deal working with PETA. It was
 for a good cause and it was fun."

		DO	RSE	EY'S	G	ΔМ	E-E	3Y-(GA	ME				
2013	•													
Date	Орр	W/L	P/S	Tot	Sol	Ast	Sk	Yds	Int	Yds	PD	FF	FR	<u>Yds</u>
Sep 8	GB	W	1/0	2	1	1	0.0	0.0	0	0	0	0	0	0
Sep 15	at Sea	L	1/0	12	7	5	1.0	5.0	0	0	0	0	0	0
Sep 22	Ind	L	1/1	8	4	4	0.0	0.0	0	0	0	0	0	0
Sep 26	at StL	W	1/1	8	6	2	1.0	6.0	0	0	0	0	0	0
Oct 6	Hou	W	1/0	5	2	3	0.0	0.0	0	0	0	0	0	0
Oct 13	Arz	W	1/1	1	1	0	0.0	0.0	0	0	0	0	0	0
Oct 20	at Ten	W	1/1	2	1	1	0.0	0.0	0	0	0	0	0	0
Oct 27	at Jax	W	1/1	7	5	2	0.0	0.0	0	0	0	0	0	0
Nov 10	Car	L	1/1	7	3	4	0.0	0.0	0	0	0	0	0	0
Nov 17	at NO	L	1/1	7	4	3	0.0	0.0	0	0	0	0	0	0
Nov 25	at Was													
Dec 1	StL													
Dec 8	Sea													
Dec 15	at TB													
Dec 23	Atl													
Dec 29	at Arz													
TOTALS			10/7	59	34	25	2.0	11.0	0	0	0	0	0	0

						DOR	SEY'S C	AREER	STATI	STICS						
					TACKLES					II	NTERCEP'	TIONS		F	UMBLES	
YEAR	TEAM	<u>GP</u>	GS	TOT	SOL	AST	SACKS	YDS	INT	YDS	<u>LG</u>	<u>TD</u>	PD	FF	FR	YDS
2008	KC	16	16	50	41	9	1.0	1.0	0	0	_	0	1	1	0	0
2009	KC	15	14	45	35	10	1.0	1.0	0	0	_	0	1	0	3	0
2010	KC	16	16	60	38	22	2.0	16.0	0	0	_	0	1	0	1	0
2011	KC	15	15	60	41	19	0.0	0.0	0	0	_	0	0	0	0	0
2012	KC	4	4	7	4	3	0.0	0.0	0	0	_	0	0	0	0	0
2013	SF	10	7	59	34	25	2.0	11.0	0	0	_	0	0	0	0	0
TOTALS		76	72	281	193	88	6.0	29.0	0	0	-	0	3	1	4	0
PLAYOF	FS				TAOKI FO						UTEROER'	TIONO		_	UMBI FO	
VEAD	TEAR	OD.	00	TOT	TACKLES	ACT	CAOVO	VDC	LINE		NTERCEP'		DD.		UMBLES	
<u>YEAR</u>	<u>TEAM</u>	<u>GP</u>	<u>GS</u>	TOT	<u>SOL</u>	<u>AST</u>	<u>SACKS</u>	<u>YDS</u>	INT	<u>YDS</u>	<u>LG</u>	<u>TD</u>	<u>PD</u>	<u>FF</u>	FR	YDS
2010	KC	1	1	10	4	6	0.0	0.0	0	0	_	0	0	0	0	0
TOTALS	}	- 1	1	10	4	6	0.0	0.0	0	0	_	0	0	0	0	0

Milestones:

NFL Debut: at NE (9/7/08); First Start: at NE (9/7/08); First Sack: at SD (11/9/08 – QB Philip Rivers); First FF: at Car. (10/5/08 – RB Jonathan Stewart); First FR: vs. NYG (10/4/09 – QB Eli Manning)

DORSEY'S CAREER HIGHS

Total Tackles: Regular Season - 12 at Sea. (9/15/13); Postseason - 10 vs.

Bal (1/9/11)

Solo: 7 (2 times) Last at Sea. (9/15/13)

Assists: 5 at Sea. (9/15/13)

Sacks: 1.0 (5 times) Last at StL (9/26/13)

Passes Defensed: Regular Season – 1 (3 times) Last at StL (12/19/10)

Forced Fumbles: 1 at Car. (10/5/08) Fumble Recoveries: 2 vs. Den. (12/6/09)



DARIUS FLEMING

58

LINEBACKER

H: 6-2 W: 255

BORN 7.19.89 // CHICAGO, IL // ST. RITA HS, CHICAGO, IL NOTRE DAME // 2ND YEAR // ACQUIRED D-5 IN '12

versatile defender who played both defensive end and outside linebacker for Notre Dame, Darius Fleming ranked 10th in Notre Dame history with 15.0 career sacks. After being drafted by the 49ers in the 5th round (165th overall), he missed his rookie season of 2012 with a knee injury suffered during training camp. Fleming posted 158 career tackles for the Irish, and was named team's Lineman of the Year in 2011, after recording 55 tackles.

// 2013 HIGHLIGHTS

• Placed on Injured Reserve on 7/31.

// GOLDMINE

- Fleming attempted playing football in sixth grade, but even when his team would have a comfortable lead, his coach refused to put him in the game. He decided to wait until high school to give it another shot. "It's wasn't easy to quit in sixth grade, but I just thought it wasn't for me," said Fleming. "I picked it back up in high school and look at me now."
- Fleming has been riding horses since he was six years old and competed in rodeos until he was 12. "I was a western rider, so I never did jumps or any kind of English events," he said. "I would do any kind of barrel races and relay races." Even at such a young age, money could be won for top performance at the rodeos. "That's one sport that you could actually win money at that young age," said Fleming. "I would be 12 years old, placing in 3rd place and winning \$120, and to me that was a lot of money."

						FLEM	IING'S CA	AREER	STAT	ISTICS	5					
					TACKLES	;					NTERCEP'	TIONS			FUMBLES	k.
YEAR	TEAM	<u>GP</u>	<u>GS</u>	<u>TOT</u>	<u>S0L</u>	<u>AST</u>	SACKS	YDS	INT	YDS	<u>LG</u>	<u>TD</u>	<u>PD</u>	FF	FR	YDS
2012	SF	-	-	PF	HYSICALLY	UNABLE T	O PERFORM (Knee)	-	_	_	-	-	-	-	_
2013	SF	_	_	_	INJ	JURED RES	SERVE (Knee)	_	_	_	_	_	-	_	_	_
TOTALS		-	-	_	-	_	-	-	_	-	-	-	-	_	-	-
PLAYOFF	÷s															
					TACKLES	}				IN	NTERCEP'	TIONS		ı	FUMBLES	1
YEAR	TEAM	<u>GP</u>	<u>GS</u>	<u>TOT</u>	<u>S0L</u>	<u>AST</u>	SACKS	YDS	INT	YDS	<u>LG</u>	<u>TD</u>	<u>PD</u>	<u>FF</u>	FR	YDS
2012	SF	-	-	PF	IYSICALLY	UNABLE T	O PERFORM (Knee)	-	-	_	-	-	-	_	_
TOTALS		_	_	_	_	_	_	_	_	_	_	_	_	_	_	_



JONATHAN GOODWIN

59

CENTER

H: 6-3 W: 318

BORN 12.2.78 // COLUMBIA, SC // LOWER RICHLAND HS, HOPKINS, SC MICHIGAN // 12TH YEAR // ACQUIRED FA IN '11

Jonathan Goodwin is entering his 3rd season with the 49ers after spending five years with the New Orleans Saints. A smart and savvy veteran, Goodwin has been responsible for all the calls and adjustments made by the offensive line. In



the heart of the trenches, the 12-year pro has started the last 80 regular season games in which he has appeared, the 3rd-longest active streak in the NFL among centers. He was selected to the Pro Bowl following the 2009 season and was a member of the New Orleans Saints Super Bowl XLIV Championship Team.

// CAREER HIGHLIGHTS

Has started 80 consecutive games, 3rd most among active centers.

// 2013 HIGHLIGHTS

- Was part of an offensive line that helped amass the 2nd most total net yds. on opening day in 49ers franchise history with 494 yds. (404 passing yds. and 90 rushing yds.) vs. GB (9/8).
- Helped pave the way for 219 yds. rushing at StL (9/26). It marked the first time the 49ers had three different RBs score a rushing TD in the same game since 12/2/01 vs. Buf. (Garrison Hearst, Fred Beasley and Paul Smith).
- In his 100th career start, Goodwin led a 49ers offensive line that did not allow a sack on 17 total atts. by QB Colin Kaepernick and QB Colt McCoy at Jax. (10/27). The last time the 49ers did not allow a sack was 11/25/12 at NO. The 49ers also rushed for 221 yds. and 4 TDs on 38 carries at Jax., the most rushing yds. in a game by the team this season. The 4 rushing TDs are tied for the most by any team in a game in the NFL this season [Ten. at StL [11/3]; Was. vs. SD [11/3]].

// GOLDMINE

- During the offseason, Goodwin remained active by participating in boxing workouts and played in a kickball league, where his team finished in 2nd place. Growing up, he played sports year round, going out for basketball, baseball and football.
- Goodwin began playing football as an offensive lineman in high school, but also earned reps as a defensive end, fullback and linebacker. Most schools that recruited him wanted him to play offensive line, but he ended up enrolling at Ohio University, where he was planning to play on the defensive line. "They switched me to offensive lineman as soon as I got there. It was one of those things where everybody said I was an offensive lineman and I ended up just falling into that role."
- During his free time, Jonathan likes to play classic video games.
 He has an original Nintendo system and his game collection includes Super Mario Brothers, Duck Hunt, Double Dribble, Tecmo Bowl, RBI Baseball and Baseball All-Stars.

GOODWIN'S CAREER STATISTICS

GAMES/STARTS – 175/102; 2002 (13/0); 2003 (15/0); 2004 (15/3); 2005 (16/10); 2006 (16/0); 2007 (13/2); 2008 (13/13); 2009 (16/16); 2010 (16/16); 2011 (16/16); 2012 (16/16); 2013 (10/10)

POSTSEASON GAMES/STARTS - 13/9; 2004 (2/0); 2006 (2/0); 2009 (3/3); 2010 (1/1); 2011 (2/2); 2012 (3/3)

Milestones:

NFL Debut: at Buf. (9/8/02); First Start: vs. SF (10/17/04); 100th Career Game: vs. Car. (12/28/08); 150th Career Game: vs. Det. (9/16/12); 100th Career Start: at Jax. (10/27/13)



FRANK GORE

RUNNING BACK

H: 5-9 W: 217

BORN 5.14.83 // CORAL GABLES, FL // CORAL GABLES HS, CORAL GABLES, FL MIAMI // 9TH YEAR // ACQUIRED D-3A IN '05

s the heart of the 49ers offense for the past eight seasons, four-time Pro Bowl running back Frank Gore has established himself as one of the premier running backs in the NFL. The franchise's all-time leading rusher (9,587 yds.), he tallied his team-record sixth 1,000-yard season in 2012, rushing for 1,214 yds. In 2011, Gore posted a new team record by hitting the century mark in five consecutive games. He also holds the team records for career rushing attempts (2,086), rushing TDs (58) and 100-yd. rushing games (34). Despite suffering a season-ending hip injury in Week 12 of 2010, Gore joined LB Patrick Willis as the only two-time recipients of the Bill Walsh Award, which is voted on by the coaches, and given to the 49ers team MVP. The former 3rd-round pick is the first 49er in team history to record four consecutive 1,000-yd. rushing seasons (2006-09).









PRO BOWL

2013

Date

Sep 8

Sep 15

Sep 22

Sep 26

Oct 6

Oct 13

Oct 20

Oct 27

Nov 10

Nov 17

Nov 25

Dec 1

Dec 8

Dec 15

Dec 23

Stl

Sea

at TB

Atl

//CAREER HIGHLIGHTS

- Ranks 1st on the 49ers all-time rushing list in yds. (9,587), atts. (2,086) and TDs (58).
- · Ranks 2nd in franchise history in yds. from scrimmage [12,343]trailing only WR Jerry Rice (19,872).
- Logged 6, 1,000-yd. rushing seasons (2006-09, 11-12), the most 1,000-yd. seasons in 49ers history. Gore's 6, 1,000-yd. rushing seasons rank 2nd among all active players (StL. RB Steven Jackson).
- In 2009, Gore and TE Vernon Davis (13 rec. TDs) became just the second set of 49er teammates to each have at least 13 TDs in a season. In 1995, WR Jerry Rice had 17 TDs and RB Derek Loville registered 13.
- Since his rookie season in 2005, the 49ers are 34-7-1 when Gore has 20+ carries and 27-7 when he breaks the 100-yd. plateau.

ALL-TIME 49ERS RUSHING
LEADERS YARDS

	<u>i tayer</u>	<u>Ius.</u>
1.	Frank Gore (2005-13)	9,587
2.	Joe Perry (1950-60, 63)	7,344
3.	Roger Craig (1983-90)	7,064
4.	Ken Willard (1965-73)	5,930
5.	G. Hearst (1997-03)	5,535
	 3. 4. 	1. Frank Gore (2005-13) 2. Joe Perry (1950-60, 63) 3. Roger Craig (1983-90) 4. Ken Willard (1965-73) 5. G. Hearst (1997-03)

ATTEMPTO

	ALIEMPIS	
	<u>Player</u>	Atts.
1.	Frank Gore (2005-13)	2,086
2.	Roger Craig (1983-90)	1,686
3.	Ken Willard (1965-73)	1,582
4.	Joe Perry (1950-60, 63)	1,475
5.	G. Hearst (1997-03)	1,189
	TOUCHDOWNS	

	<u>Player</u>	<u>TDs</u>
1.	Frank Gore (2005-13)	58
2t.	Roger Craig (1983-90)	50
	Joe Perry (1950-60, 63)	50
4.	Ken Willard (1965-73)	45
5t.	Steve Young (1987-99)	37
	J.D. Smith (1956-64)	37

- With 23 touches (21 carries, 2 recepts.) at NE (12/16), Gore reached 2,197 total touches and surpassed RB Roger Craig for the most in 49ers history. He currently has 2,413 career touches.
- Gore has scored 69 total TDs (58 rush... 10 rec., 1 fumble return), 3rd-most in 49ers history.
- His 9,587 rushing vds. since his rookie season in 2005

<u>M(</u>	<u>OST TOTAL TDs IN 49ERS HI</u>	<u>STORY</u>
	Player	<u>TDs</u>
	Jerry Rice (1985-2000)	187
2.	Terrell Owens (1996-2003)	83
3.	Frank Gore (2005-13)	69
4.	Roger Craig (1983-90)	66
5.	Ken Willard (1965-73)	61

rank as the 3rd-most in the NFL during that time span, among active players.

	NFL RUSHING YARDS L	LEADERS SINC	E 2005	
	Player	<u>Attempts</u>	<u>Yds.</u>	<u>Avg.</u>
1.	Adrian Peterson, Min.	1,948	9,700	5.0
2.	Steven Jackson, StL/Atl.	2,320	9,657	4.2
3.	Frank Gore, SF	2,086	9,587	4.6
4.	Maurice Jones-Drew, Jax.	1,727	7,723	4.5
5.	Chris Johnson, Ten.	1,630	7,520	4.6

Earned Pro Bowl honors in 2006 after setting single-season franchise records with 312 carries, 1,695 rushing yds., 2,180 total yds. from scrimmage and 9, 100-yd. rushing games.

GORE'S GAME-BY-GAME

0	W/I D/C		ъ.,	V.I.		1			V.I.	
Орр	W/L	P/S	Rsh	Yds	Avg	<u>Lg</u>	TD	Rec	Yds	<u>TD</u>
GB	W	1/1	21	44	2.1	8	1	2	21	0
at Sea	L	1/1	9	16	1.8	5	0	1	14	0
Ind	L	1/1	11	82	7.5	22	0	2	21	0
at StL	W	1/1	20	153	7.7	34t	1	0	0	0
Hou	W	1/1	17	81	4.8	26	1	0	0	0
Arz	W	1/1	25	101	4.0	32	0	0	0	0
at Ten	W	1/1	24	70	2.9	7	2	2	34	0
at Jax	W	1/1	19	71	3.7	19t	2	1	6	0
Car	L	1/1	16	82	5.1	17	0	2	21	0
at NO	L	1/1	13	48	3.7	24	0	2	8	0
at Was	3									

Dec 29 at Arz 10/10 175 **TOTALS** 748 125

Farewell Candlestick San Francisco 49ers

 Gore has the most 100-yd. rushing games in franchise history (34). His 6, 150-yd. performances are also the most in 49ers history.

MOST 100-YD. GAMES	<u> </u>
49ERS HISTORY	
<u>Player</u>	<u>Games</u>
1. Frank Gore (2005-13)	34
2. Joe Perry (1950-60, 63)	20
3. Garrison Hearst (1997-03	3) 16

MOST RECEPTS.

AMONG ACTIVE RBs

Recepts.

424

408

355

347

327

- · Set the franchise mark for the most consecutive 100-yd. rushing games (5) in his career.
- Gore ranks 2nd in 49ers history in recepts. (327) and rec. yds. (2,756) by a RB.

Player

1. Steven Jackson, Atl.

2. Reggie Bush, Det.

4. Ray Rice, Bal.

5. Frank Gore, SF

3. Darren Sproles, NO

- Gore's 327 career recepts. ranks 5th among all active RBs in the NFL.
- In 2006 and 2010, Gore was named the recipient of the 49ers Bill Walsh Award.
- Set a 49ers single-
- game rushing record with 212 yds. vs. Sea. (11/19/06).
- · Has started 38 consecutive games at RB, which is the most among all active RBs in the NFL.

// 2013 HIGHLIGHTS

- With 21 carries for 44 yds. and 1 TD, and 2 recepts. for 21 yds. vs. GB (9/8), Gore passed RB Roger Craig (11,506 yds.) and moved into 2nd place in franchise history with 11,535 total yds. from scrimmage. He now trails only WR Jerry Rice (19,872).
- With 21 rec. yds. vs. Ind. (9/22), Gore finished the game with 2,687 career rec. yds., moving into 2nd place in franchise history for the most rec. yds. by a running back. RB Roger Craig holds the franchise record with 4,442 career. rec. yds.
- Gore rushed for 153 yds. and 1 TD on 20 carries at StL (9/26), marking his 33rd career 100-yd. game.
- Gore now has 14 career rushing TDs against the Rams, the most by any player against the Rams in NFL history.
- Gore registered 81 yds. rushing and 1 TD on 17 carries vs. Hou.
- · Registered his 34th career 100-yd. game, the 2nd-most in the NFL since 2005, with 101 yds. on 25 carries vs. Arz. (10/13).
- Registered 2 rushing TDs, each from 1-yd. out at Ten. (10/20), marking his 9th career game with 2 rushing TDs and the first since 1/3/10 at StL (23 atts. for 107 yds., 2 TDs). It marks the first 49er to have 2 rushing TDs in a game since 1/2/11 vs. Arz. (RB Brian Westbrook - 13 atts. for 79 yds. and 2 TDs). Gore finished the game ranked 3rd in franchise history with 67 total career TDs (56 rushing, 10 rec., 1 return), and also moved into 9th place in franchise history with 404 career points.

// 2013 HIGHLIGHTS (CONTINUED)

- Gore rushed for 71 yds. and 2 TDs on 19 carries at Jax. (10/27), marking his 10th-career game with 2 rushing TDs. It also marked the first time in his career that Gore registered 2 rushing TDs in consecutive games. Gore finished the game with 9,457 career rushing yds., ranking 29th in NFL history, moving past RB Shaun Alexander (9,452) and RB Earl Campbell (9,407).
- With QB Colin Kaepernick and Gore each registering 2 rushing TDs at Jax. (10/27), it marked the first time the 49ers had a QB and RB each run for 2 TDs in the same game since 10/1/61 (QB Billy Kilmer – 2 TDs and HB-FB J.D. Smith – 2 TDs). The last time it happened in the NFL was on 11/9/03 (SD QB Doug Flutie – 2 TDs and RB LaDainian Tomlinson - 2 TDs). The 4 rushing TDs against the Jaguars are tied for the most by any team in the NFL this season [Ten. - at StL (11/3); Was. - vs. SD (11/3)].
- With a start at NO (11/17), Gore moved past RB Ken Willard for the 2nd most games played by a RB in franchise history with 125 games.

// GOLDMINE

- In 2006 and 2010, Frank was named the recipient of the 49ers Bill Walsh Award. The Bill Walsh Award is voted on by the coaches and awarded to the 49ers team MVP. Frank is one of two players in franchise history to win the award twice (LB Patrick Willis).
- Frank was named 15th winner of the annual Garry Niver Award by reporters covering the team who represent the SF Chapter of the Pro Football Writer's Association in December of 2007. The award is given in honor of the late Garry Niver, the San Mateo Times reporter, and goes to the player who shows "cooperation and professional style" in dealing with Pro Football writers on
- During the 2010 offseason, Frank tried his hand at coaching for the first time as the defensive coordinator of the Little 49ers in a Miami youth league. Although his players were only 4 years old, Frank was still teaching them what's important. "The most important part is that the kids enjoy it. You can see how excited they get when they do something right."
- · Frank's determination to run over defenders comes from his tough upbringing in Miami, FL. Some considered his football career over when he suffered two serious knee injuries at the University of Miami; however, he relied on his mother Liz's strength to help him through. "She had been on dialysis (awaiting a kidney transplant) since I was in the 11th grade and raised three kids as a single woman," Frank said. Unfortunately, Liz lost her battle with kidney disease before the 49ers second game of the 2007 season against the St. Louis Rams. Playing with a heavy heart, Frank responded by rushing for 81 yds. and 2 TDs, including a 43-yd. score on a 4th-and-1 carry, helping the 49ers to a 17-16 victory.

Farewell Candlestick San Francisco 49ers

					GORE'S	CAREE	R STA	TISTICS								
					R	USHING			RECEIVING							
YEAR	TEAM	<u>GP</u>	GS	ATT	YDS	AVG	<u>LG</u>	TD	<u>NO</u>	<u>YDS</u>	<u>AVG</u>	<u>LG</u>	<u>TD</u>			
2005	SF	14	1	127	608	4.8	72t	3	15	131	8.7	47	0			
2006	SF	16	16	312	1,695	5.4	72	8	61	485	8.0	39	1			
2007	SF	15	15	260	1,102	4.2	43t	5	53	436	8.2	23t	1			
2008	SF	14	14	240	1,036	4.3	41t	6	43	373	8.7	26	2			
2009	SF	14	14	229	1,120	4.9	80t	10	52	406	7.8	48	3			
2010	SF	11	11	203	853	4.2	64	3	46	452	9.8	41	2			
2011	SF	16	15	282	1,211	4.3	55	8	17	114	6.7	13	0			
2012	SF	16	16	258	1,214	4.7	37	8	28	234	8.4	26	1			
2013	SF	10	10	175	748	4.3	34t	7	12	125	10.4	29	0			
TOTALS		126	112	2,086	9,587	4.6	80t	58	327	2,756	8.4	48	10			
PLAYOFFS	5															
					R	USHING				R	ECEIVING					
YEAR	TEAM	<u>GP</u>	<u>GS</u>	ATT	<u>YDS</u>	<u>AVG</u>	<u>LG</u>	<u>TD</u>	<u>NO</u>	<u>YDS</u>	<u>AVG</u>	<u>LG</u>	<u>TD</u>			
2011	SF	2	2	29	163	5.6	42	0	13	83	6.4	24	0			
2012	SF	3	3	63	319	5.1	33	4	2	48	24.0	45	0			

Additional Statistics:

Fumbles-Lost - 32-22: 2-2 in 2005, 6-5 in 2006, 4-3 in 2007, 6-3 in 2008, 4-2 in 2009, 4-2 in 2010, 2-2 in 2011, 2-1 in 2012, 2-2 in 2013

5.2

482

Fumble Recoveries - 9: 1 in 2005, 1 in 2007, 1 in 2008, 1 in 2009, 1 in 2010, 4 in 2012

Fumble Recoveries Yards - 3: 3 in 2012

5

Fumble Recoveries Returned for TDs - 1: 1 in 2012 [9 yds. at NE (12/16)]

Milestones:

TOTALS

NFL Debut: vs. StL (9/11/05); First Start: at Jax. (12/18/05); 100th Career Game: at StL (1/1/12); 100th Career Start: at NE (12/16/12); First Rushing TD: at Was. (10/23/05 – 72–yd. run); 25th Rushing TD: vs. Sea (9/20/09 – 80–yd. run); First Receiving TD: at Sea. (12/14/06 – 20–yd. pass from QB Alex Smith); First Fumble Recovery Returned for a TD: at NE (12/16/12 – 9–yds.); 100–yd. Games: 34, Last vs. Arz. (10/14/13 – 101 yds.); 200–yd. Games: 2, Last vs. Sea. (9/20/09 – 207 yds.); 5,000th Career Rushing Yds: at GB (11/22/09); 2 TD Games: 12, Last at Jax. (10/27/13); First 100–yd. Receiving Game: at KC (9/26/10); 30th 100–yd. Rushing Game: at GB (9/9/12); 50th Rushing TD: vs. Mia. (12/9/12 – 1–yd. run)

GORE'S CAREER HIGHS

Rushes: Regular Season – 31 (2 times) Last vs. Cle. (10/30/11);

Postseason - 23 vs. GB (1/12/13)

Rushing Yards: Regular Season – 212 vs. Sea. (11/19/06);

Postseason – 119 vs. GB (1/12/13)

Long Rush: Regular Season – 80t vs. Sea. (9/20/09);

Postseason – 42 vs. NO (1/14/12)

Touchdown Rushes: Regular Season – 2 (10 times) Last at Jax.

(10/27/13); Postseason – 2 at Atl. (1/20/13)

Receptions: Regular Season – 11 at Arz. (11/25/07);

Postseason – 7 vs. NO (1/14/12)

Receiving Yards: Regular Season – 102 at KC (9/26/10);

Postseason - 48 vs. GB (1/12/13)

Long Reception: Regular Season – 48 vs. Det. (12/27/09);

Postseason – 45 vs. GB (1/12/13)

TD Receptions: Regular Season – 1 (10 times) Last vs. Phi. (10/10/10) **Combined Yards:** Regular Season – 246 (207 rush, 39 rec.) vs. Sea. (9/20/09); Postseason – 167 (119 rush, 48 rec.) vs. GB (1/12/13)

131

45

8.7

0



KENDALL HUNTER

32

RUNNING BACK

H: 5-7 W: 199

BORN 9.16.88 // TYLER, TX // JOHN TYLER HS, TYLER, TX OKLAHOMA STATE // 3RD YEAR // ACQUIRED D-4 IN '11

endall Hunter has been a key element in the 49ers ground game over the past three seasons. So far this season, he has contributed 219 rushing yards, and has already registered a single-season career-high with 3 rushing touchdowns. After beginning the 2012 season in fine fashion, Hunter's season was cut short by an Achilles injury in the 11th game of the year. Despite the injury, Hunter finished 2012 ranked 3rd on the team with 371 yds. rushing and 2 TDs. His 5.2 yd. rushing average was the 6th-best in the NFL prior to going on Injured Reserve.

// 2013 HIGHLIGHTS

- Hunter capped off a 9 play, 91-yd. drive with a 13-yd. TD run vs. Ind. (9/22). This marked Hunter's 5th career TD and 1st of the season.
- Hunter carried the ball 11 times for 49 yds and 1 TD at StL (9/26), marking the first time in his career that he has tallied rushing TDs in consecutive games.
- Hunter capped off an 18-play, 89-yd. drive with a 6-yd. TD run vs. Arz. (10/13). It was Hunter's 3rd TD of the season and 7th of his career. His 3 TDs this season set a new single-season careerhigh.
- Rushed for a career-high 84 yds. on 9 carries (9.3 avg.) at Jax. (10/27). His previous career-high was 81 yds. vs. Buf. (10/7/12).

// GOLDMINE

- Kendall developed an appreciation for architecture and building at an early age from watching his uncle, Clyde. "He would build and fix things all the time from screen doors to flooring. I loved to help him. When I was 11 or 12, I built our dog, Fat Daddy, his own house."
- Learned to fish from his grandmother, Earline Rollins, at the young age of five at Lake Tyler and Lake Palestine. "I remember her making me bait my own hook with worms when I was five."

	HUNTER'S GAME-BY-GAME																							
2013												2013 Returns												
Date	Орр	W/L	P/S	Rsh	Yds	Avg	Lg	TD	Rec	Yds	TD	Date	Орр	KR	Yds	Avg	Lg	TD	PR	FC	Yds	Avg	Lg	TD
Sep 8	GB	W	1/0	6	24	4.0	23	0	0	0	0	Sep 8	GB	0	0	_	_	0	0	0	0	_	_	0
Sep 15	at Sea	ı L	1/0	1	-7	-7.0	-7	0	0	0	0	Sep 15	at Sea	0	0	_	_	0	0	0	0	_	_	0
Sep 22	Ind	L	1/0	4	14	3.5	13	1	1	4	0	Sep 22	Ind	2	29	14.5	20	0	0	0	0	_	_	0
Sep 26	at StL	W	1/0	11	49	4.5	29t	1	1	9	0	Sep 26	at StL	0	0	_	_	0	0	0	0	_	_	0
Oct 6	Hou	W	1/0	5	29	5.8	13	0	0	0	0	Oct 6	Hou	0	0	_	_	0	0	0	0	_	_	0
Oct 13	Arz	W	1/0	3	11	3.7	6	1	0	0	0	Oct 13	Arz	0	0	_	_	0	0	0	0	_	_	0
Oct 20	at Ten	W	1/0	4	6	1.5	5	0	0	0	0	Oct 20	at Ten	0	0	_	_	0	0	0	0	_	_	0
Oct 27	at Jax	W	1/0	9	84	9.3	41	0	0	0	0	Oct 27	at Jax	0	0	_	_	0	0	0	0	_	_	0
Nov 10	Car	L	1/0	3	8	2.7	11	0	0	0	0	Nov 10	Car	0	0	-	_	0	0	0	0	_	_	0
Nov 17	at NO	L	1/0	4	1	0.3	5	0	0	0	0	Nov 17	at NO	0	0	_	_	0	0	0	0	_	_	0
Nov 25	at Was	S										Nov 25	at Was											
Dec 1	StL											Dec 1	StL											
Dec 8	Sea											Dec 8	Sea											
Dec 15	at TB											Dec 15	at TB											
Dec 23	Atl											Dec 23	Atl											
Dec 29	at Arz											Dec 29	at Arz											
TOTALS			10/0	50	219	4.4	41	3	2	13	0	TOTALS		2	29	14.5	20	0	0	0	0	-	-	0

HUNTER'S CAREER STATISTICS														
					RU	SHING					RE	CEIVING		
YEAR	TEAM	<u>GP</u>	GS	<u>ATT</u>	<u>YDS</u>	AVG	<u>LG</u>	TD		NO	<u>YDS</u>	<u>AVG</u>	<u>LG</u>	<u>TD</u> 0
2011	SF	16	1	112	473	4.2	44	2		16	195	12.2	44	0
2012	SF	11	0	72	371	5.2	26	2		9	60	6.7	12	0
2013	SF	10	0	50	219	4.4	41	3		2	13	6.5	9	0
TOTALS		37	1	234	1,063	4.5	44	7		27	268	9.9	44	0
PLAYOFFS														
					RU	SHING					RE	CEIVING		
YEAR	TEAM	<u>GP</u>	<u>GS</u>	<u>ATT</u>	<u>YDS</u>	<u>AVG</u>	<u>LG</u>	<u>TD</u>		<u>NO</u>	<u>YDS</u>	<u>AVG</u>	<u>LG</u>	<u>TD</u>
2011	SF	2	0	10	54	5.4	18	0		1	13	13.0	13	0
2012	SF	_	-	-	INJUR	ED RESERVE	_	_		-	_	_	_	_
TOTALS		2	0	10	54	5.4	18	0		1	13	13.0	13	0
					KICKOFF RETU	JRNS					PUNT R	ETURNS		
YEAR	TEAM		<u>NO</u>	<u>YDS</u>	<u>AVG</u>	<u>LG</u>	<u>TD</u>	- 1	NO	<u>FC</u>	<u>YDS</u>	<u>AVG</u>	<u>LG</u>	TD 0
2011	SF		6	156	26.0	43	0		0	0	0	0.0	0	0
2012	SF		7	165	23.6	31	0		0	0	0	0.0	0	0
2013	SF		2	29	14.5	20	0		0	0	0	_	_	0
TOTALS			15	350	23.3	43	0		0	0	0	0.0	0	0
PLAYOFFS														
					KICKOFF RETU	JRNS					PUNT R	ETURNS		
YEAR	TEAM		<u>NO</u>	<u>YDS</u>	<u>AVG</u>	<u>LG</u>	<u>TD</u>		NO	<u>FC</u>	<u>YDS</u>	<u>AVG</u>	<u>LG</u>	TD 0
2011	SF		2	40	20.0	25	0		0	0	0	-	-	0
2012	SF		_	_		Jured Resei	RVE –		_	-	_	-	_	_
TOTALS			2	40	20.0	25	0		0	0	0	-	-	0

Additional Statistics:

Fumbles-Lost - 2-2: 1-1 in 2012; 1-1 in 2013 Sacked-Yards Lost: 1-4: 1-4 in 2012

Milestones:

NFL Debut: vs. Sea. (9/11/11); First Start: at Phi. (10/2/11); First Rushing TD: at Cin. (9/25/11 - 7 yd. run)

HUNTER'S CAREER HIGHS

Rushes: 16 at StL (1/1/12) **Rushing Yards:** 84 at Jax. (10/27/13) **Long Rush:** 44 vs. TB (10/9/11)

Rushing TDs: 1 (7 times) Last vs. Arz. (10/14/13)

Receptions: 2 (6 times) Last at StL (1/1/12) Receiving Yards: 62 at Phi. (10/2/11) Long Receptions: 44 at Phi. (10/2/11) Kickoff Returns: 4 vs. Det. (9/16/12) Kickoff Return Yards: 85 vs. Det. (9/16/12)



MIKE IUPATI

77

GUARD

H: 6-5 W: 331

BORN 5.12.87 // AMERICAN SAMOA // WESTERN HS, ANAHEIM, CA IDAHO // 4TH YEAR // ACQUIRED D-1B IN '10

ike lupati has already made a name for himself in just three NFL seasons, having been named First-Team All-Pro and earning a starting spot on the 2012 NFC Pro Bowl roster. A mild-mannered native of American Samoa off the field, lupati plays with a nasty streak on the field. He has started all 58 games, and all five postseason contests, since his rookie year in 2010. Selected 17th overall in the 2010 NFL Draft, Mike lupati showcased his rare combination of size and athleticism as he was named the team's starting left guard during his rookie training camp. He and T Anthony Davis are two of only four members of the 2010 NFL Draft class to start every game from 2010-12 (Jax. DT Tyson Alualu & Sea. S Earl Thomas).

// 2013 HIGHLIGHTS

- Was part of an offensive line that helped amass the 2nd most total net yds. on opening day in 49ers franchise history with 494 yds. (404 passing yds. and 90 rushing yds.) vs. GB (9/8).
- Helped pave the way for 219 yds. rushing at StL (9/26). It marked the first time the 49ers had three different RBs score a rushing TD in the same game since 12/2/01 vs. Buf. (Garrison Hearst, Fred Beasley and Paul Smith).
- The offensive line did not allow a sack on 17 total atts. by QB Colin Kaepernick and QB Colt McCoy at Jax. (10/27). The last time the 49ers did not allow a sack was 11/25/12 at NO. The 49ers also rushed for 221 yds. and 4 TDs on 38 carries at Jax., the most rushing yds. in a game by the team this season. The 4 rushing TDs are tied for the most by any team in a game in the NFL this season [Ten. at StL (11/3); Was. vs. SD (11/3)].

// GOLDMINE

- Growing up in the village of Nuuli in American Somoa, Iupati took English as a second language, but was still way behind the curve when he arrived in the United States prior to his freshman year of high school. When it came time to head to college and pursue a football career, he was behind academically due to the language barrier. Iupati began looking into junior colleges. While at a recruiting barbecue at Ceritos College, he met Johnny Nansen, an assistant coach at Idaho, who later convinced him to sign with the Vandals as a Prop 48. Four years later, Iupati was a first round NFL draft pick.
- When lupati entered the NFL, his hair was very long, reaching
 the middle of his back. He had not cut it since the summer before
 his sophomore year at Idaho. When he returned to the Bay Area
 to begin the 2012 offseason program, he was sporting a buzz cut.
 "I needed a new start and thought now was the right time. I donated my hair to Locks of Love so that some kid would be able to
 make good use of it."
- Mike's brother did all of the tattoos on his arm and leg. All of the art on his body is reflective of Samoan culture. "Some of them are Fala, the centipede, the waves, the ocean, fish. It goes back to what we normally use." The lion on his leg was artwork that Mike liked and asked his brother to put a Polynesian design around it
- Although Mike has not lived in American Samoa for several years, his mother will never let him forget his culture. "My mom was tough on us, but it's discipline. That's why a lot of Polynesians are disciplined when they come to the U.S. You have to always respect your elders. It's our culture."

IUPATI'S CAREER STATISTICS

GAMES/STARTS – **58/58**; 2010 (16/16); 2011 (16/16); 2012 (16/16); 2013 (10/10) **POSTSEASON GAMES/STARTS** – **5/5**; 2011 (2/2); 2012 (3/3)

Milestones:

NFL Debut: at Sea. (9/12/10); First Start: at Sea. (9/12/10)



LaMICHAEL JAMES

23

RUNNING BACK

H: 5-9 W: 195

BORN 10.22.89 // NEW BOSTON, TX // LIBERTY-EYLAU HS, TEXARKANA, TX OREGON // 2ND YEAR // ACQUIRED D-2 IN '12

aMichael James made the most of his opportunities in 2012, after his NFL debut against the Miami Dolphins on December 9. His speed and elusiveness allowed him to tally over 500 all-purpose yards in just four regular season games at running back and kick returner. In college, James became the first two-time consensus All-America selection in Oregon history. In 2011, James led the nation, averaging 150.4 rushing yards per game, and ranked 2nd in the NCAA with 1,805 rushing yards. The recipient of the Doak Walker Award as the nation's top running back in 2010, James became just the third player in Pac-10/12 Conference history to rush for over 5,000 yards in his career.

// GOLDMINE

- One of James' biggest loves is building and restoring classic cars. In his collection, he owns a 1972 Impala, 1977 Chevelle and 1984 Monte Carlo. "It was just something that people do back in Texarkana," he said. "Everybody likes to trick their cars out, and bringing them up from nothing is a big thing there." It's become a hobby that he said relaxes him when he's away from football.
- Away from the gridiron, James has a passion for working in juvenile justice. "Hopefully, I'll be able to work with troubled kids that might not have a great background or a great home front," he said. "Hopefully I can make a difference in their lives."
- LaMichael James grew up in Texarkana, Texas, on the border of Texas and Arkansas. He described it as a tight-knit community with an emphasis on having a family atmosphere. All of his friends lived in the same neighborhood and pushed each other to stay active and involved. "We all played every sport. 'You do it, I do it.' It was one of those type of deals," James said. "That really kept me out of trouble and kept me focused with an eye on the prize." During the 2012 NFL Draft, James was invited to take part in the league's primetime event at New York's Radio City Music Hall, but James opted to stay home in Texarkana and witness the event with all the people he grew up with. "I'm never going to be bigger than the situation," James said. "I never want to turn my back on where I come from. That's where I've been my whole life. The people that have been there for me my whole life and have seen me grow up from a little boy, I wanted to share those moments with them."

								J	AMI	ES' (GAN	ME-BY-	GAME											
2013												2013 Returns												
Date	Opp 1	W/L	P/S	Rsh	Yds	Avg	Lg	TD	Rec	Yds	TD	Date	Орр	KR	Yds	Avg	Lg	TD	PR	FC	Yds	Avg	Lg	TD
Sep 8	GB	W	_	IN	ACTIVE	(Knee)	_	_	_	_	_	Sep 8	GB	_	_	_	ĬΝΑ	ACTIV	/E (Kr	nee)	_	_	_	_
Sep 15	at Sea	L	_	IN	ACTIVE	(Knee)	_	_	_	_	_	Sep 15	at Sea	_	_	_	INA	ACTIV	/E (Kr	nee)	_	_	_	_
Sep 22	Ind	L	_	IN	ACTIVE	(Knee)	_	_	_	_	_	Sep 22	Ind	_	_	_	INA	ACTIV	/E (Kr	nee)	_	_	_	_
Sep 26	at StL	W	1/0	3	0	0.0	1	0	0	0	0	Sep 26	at StL	0	0	_	_	0	Ò	Ó	0	_	_	0
Oct 6	Hou	W	1/0	4	31	7.8	11	0	0	0	0	Oct 6	Hou	1	29	29.0	29	0	0	0	0	_	_	0
Oct 13	Arz	W	_	_	INACTI	/E –	_	_	_	_	_	Oct 13	Arz	_	_	_	IN	ACTI	٧E	_	_	_	_	_
Oct 20	at Ten	W	_	_	INACTI	/E –	_	_	_	_	_	Oct 20	at Ten	_	_	_	IN	ACTI	٧E	_	_	_	_	_
Oct 27	at Jax	W	_	_	INACTI	/E –	_	_	_	_	_	Oct 27	at Jax	_	_	_	IN	ACTI	٧E	_	_	_	_	_
Nov 10	Car	L	1/0	1	-1	-1.0	-1	0	0	0	0	Nov 10	Car	0	0	_	_	0	3	0	35	11.7	18	0
Nov 17	at NO	L	1/0	2	7	3.5	7	0	1	4	0	Nov 17	at NO	0	0	_	_	0	2	0	23	11.5	12	0
Nov 25	at Was											Nov 25	at Was											
Dec 1	StL											Dec 1	StL											
Dec 8	Sea											Dec 8	Sea											
Dec 15	at TB											Dec 15	at TB											
Dec 23	Atl											Dec 23	Atl											
Dec 29	at Arz											Dec 29	at Arz											
TOTALS			4/0	10	37	3.7	11	0	1	4	0	TOTALS		1	29	29.0	29	0	5	0	58	11.6	18	0

					JAMES'	CAREE	R STAT	ISTIC	S					
					RU	SHING					RE	ECEIVING		
YEAR	TEAM	<u>GP</u>	<u>GS</u>	<u>ATT</u>	<u>YDS</u>	<u>AVG</u>	<u>LG</u>	TD		NO	YDS	<u>AVG</u>	<u>LG</u>	TD 0
2012	SF	4	0	27	125	4.6	26	0		3	29	9.7	15	0
2013	SF	4	0	10	37	3.7	11	0		1	4	4.0	4	0
TOTALS		8	0	37	162	4.4	26	0		4	33	8.3	15	0
PLAYOFFS	;													
					RU	SHING					RE	ECEIVING		
YEAR	TEAM	<u>GP</u>	<u>GS</u>	<u>ATT</u>	YDS	<u>AVG</u>	<u>LG</u>	<u>TD</u>		<u>NO</u>	YDS	<u>AVG</u>	<u>LG</u>	TD
2012	SF	3	0	11	65	5.9	15t	1		2	11	5.5	7	TD 0
TOTALS		3	0	11	65	5.9	15t	1		2	11	5.5	7	0
				,	CICKOFF RET	URNS					PUNT R	RETURNS		
YEAR	TEAM		<u>NO</u>	YDS	<u>AVG</u>	<u>LG</u>	<u>TD</u>		NO	<u>FC</u>	YDS	<u>AVG</u>	<u>LG</u>	TD 0
2012	SF		14	417	29.8	62	0		0	0	0	-	-	0
2013	SF		1	29	29.0	29	0		5	0	58	11.6	18	0
TOTALS			15	446	29.7	62	0		5	0	58	11.6	18	0
PLAYOFFS	;													
				ŀ	CICKOFF RET	URNS					PUNT R	RETURNS		
YEAR	TEAM		<u>NO</u>	YDS	<u>AVG</u>	<u>LG</u>	<u>TD</u>		NO	<u>FC</u>	YDS	<u>AVG</u>	<u>LG</u>	TD
2012	SF		7	162	23.1	28	0		0	0	0	-	-	0
TOTALS			7	162	23.1	28	0		0	0	0	-	-	0

Additional Statistics:

Fumbles-Lost: Regular Season 1-0: 1-0 in 2012; Postseason 1-1: 1-1 in 2012

Milestones:

NFL Debut: vs. Mia. (12/9/12)

JAMES' CAREER HIGHS

Rushes: 8 (2 times) Last at NE (12/16/12)
Rushing Yards: 49 vs. Arz. (12/30/12)
Long Rush: 26 vs. Arz. (12/30/12)
Receptions: 2 at Sea. (12/23/12)
Receiving Yards: 15 vs. Mia. (12/9/12)
Long Reception: 15 vs. Mia. (12/9/12)
Kickoff Returns: 6 at Sea. (12/23/12)

Kickoff Return Yards: 172 at Sea. (12/23/12) Kickoff Return Long: 62 at NE (12/16/12) Punt Returns: 3 vs. Car. (11/10/13) Punt Return Yards: 35 vs. Car. (11/10/13) Long Punt Return: 18 vs. Car. (11/10/13)

Total Yards: 201 (15 rush, 14 rec., 172 KR) at Sea. (12/23/12)



TONY JEROD-EDDIE

63

DEFENSIVE TACKLE

H: 6-5 W: 301

BORN 3.29.90 // DeSOTO, TX // DeSOTO HS, DeSOTO, TX TEXAS A&M // 2ND YEAR // ACQUIRED FA IN '12

ony Jerod-Eddie has seen his work load increase with the injury to fellow defensive lineman Ian Williams, registering a career-high 6 tackles in the first game following Williams' injury, and adding his 1st career fumble recovery four days after that, on *Thursday Night Football*. He also became the first 49ers defensive lineman since DT Ray McDonald [at Car. (10/24/10)] to record an interception, picking off Texans QB Matt Schaub vs. Hou. (10/6). Jerod-Eddie was signed by the 49ers as an undrafted free agent in 2012. After spending the first 15 games on the team's practice squad that year, he made his NFL debut against the Arizona Cardinals on December 30. A native of DeSoto, TX, Jerod-Eddie played in 51 games (38 starts) at Texas A&M, earning Second-Team All-Big 12 honors as a senior.

// 2013 HIGHLIGHTS

- Notched 1 tackle and recorded his 1st career FR after LB NaVorro Bowman knocked the ball loose from Rams QB Sam Bradford at StL (9/26). Part of a defense that held the Rams offense to only 18 yds. rushing on 19 carries, the 7th-fewest rushing yds. allowed in a single-game performance in franchise history.
- Registered 3 tackles, 1 PD and tallied his first-career INT, picking
 off QB Matt Schaub vs. Hou. (10/6). His INT marked the first INT
 by a 49ers defensive lineman since DT Ray McDonald returned
 an INT 31 yds. for a TD at Car. (10/24/10).
- Tallied a single-game career-high 7 tackles vs. Car. (11/10).
- Made his 1st career start at NO (11/17).

// GOLDMINE

 Outside of football, Jerod-Eddie stays active fishing, riding fourwheelers and paint-balling. "I'm an outdoorsman." He picked the hobbies up from his family, as he had a fishing pond in his backyard and numerous lakes in his hometown in East Texas.

- After his playing career, Jerod-Eddie plans to get a barber's license and open up his own barber shop. He would also like to continue staying active in athletics. "I'll try to get my Master's degree. I'm still trying to decide if I would like to be a coach. But I want to work in sports, as an academic advisor or athletic director."
- Jerod-Eddie was introduced to football playing for fun during recess and after school with friends at the age of 4. "Being from Texas, we eat and sleep football, and it starts at a young age," Jerod-Eddie said. "I love basketball too, it was my first love." He joined a basketball league in the 4th grade and started playing organized football a year later. "I started in the 5th grade and haven't stopped since," he said.

JEROD-EDDIE'S GAME-BY-GAME

2013														
Date	Орр	W/L	P/S	Tot	Sol	Ast	Sk	Yds	Int	Yds	PD	FF	FR	<u>Yds</u>
Sep 8	GB	W	1/0	1	0	1	0.0	0.0	0	0	0	0	0	0
Sep 15	at Sea	L	_	_	_	IN	ACTI	VE	_	_	_	–	_	_
Sep 22	Ind	L	1/0	6	2	4	0.0	0.0	0	0	0	0	0	0
Sep 26	at StL	W	1/0	1	1	0	0.0	0.0	0	0	0	0	1	0
Oct 6	Hou	W	1/0	3	1	2	0.0	0.0	1	6	1	0	0	0
Oct 13	Arz	W	1/0	3	2	1	0.0	0.0	0	0	0	0	0	0
Oct 20	at Ten	W	1/0	1	0	1	0.0	0.0	0	0	0	0	0	0
Oct 27	at Jax	W	1/0	4	3	1	0.0	0.0	0	0	0	0	0	0
Nov 10	Car	L	1/0	7	4	3	0.0	0.0	0	0	0	0	0	0
Nov 17	at NO	L	1/1	4	1	3	0.0	0.0	0	0	0	0	0	0
Nov 25	at Was													
Dec 1	StL													
Dec 8	Sea													
Dec 15	at TB													
Dec 23	Atl													
Dec 29	at Arz													
TOTALS			9/1	30	14	16	0.0	0.0	1	6	1	0	1	0

JEROD-EDDIE'S CAREER STATISTICS **TACKLES** INTERCEPTIONS **FUMBLES TOT SOL AST SACKS YDS** INT **YDS YDS** YEAR TEAM GP GS LG TD PD FF FR 0 2012 SF 0 0 0 0.0 0 0 0 0 0 0 1 _ 0 2013 SF 30 6 6 0 9 1 14 16 0.0 0 1 0 1 1 0 **TOTALS** 10 30 14 16 0.0 0 6 6 0 1 0

2012

PLAYOFFS

TACKLES									INTERCEPTIONS					FUMBLES			
YEAR	TEAM	<u>GP</u>	GS	<u>TOT</u>	<u>SOL</u>	AST	SACKS	<u>YDS</u>	INT	YDS	<u>LG</u>	<u>TD</u>	<u>PD</u>	FF	FR	YDS	
2012	SF	0	0	0	0	0	0.0	0	0	-	-	0	0	0	0	0	
TOTALS		0	0	0	0	0	0.0	0	0	_	_	0	0	0	0	0	

Milestones:

NFL Debut: vs. Arz. (12/30/12); First Start: at NO (11/17/13); First FR: at StL (9/26/13 – QB Sam Bradford); First INT: vs. Hou. (10/6 – QB Matt Schaub)

JEROD-EDDIE'S CAREER HIGHS

Total Tackles: 7 vs. Car. (11/10/13) **Solo:** 4 vs. Car. (11/10/13) **Assists:** 4 vs. Ind. (9/22/13) **Son Trancisco 49ers** Fumble Recoveries: 1 at StL (9/26/13) Interceptions: 1 vs. Hou. (10/6/13) Passes Defensed: 1 vs. Hou. (10/6/13)



COLIN KAEPERNICK

7

QUARTERBACK

H: 6-4 W: 230

BORN 11.3.87 // MILWAUKEE, WI // PITMAN HS, TURLOCK, CA NEVADA // 3RD YEAR // ACQUIRED D-2 IN '11

olin Kaepernick quickly grew into one of the most exciting and explosive players in the NFL after taking over the reins of the 49ers offense in week 11 of the 2012 season and has since continued that trend in 2013, setting the 49ers franchise record for most passing yards in a season opener, when he threw for 412 yards against the Packers. Gifted with a rocket arm, blazing speed, killer instincts and poise beyond his years, Kaepernick guided the 49ers to the NFC Championship and a berth in Super Bowl XLVII in just his 10th career start, the 3rd fewest of any starting Super Bowl QB. In 2012, he went 7-3 as a starter and posted a QB rating of 90.0-or-better in 8 of the 10 games started. Kaepernick also tallied 3 rushes of 50-or-more yards, including the postseason, and had 22 completions of at least 25 yards. He set the all-time single-game rushing record (regular or postseason) for a QB with 181 yards against the Green Bay Packers in the NFC Divisional Playoff game.

// CAREER HIGHLIGHTS

 In his first career postseason start, set the NFL single-game rushing record (regular season and playoffs) by a QB with 181 yds. vs. GB (1/12/13). It was also the 49ers single-game postseason rushing record.

MOST SINGLE-GAME RUSHING YARDS BY A QUARTERBACK IN NFL REGULAR SEASON & POSTSEASON HISTORY Player Date Opp. Yds.

	<u>Player</u>	<u>Date</u>	<u>Орр.</u>	Yds.
1.	Colin Kaepernick, SF		vs. GB	181
2.	Michael Vick, Atl.	12/1/2002	at Min.	173
3.	Michael Vick, Atl.	11/26/2006	vs. NO	166
4.	Tobin Rote, GB	11/18/1951	at Chi.	150
5.	Michael Vick, Atl.	12/7/2003	vs. Car.	141

- His 56-yd. TD run vs. GB (1/12/13) was the longest run by a 49ers QB in franchise history (regular season and playoffs).
- Recorded the two longest runs by a QB in 49ers regular season history with 50-yd. runs in consecutive weeks [at StL (12/2/12), TD vs. Mia. (12/9/12)], surpassing QB Steve Young's 49-yd. TD run vs. Min. (10/30/88).
- Set the 49ers franchise record for most passing yds. in a season opener, as he completed 27 of 39 atts. for 412 yds., 3 TDs and a QB rating of 129.4 vs. GB (9/8/13). The previous mark was set by QB Steve Young, who threw for 363 yds. vs. NYJ (9/6/98).
- Rushed for 415 yds. in 2012, the t-5th highest single-season total by a QB in 49ers history.
- Super Bowl XLVII marked his 10th NFL start. His 9 starts entering the game were the 3rd-fewest for a starting QB entering a Super Bowl. (NYG Jeff Hostetler 6; LAN Vince Ferragamo 7).
- Kaepernick's 412 passing yds. vs. GB (9/8/13) are the 11th most in a single-game in franchise history. He is the first to surpass the 400-yd. passing mark since QB Tim Rattay [417 yds. vs. Arz. [10/10/04)].

// 2013 HIGHLIGHTS

- Set the 49ers franchise record for most passing yds. in a season opener, as he completed 27 of 39 atts. for 412 yds., 3 TDs and a QB rating of 129.4 vs. GB (9/8). The previous mark was set by QB Steve Young, who threw for 363 yds. vs. NYJ (9/6/98).
- Kaepernick's 412 passing yds. vs. GB (9/8) are the 11th most in a single-game in franchise history. He is the first to surpass the 400-yd. passing mark since QB Tim Rattay [417 yds. vs. Arz. [10/10/04]].

	KAEPERNICK'S GAME-BY-GAME																
2013																Total	Pct.
<u>Date</u>	Орр	W/L	P/S	Att	<u>Cmp</u>	Pct	Yds	TD	Int	Lg	Sk/Yds	Rtg	Rsh	Yds	TD	Net Yds.	<u>Offense</u>
Sep 8	GB	W	1/1	39	27	69.2	412	3	0	43	2/8	129.4	7	22	0	426	86.2
Sep 15	at Sea	L	1/1	28	13	46.4	127	0	3	19	3/20	20.1	9	87	0	194	93.8
Sep 22	Ind	L	1/1	27	13	48.1	150	0	1	30	3/11	49.9	7	20	0	159	62.6
Sep 26	at StL	W	1/1	23	15	65.2	167	2	0	42	2/16	115.7	3	11	0	162	43.8
Oct 6	Hou	W	1/1	15	6	40.0	113	1	0	64t	1/6	89.0	1	14	0	121	42.6
Oct 13	Arz	W	1/1	29	16	55.2	252	2	1	61t	2/14	92.9	4	18	0	256	66.1
Oct 20	at Ten	W	1/1	21	13	61.9	199	0	0	29	2/3	93.2	11	68	1	264	75.6
Oct 27	at Jax	W	1/1	16	10	62.5	164	1	0	43	0/0	117.7	7	54	2	218	54.8
Nov 10	Car	L	1/1	22	11	50.0	91	0	1	14	6/45	42.0	4	16	0	62	41.1
Nov 17	at NO	L	1/1	31	17	54.8	127	2	1	17	3/12	72.9	3	25	0	140	71.4
Nov 25	at Was																
Dec 1	StL																
Dec 8	Sea																
Dec 15	at TB																
Dec 23	Atl																
Dec 29	at Arz																
TOTALS			10/10	251	141	56.2	1,802	11	7	64t	24/135	81.8	56	335	3	2002	64.8

// 2013 HIGHLIGHTS (CONTINUED)

- Completed a 64-yd. TD pass to TE Vernon Davis vs. Hou. (10/6), marking the longest completion of his career.
- Connected on 13 of 21 atts. for 199 yds. and registered a passer rating of 93.2 at Ten. (10/20). The 49ers improved to 9-0 when Kaepernick has a passer rating of 90.0 or higher (min. 10 atts.). He also rushed for 68 yds. and 1 TD on 11 carries.
- Completed 10 of 16 passes for 164 yds. with 1 TD and registered a passer rating of 117.7 at Jax. (10/27). The 49ers are 10-0 when Kaepernick has a passer rating of 90.0 or higher (min. 10 atts.). He also added 7 carries for 54 yds. (7.7 avg.) and 2 TDs, marking his first career game with 2 rushing TDs.
- With Kaepernick and RB Frank Gore each registering 2 rushing TDs at Jax. (10/27), it marked the first time the 49ers had a QB and RB each run for 2 TDs in the same game since 10/1/61 (QB Billy Kilmer 2 TDs and HB-FB J.D. Smith 2 TDs). The last time it happened in the NFL was on 11/9/03 (SD QB Doug Flutie 2 TDs and RB LaDainian Tomlinson 2 TDs). The 4 rushing TDs against the Jaguars are tied for the most by any team in the NFL this season [Ten. at StL (11/3); Was. vs. SD (11/3)].

// GOLDMINE

- In July of 2013, Colin held his first annual Against All Odds golf tournament at Del Rio Country Club in Modesto, CA to benefit Camp Taylor, a camp for children with heart defects. The inaugural event raised over \$200,000 to assist children and their families through Camp Taylor.
- In the summer of 2010, Colin was drafted by the Chicago Cubs in the 2009 MLB Draft and was offered \$30,000 to go to Arizona for a month and throw a few bullpen sessions. Looking ahead to his senior season as Nevada's quarterback, he declined the offer saying, "What would that say about me as a leader of the team?"
- One of Colin's hobbies and favorite activities off the field is collecting and watching movies. "I own around 250 movies," said Colin. His favorites are no surprise, action and comedy, specifically the movie Step Brothers. What might be a surprise to some people, is the 6-4, 250 lb QB also enjoys watching cartoons and Disney movies. "Some movies I own that most people wouldn't think I like are The Incredibles, Finding Nemo, Despicable Me and How To Train Your Dragon."
- Even as a 4th grade student at Dutcher Elementary School in Turlock, CA, Colin knew he was going to play for the 49ers. In a letter that students had to write to their future selves, that despite his small stature at the time, Colin saw something special in himself. He wrote, "I'm 5-2, 91 lbs and a good athlete. I think in 7 seven years i will be between 6 ft. to 6-4, 140 lbs. I hope I go to a good college in football, then go to the pros and play on the Niners or the Packers, even if they aren't good in seven years."

Niners or the Packers, even if they aren't good in seven years."												ars.							
					K	AEPER	NICK'S	CAR	EER	STAT	ISTI	CS							
	PASSING											RUSHING							
YEAR	TEAM	<u>GP</u>	<u>GS</u>	ATT	<u>CMP</u>	PCT	YDS	TD	<u>INT</u>	<u>LG</u>	<u>SK</u>	LST	RTG	ATT	YDS	AVG	<u>LG</u>	<u>TD</u>	
2011	SF	3	0	5	3	60.0	35	0	0	19	0	0	81.3	2	-2	-1.0	-1	0	
2012	SF	13	7	218	136	62.4	1,814	10	3	57	16	112	98.3	63	415	6.6	50t	5	
2013	SF	10	10	251	141	56.2	1,802	11	7	64t	24	135	81.8	56	335	6.0	28	3	
TOTALS		26	17	474	280	59.1	3,651	21	10	64t	40	247	89.4	121	748	6.2	50t	8	
PLAYOF	FS																		
								PASSIN	G							RUSHING			
YEAR	TEAM	<u>GP</u>	<u>GS</u>	ATT	CMP	PCT	YDS	TD	<u>INT</u>	<u>LG</u>	<u>SK</u>	LST	RTG	ATT	YDS	AVG	<u>LG</u>	<u>TD</u>	
2011	SF	0	0	0	0	-	0	0	0	0	0	0	-	0	0	-	0	TD 0	
2012	SF	3	3	80	49	61.3	798	4	2	45	5	32	100.9	25	264	10.6	56t	3	
TOTALS		3	3	80	49	61.3	798	4	2	45	5	32	100.9	25	264	10.6	56t	3	

Additional Statistics:

Fumbles–Lost: Regular Season 14–6: 9–2 in 2012; 5–4 in 2013; Postseason 1–0: 1–0 in 2012

Milestones:

NFL Debut: at Phi. (10/2/11); **First Rushing TD:** at NYJ (9/30/12); **First Career Start:** vs. Chi. (11/19/12); **First Passing TD:** vs. Chi. (11/19/12 – 3–yd. pass to TE Vernon Davis); **300–yd. Passing Game:** 1, vs. GB (9/8/13 – 412 yds.); **400–yd. Passing Game:** 1, vs. GB (9/8/13 – 412 yds.)

KAEPERNICK'S CAREER HIGHS

Passes Attempted: Regular Season - 39 vs. GB (9/8/12); Postseason - 31 vs. GB (1/12/13)

Completions: Regular Season -27 vs. GB (9/8/13); Postseason -17 vs. GB (1/12/13)

Completion Percentage: Regular Season – 78.3 (18 of 23) vs. Mia. (12/9/12); Postseason – 76.2 (16 of 21) at Atl (1/20/13)

Passing Yards: Regular Season – 412 vs. GB (9/8/13); Postseason – 302 vs. Bal. (2/3/13)

Long Pass: Regular Season – 64t vs. Hou. (10/6/13); Postseason – 45 vs. GB (1/12/13)

QB Rating: Regular Season –133.1 vs. Chi. (11/19/12); Postseason – 127.7 at Atl (1/20/13)

Passing Touchdowns: Regular Season -4 at NE (12/16/12); Postseason -2 vs. GB (1/12/13)

Rushes: Regular Season – 11 at Ten. (10/20/13); Postseason – 16 vs. GB (1/12/13)

Rushing Yards: Regular Season – 87 at Sea. (9/15/13); Postseason – 181 vs. GB (1/12/13)

Long Rush: Regular Season – 50 (2 times) Last vs. Mia. (12/9/12); Postseason – 56t vs. GB (1/12/13)

Rushing Touchdowns: Regular Season -2 at Jax. (10/27/13); Postseason -2 vs. GB (1/12/13)



DANIEL KILGORE

67

GUARD/CENTER

H: 6-3 W: 308

BORN 12.18.87 // KINGSPORT, TN // DOBYNS-BENNETT HS, KINGSPORT, TN APPALACHIAN STATE // 3RD YEAR // ACQUIRED D-5 IN '11

ntering his third professional season, Daniel Kilgore has contributed to the 49ers offense in short-yardage and goal line packages since being selected by the team in the 5th round of the 2011 NFL Draft. A college tackle, he was moved to the interior of the offensive line by the 49ers and began to learn both center and guard positions. After appearing in just one contest in 2011, Kilgore played in all 16 regular season and all three postseason contests for the 49ers in 2012. While football is Kilgore's main obligation at the moment, he aspires to be a coach and special education teacher following his NFL career.

// 2013 HIGHLIGHTS

- Was part of an offensive line that helped amass the 2nd most total net yds. on opening day in 49ers franchise history with 494 yds. (404 passing yds. and 90 rushing yds.) vs. GB (9/8).
- Helped pave the way for 219 net yds. rushing at StL (9/26). It
 marked the first time the 49ers had three different RBs score
 a rushing TD in the same game since 12/2/01 vs. Buf. (Garrison
 Hearst, Fred Beasley and Paul Smith).
- The offensive line did not allow a sack on 17 total atts. by QB Colin Kaepernick and QB Colt McCoy at Jax. (10/27). The last time the 49ers did not allow a sack was 11/25/12 at NO. The 49ers also rushed for 221 yds. and 4 TDs on 38 carries at Jax., the most rushing yds. in a game by the team this season. The 4 rushing TDs are tied for the most by any team in a game in the NFL this season [Ten. at StL (11/3); Was. vs. SD (11/3)].

KILGORE'S CAREER STATISTICS

GAMES/STARTS – 27/0; 2011 (1/0); 2012 (16/0); 2013 (10/0) **POSTSEASON GAMES/STARTS – 3/0;** 2011 (0/0); 2012 (3/0)

Milestones:

NFL Debut: vs. Pit. (12/19/11)

// GOLDMINE

• As Daniel was preparing for the NFL Draft in spring 2011, he was also serving as a student-teacher at Hardin Park Elementary School working with special-education students in adaptive physical education classes. The day following his graduation from Appalachian State, Daniel hosted a field trip for his special-education students at ASU. The field trip included a tour of the school's athletic facilities, activities in the Sofield Family Indoor Practice Facility, lunch on the club level of the Appalachian Athletics Center and taking in a few innings of the Appalachian State-Western Carolina baseball game. While football is Daniel's next chapter in life, he aspires to be a coach and special-education teacher following his NFL career. "I'm very happy that I was drafted, but I absolutely love working with these kids," said Daniel. "I have had a great student-teaching experience and I know when my NFL career is over, I will get to work in another field that I love and that is working with special-education students and coaching."



MARCUS LATTIMORE

38

RUNNING BACK

H: 5-11 W: 221

BORN 10.29.91 // DUNCAN, SC // JAMES F. BYNES HS, DUNCAN, SC SOUTH CAROLINA // ROOKIE // ACQUIRED D-4B IN '13

n just three seasons at South Carolina, Marcus Lattimore etched his name in Gamecock annals, setting the school record for most career rushing TDs (38) and total TDs (41). He also ranked 6th in school history with 2,677 rushing yards and 4th with 555 carries. Lattimore, a three-time All-SEC honoree, was also named SEC Freshman of the Year in 2010, after rushing for a school-record 17 TDs.

// 2013 HIGHLIGHTS

• Placed on the Reserve/NFI List on 8/27.

// GOLDMINE

Lattimore began working with South Carolina's Medicaid program, called Charleston's First Choice by Select Heath, which encourages teenagers and young adults to visit doctors for regular checkups. He's hoping to raise awareness for people to eat healthy, live an active lifestyle and visit the doctor regularly. Marcus recorded 7,500 personalized telephone messages for First Choice members to teach them about the new initiative.

// TRANSACTIONS

Originally the second of two 4th-round (131st overall) draft choices by SF in 2013.

// COLLEGE

Played in 29 games (28 starts) and registered 2,677 rushing yds. and 38 TDs on 555 carries, while adding 77 recepts. for 767 yds. and 3 TDs. Set the school record with 38 rushing TDs and 41 total TDs. As a junior, played in 9 games (8 starts) and earned honorable mention All-SEC honors from the Associated Press. Led the team with 662 rushing yds. on 143 carries and 11 TDs, while adding 26 recepts. for 173 yds. In 2011, named Second-Team All-SEC by the AP. Started all 7 games in which he appeared, rushing for 818 yds. and 10 TDs on 163 carries. Also tallied 19 recepts. for 182 yds. and 1 TD. As a freshman, earned First-Team All-America, First-Team All-SEC, SEC Freshman of the Year honors. Also named the NCAA Freshman of the Year by The Sporting News. Started all 13 games and lead the Gamecocks with 1,197 rushing yds. and 17 TDs on 249 carries. His 17 rushing TDs set the school single-season record, while his 1,197 rushing yds. set the school's freshman record and ranked 3rd in school history. Also added 29 recepts. for 412 yds. and 2 TDs.

// PERSONAL

- Was a member of the SEC Fall Academic Honor Roll in 2011.
- Attended James F. Bynes (Duncan, SC) HS and was rated the nation's best RB by Scout.com and Rivals.com.
- Rushed for 6,375 yds. and scored 104 TDs during his high school career.
- Was named to Parade Magazine's 47th annual All-American High School Football Team, selected South Carolina's Mr. Football, was a two-time Associated Press All-State honoree and the state's Gatorade Player of the Year, as a senior.
- Claims to be an excellent bowler.
- Born Marcus Lattimore (10/29/91) in Duncan, SC.
- Majored in public health.



ANDY LEE

4

PUNTER

H: 6-2 W: 180

BORN 8.11.82 // WESTMINSTER, SC // WEST OAK HS, WESTMINSTER, SC PITTSBURGH // 10TH YEAR // ACQUIRED D-6A IN '04

aving mastered the constant challenge of punting through the unpredictable weather conditions of Candlestick Park, four-time All-Pro Andy Lee is making his case as one of the best punters in NFL history. He has the third-highest net average (39.5) and fourth-highest gross punting average (46.1) in NFL history. Since being selected in the 6th-round of the 2004 NFL Draft, he has earned Pro Bowl honors in three of the past six seasons ('07, '09, '11). In 2011, Lee posted a net punting average of 44.0, setting the NFL single-season record. He followed it up with a 43.2 net average in 2012, the 3rd-highest single-season total in NFL history, on his way to earning his 4th AP All-Pro selection. He is the franchise leader in punts, punting yardage, gross average, touchbacks, punts downed inside



the 20 and net average. Lee was rewarded for his efforts with a six-year contract extension on 5/23/12, keeping him with the club through 2018.

// CAREER HIGHLIGHTS

- Ranks 3rd all-time in highest net avg. (39.4) and 4th all-time in gross punting avg. (46.1) in NFL history.
- Set the NFL single-season record in net punting avg. (44.0) in 2011. The previous record was held by Oak. P Shane Lechler (43.9 - 2009). Followed up with a 43.2 net punting avg. in 2012, 3rd best single season avg. in NFL history.
- Since 2007, Lee ranks 1st in the NFL in net (41.2), and 2nd in the NFL in gross avg. (48.0) and punts downed inside the 20 (199).
- Set an NFL record in 2007 with 42 punts downed inside the 20, and ranked 2nd in the NFL with a 47.3 gross avg. and 41.0 net avg.
- Ranks 1st in franchise history in punts (844), yds. (38,926), gross avg. (46.1), punts inside the 20 (261) and net avg. (39.5)
- Was the first 49ers rookie punter since 1957 to lead the league for the longest punt (81 yds.) of the year, in 2004.

// 2013 HIGHLIGHTS

• Lee helped the 49ers dominate the field-position battle in the team's road victory at StL (9/26). He tallied 7 punts for 383 yds., giving him the 3rd best gross avg. (54.7) in the NFL this season, and tied the NFL season-high in net avg. (52.0). He also pinned the Rams inside their own 20-yd. line twice.

// GOLDMINE

- Andy is considered a 'hometown hero' by his native Westminster, SC. The town mayor, Rusty Cater, presented Andy with a key to the city and a declaration commemorating "Andy Lee Day" on July 12, 2008.
- Andy never attended an NFL game growing up in South Carolina. Even when he went on to become a standout punter on the collegiate level at the University of Pittsburgh, he was still a stranger to live NFL action. The first professional game he ever witnessed in person was as a player with the 49ers in 2004. In fact, Andy didn't even set out to play football at all. "I was more of a baseball guy growing up. I actually wanted to be a Major League Baseball player. I played quarterback in 8th grade, and the coach asked, 'Who wants to try out for the punting position?' I didn't know you were supposed to spiral a punt, or turn it over, or any of that."

			LEE'	56	AME	-BA-	GAM	E			
2013											
Date	Орр	W/L	P/S	No	Yds	Avg	Net	TB	In20	Lg	Blk
Sep 8	GB	W	1/0	5	236	47.2	38.2	1	1	56	0
Sep 15	at Sea	L	1/0	4	196	49.0	36.3	1	0	60	0
Sep 22	Ind	L	1/0	7	305	43.6	38.4	1	2	62	0
Sep 26	at StL	W	1/0	7	383	54.7	52.0	0	2	60	0
Oct 6	Hou	W	1/0	4	195	48.8	43.8	0	1	60	0
Oct 13	Arz	W	1/0	6	288	48.0	41.7	1	3	58	0
Oct 20	at Ten	W	1/0	6	280	46.7	43.5	1	3	58	0
Oct 27	at Jax	W	1/0	1	61	61.0	45.0	0	0	61	0
Nov 10	Car	L	1/0	7	341	48.7	39.4	0	1	60	0
Nov 17	at NO	L	1/0	7	346	49.4	48.7	0	3	55	0
Nov 25	at Was										
Dec 1	StL										
Dec 8	Sea										
Dec 15	at TB										
Dec 23	Atl										
Dec 29	at Arz										
TOTALS			10/0	54	2,631	48.7	42.9	5	16	62	0

2013 Media Guide

				LEE'	S CARE	ER STAT	ISTICS					
YEAR	TEAM	<u>G</u>	<u>NO</u>	<u>YDS</u>	AVG	RET	<u>YDS</u>	NET	<u>TB</u>	<u>IN 20</u>	<u>LG</u>	BLK
2004	SF	16	96	3,990	41.6	51	445	35.3	8	25	81	0
2005	SF	16	107	4,447	41.6	62	471	36.3	3	15	58	1
2006	SF	16	81	3,625	44.8	35	462	36.8	9	22	66	0
2007	SF	16	105	4,968	47.3	53	402	41.0	13	42	74	0
2008	SF	16	66	3,155	47.8	39	364	39.0	9	13	82	1
2009	SF	16	99	4,711	47.6	57	495	41.0	8	30	64	0
2010	SF	16	91	4,203	46.2	54	483	38.2	12	34	64	0
2011	SF	16	78	3,970	50.9	39	315	44.0	9	28	68	1
2012	SF	16	67	3,226	48.1	36	249	43.2	4	36	66	0
2013	SF	10	54	2,631	48.7	29	214	42.9	5	16	62	0
TOTALS	•	154	844	38,926	46.1	455	3,900	39.5	80	261	82	3
PLAYOF	FS											
YEAR	TEAM	<u>G</u>	<u>NO</u>	YDS	AVG	RET	YDS	NET	<u>TB</u>	<u>IN 20</u>	<u>LG</u>	BLK
2011	SF	2	18	851	47.3	9	84	41.5	1	7	63	0

7

16

Additional Statistics:

SF

Special Teams Tackles – 6: 2004 (1), 2005 (1), 2006 (2), 2009 (1), 2010 (1)

9

27

443

1,294

2012

TOTALS

NFL Debut: vs. Atl. (9/12/04); First punt inside-20: vs. Atl. (9/12/04); 100th punt inside-20: vs. TB (12/23/07); 200th punt Inside-20: vs. StL (12/4/11); 100th Career game: at Atl. (10/3/10); 600th Career punt: vs. Den. (10/31/10).

49.2

47.9

LEE'S CAREER HIGHS

Punts: Regular Season – 10 vs. Sea. (9/30/07); Postseason - 10 vs. NYG (1/22/12)

3

5

Gross Average: 59.6 vs. Sea. (9/11/11)

Net Average: 54.2 vs. Sea. (9/11/11) Long Punt: 82 vs. NE (10/5/08) Inside-20: 5 vs. StL. (10/4/09)

34

118

41.0

41.3

2

3

3

10

62

63

0

0

Farewell Candlestick San Francisco 49ers



COREY LEMONIER

96

LINEBACKER

H: 6-3 W: 255

BORN 11.19.91 // HIALEAH, FL // HIALEAH HS, HIALEAH, FL AUBURN // ROOKIE // ACQUIRED D-3 IN '13

orey Lemonier had a penchant for pressuring the quarter-back at Auburn University and continues to uphold that reputation in the NFL. Lemonier sacked Cardinals QB Carson Palmer in the end zone vs. Arizona (10/13), recording his first career sack and first career safety. He finished his Tigers career ranked 7th in school history with 17.0 career sacks. A two-time All-SEC honoree, he led the team in sacks (9.5) and pressures (15) as a sophomore and also paced the Tigers with 12 pressures, in 2012.

// 2013 HIGHLIGHTS

- Made his NFL debut vs. GB (9/8).
- Recorded 4 tackles and 1 PD at StL (9/26). Part of a defense that held the Rams offense to only 18 yds. rushing on 19 carries, the 7th-best single-game defensive rushing performance in franchise history.
- Lemonier recorded his 1st career sack and 1st career safety, bringing down Cardinals QB Carson Palmer in the end zone vs. Arz. (10/13). He also registered his 1st career FF, jarring the ball loose from Arz. RB Alfonso Smith. The fumble was picked up by LB NaVorro Bowman, and the turnover led to a 44-yd. FG by K Phil Dawson.

// GOLDMINE

Corey has traveled to Haiti multiple times, where both of his parents were born. During recent hurricanes and earthquakes in Haiti, a few members of Corey's family, on his father's side, were hit hard, but they all remained safe. When the Lemonier's moved to Florida, many sports, including football, were new to them. Corey started out watching football and basketball on television. He played hoops through his sophomore year of high school before switching to football when he was a junior.

LEMONIER'S GAME-BY-GAME

2013														
<u>Date</u>	Орр	W/L	P/S	Tot	Sol	Ast	Sk	Yds	Int	Yds	PD	FF	FR	<u>Yds</u>
Sep 8	GB	W	1/0	0	0	0	0.0	0.0	0	0	0	0	0	0
Sep 15	at Sea	L	1/0	1	0	1	0.0	0.0	0	0	0	0	0	0
Sep 22	Ind	L	1/0	0	0	0	0.0	0.0	0	0	0	0	0	0
Sep 26	at StL	W	1/0	4	3	1	0.0	0.0	0	0	1	0	0	0
Oct 6	Hou	W	1/0	0	0	0	0.0	0.0	0	0	0	0	0	0
Oct 13	Arz	W	1/0	3	3	0	1.0	4.0	0	0	1	1	0	0
Oct 20	at Ten	W	1/0	2	1	1	0.0	0.0	0	0	0	0	0	0
Oct 27	at Jax	W	1/0	2	0	2	0.0	0.0	0	0	1	0	0	0
Nov 10	Car	L	1/0	0	0	0	0.0	0.0	0	0	0	0	0	0
Nov 17	at NO	L	1/0	0	0	0	0.0	0.0	0	0	0	0	0	0
Nov 25	at Was													
Dec 1	StL													
Dec 8	Sea													
Dec 15	at TB													
Dec 23	Atl													
Dec 29	at Arz													
TOTALS			10/0	12	7	5	1.0	4.0	0	0	3	1	0	0

Special Teams Tackles: 4

						LEM0	NIER'S	CAREEF	R STAT	FISTIC	S					
	TACKLES INTERCEPTIONS FUMBLES															
YEAR	TEAM	<u>GP</u>	GS	<u>TOT</u>	<u>SOL</u>	<u>AST</u>	SACKS	YDS	INT	YDS	<u>LG</u>	<u>TD</u>	<u>PD</u>	FF	FR	YDS
2013	SF	10	0	12	7	5	1.0	4.0	0	0	_	_	3	1	0	0
TOTALS		10	0	12	7	5	1.0	4.0	0	0	_	_	3	1	0	0

Additional Statistics:

Special Teams Tackles - 4: 2013 (4)

Milestones:

NFL Debut: vs. GB (9/8/13); First Sack: vs. Arz. (10/13/13 – QB Carson Palmer); First FF: vs. Arz. (10/13/13 – RB Alfonso Smith); First Safety: vs. Arz. (10/13/13 – QB Carson Palmer)

LEMONIER'S CAREER HIGHS

Total Tackles: 4 at StL. (9/26/13) **Solo:** 3 (2 times) Last vs. Arz. (10/13/13);

Assists: 2 at Jax. (10/27/13)

Sacks: 1.0 vs. Arz. (10/13/13) **Forced Fumbles:** 1 vs. Arz. (10/13/13)

Passes Defensed: 1 (3 times) Last at Jax. (10/27/13)



JOE LOONEY

78

GUARD

H: 6-3 W: 315

BORN 8.31.90 // LAKE WORTH, FL // LAKE WORTH HS, LAKE WORTH, FL WAKE FOREST // 2ND YEAR // ACQUIRED D-4 IN '12

oe Looney spent his rookie season in an understudy role, learning the nuances of the NFL game from his veteran linemates. The 49ers 4th round pick (117th overall) in the 2012 NFL draft, he focused on learning the center and guard positions. A four-year starter at left guard for Wake Forest, he was a Second-Team All-ACC selection, in 2011. In each of his last two collegiate seasons, Looney graded out as the team's highest-rated offensive lineman.

LOONEY'S CAREER STATISTICS

GAMES/STARTS - 0/0; 2012 (0/0); 2013 (0/0) **POSTSEASON GAMES/STARTS - 0/0;** 2012 (0/0)

// GOLDMINE

• Joe was a member of Athletes in Action at Wake Forest. AIA is a Christian ministry on campus that is geared towards athletes of all sports. "We had meetings every Tuesday night and we would sing and listen to sermons," said Joe. "It's just amazing." Joe eventually joined the Servant Leadership Team after a life-changing event. "I went to the AIA Ultimate Training Camp that they have in Colorado." Athletes received Biblical perspective on topics like motivation, attitude, persevering through tough times, and winning and losing. "It was a pretty amazing experience and it just changed my life."



MARIO MANNINGHAM

82

WIDE RECEIVER

H: 6-0 W: 185

BORN 5.25.86 // WARREN, OH // WARREN G. HARDING HS, WARREN, OH MICHIGAN // 6TH YEAR // ACQUIRED FA IN '12

ario Manningham returns for his second season with the 49ers after being sidelined for the first nine weeks of the 2013 regular season. He was activated from the Reserve/PUP List on November 4. Manningham has proven to be a reliable target and big-play threat throughout his five NFL seasons. After joining the 49ers during the 2012 free agency period, he posted 42 receptions for 449 yards and 1 TD before being placed on the Injured Reserve list in Week 16. Manningham originally entered the league as a 3rd-round draft pick by the New York Giants in 2008. In four seasons with the Giants, Manningham recorded 160 receptions for 2,315 yards and 18 touchdowns.

// 2013 HIGHLIGHTS

- Placed on the Reserve/PUP List on 8/27.
- Activated from the Reserve/PUP List on 11/4.

	MAI	וואא	NGH	AM'S	GAME-B	Y-GA	ME	
2013								
Date	Орр	W/L	P/S	Rec	Yds	Avg	Lg	TD
Sep 8	GB	W	_	_	RESERVE/PUP	_	_	_
Sep 15	at Sea	L	_	_	RESERVE/PUP	_	_	_
Sep 22	Ind	L	_	_	RESERVE/PUP	_	_	_
Sep 26	at StL	W	_	_	RESERVE/PUP	_	_	_
Oct 6	Hou	W	_	_	RESERVE/PUP	_	_	_
Oct 13	Arz	W	_	_	RESERVE/PUP	_	_	_
Oct 20	at Ten	W	_	_	RESERVE/PUP	_	_	_
Oct 27	at Jax	W	_	_	RESERVE/PUP	_	_	_
Nov 10	Car	L	1/1	3	30	10.0	14	0
Nov 17	at NO	L	1/1	1	8	8.0	8	0
Nov 25	at Was							
Dec 1	StL							
Dec 8	Sea							
Dec 15	at TB							
Dec 23	Atl							
Dec 29	at Arz							
Totals			2/2	4	38	9.5	14	0

				MA	NNINGH	AM'S CA	AREER	STATIST	ICS				
					R	ECEIVING				R	USHING		
YEAR	TEAM	<u>GP</u>	<u>GS</u>	NO	YDS	<u>AVG</u>	<u>LG</u>	<u>TD</u>	ATT	YDS	<u>AVG</u>	<u>LG</u>	<u>TD</u>
2008	NYG	7	0	4	26	6.5	11	0	1	-12	-12.0	-12	0
2009	NYG	14	10	57	822	14.4	49	5	0	0	_	_	0
2010	NYG	16	8	60	944	15.7	92t	9	1	2	2.0	2	0
2011	NYG	12	10	39	523	13.4	47t	4	0	0	_	_	0
2012	SF	12	10	42	449	10.7	40	1	3	64	21.3	29	0
2013	SF	2	2	4	38	9.5	14	0	0	0	_	_	0
TOTALS		63	40	206	2,802	13.7	92t	19	5	54	10.8	29	0
PLAYOFFS	5												
					R	ECEIVING				R	USHING		
YEAR	TEAM	<u>GP</u>	<u>GS</u>	NO NO	YDS	<u>AVG</u>	<u>LG</u>	<u>TD</u>	<u>ATT</u>	YDS	<u>AVG</u>	<u>LG</u>	<u>TD</u>
2008	NYG	0	0	0	0	_	-	0	0	0	-	-	0
2011	NYG	4	2	13	189	14.5	38	3	0	0	_	_	0
2012	SF	-	_	_	INJU	RED RESERV	VE (KNEE)	-	_	-	-	-	_
TOTALS		4	2	13	189	14.5	38	3	0	0	_	_	0

Additional Statistics:

Fumble - Lost - 3-3: 1-1 in 2009, 1-1 in 2010, 1-1 in 2012

Special Teams Tackles - 2: 2008 (2)

Milestones:

NFL Debut: vs. Sea. (10/5/08); **First Start:** vs. Was. (9/13/09); **50th Game:** at GB (9/9/12); **First Reception:** vs. Sea. (10/5/08 – 6–yd. pass from QB Eli Manning); **First TD Reception:** vs. Was. (9/13/09 – 30–yd. pass from QB Eli Manning); **100–yd. Games:** 5, Last at Was. (1/2/11 – 101 yds.)

MANNINGHAM'S CAREER HIGHS

Receptions: 10 (2 times) Last vs. Dal. (11/14/10) Receiving Yards: 150 at Dal. (9/20/09) Long Reception: 92t at Was. (1/2/11) TD Receptions: 2 vs. Phi. (12/19/10) Rushes: 1 (5 times) Last vs. NYG (10/7/12) Rushing Yards: 29 vs. Det. (9/16/12) Long Rush: 29 vs. Det. (9/16/12)



LUKE MARQUARDT

61

TACKLE

H: 6-8 W: 315

BORN 3.23.90 // SAMMAMISH, WA // SKYLINE HS, SAMMAMISH, WA AZUSA PACIFIC // ROOKIE // ACQUIRED FA IN '13

L uke Marquardt enters his 1st NFL season, after being signed by the 49ers as an undrafted rookie free agent. Marquardt joins the 49ers and instantly becomes one of the most physically intimidated figures on the team, stepping in at six feet eight inches tall and weighing 315 pounds, adding depth to San Francisco's offensive line.

// 2013 HIGHLIGHTS

• Placed on the Reserve/NFI List on 8/27.

// TRANSACTIONS

Originally signed as an undrafted free agent by SF on 5/7/13.

// COLLEGE

Saw action in 30 games (25 starts) during his career at Azusa Pacific. In 2012, did not play due to injury. In 2011, started all 12 games and earned First-Team NAIA All-Independent honors. As a sophomore, started all 10 games at tackle. In 2009, played in 8 games (3 starts). Began his career as a tight end, before making the transition to tackle.

// PERSONAL

- Attended Skyline (Sammamish, WA) HS, where he played football and basketball.
- Majored in physical education.
- Born (3/23/90) in Sammamish, WA.



COLT McCOY

2

QUARTERBACK

H: 6-1 W: 215

BORN 9.5.86 // TUSCOLA, TX // JIM NED HS, TUSCOLA, TX TEXAS // 4TH YEAR // ACQUIRED TRADE IN '13

olt McCoy joined the 49ers via trade during the 2013 offseason after spending his first three NFL seasons with the Cleveland Browns. McCoy brings exceptional leadership qualities and valuable NFL experience (21 career starts), to a young and talented quarterback position group. McCoy left the University of Texas with the most wins of any starting quarterback in NCAA history, posting a 45-8 record.

// GOLDMINE

- Growing up in a family full of athletes, McCoy has always been surrounded by competition and sports, "We have a pretty athletic family. My dad was a coach all growing up, he actually coached me and my brothers. My mom was an athlete, she played basketball. So, that was just kind of in our nature, we were always competing, always playing. It didn't matter what sport, whatever sport it was time to play that's what we were playing. So, I think that instilled a lot of things in me at a young age, working hard, competing and giving all you got. All those small little lessons you learn growing up, that was really grounded throughout my childhood."
- During the past few years, McCoy has taken a special interest in helping raise awareness and funds for Scott and White Children's Hospital in central Texas, "When I was in college, once a week I would go and spend time at the local children's hospital. I would just hang out and spend time with the kids and the families, and even though they couldn't come to the games on Saturdays, I would just take them a jersey and some Longhorn gear and do my best to put a smile on their face. So, that's pretty close to my heart. When I graduated college I teamed up with the Scott and White Hospital, who was in the process of raising money to build a big children's hospital for central Texas, that would be a place for all kids in central Texas to get the treatment and service they need. They asked me to be a part of that and I jumped on it. It has been a wonderful thing for me and for my family to just be able to support them and help raise money for the hospital. It's currently open and we are treating tons of kids in the central Texas area, and it's been nothing but a positive thing. I'm proud to be a part of it."

							1	ИсС О	Y'S G	AME-	BY-GAI	ME					
2013 Date	Орр	W/L	P/S	Att	Cmp	Pct	Yds	TD	Int	Lg	Sk/Yds	Rtg	Rsh	Yds	TD	Total Net Yds.	Pct. Offense
Sep 8	GB	W	_	_	_	_	_	_	DID	NOT PLA	·Υ –	_	_	_	_	_	_
Sep 15	at Sea	L	_	_	_	_	_	_	DID	NOT PLA	·Υ –	_	_	_	_	_	-
Sep 22	Ind	L	-	_	_	_	_	_	DID	NOT PLA	·Υ –	_	_	_	_	_	_
Sep 26	at StL	W	1/0	0	0	_	0	0	0	_	0/0	_	0	0	0	0	0.0
Oct 6	Hou	W	1/0	0	0	_	0	0	0	_	0/0	_	3	-3	0	-3	-1.1
Oct 13	Arz	W	-	_	_	_	_	_	DID	NOT PLA	Y –	_	_	_	_	_	_
Oct 20	at Ten	W	-	_	_	_	_	_	DID	NOT PLA	·Υ –	_	_	_	_	_	_
Oct 27	at Jax	W	1/0	1	1	100.0	13	0	0	13	0/0	118.8	0	0	0	13	3.3
Nov 10	Car	W	-	_	_	_	_	_	DID	NOT PLA	۱Y –	_	_	_	_	_	_
Nov 17	at NO	L	-	_	_	_	_	_	DID	NOT PLA	۱Y –	_	_	_	_	_	_
Nov 25	at Was	3															
Dec 1	StL																
Dec 8	Sea																
Dec 15	at TB																
Dec 23	Atl																
Dec 29	at Arz																
TOTALS			3/0	1	1	100.0	13	0	0	13	0/0	118.8	3	-3	0	10	0.3

2013 Media Guide

						McC(DY'S CA	REE	R STA	TIST	ICS							
								PASSIN	G							RUSHING	ì	
YEAR	R TEAM GP GS ATT CMP PCT YDS TD INT LG SK LST RTG															AVG	<u>LG</u>	<u>TD</u>
2010	CLE	8	8	222	135	60.8	1,576	6	9	47	23	132	74.5	28	136	4.9	18	1
2011	CLE	13	13	463	265	57.2	2,733	14	11	56	32	173	74.6	61	212	3.5	20	0
2012	CLE	3	0	17	9	52.9	79	1	0	21	4	25	85.2	4	15	2.7	15	0
2013	SF	3	0	1	1	100.0	13	0	0	13	0	0	118.8	3	-3	-1.0	-1	0
TOTALS		27	21	703	410	58.3	4,401	21	20	56	59	330	74.9	96	360	3.9	20	1

Additional Statistics:

Fumbles–Lost – 12–2: 1–0 in 2010, 11–2 in 2011 **Receptions–Yds. – 2–8:** 1–13 in 2010, 1–(–5) in 2011

Milestones

NFL Debut: at Pit. (10/17/10); First Career Start: at Pit. (10/17/10); First Passing TD: at Pit. (10/17/10 – 12–yd. pass to TE Ben Watson)

McCOY'S CAREER HIGHS

Passes Attempted: 61 vs. Ten. (10/2/11) Completions: 40 vs. Ten. (10/2/11) Passing Yards: 350 vs. Ten. (10/2/11) Long Pass: 56 vs. Cin. (9/11/11) QB Rating: 132.6 at Cin. (12/19/10) Touchdowns: 2 (5 times) Last at Cin. (11/27/11)
Rushes Attempted: 9 vs. Sea. (10/23/11)
Rushing Yards: 39 at Jax. (11/21/10)
Long Rush: 20 at Cin. (11/27/11)



KEVIN McDERMOTT

47

LONG SNAPPER

H: 6-4 W: 234

BORN 1.12.90 // NASHVILLE, TN // ENSWORTH HS, NASHVILLE, TN UCLA // ROOKIE // ACQUIRED FA IN '13

evin McDermott takes over the long-snapping duties for the 49ers after beating out 14-year veteran, Brian Jennings, during the preseason. McDermott, an undrafted rookie, enters his 1st season in the NFL out of UCLA. He was a two-time honorable mention Academic All Pac-12 selection as a Bruin.

McDERMOTT'S CAREER STATISTICS

GAMES/STARTS - 10/0; 2013 (10/0)

Milestones:

NFL Debut: vs. GB (9/8/13)

// 2013 HIGHLIGHTS

 Made his 49ers debut vs. GB (9/8), flawlessly snapping for five Andy Lee punts, three Phil Dawson FG atts. and four XP atts.

// GOLDMINE

- While back home in Nashville, TN, Kevin gained valuable work experience that most members of the media can relate to. "I use to work at a local TV station in Nashville, TN, WKRN Channel 2 News. I worked at the assignment desk and would make cold calls to police stations to see if there was anything to report."
- McDermott, at one time, was also a man of music, and had a
 unique attribute that made him a valuable member of the band.
 "I don't anymore, but from about 6th grade through the 10th
 grade I use to play the tuba. I was the only kid big enough in my
 high school to carry the tuba."



RAY McDONALD

91

DEFENSIVE TACKLE

H: 6-3 W: 290

BORN 9.2.84 // PAHOKEE, FL // GLADES CENTRAL HS, BELLE GLADE, FL FLORIDA // 7TH YEAR // ACQUIRED D-3B IN '07

Ray McDonald has been a formidable force for opposing offensive lines to deal with over the last three seasons, having started 40 of 42 regular season games in that span. In 2012, McDonald played a significant role on the defense, posting a career-high in tackles (106) while adding 2.5 sacks and a forced fumble. A model of determination and resiliency, he has missed just three games to injury during his five-year career, after having overcome multiple significant knee injuries while in college. Over the past four seasons, he is one of only eight NFL defensive linemen to score at least two touchdowns. The 49ers grabbed McDonald as a 3rd-round pick (97th overall) in 2007. After earning a starting role at LDE in 2011, he was rewarded with a 5-year contract extension on July 29, 2011.

// CAREER HIGHLIGHTS

- Recorded his first career TD after scooping up a QB Kyle Boller fumble on the Rams 11-yd. line, returning it for the score vs. StL (10/4/09).
- Registered his first career INT and returned it 31 yds. for a TD at Car. (10/24/10).

// 2013 HIGHLIGHTS

- Notched a career-high 14 tackles at Sea. (9/15).
- McDonald recorded 5 tackles at StL (9/26). Part of a defense that held the Rams offense to only 18 yds. rushing on 19 carries, the 7th-best single-game defensive rushing performance in franchise history.
- Tallied 4 tackles and 1.0 sack vs. Hou. (10/6), bringing down Texans QB Matt Schaub in the 3rd qtr.

// GOLDMINE

- McDonald's durability and toughness earned him the 49ers Hazeltine Iron Man and Blue Collar Defensive Player of the Year Awards for the 2012 season. During the year, McDonald started all 16 games and recorded 2.5 sacks, while taking on constant double teams to free up his teammates. The Hazeltine Iron Man Award is given annually to the most courageous and inspirational defensive player as voted upon by the defensive coaches.
- Ray comes from an athletic family as his father, Ray Sr., played wide receiver for the Florida Gators in the mid-80s and was featured on the cover of Sports Illustrated (Nov. 11, 1985) after catching both scores in a 14-10 victory at Auburn in 1985. Ray's grandfather, Willie McDonald, played running back at Bethune Cookman and his uncle was a cornerback at UCF. Ray didn't have strong aspirations of playing football professionally until later in high school, when his father began to prepare him for the pro game. "He didn't really push me into playing football when I was growing up, but I told him I really wanted to take off with football. So he dedicated his whole year to working me out."

- Ray has had his share of success growing up playing football.
 While in high school, he won a state championship four straight
 years, and then a national title at Florida, but still strives to
 achieve the ultimate prize of an NFL championship. "I have indi vidual goals, but it all comes down to winning. I come from a win ning tradition. All I'm missing out on is an NFL Championship."
- Since the 2008 offseason, Ray has looked for other ways to improve himself as a pass rusher. He has been boxing with the 49ers strength and conditioning staff in order to add more moves to his pass rushing repertoire. "It's something that I can add to my tray with hand-eye coordination. It helps with my endurance and my hand placement and I have enough force to knock someone off balance."
- Despite entering the NFL with great concerns regarding the health of his knees, which hurt his draft stock and forced him to be selected in the 3rd round in 2007, McDonald has missed just two games in his five-year career to injury.

McDONALD'S GAME-BY-GAME

2013														
Date	Орр	W/L	P/S	Tot	Sol	Ast	Sk	Yds	Int	Yds	PD	FF	FR	Yds
Sep 8	GB	W	1/1	9	7	2	0.5	1.5	0	0	0	0	0	0
Sep 15	at Sea	L	1/1	14	9	5	0.0	0.0	0	0	0	0	0	0
Sep 22	Ind	L	1/1	7	5	2	0.0	0.0	0	0	0	0	0	0
Sep 26	at StL	W	1/1	5	3	2	0.0	0.0	0	0	0	0	0	0
Oct 6	Hou	W	1/1	4	3	1	1.0	6.0	0	0	0	0	0	0
Oct 13	Arz	W	1/1	2	1	1	0.0	0.0	0	0	0	0	0	0
Oct 20	at Ten	W	1/1	3	1	2	0.0	0.0	0	0	0	0	0	0
Oct 27	at Jax	W	1/1	7	6	1	0.0	0.0	0	0	0	0	0	0
Nov 10	Car	L	1/1	2	2	0	0.0	0.0	0	0	0	0	0	0
Nov 17	at NO	L	_	_	_	IN	ACTI\	/E (Ar	ıkle)	_	_	–	-	_
Nov 25	at Was													
Dec 1	StL													
Dec 8	Sea													
Dec 15	at TB													
Dec 23	Atl													
Dec 29	at Arz													
TOTALS			9/9	53	37	16	1.5	7.5	0	0	0	0	0	0

						McD01	NALD'S	CAREE	R STA	TISTIC	S					
<u> </u>					TACKLES						NTERCEP	TIONS		F	UMBLES	3
YEAR	TEAM	<u>GP</u>	<u>GS</u>	<u>TOT</u>	SOL	<u>AST</u>	SACKS	YDS	INT	YDS	<u>LG</u>	<u>TD</u>	<u>PD</u>	FF	FR	YDS
2007	SF	9	0	11	4	7	1.0	6.0	0	0	-	0	0	0	0	0
2008	SF	15	9	58	28	30	1.0	5.0	0	0	_	0	5	0	0	0
2009	SF	16	0	29	12	17	3.0	19.0	0	0	-	0	0	0	2	11t
2010	SF	16	0	57	23	34	0.0	0.0	1	31	31t	1	2	0	0	0
2011	SF	15	15	93	51	42	5.5	35.5	0	0	_	0	2	2	1	0
2012	SF	16	16	106	57	49	2.5	15.5	0	0	_	0	1	1	0	0
2013	SF	9	9	53	37	16	1.5	7.5	0	0	_	0	0	0	0	0
TOTALS		96	49	407	212	195	14.5	88.5	1	31	31t	1	10	3	3	11t

PLAYOFFS

					TACKLES					ll ll	NTERCEP	TIONS		F	UMBLES	3
YEAR	TEAM	<u>GP</u>	GS	<u>TOT</u>	<u>SOL</u>	AST	SACKS	<u>YDS</u>	<u>INT</u>	YDS	<u>LG</u>	<u>TD</u>	PD	FF	FR	YDS
2011	SF	2	2	11	7	4	2.5	19.5	0	0	-	0	0	1	0	0
2012	SF	3	3	23	15	8	1.0	5.0	0	0	_	0	0	0	0	0
TOTALS		5	5	34	22	12	3.5	24.5	0	0	_	0	0	1	0	0

Additional Statistics:

Blocked Field Goals - 2: 2008 (1 vs. Phi., 10/12/08), 2009 (1 at Min. 9/27/09)

Blocked Extra Points - 1: 2009 (1 vs. Arz., 12/14/09)

TDs - 2: 2009 [11-yd. fumble return vs. STL (10/4/09)], 2010 [31-yd. INT return at Car. (10/24/10)]

Safeties - 1: 2012 (1 vs. Chi., 11/19/12)

Milestones:

NFL Debut: vs. Bal. (10/7/07); First Start: vs. Arz. (9/7/08); First Sack: Regular Season – vs. TB (12/23/07 – QB Jeff Garcia); Postseason – vs. NYG (1/22/12 – QB Eli Manning); First FR: vs. StL (10/4/09 – QB Kyle Boller); First FF: Regular Season – vs. StL (12/4/11 – QB A. J. Feeley); Postseason – vs. NYG (1/22/12 – QB Eli Manning); First Blocked FG: vs. Phi. (10/12/08 – 54–yd. att. by K David Akers); First Blocked PAT: vs. Arz. (12/14/09 – K Neil Rackers); First Safety: vs. Chi. (11/19/12 – G Chilo Rachal); First Multi–Sack Game: 2.0 – at NE (12/16/12 – QB Tom Brady)

McDONALD'S CAREER HIGHS

Total Tackles: Regular Season – 14 at Sea. (9/15/13);

Postseason - 9 vs. NYG (1/22/12)

Solo: Regular Season – 9 at Sea. (9/15/13);

Postseason – 6 vs. NYG (1/22/12)

Assists: 5 (3 times) Last at Sea. (9/15/13) **Passes Defensed:** 2 at Det. (10/16/11)

Sacks: Regular Season – 2.0 at NE (12/16/12);

Postseason - 2.5 vs. NYG (1/22/12)

Forced Fumbles: Regular Season – 1 (3 times) Last vs. Arz. (12/30/12);

Postseason – 1 vs. NYG (1/22/12)

Fumble Recoveries: 1 (3 times) Last at Arz. (12/11/11)



VANCE McDONALD

89

TIGHT END

H: 6-4 W: 267

BORN 6.13.90 // BEAUMONT, TX // EAST CHAMBERS HS, WINNIE, TX RICE // ROOKIE // ACQUIRED D-2B IN '13

two-time First-Team All-Conference USA selection, Vance McDonald made his mark as both a blocker and a receiver at Rice University. He finished his collegiate career ranked in the top 10 in receptions (7th), receiving yards (6th) and TDs (t-5th) in school history. In 2010, McDonald was named the recipient of the George R. Brown Award, given to the Owls top receiver.

// 2013 HIGHLIGHTS

Made his 49ers debut vs. GB (9/8), notching his first career recept. on a 25-yd. pass from QB Colin Kaepernick.

// GOLDMINE

- Vance grew up in Winnie, Texas, which was discovered to have a
 large oilfield and currently has about 3,500 residents. "We have
 three stop lights and any fast food restaurant you can possibly
 imagine and a bunch of hotels," McDonald said to describe Winnie. "It's a place for truckers to stop off and get some rest and
 a bite to eat driving off to Louisiana. The whole town is just one
 highway. Everyone knows everyone's business."
- McDonald spent draft day at home in Winnie with his family and closest family friends. "It was a big thing for the small town," he said. When 49ers head coach Jim Harbaugh called, McDonald slipped into his parents room and jokingly didn't tell the rest of his family that the 49ers were on the other line until he got off the phone. "They kept asking me, 'Who is it? Who is it?' It was just an unbelievable time, surrounded by the people that I care about most. It was finally here," McDonald said. "The people I was around made it that much better."

 Growing up, Vance spent a lot of his time at the Drake Plantation in Winnie, a large open land full of wildlife such as ducks, geese and deer, which his uncle owned. He went fishing, caught crawfish and rode four-wheelers. "I loved just being an outdoorsman," he said. "It's a big agricultural town."

	М	CDO	NAL	D'S G/	AME-R	Y-GAME		
2013								
<u>Date</u>	Орр	W/L	P/S	Rec	Yds	Avg	Lg	TD
Sep 8	GB	W	1/0	1	25	25.0	25	0
Sep 15	at Sea	L	1/0	1	19	19.0	19	0
Sep 22	Ind	L	1/1	1	6	6.0	6	0
Sep 26	at StL	W	1/1	1	9	9.0	9	0
Oct 6	Hou	W	1/0	0	0	_	_	0
Oct 13	Arz	W	1/0	1	7	7.0	7	0
Oct 20	at Ten	W	1/0	1	20	20.0	20	0
Oct 27	at Jax	W	1/0	0	0	_	_	0
Nov 10	Car	L	1/0	0	0	_	_	0
Nov 17	at NO	L	1/0	1	10	10.0	10	0
Nov 25	at Was							
Dec 1	StL							
Dec 8	Sea							
Dec 15	at TB							
Dec 23	Atl							
Dec 29	at Arz							
Totals	·		10/2	7	96	13.7	25	0

					BONIAL										
				M	CDUNAL	D'S CAR	REER S	TATISTIC	JS						
	RECEIVING RUSHING														
YEAR	TEAM	<u>GP</u>	<u>GS</u>	NO NO	YDS	<u>AVG</u>	<u>LG</u>	<u>TD</u>	<u>ATT</u>	<u>YDS</u>	<u>AVG</u>	<u>LG</u>	<u>TD</u>		
2013	SF	10	2	7	96	13.7	25	0	0	0	-	_	0		
TOTAI	LS	10	2	7	96	13.7	25	0	0	0	_	_	0		

Milestones:

NFL Debut: vs. GB (9/8/13); First Start: vs. Ind. (9/22/13); First Reception: vs. GB (9/8/13 – 25–yd. pass from QB Colin Kaepernick)

McDONALD'S CAREER HIGHS

Receptions: 1 (7 times) Last at NO (11/17/13)

Receiving Yards: 25 vs. GB (9/8/13)

Long Reception: 25 vs. GB (9/8/13)



BRUCE MILLER

49

FULLBACK

H: 6-2 W: 248

BORN 8.6.87 // CANTON, GA // WOODSTOCK HS, WOODSTOCK, GA CENTRAL FLORIDA // 3RD YEAR // ACQUIRED D-7A IN '11

hen Bruce Miller was drafted by the 49ers in the 7th round (211th overall) of the 2011 draft, he immediately made the transition from standout college defensive end to NFL fullback. The Woodstock, GA, native caught on so quickly that he earned a starting role by Week 3 of his rookie season and has missed just one game since his entering the league. Just over halfway through the 2013 regular season, Miller has already set single-season career-highs in both receptions and receiving yards. A two-time Conference USA Defensive Player of the Year, Miller led all active collegiate players during his time at Central Florida with 35.5 sacks.

// 2013 HIGHLIGHTS

- Was the lead blocker, paving the way for 219 net yds. rushing at StL (9/26), and also added 3 recepts. for 22 yds. It marked the first time the 49ers had three different RBs score a rushing TD in the same game since 12/2/01 vs. Buf. (Garrison Hearst, Fred Beasley and Paul Smith).
- Set a career-high with 56 rec. yds. at Jax. (10/27). He hauled in a 43-yd. recept. on the first pass of the game, setting a new career-long. His previous career-long came on a 30-yd. TD recept. at Was. (11/6/11).
- Has already set single-season career-highs in both recepts. [16] and rec. yds. [176].

// GOLDMINE

• Miller hopes to go back and coach his high school's football team. He said high school is the most crucial time where athletes need good coaches. "There's a big development stage between freshman and senior year of high school," he said. "Many important parts of kids' lives happen in that time. When you get to college, pretty much what you come in with is what you have. It'd be fun to be a part of." However, Miller described himself as a late bloomer who really developed athletically in college rather than in high school. "My coaches were very influential and played a big role in my life."

- Bruce wasn't the most highly recruited player coming out of high school. In fact, saying he was under the radar was an understatement; Bruce wasn't even on the radar. UCF defensive coordinator Dave Huxtable, however, was evaluating other Georgia players and noticed Bruce on film. "He was playing tight end," Huxtable said. "Running and catching balls and making players miss. He was on the kickoff cover team and he was the first one down there on the kickoff cover team plays. Then I got to watch him play basketball. He's a 6-2 center, but he's underneath there just battling on the boards. He's a special guy." Huxtable was one of Bruce's major influences in becoming the two-time Conference USA Defensive Player of the Year. "He played a huge roll for me," said Bruce. "I always looked at him for motivation and help. I went to Coach Hux because of the bond we made during recruiting and then playing for him at linebacker."
- Miller has been one of the 49ers most active players at community events in the Bay Area. "They're a lot of fun to take part in," he said. "Just having something to give and talking to people is my favorite part."

MILLER'S GAME-BY-GAME 2013 Date W/L P/S Rsh Yds Avg TD Rec Yds TD 0 0 2 24 Sep 8 GB W 1/1 0 0 at Sea L 1/1 0 0 0 2 22 0 Sep 15 Sep 22 Ind L 1/1 0 0 0 1 10 0 22 Sep 26 at StL W 1/1 0 0 0 3 0 W 0 1 4 Oct 6 Hou 1/1 0 0 0 3 W 2 3.0 0 1 0 Oct 13 Arz 1/1 6 11 0 Oct 20 at Ten W 1/1 1 1 1.0 1 1 9 0 Oct 27 at Jax W 1/1 0.0 0 2 56 0 0 Nov 10 1/1 0 0 1 10 0 L 2 0 at NO 0 R Nov 17 1/1 at Was Nov 25 Dec 1 StL Dec 8 Sea Dec 15 at TB Dec 23 Atl Dec 29 at Arz **TOTALS** 10/10 176 1.8

Special Teams Tackles: 4

2013 Media Guide

					MILLER	'S CARE	ER ST	ATISTIC:	S				
						RUSHING				R	ECEIVING		
YEAR	TEAM	<u>GP</u>	<u>GS</u>	ATT	<u>YDS</u>	<u>AVG</u>	<u>LG</u>	<u>TD</u>	NO NO	YDS	<u>AVG</u>	<u>LG</u>	<u>TD</u>
2011	SF	15	8	4	8	2.0	3	0	11	83	7.5	30t	1
2012	SF	16	13	5	18	3.6	9	0	12	84	7.0	26	0
2013	SF	10	10	4	7	1.8	3	0	16	176	11.0	43	0
TOTALS		41	31	13	33	2.5	9	0	39	343	8.8	43	1
PLAYOFFS	5												
						RUSHING				R	ECEIVING		
YEAR	TEAM	<u>GP</u>	<u>GS</u>	ATT	YDS	<u>AVG</u>	<u>LG</u>	<u>TD</u>	NO NO	YDS	<u>AVG</u>	<u>LG</u>	<u>TD</u>
2011	SF	2	1	0	0	-	_	0	1	16	16.0	16	0
2012	SF	3	2	0	0	_	_	0	0	0	_	_	0
TOTALS		5	3	0	0	-	-	0	1	16	16.0	16	0

Additional Statistics:

Special Teams Tackles: Regular Season – 26: 2011 (7); 2012 (15); 2013 (4); Postseason – 3: 2011 (3)

Fumble - Lost - 1-0: 1-0 in 2011

Milestones:

NFL Debut: vs. Sea. (9/11/11); **First Start:** at Cin. (9/25/11); **First Reception:** Regular Season – at Cin. (9/25/11 – 11–yd. pass from QB Alex Smith); **Postseason** – vs. NO (1/14/12 – 16–yd. pass from QB Alex Smith); **First TD Reception:** at Was. (11/6/11 – 30–yd. pass from QB Alex Smith)

MILLER'S CAREER HIGHS

Rushes: 2 (2 times) vs. Arz. (10/14/13) **Rushing Yards:** 9 vs. Buf. (10/7/12) **Long Rush:** 9 vs. Buf. (10/7/12)

Receptions: 4 at Cin. (9/25/11)
Receiving Yards: 56 at Jax. (10/27/13)
Long Receptions: 43 at Jax. (10/27/13)
TD Receptions: 1 at Was. (11/6/11)



NICK MOODY

LINEBACKER

H: 6-1 W: 236

BORN 1.29.90 // WYNCOTE, PA // ROMAN CATHOLIC HS, PHILADELPHIA, PA FLORIDA STATE // ROOKIE // ACQUIRED D-6 IN '13

ick Moody began his collegiate career at safety before making the transition to linebacker. As a senior, he helped the Seminoles lead the nation in yards allowed per play (3.86) and rank second in total defense (254.1 yards per game). In 2012, Moody received the Don Powell Award as the unsung hero on defense and was the co-recipient of the Defensive Warrior Award, given by FSU the strength and conditioning staff.

// 2013 HIGHLIGHTS

- Made his NFL debut vs. GB (9/8).
- Activated from the Injured Reserve/Designated for Return List on 11/12.

// GOLDMINE

- Head coach Jim Harbaugh lives by the 'Blue Collar' work ethic, which happens to be the same way of thinking as the Moody family, "My family instilled the mentality, that if you want something you have to work for it and go get it, nobody owes you you anything."
- One of his hobbies includes staying in touch with the latest rap music, "I try to keep up with the newest music every day. Meek Mill and Young Jeezy are my two favorite artists right now."

		M	OOD	Y'S	GA	ME	E-B	Y-G	A	ИE				
2013	_													
<u>Date</u>	Орр	W/L	P/S	Tot	Sol	<u>Ast</u>	Sk	Yds	Int	Yds	PD	FF	FR	<u>Yds</u>
Sep 8	GB	W	1/0	0	0	0	0.0	0.0	0	0	0	0	0	0
Sep 15	at Sea	L	INJU	JRED	RES	ERVE	/DES	SIGNA	TED	FOR	RETU	JRN	_	_
Sep 22	Ind	L	INJU	JRED	RES	ERVE	/DES	SIGNA	TED	FOR	RETU	JRN	_	_
Sep 26	at StL	W	INJU	JRED	RES	ERVE	/DES	SIGNA	TED	FOR	RETU	JRN	_	_
Oct 6	Hou	W	INJU	JRED	RES	ERVE	/DES	SIGNA	TED	FOR	RETU	JRN	_	_
Oct 13	Arz	W	INJU	JRED	RES	ERVE	/DES	SIGNA	TED	FOR	RETU	JRN	_	_
Oct 20	at Ten	W	INJU	JRED	RES	ERVE	/DES	SIGNA	TED	FOR	RETU	JRN	_	_
Oct 27	at Jax	W	INJU	JRED	RES	ERVE	/DES	SIGNA	TED	F0R	RETU	JRN	_	_
Nov 10	Car	L	INJU	JRED	RES	ERVE	/DES	SIGNA	TED	FOR	RETU	JRN	_	_
Nov 17	at NO	L	_	_	_	IN	ACTI	VE	-	_	_	-	_	_
Nov 25	at Was													
Dec 1	StL													
Dec 8	Sea													
Dec 15	at TB													
Dec 23	Atl													
Dec 29	at Arz													
TOTALS			1/0	0	0	0	0.0	0.0	0	0	0	0	0	0

						MOC	DY'S CA	AREER S	STATI	STICS						
					TACKLES					II	NTERCEP	TIONS		F	UMBLES	5
YEAR	TEAM	<u>GP</u>	<u>GS</u>	TOT	<u>SOL</u>	<u>AST</u>	SACKS	YDS	INT	YDS	<u>LG</u>	<u>TD</u>	PD	FF.	FR	YDS
2013	SF	1	0	0	0	0	0.0	0.0	0	0	-	_	0	0	0	0
TOTALS		1	0	0	0	0	0.0	0.0	0	0	_	_	0	0	0	0

Milestones:

NFL Debut: vs. GB (9/8/13)

Farewell Candlestick San Francisco 49ers



DARRYL MORRIS

40

CORNERBACK

H: 5-10 W: 188

BORN 9.4.90 // SAN ANTONIO, TX // WARREN HS, WARREN, TX TEXAS STATE // ROOKIE // ACQUIRED FA IN '13

arryl Morrris joined the 49ers as an undrafted free agent in 2013 out of Texas State and spent the first three weeks of the season on the 49ers practice squad before being promoted to the active roster on September 24, 2013. Blessed with natural speed, Morris looks to add depth and quickness to the cornerback position and contribute on special teams.

// 2013 HIGHLIGHTS

• Made his NFL debut and recorded his 1st special teams tackle at StL (9/26).

// GOLDMINE

- Morris was a very versatile athlete growing up in San Antonio, Texas. He played baseball, basketball, football, track and soccer. Out of those sports, two stood out to him. "Once I got to high school it was pretty much football and track," said Morris. The 49ers are happy with Morris' choice.
- Morris established a hard work ethic early on in his life. He became a lifeguard at SeaWorld during his sophomore year of high school. "I did that for one summer, it was fun," said Morris. "A lot of my friends did that too."
- Friends and family often called Morris by his nickname, D.J. The "J" stands for Junior as his father is Darryl Morris Sr.

		M	ORF	RIS'	GA	ME	-B	Y-G	A۱	1E				
2013														
Date	Орр	W/L	P/S	Tot	Sol	Ast	Sk	Yds	Int	Yds	PD	FF	FR	Yds
Sep 8	GB	W	_	PR	ACTI	CE S	QUAI)	-	_	_	-	_	_
Sep 15	at Sea	L	_	PR	ACTI	CE S	QUAI)	-	_	_	-	_	_
Sep 22	Ind	L	_	PR	ACTI	CE S	QUAI)	-	_	_	-	_	_
Sep 26	at StL	W	1/0	0	0	0	0.0	0.0	0	0	0	0	0	0
Oct 6	Hou	W	1/0	0	0	0	0.0	0.0	0	0	0	0	0	0
Oct 13	Arz	W	1/0	0	0	0	0.0	0.0	0	0	0	0	0	0
Oct 20	at Ten	W	1/0	0	0	0	0.0	0.0	0	0	0	0	0	0
Oct 27	at Jax	W	1/0	0	0	0	0.0	0	0	0	0	0	0	0
Nov 10	Car	L	1/0	0	0	0	0.0	0	0	0	0	0	0	0
Nov 17	at NO	L	1/0	0	0	0	0.0	0	0	0	0	0	0	0
Nov 25	at Was													
Dec 1	StL													
Dec 8	Sea													
Dec 15	at TB													
Dec 23	Atl													
Dec 29	at Arz											L		
TOTALS			7/0	0	0	0	0.0	0.0	0	0	0	0	0	0

Special Teams Tackles: 6

						MOF	RRIS' CA	REER S	STATIS	STICS						
	TACKLES INTERCEPTIONS FUMBLES															
YEAR	TEAM	<u>GP</u>	GS	TOT	SOL	AST	SACKS	YDS	INT	YDS	<u>LG</u>	TD	PD	FF	FR	YDS
2013	SF	7	0	0	0	0	0.0	0.0	0	0	_	0	0	0	0	0
TOTALS		7	0	0	0	0	0.0	0.0	0	0	_	0	0	0	0	0

Additional Statistics:

Special Teams Tackles - 6: 2013 (6)

Milestones:

NFL Debut: at StL (9/26/13)



LAWRENCE OKOYE

98

DEFENSIVE LINE

H: 6-6 W: 304

BORN 10.6.91 // CROYDON, ENGLAND NO COLLEGE // ROOKIE // ACQUIRED FA IN '13

awrence Okoye had never put on a pair of shoulder pads until he arrived in Santa Clara, CA at the 49ers training facility for rookie mini-camp in July. Referred to as, "an Adonis of a man" by head coach Jim Harbaugh, Okoye is an Olympic athlete, holding the British discuss record, with a throw of 68.24 meters. Okoye opened eyes at the NFL Super Regional Combine at Cowboys Stadium this past April, prompting the 49ers to sign him as an undrafted rookie free agent and giving him a chance to translate his athleticisim into production on the football field.

// 2013 HIGHLIGHTS

• Placed on the Injured Reserve List on 8/28.

// GOLDMINE

- A native of England, trained as a discus thrower in Great Britain and was ranked the 4th best discus thrower in the world during the Olympic qualifiers, registering a throw of 65.28 meters. Okoye competed in the 2012 Olympics in London, finishing 12th in the discus, with a throw of 61.03 meters in the Olympic finals. He holds the British discuss record, with a throw of 68.24 meters.
- Okoye had never played organized football until he arrived in Santa Clara, CA, but attended the NFL Super Regional Combine at Cowboys Stadium on April 7 and 8, posting a 10-foot-5 broad jump, 35-inch vertical jump and 4.78 40-yd. dash.

// TRANSACTIONS

Originally signed as an undrafted free agent by SF on 5/7/13.

// PERSONAL

- In September 2009, Okoye competed in rugby before beginning discus training.
- He has a deferred place, until 2017, at Oxford University to read Law
- Born (10/6/91) in Croydon, England.



KASSIM OSGOOD

14

WIDE RECEIVER

H: 6-5 W: 220

BORN 5.20.80 // BOSTON, MA // NORTH SALINAS HS, SALINAS, CA SAN DIEGO STATE // 11TH YEAR // ACQUIRED FA IN '13

two-time All-Pro and three-time Pro Bowl selection, Kassim Osgood brings a wealth of knowledge and experience to the 49ers special teams units, while adding a big-bodied target to the passing game. He has played in 160 career games and registered 44 receptions for 749 yards and 5 TDs, while adding 130 tackles, 4 forced fumbles, 3 fumble recoveries and 1 touchdown on special teams PRO BOW during his 10-year career. After originally signing with San Diego as an undrafted free agent in 2003, he spent seven years with the Chargers before joining the Jacksonville Jaguars in 2010. Osgood spent two seasons with the Jaquars, prior to spending the 2012 season with the Detroit Lions. He has missed just 8 games in his NFL career, playing in all 16 games in 8 seasons.

// 2013 HIGHLIGHTS

• Recovered a muffed punt in the end zone at Ten. (10/20). It marked the first muffed punt recovered for a TD by the 49ers since 10/4/09 vs. StL (LB Scott McKillop). It was Osgood's 3rd career special team's FR and 1st career FR for a TD.

// GOLDMINE

- Started the K.O. Foundation under the non-profit umbrella of Athletes for Education (AFE) to recognize and reward youth who succeed in the classroom, improve their citizenship and make progress toward becoming more physically fit.
- In 2009, he was selected as one of 12 NFL players to receive a JB Award from CBS's James Brown, and the NFL Players Association, for his work in the community.

		OSG	00D	'S GA	ME-BY-	GAME		
2013								
Date	Орр	W/L	P/S	Rec	Yds	Avg	Lg	TD
Sep 8	GB	W	_	N	OT ON ROSTE	R –	-	-
Sep 15	at Sea	L	1/0	0	0	_	_	0
Sep 22	Ind	L	1/0	0	0	-	-	0
Sep 26	at StL	W	1/0	0	0	-	-	0
Oct 6	Hou	W	1/0	0	0	-	-	0
Oct 13	Arz	W	1/0	0	0	_	_	0
Oct 20	at Ten	W	1/0	0	0	_	_	0
Oct 27	at Jax	W	1/0	0	0	-	-	0
Nov 10	Car	L	_	_	INACTIVE	_	_	0
Nov 17	at NO	L	1/0	0	0	_	_	0
Nov 25	at Was							
Dec 1	StL							
Dec 8	Sea							
Dec 15	at TB							
Dec 23	Atl							
Dec 29	at Arz							
Totals			8/0	0	0	-	_	0

Special Teams Tackles: 8

Special Teams Fumble Recoveries: 1

Special Teams TDs: 1

					OSG00D	'S CARE	ER ST	TATISTICS	5				
					F	RECEIVING				R	USHING		
YEAR	TEAM	<u>GP</u>	<u>GS</u>	NO.	YDS	<u>AVG</u>	<u>LG</u>	<u>TD</u>	<u>ATT</u>	YDS	<u>AVG</u>	<u>LG</u>	TD
2003	SD	16	2	13	278	21.4	57t	2	0	0	-	-	0
2004	SD	16	7	15	308	20.5	65	2	0	0	_	_	0
2005	SD	12	3	2	21	10.5	15	0	1	4	4.0	4	0
2006	SD	16	0	0	0	_	_	0	0	0	_	_	0
2007	SD	16	0	2	23	11.5	15	0	0	0	-	_	0
2008	SD	16	0	0	0	_	_	0	0	0	_	_	0
2009	SD	16	0	1	17	17.0	17	0	0	0	_	_	0
2010	JAX	16	3	6	60	10.0	24t	1	0	0	_	_	0
2011	JAX	12	2	5	42	8.4	19	0	0	0	-	_	0
2012	DET	16	0	0	0	_	_	0	0	0	_	_	0
2013	SF	8	0	0	0	_	_	0	0	0	_	_	0
TOTALS		160	17	44	749	17.0	65	5	1	4	4.0	4	0

PLAYOFFS

					R	ECEIVING				R	USHING		
YEAR	TEAM	<u>GP</u>	<u>GS</u>	<u>NO</u>	<u>YDS</u>	<u>AVG</u>	<u>LG</u>	<u>TD</u>	ATT	<u>YDS</u>	<u>AVG</u>	<u>LG</u>	<u>TD</u>
2004	SD	1	0	0	0	-	-	0	0	0	_	-	0
2006	SD	1	0	0	0	_	_	0	0	0	_	_	0
2007	SD	3	0	0	0	-	-	0	0	0	-	-	0
2008	SD	2	0	0	0	_	_	0	0	0	_	_	0
2009	SD	1	0	0	0	_	_	0	0	0	-	-	0
TOTALS		8	0	0	0	_	_	0	0	0	_	_	0

Additional Statistics:

Special Teams Tackles - 130: 2003 (9); 2004 (13); 2005 (19); 2006 (9); 2007 (14); 2008 (16); 2009 (15); 2010 (11); 2011 (9); 2012 (7); 2013 (8)

Special Teams Forced Fumbles – 4: 2005 (1); 2007 (1); 2008 (1); 2010 (1) **Special Teams Fumble Recoveries – 3:** 2007 (1); 2012 (1); 2013 (1)

Special Teams TDs - 1: 2013 (1); Recovered a muffed punt in the end zone at Ten. (10/20/13)

Punt Returns - 3: 2007 (2); 2010 (1)

Milestones:

NFL Debut: at KC (9/7/03); First Start: at Det. (12/7/03); First Reception: vs. Bal. (9/21/03 - 18-yd. pass from QB Drew Brees); First TD Reception: at Den. (11/16/03 – 19–yd. pass from QB Doug Flutie); **First Special Teams TD:** at Ten. (10/20/13)

OSGOOD'S CAREER HIGHS

Receptions: 4 at Pit. (12/21/03) Long Reception: 65 at Was. (11/27/04)

Receiving Yards: 102 at Pit. (12/21/03) **Rushes:** 1 vs. Buf. (11/20/05) TD Receptions: 1 (5 times) Last vs. Den. (9/12/10) **Rushing Yards:** 4 vs. Buf. (11/20/05)

Farewell Candlestick San Francisco 49ers



QUINTON PATTON

11

WIDE RECEIVER

H: 6-0 W: 204

BORN 8.9.90 // NASHVILLE, TN // LaVERGNE HS, LaVERGNE, TN LOUISIANA TECH // ROOKIE // ACQUIRED D-4A IN '13

Quinton Patton, who earned First-Team All-WAC honors in each of his two seasons a Louisiana Tech, finished his collegiate career ranked 7th in school history in receptions (183) and receiving yards (2,594). He also hauled in 24 TD receptions, ranking 3rd in Bulldog annals. In 2012, Patton was appropriately nicknamed "The General," serving as the team captain.

// 2013 HIGHLIGHTS

• Made his NFL debut vs. GB (9/8).

// GOLDMINE

- Patton grew up in a couple of rough neighborhoods around Nashville, Tennesse, where drug use and violence ran rampant "I probably have seen everything, people getting shot, all of it," he said. Quinton's friends realized his athletic abilities and made sure he stayed on the proper path. "They'd always tell me, 'No, you're not going to get into anything because we can see you have something that we don't."
- In addition, football helped Quinton stay out of trouble. "I put so much time, so much effort in, believed in myself, and wasn't afraid to take a chance," he said."My chance is football and I always have fun." Patton lives by advice he received from his junior college football coach: "When hard work becomes fun, success will follow. If you aren't working hard and having fun, you're not going to get anything out of it." It's evident on the practice field and in the locker room. Patton makes his friends, teammates and anyone else he encounters, put on a smile and laugh. "That's what I always go by, that's why you always see me with a smile out here, working, running with a smile, cracking jokes, but I'm still working hard, I'm still getting into it."

 Patton learned to cook from his father, Herman, who worked as a chef at Country Pride, a truck stop restaurant in Antioch, Tennessee. "I always used to be in the kitchen, watching and learning them cook everything." Quinton's favorite dish to make is baked chicken with yams, sweet potatoes and brownies for dessert.

		PAT	TON'	S GA	ME-BY-G	AME		
2013								
Date	Орр	W/L	P/S	Rec	Yds	Avg	Lg	TD
Sep 8	GB	W	1/0	0	0	_	_	0
Sep 15	at Sea	L	1/0	0	0	-	_	0
Sep 22	Ind	L	1/0	0	0	_	_	0
Sep 26	at StL	W	1/0	1	0	0.0	0	0
Oct 6	Hou	W	_	- 11	NACTIVE (Foot)	-	_	_
Oct 13	Arz	W	_	- 11	NACTIVE (Foot)	_	_	_
Oct 20	at Ten	W	_	- 11	NACTIVE (Foot)	-	_	_
Oct 27	at Jax	W	_		NACTIVE (Foot)	-	_	_
Nov 10	Car	L	_	- 11	NACTIVE (Foot)	_	_	_
Nov 17	at NO	L	_	- 11	NACTIVE (Foot)	-	_	_
Nov 25	at Was							
Dec 1	StL							
Dec 8	Sea							
Dec 15	at TB							
Dec 23	Atl							
Dec 29	at Arz							
Totals			4/0	1	0	0.0	0	0

					PATTON'	S CARE	ER ST	ATISTICS							
	RECEIVING RUSHING														
YEAR	TEAM	<u>GP</u>	<u>GS</u>	NO NO	<u>YDS</u>	<u>AVG</u>	<u>LG</u>	<u>TD</u>	ATT	<u>YDS</u>	<u>AVG</u>	<u>LG</u>	<u>TD</u>		
2013	SF	4	0	1	0	0.0	0	0	0	0	_	_	0		
TOTALS		4	0	1	0	0.0	0	0	0	0	_	_	0		

Additional Statistics:

Kick Returns - 1: 2013 (1)

Milestones:

NFL Debut: vs. GB (9/8/13); First Reception: at StL (9/26/13 – 0–yd. pass from QB Colin Kaepernick)



ERIC REID

35

7 0 1 0

SAFETY

H: 6-1 W: 213

BORN 12.10.91 // BATON ROUGE, LA // DUTCHTOWN HS, GEISMAR, LA LOUISIANA STATE // ROOKIE // ACQUIRED D-1 IN '13

ric Reid kicked off his NFL career with a bang, tallying an INT in each of the 49ers first two games, becoming the first rookie in franchise history to do so since the merger in 1970, according to the Elias Sports Bureau. A starter for the LSU Tigers since 2011, Eric Reid earned All-America honors and was a member of the All-SEC Academic Honor Roll in 2011 and 2012. Named a permanent captain by his teammates in 2012, he was a key member of an LSU defense that ranked among the nation's best in points allowed, total yards and rushing yards. Reid became just the second LSU safety to be selected in the first round of the NFL Draft, joining S LaRon Landry, who was selected sixth overall by Washington in the 2007 NFL Draft.

// 2013 HIGHLIGHTS

- Made his NFL debut vs. GB (9/8), recording 7 tackles, 1 INT, 1
 PD and 1 special teams tackle. His 1st career INT came off of
 Packers QB Aaron Rodgers. Reid became the first 49ers rookie
 to intercept a pass on opening day since both DB Don Griffin and
 CB Tim McKyer each registered an INT at TB (9/7/86).
- Registered his 2nd INT of the season, picking off a pass by Seahawks QB Russell Wilson vs. Sea. (9/15). According to the Elias Sports Bureau, Reid is the only 49ers rookie, since the merger in 1970, to register an INT in each of the team's first 2 games. The last rookie in the NFL to register an INT in the team's first 2 games was Phi. S Nate Allen in 2010.
- Notched a single-game career-high 9 tackles vs. Hou. (10/6), and also added 1 PD.
- Tallied 1 INT vs. Arz. (10/13), his 3rd of the season, picking off QB Carson Palmer and returning it 53 yds to the Cardinals 7-yd. line. Also recorded his 1st career FR, recovering a fumble by Arz. WR Larry Fitzgerald. The takeaway led to a 6-yd. TD run by RB Kendall Hunter.
- Recorded his 1st career special teams FR, picking up the loose ball after it was touched by Panthers CB Drayton Florence vs. Car. (11/10). The takeaway led to a 43-yd. FG by K Phil Dawson.

// GOLDMINE

• Jim Harbaugh not only wanted to draft Reid to the 49ers roster coming out of college, but Harbaugh had his eyes on the safety when he was still in high school. As Stanford's head coach, Harbaugh tried to recruit Reid to play college football for the Cardinal. Harbaugh exchanged a few phone calls with Eric and his father, Eric, Sr. as well as many emails with his mother, Sharon. Reid chose LSU to remain close to home. "[Stanford] was actually the only school that recruited me as hard as LSU did. All of the other schools pretty much gave up knowing that I was an in-state guy, but it said a lot about how much [Harbaugh] wanted me to go to Stanford and I appreciated it."

- Ironically, after choosing to stay local for college, Reid hoped to be drafted by the 49ers so he could be in Northern California's Bay Area. Eric's mother, Sharon Guillory-Reid, works as a traveling nurse. Since Eric was in middle school in 2004, she has been traveling back and forth from Baton Rouge, LA, and the Bay Area, working in hospitals in Oakland, San Jose and San Leandro, staying in each state two to three weeks at a time. Now, Eric can remain close to his mother and gain insight on the area.
- Growing up, Eric's parent's taught him the importance of hard work, the value of money and focusing on strong academics. His mother expected him to earn straight A's. When Reid wanted money to buy things, his parents made him get a job. He worked at a water park when he was 15 and at Wal-Mart at age 16. He would work four to eight hours a week, even between his regular high school football practices. Sharon bought him a 2001 Honda Civic, which the family still owns. But Eric had one ultimatum, if he wanted gas to be able to drive the car, he'd have to learn to budget his expenses.
- In addition to instilling high character into Eric, his mother also made an impact on the gridiron. Sharon also played tackle football, spending one season for the Baton Rouge Wildcats of the Women's American Football League. She played tight end and defensive end in the full-contact, tackle league. However, the Wildcats only lasted one season when the team folded due to Hurricane Katrina.

REID'S GAME-BY-GAME

W/L P/S Tot Sol Ast Sk Yds | Int Yds PD | FF FR Yds **Date** Opp W 0.0 0.0 0 Sep 8 GB 1/1 7 7 n 0 0 n 1 Sep 15 at Sea L 1/1 2 2 0 0.0 0.0 1 1 0 0 0 Sep 22 Ind L 1/1 6 4 2 0.0 0.0 0 0 1 0 0 0 W 0 2 0 2 0.0 0.0 0 0 0 Sep 26 at StL 1/1 0 0 W 9 7 2 0.0 0.0 0 0 1 0 n Нои 1/1 0 0ct 6 2 Oct 13 Arz W 1/1 7 5 0.0 0.0 1 53 1 0 1 0 W 5 3 2 0.0 0.0 0 0 0 0 0 Oct 20 at Ten 1/1 n Oct 27 at Jax W 1/1 9 8 1 0.0 0.0 0 0 1 0 0 0 0 0 0 Nov 10 Car L 1/1 1 1 0.0 0.0 0 0 0 0 at NO 2 L 1/1 7 5 0.0 0.0 0 0 0 0 0 Nov 17 Nov 25 at Was Dec 1

TOTALS 10/10 55 42 13 0.0 0.0 3 54

Special Teams Tackles: 4

Special Teams Fumble Recoveries: 1

San Francisco 49ers Farewell Candlestick

2013

Dec 8

Dec 15

Dec 23

Dec 29

Sea

at TB

at Arz

Atl

						RE	ID'S CAI	REER ST	TATIS'	TICS						
					TACKLES					II	NTERCEP	TIONS		F	UMBLES	5
YEAR	TEAM	<u>GP</u>	GS	TOT	SOL	AST	SACKS	YDS	INT	YDS	<u>LG</u>	<u>TD</u>	<u>PD</u>	FF	FR	YDS
2013	SF	10	10	55	42	13	0.0	0.0	3	54	53	0	7	0	1	0
TOTALS		10	10	55	42	13	0.0	0.0	3	54	53	0	7	0	1	0

Additional Statistics:

Special Teams Tackles - 4: 2013 (4)

Special Teams Fumble Recoveries - 1: 2013 (1)

Milestones:

NFL Debut: vs. (9/8/13); First Start: vs. GB (9/8/13); First INT: vs. GB (9/8/13 – QB Aaron Rodgers); First FR: vs. Arz. (10/13/13 – WR Larry Fitzgerald)

REID'S CAREER HIGHS

Total Tackles: 9 (2 times) at Jax. (10/27/13)

Solo: 8 at Jax. (10/27/13)

Assists: 2 (6 times) Last at NO (11/17/13)

Passes Defensed: 1 (7 times) Last at NO (11/17/13)

Interceptions: 1 (3 times) Last vs. Arz. (10/13/13) Interception Yards: 53 vs. Arz. (10/13/13) Long Interception Return: 53 vs. Arz. (10/13/13) Fumble Recoveries: 1 vs. Arz. (10/13/13)



CARLOS ROGERS

22

CORNERBACK

H: 6-0 W: 192

BORN 7.2.81 // AUGUSTA, GA // BUTLER HS, AUGUSTA, GA AUBURN // 9TH YEAR // ACQUIRED FA IN '11

All-Pro Carlos Rogers combines his veteran experience and high football IQ with a nose for the football. He has started every game since joining the 49ers, recording 8 INTs and 2 TDs in three years. In 2012, Rogers tallied 69 tackles and recovered 3 fumbles. In 2011, he earned 2nd-Team AP All-Pro honors and his first Pro Bowl selection as a starter. Rogers entered the NFL as the 9th overall pick in the 2005 draft by Washington, and went on to play six seasons for the Redskins, before signing a one-year contract with the 49ers in 2011. The Niners re-signed Rogers to a four-year contract on March 16, 2012, which runs through the 2015 season.

// 2013 HIGHLIGHTS

 Rogers registered his 1st INT of the season, 16th of his career, picking off Cardinals QB Carson Palmer and returning it 11 yds. He also added a single-game season-high 10 tackles and 2 PDs vs. Arz. (10/13).

// GOLDMINE

• After graduating from high school, Carlos attended Hargrave Military Academy (VA) in 2000. Hargrave's football program is not the simple route, but the path to success for many young men looking for stronger college qualifications and the opportunity to test their football skills to the limit. "It opened up my eyes and I realized life shouldn't be all about football, but also about getting a good education," Carlos said. From learning how to march, to putting on a uniform, he experienced some military training and discipline every morning before class. "I lived in a dorm and for an hour of the day, we would march." His clothes, along with his bed sheets, needed to be neatly folded and placed at the foot of the bed every morning. "It was important for me to learn their ways. The instructor taught us how to clean our room, fold our clothes and clean dust from under our bed." Carlos believes the program helped him build a vastly stronger knowledge base and better self-discipline for further success in college. "It made college so much easier. You get a sense of what the military go through and I gained a lot of respect for them."

• One of the things Carlos misses most about his hometown of Augusta, GA, is the southern food. "Being from the South, I love soul food," said the veteran cornerback. Carlos looks forward to his parents cooking every year during the holidays for dishes suches as collard greens, mac 'n' cheese, sweet corn bread and chicken. For Thanksgiving, Carlos' parents whip up black eyed peas, pecan pie and sweet potato pie. Carlos is determined to find a restaurant that reminds him of his southern roots. "The one thing I miss most is soul food and if I find a place out here, they will see me a lot."

		R	OGE	RS'	GA	ME	E-B	Y-G	ΙA	1E				
2013 Date	Орр	W/L	P/S	Tot	Sol	Ast	Sk	Yds	Int	Yds	PD	FF	FR	Yds
Sep 8	GB	W	1/1	2	0	2	0.0	0.0	0	0	0	0	0	0
Sep 15	at Sea	L	1/1	1	1	0	0.0	0.0	0	0	1	0	0	0
Sep 22	Ind	L	1/1	1	1	0	0.0	0.0	0	0	0	0	0	0
Sep 26	At StL	W	1/1	1	0	1	0.0	0.0	0	0	0	0	0	0
Oct 6	Hou	W	1/1	5	4	1	0.0	0.0	0	0	0	0	0	0
Oct 13	Arz	W	1/1	10	7	3	0.0	0.0	1	11	2	0	0	0
Oct 20	at Ten	W	1/1	3	3	0	0.0	0.0	0	0	0	0	0	0
Oct 27	at Jax.	W	1/1	3	2	1	0.0	0.0	0	0	1	0	0	0
Nov 10	Car	L	1/1	2	2	0	0.0	0.0	0	0	0	0	0	0
Nov 17	at NO	L	1/1	4	3	1	0.0	0.0	0	0	0	0	0	0
Nov 25	at Was													
Dec 1	StL													
Dec 8	Sea													
Dec 15	at TB													
Dec 23	Atl													
Dec 29	at Arz													
TOTALS			10/10	32	23	9	0.0	0.0	1	11	4	0	0	0

	ROGERS' CAREER STATISTICS															
	•	•		•	TACKLES		•	•			NTERCEP	TIONS	•	F	UMBLES	;
YEAR	TEAM	<u>GP</u>	<u>GS</u>	<u>TOT</u>	<u>S0L</u>	<u>AST</u>	SACKS	<u>YDS</u>	<u>INT</u>	<u>YDS</u>	<u>LG</u>	<u>TD</u>	<u>PD</u>	FF	FR	YDS
2005	WAS	12	5	40	34	6	0.0	0.0	2	14	14	0	4	2	0	0
2006	WAS	15	15	88	71	17	0.0	0.0	1	0	_	0	17	1	0	0
2007	WAS	7	7	30	23	7	0.0	0.0	1	61	61t	1	7	0	0	0
2008	WAS	16	14	53	45	8	0.0	0.0	2	73	42	0	24	0	1	0
2009	WAS	16	15	46	34	12	0.0	0.0	0	0	_	0	12	0	2	0
2010	WAS	12	12	61	39	22	0.0	0.0	2	43	38	0	12	1	0	0
2011	SF	16	16	57	50	7	0.0	0.0	6	106	31t	1	18	0	0	0
2012	SF	16	16	69	52	17	1.0	7.0	1	63	63	0	7	0	3	63
2013	SF	10	10	32	23	9	0.0	0.0	1	11	11	0	4	0	0	0
TOTALS		120	110	476	371	105	1.0	7.0	16	371	63	2	105	4	6	63

PLAYOFFS

					TACKLES					ll ll	NTERCEP'	TIONS		F	UMBLES	
YEAR	TEAM	<u>GP</u>	GS	TOT	<u>SOL</u>	AST	SACKS	YDS	INT	YDS	<u>LG</u>	<u>TD</u>	PD	FF	FR	YDS
2005	WAS	2	2	13	10	3	0.0	0.0	0	0	_	0	1	0	0	0
2011	SF	2	2	15	13	2	0.0	0.0	0	0	_	0	4	0	0	0
2012	SF	3	3	9	7	2	0.0	0.0	0	0	_	0	1	0	0	0
TOTALS	3	7	7	37	30	7	0.0	0.0	0	0	_	0	6	0	0	0

Additional Statistics:

Special Teams Tackles: Regular Season – 16: 2005 (10); 2006 (1); 2007 (5); Postseason – 3: 2005 (3)

Fumble Returns for TDs: 1: 2012 (1)

Milestones:

NFL Debut: vs. Chi. (9/11/05); First Start: vs. Sea. (10/2/05); 50th Start: vs. Den. (11/15/09); 100th Game: vs. NYG (10/14/12); 100th Start: vs. Arz (12/30/12); First INT: vs. SD (11/27/05 – QB Drew Brees); First INT Return for a TD: vs. Det. (10/7/07 – QB Jon Kitna – 61 yds.); First FF: vs. Sea. (10/2/05 – RB Shaun Alexander); First FR: vs. Arz. (9/21/08 – LB Rocky McIntosh); First FR Return for a TD: at NYJ (9/30/12 – WR Santonio Holmes – 51 yds.); First Sack: at GB (9/9/12); 100th PD: at Sea. (12/23/12)

ROGERS' CAREER HIGHS

Total Tackles: Regular Season - 12 at Phi. (9/17/07);

Postseason - 12 vs. NYG (1/22/12)

Solo: Regular Season – 8 (2 times) Last at Phi. (9/17/07);

Postseason – 11 vs. NYG (1/22/12) **Assists:** 5 at Dal. (12/19/10)

Passes Defensed: 6 at Phi. (11/12/06)

Sacks: 1.0 at GB (9/9/12) **Interceptions:** 2 vs. NYG (11//11)

Interception Yards: 63 at NE (12/16/12) Long Interception Return: 63 at NE (12/16/12)

Interception Returns for TDs: 1 (2 times) Last vs. TB (10/9/11)

Forced Fumbles: 1 (4 times) Last at Phi. (10/3/10)

Fumble Recoveries: 2 at NYJ (9/30/12)

Long Fumble Recovery Return: 51t at NYJ (9/30/12) **Fumble Returns for TDs:** 1 at NYJ (9/30/12)



DAN SKUTA

51

LINEBACKER

H: 6-2 W: 250

BORN 4.21.86 // FLINT, MI // CARMAN-AINSWORTH HS, FLINT, MI GRAND VALLEY STATE // 5TH YEAR // ACQUIRED FA IN '13

versatile linebacker and accomplished special teams player, Dan Skuta has stepped up into the starting role at outside linebacker on defense and performed well. He registered his first career touchdown on a 47-yard scoop-and-score at Jacksonville (10/27). Skuta has notched double-digit special teams tackles in all four of his NFL seasons with the Cincinnati Bengals (2009-12). His NFL career began in 2009 when the Bengals signed him as an undrafted free agent out of Grand Valley State. Over the past four seasons, Skuta has played in all 58 games.

// 2013 HIGHLIGHTS

- In his first start with the 49ers, recorded 2 tackles at StL (9/26). Part of a defense that held the Rams offense to only 18 yds. rushing on 19 carries, the 7th-best single-game defensive rushing performance in franchise history.
- Registered his 1st FR at Jax. (10/27), recovering a fumble by TE Marcedes Lewis that was forced by LB Patrick Willis, and returned it 47-yds. for a TD. It marked his 1st career TD and 1st career FR.

// GOLDMINE

While in Cincinnati Skuta enjoyed spending time in the community, "I had the chance to work wiith the Boys and Girls Club and the Free Store Food Bank in Cincinnati. It meant a lot to me, just remembering what it meant to me when I was a kid. It was big to me. Just seeing how happy the kids are when we're out there is awesome. That brings a lot of joy to me. I like to go do it for that."

	SKUTA S CAME-DT-CAME													
2013														
<u>Date</u>	Орр	W/L	P/S	Tot	Sol	Ast	Sk	Yds	Int	Yds	PD	FF	FR	Yds
Sep 8	GB	W	1/0	0	0	0	0.0	0.0	0	0	0	0	0	0
Sep 15	at Sea	L	1/0	1	0	1	0.0	0.0	0	0	0	0	0	0
Sep 22	Ind	L	1/0	0	0	0	0.0	0.0	0	0	0	0	0	0
Sep 26	at StL	W	1/1	2	2	0	0.0	0.0	0	0	0	0	0	0
Oct 6	Hou	W	1/1	4	3	1	0.0	0.0	0	0	0	0	0	0
Oct 13	Arz	W	1/1	1	0	1	0.0	0.0	0	0	0	0	0	0
Oct 20	at Ten	W	1/1	1	0	1	0.0	0.0	0	0	0	0	0	0
Oct 27	at Jax	W	1/1	8	6	2	0.0	0.0	0	0	0	0	1	47t
Nov 10	Car	L	1/1	3	2	1	0.0	0.0	0	0	2	0	0	0
Nov 17	at NO	L	1/1	5	2	3	0.0	0.0	0	0	0	0	0	0
Nov 25	at Was													
Dec 1	StL													
Dec 8	Sea													
Dec 15	at TB													
Dec 23	Atl													
Dec 29	at Arz													
TOTALS			10/7	25	15	10	0.0	0.0	0	0	2	0	1	47

SKIITA'S GAME-RY-GAME

Special Teams Tackles: 4

	SKUTA'S CAREER STATISTICS															
					TACKLES					II	NTERCEP	TIONS		F	UMBLES	;
YEAR	TEAM	<u>GP</u>	<u>GS</u>	TOT	<u>SOL</u>	<u>AST</u>	SACKS	YDS	INT	YDS	<u>LG</u>	<u>TD</u>	<u>PD</u>	FF	<u>FR</u>	YDS
2009	CIN	8	0	0	0	0	0.0	0.0	0	0	0	0	0	0	0	0
2010	CIN	16	1	2	0	2	0.0	0.0	0	0	0	0	0	0	0	0
2011	CIN	16	3	34	21	13	0.5	4.0	0	0	0	0	0	1	0	0
2012	CIN	16	0	12	6	6	0.0	0.0	0	0	0	0	1	0	0	0
2013	SF	10	7	25	15	10	0.0	0.0	0	0	-	0	2	0	1	47
TOTALS		66	11	73	42	31	0.5	4.0	0	0	0	0	3	1	1	47

PLAYOFFS

					TACKLES						NTERCEP	TIONS		F	UMBLES	
YEAR	TEAM	<u>GP</u>	<u>GS</u>	TOT	<u>S0L</u>	<u>AST</u>	SACKS	<u>YDS</u>	INT	YDS	<u>LG</u>	<u>TD</u>	<u>PD</u>	FF	FR	YDS
2009	CIN	1	0	0	0	0	0.0	0.0	0	0	0	0	0	0	0	0
2011	CIN	1	0	1	1	0	0.0	0.0	0	0	0	0	0	0	0	0
2012	CIN	1	0	2	2	0	0.0	0.0	0	0	0	0	0	0	0	0
TOTALS		3	0	3	3	0	0.0	0.0	0	0	0	0	0	0	0	0

Additional Statistics:

Special Teams Forced Fumbles – 1: 2010 (1)

Special Teams Tackles: Regular Season – 60: 2009 (10), 2010 (16), 2011 (13), 2012 (17); 2013 (4); Postseason – 2: 2009 (1), 2012 (1)

TDs - 1: 2013 [47-yd. fumble return at Jax. (10/27/13)]

Milestones:

NFL Debut: at Bal. (10/11/09); **First Start:** vs. N0 (FB - 12/5/10), vs. Ind. (LB - 10/16/11); **First Sack:** vs. SF (9/25/11 - QB Alex Smith); **First FF:** vs. SF (9/25/11 - TE Vernon Davis); **First FR:** at Jax. (10/27/13 - TE Marcedes Lewis)

SKUTA'S CAREER HIGHS

Total Tackles: 9 at Ten. (11/6/11)

Solo: 7 at Ten. (11/6/11)

Assists: 3 (2 times) Last at NO (11/17/13)

Sacks: 0.5 vs. SF (9/25/11)

Forced Fumbles: 1 vs. SF (9/25/11) Fumble Recoveries: 1 at Jax. (10/27/13) Passes Defensed: 2 vs. Car. (11/10/13)



ALDON SMITH

LINEBACKER

H: 6-4 W: 265

BORN 9.25.89 // KANSAS CITY, MO // RAYTOWN SENIOR HS, RAYTOWN, MO MISSOURI // 3RD YEAR // ACQUIRED D-1 IN '11

ne of the most feared pass rushers in the NFL, Aldon Smith has wreaked havoc on opposing quarterbacks since entering the NFL as the 7th overall pick in the 2011 NFL Draft, and has tallied the second-most sacks in the NFL since that time, totaling 38.0. Smith registered 33.5 sacks through his first two seasons, the most by any player since sacks became an official statistic in 1982. Smith tallied 30.5 in his first 27 games, becoming the fastest player to reach the 30sack mark in league history. In 2012, he registered 19.5 sacks, to set a single-season franchise record and rank second in the NFL. Smith's performance earned him First-Team All-Pro honors and his first Pro Bowl selection (starter). He was named



// CAREER HIGHLIGHTS

in NFL history (Jevon Kearse, 14.5 in 1999).

• Smith's 33.5 career sacks are the most by a player in his 1st 2 years in NFL history. Smith reached the mark by surpassing Hall of Fame DE Reggie White (31.0).

NFC Defensive Player of the Month in November by notching 9.0

sacks in just three games. As a rookie, Smith led the team and all NFL rookies with 14.0 sacks, the second-highest total by a rookie

- His 33.5 career sacks are the most by any player in consecutive seasons in 49ers history. The previous record was held by DE Chris Doleman (27.0 sacks from 1997-98).
- Reached 30.5 career sacks in just 27 games, doing so at NO (11/25/12), marking the fastest player to record 30.0 sacks in NFL history. DE Reggie White held the previous mark (28 games).
- Finished the 2012 season with the most sacks in the NFC (19.5)

Player

1. Aldon Smith, 2012

4. Charles Haley, 1990

5t. Chris Doleman, 1998

Dana Stubblefield, 1997

2. Fred Dean, 1983

3. Tim Harris, 1992

49ERS SINGLE SEASON

SACK LEADERS (SINCE 1982)

Sacks

19.5

17.5

17.0

16.0

15.0

15.0

- and 2nd most in the NFL (Hou. J.J. Watt - 20.5).
- Set a new franchise record for most sacks in a season with 19.5 in 2012, surpassing Hall of Fame DE Fred Dean (17.5 in 1983).
- Smith's 19.5 sacks through the 49ers first 13
 - games of 2012 were the most sacks through a team's first 13 games in NFL history.
- Tied a 49ers record with at least 1.0 sack in 7 consecutive games (10/18/12 - 12/9/12), joining Dwaine Board (10/16/83 - 12/4/83) and Dana Stubblefield (9/21/97 - 11/4/90) for the longest streak with at least 1.0 sack in team history.

- Recorded 5.5 sacks vs. Chi. (11/19/12), the most in Monday Night Football history. The total is the 2nd-most in a game in team history [Fred Dean - 6.0 vs. NO (11/13/83)]. Smith has 10.0 sacks in 3 career games on MNF, the most by any player on MNF, since 2011.
- Set the 49ers rookie sack record (14.0) in 2011, surpassing DT Charles Haley's mark of 12.0 in 1986. Smith's 14.0 sacks led SF and all rookies in 2011 and ranked t-5th in the NFL.

// 2013 HIGHLIGHTS

- With 4.5 sacks in 5 games this season, Smith is now ranked 2nd (Min. DE Jared Allen - 39.0) in the NFL with 38.0 sacks since the start of the 2011 season.
- Placed on the Reserve/NFI List on 9/23.
- Activated from the Reserve/NFI List on 10/31.

// GOLDMINE

- In 2012, Smith was selected as the recipient of the 49ers Bill Walsh Award. Established in 2004 in honor of San Francisco's Hall of Fame Head Coach, the award, which is voted on by coaches, is given to the 49ers team MVP, honoring his outstanding individual performance.
- In recent years, Aldon has dabbled in boxing and mixed martial arts training, both of which he said are helpful with his passrush technique and mental endurance.

SMITH'S GAME-BY-GAME

2013														
Date	Орр	W/L	P/S	Tot	Sol	Ast	Sk	Yds	Int	Yds	PD	FF	FR	Yds
Sep 8	GB	W	1/1	5	3	2	1.5	9.5	0	0	0	0	0	0
Sep 15	at Sea	L	1/1	9	6	3	2.0	11.0	0	0	0	0	0	0
Sep 22	Ind	L	1/1	4	4	0	1.0	7.0	0	0	0	0	0	0
Sep 26	at StL	W	_	_	_	RE	SER\	/E/NF	l –	_	_	_	_	_
Oct 6	Hou	W	_	_	_	RE	SER\	/E/NF	l –	_	_	_	_	_
Oct 13	Arz	W	_	_	_	RE	SER\	/E/NF	l –	_	_	_	_	_
Oct 20	at Ten	W	_	_	_	RE	SER\	/E/NF	l –	_	_	_	_	_
Oct 27	at Jax	W	_	_	_	RE	SER\	/E/NF	l –	_	_	_	_	_
Nov 10	Car	L	1/0	0	0	0	0.0	0.0	0	0	0	0	0	0
Nov 17	at NO	L	1/0	3	1	2	0.0	0.0	0	0	0	0	0	0
Nov 25	at Was													
Dec 1	StL													
Dec 8	Sea													
Dec 15	at TB													
Dec 23	Atl													
Dec 29	at Arz													
TOTALS			5/3	21	14	7	4.5	27.5	0	0	0	0	0	0

Farewell Candlestick San Francisco 49ers

2013 Media Guide

						SMI	TH'S C	AREER S	TATIS	STICS						
					TACKLES					- II	ITERCEP'	TIONS		F	UMBLES	3
YEAR	TEAM	<u>GP</u>	GS	TOT	SOL	<u>AST</u>	SACKS	YDS	INT	YDS	<u>LG</u>	<u>TD</u>	<u>PD</u>	FF	FR	YDS
2011	SF	16	0	44	34	10	14.0	104.5	0	0	_	0	4	2	1	0
2012	SF	16	16	83	63	20	19.5	144.5	1	6	6	0	1	3	0	0
2013	SF	5	3	21	14	7	4.5	27.5	0	0	_	0	0	0	0	0
TOTALS		37	19	148	111	37	38.0	276.5	1	6	6	0	5	5	1	0

PLAYOFFS

					TACKLES					ll ll	NTERCEP	TIONS			UMBLES	
YEAR	TEAM	<u>GP</u>	GS	TOT	<u>SOL</u>	AST	SACKS	<u>YDS</u>	INT	YDS	<u>LG</u>	TD	<u>PD</u>	FF	FR	YDS
2011	SF	2	0	6	5	1	2.0	16.0	0	0	-	0	0	0	0	0
2012	SF	3	3	11	8	3	0.0	0.0	0	0	_	0	0	1	1	0
TOTALS		5	3	17	13	4	2.0	16.0	0	0	_	0	0	1	1	0

Other Statistics:

Special Teams Tackles - 1: 2011 (1)

Milestones:

NFL Debut: vs. Sea. (9/11/11); **First PD:** vs. Sea (9/11/11); **First Sack:** 1.0 at Phi. (10/2/11 – QB Michael Vick); **First FF:** at Det. (10/16/11 – QB Matthew Stafford); **First FR:** vs. StL (12/4/11 – QB A.J. Feeley); **First Start:** at GB (9/9/12); **100 Total Tackles:** vs. Chi. (11/19/12); **First INT:** at NE (12/16/12 – QB Tom Brady)

SMITH'S CAREER HIGHS

Interception Yards: 6 at NE (12/16/12)

Passes Defensed: 1 (4 times) Last vs. Arz. (11/20/11)

Forced Fumbles: 2 vs. Chi. (11/19/12) Fumble Recoveries: 1 vs. StL (12/4/11)

Total Tackles: 12 vs. StL (11/11/12) Solo: 8 vs. StL (11/11/12) Assists: 4 vs. StL (11/11/12) Sacks: 5.5 vs. Chi. (11/19/12) Interceptions: 1 at NE (12/16/12)



JUSTIN SMITH

DEFENSIVE TACKLE

H: 6-4 W: 285

BORN 9.3.79 // HOLTS SUMMIT, MO // JEFFERSON CITY HS, JEFFERSON CITY, MO MISSOURI // 13TH YEAR // ACQUIRED FA IN '08

relentless and explosive defender, two-time All-Pro Justin Smith anchors the 49ers defensive front. Nicknamed "Cowboy" for his blue-collar, Midwestern approach to his job, Smith is widely recognized as a leader in the locker room. In 2012, he was named Second-Team AP All-Pro at two different positions (DT & DE) after registering 130 tackles, 3.0 sacks, 1 FR and 2 PDs. His efforts also earned him his 4th straight Pro Bowl selection. In 2011, Smith posted 7.5 sacks and became just the third player in franchise history to register at least 6.0 sacks in four consecutive seasons. Since joining the 49ers in 2008, he has recorded 34.5 sacks and ranks 1st in the NFL among defensive tackles over that span. Smith's 34.5 sacks also rank 2nd in franchise history among DTs to Dana Stubblefield (46.5). In 2010, he tied his career high with 8.5 sacks, matching the total from his rookie year in 2001. Smith was rewarded with a two-year contract in June of 2013 that will keep him in red and gold through 2015.









// CAREER HIGHLIGHTS

- Selected to four consecutive Pro Bowls (2009-12).
- Was selected AP All-Pro at two different positions in consecutive seasons - 1st team DT and 2nd team DE in 2011; 2nd team DT and DE in 2012.
- Owned a streak of 185 consecutive starts, beginning during his rookie season through 12/16/12.
- Set a single-game career-high with 3.5 sacks at StL (1/3/10).
- Played the most snaps of any NFL defensive lineman in 2007, lining up for 97.9 percent of plays on defense as the Bengals franchise player.
- Has posted at least 5.0 sacks in 10 of his 12 seasons played.
- Posted at least 6.0 sacks in four consecutive seasons (2008-11), becoming just the 3rd player in franchise history to do so.

// 2013 HIGHLIGHTS

- Smith recorded 4 tackles and 0.5 a sack at StL (9/26). Part of a defense that held the Rams offense to only 18 yds. rushing on 19 carries, the 7th-best single-game defensive rushing performance in franchise history.
- Registered 6 tackles and 2.0 sacks at Ten. (10/20), marking his first multi-sack game of the season and the most in a game by Smith since 9/11/11 vs. Sea. (2.0).

// GOLDMINE

- Justin joins RB Frank Gore and LB Patrick Willis as the only twotime recipients of the 49ers Bill Walsh Award in team history. The Bill Walsh Award is voted on by the coaches and awarded to the 49ers team MVP.
- In 2012, Smith's teammates voted him the Len Eshmond Award winner, the 49ers most prestigious annual honor. The Len Eshmont Award honors the player who best exemplifies the "inspirational and courageous play" of Len Eshmont. Smith fought through an elbow and triceps injury that required surgery in the offseason to anchor the team's defensive line during the team's run to Super Bowl XLVII.

SMITH'S GAME-BY-GAME

2013														
Date	0pp	W/L	P/S	Tot	Sol	Ast	Sk	Yds	Int	Yds	PD	FF	FR	<u>Yds</u>
Sep 8	GB	W	1/1	7	4	3	0.0	0.0	0	0	0	0	0	0
Sep 15	at Sea	L	1/1	10	8	2	0.0	0.0	0	0	0	0	0	0
Sep 22	Ind	L	1/1	10	7	3	0.0	0.0	0	0	0	0	0	0
Sep 26	at StL	W	1/1	4	3	1	0.5	2.5	0	0	0	0	0	0
Oct 6	Hou	W	1/1	6	3	3	0.0	0.0	0	0	0	0	0	0
Oct 13	Arz	W	1/1	5	3	2	0.0	0.0	0	0	0	0	0	0
Oct 20	at Ten	W	1/1	6	4	2	2.0	19.0	0	0	0	0	0	0
Oct 27	at Jax	W	1/1	7	4	3	0.0	0.0	0	0	0	0	0	0
Nov 10	Car	L	1/1	9	5	4	0.0	0.0	0	0	0	0	0	0
Nov 17	at NO	L	1/1	11	6	5	0.0	0.0	0	0	0	0	0	0
Nov 25	at Was													
Dec 1	StL													
Dec 8	Sea													
Dec 15	at TB													
Dec 23	Atl													
Dec 29	at Arz													
TOTALS		,	10/10	75	47	28	2.5	21.5	0	0	0	0	0	0

Farewell Candlestick San Francisco 49ers

						SMI	TH'S CA	REER S	TATIS	STICS						
			•		TACKLES					II.	NTERCEP'	TIONS	•	F	UMBLES	
YEAR	TEAM	<u>GP</u>	<u>GS</u>	<u>T0T</u>	<u>S0L</u>	AST	SACKS	YDS	INT	YDS	<u>LG</u>	<u>TD</u>	<u>PD</u>	FF	FR	YDS
2001	CIN	15	11	67	60	7	8.5	76.0	2	28	21	0	5	0	0	0
2002	CIN	16	16	67	53	14	6.5	56.0	0	0	_	0	3	2	0	0
2003	CIN	16	16	91	55	36	5.0	16.5	0	0	-	0	3	0	0	0
2004	CIN	16	16	97	57	40	8.0	70.5	0	0	_	0	2	2	2	0
2005	CIN	16	16	92	59	33	6.0	24.0	0	0	-	0	2	1	1	0
2006	CIN	16	16	110	59	51	7.5	50.5	0	0	_	0	3	1	2	0
2007	CIN	16	16	103	61	42	2.0	6.0	0	0	-	0	3	0	0	0
2008	SF	16	16	104	62	42	7.0	51.0	1	0	0	0	3	1	0	0
2009	SF	16	16	90	48	42	6.0	65.0	0	0	-	0	1	2	2	0
2010	SF	16	16	107	76	31	8.5	51.5	0	0	_	0	1	1	0	0
2011	SF	16	16	105	68	37	7.5	44.0	0	0	-	0	2	3	1	0
2012	SF	14	14	130	81	49	3.0	23.0	0	0	_	0	2	0	1	0
2013	SF	10	10	75	47	28	2.5	21.5	0	0	-	0	0	0	0	0
TOTALS		199	195	1,238	786	452	78.0	555.5	3	28	21	0	30	13	9	0

PLAYOFFS

					TACKLES					ll ll	NTERCEP	TIONS		F	UMBLES	,
YEAR	TEAM	<u>GP</u>	<u>GS</u>	<u>TOT</u>	<u>SOL</u>	AST	SACKS	YDS	<u>INT</u>	YDS	<u>LG</u>	<u>TD</u>	<u>PD</u>	FF	FR	YDS
2005	CIN	1	1	3	2	1	0.0	0.0	0	0	_	0	0	0	0	0
2011	SF	2	2	16	10	6	2.0	19.0	0	0	_	0	0	0	0	0
2012	SF	3	3	23	12	11	0.0	0.0	0	0	_	0	0	0	0	0
TOTALS		6	6	42	24	18	2.0	19.0	0	0	_	0	0	0	0	0

Milestones:

NFL Debut: vs. Bal. (9/23/01); **First Start:** vs. Chi. (10/21/01); **First Sack:** at SD (9/30/01 - QB Doug Flutie); **50th Sack:** vs. Was. (12/28/08 - QB Jason Campbell); **First INT:** at Det. (10/28/01 - QB Charlie Batch); **First FF:** vs. NO (12/22/02 - QB Aaron Brooks); **First FR:** vs. Pit. (11/21/04 - QB Ben Roethlisberger); **1,000th Tackle:** vs. StL (12/4/11)

SMITH'S CAREER HIGHS

Total Tackles: 15 vs. Sea. (10/18/12)

Solo: 10 at StL (12/2/12)

Assists: 7 (2 times) Last vs. Pit. (12/31/06)

Sacks: 3.5 at StL (1/3/10)

INTs: 1 (3 times) Last vs. Det. (9/21/08)

Forced Fumbles: 1 (13 times) Last at Arz. (12/11/11) Fumble Recoveries: 1 (9 times) Last at NYJ (9/30/12)



ADAM SNYDER

68

GUARD

H: 6-6 W: 325

BORN 1.30.82 // FULLERTON, CA // LA SERNA HS, WHITTIER, CA OREGON // 9TH YEAR // ACQUIRED FA IN '13

Adam Snyder returns to the 49ers after spending the 2012 season with the Arizona Cardinals. The eight-year veteran has the ability to play every position on the offensive line and has made starts at each. In 2012, Snyder started 14 total games during the regular season, making 11 starts at right guard and his first three career starts at center. His versatility, experience and knowledge of the game provide the 49ers with a valuable resource on the offensive line.

// 2013 HIGHLIGHTS

- Was part of an offensive line that helped amass the 2nd most total net yds. on opening day in 49ers franchise history with 494 yds. (404 passing yds. and 90 rushing yds.) vs. GB (9/8).
- Helped pave the way for 219 yds. rushing at StL (9/26). It marked the first time the 49ers had three different RBs score a rushing TD in the same game since 12/2/01 vs. Buf. (Garrison Hearst, Fred Beasley and Paul Smith).
- The offensive line did not allow a sack on 17 total atts. by QB Colin Kaepernick and QB Colt McCoy at Jax. (10/27). The last time the 49ers did not allow a sack was 11/25/12 at NO. The 49ers also rushed for 221 yds. and 4 TDs on 38 carries at Jax., the most rushing yds. in a game by the team this season. The 4 rushing TDs are tied for the most by any team in a game in the NFL this season [Ten. at StL (11/3); Was. vs. SD (11/3)].

// GOLDMINE

- During his first stint with the 49ers, Snyder partnered with the Canine Companions for Independence, a non-profit organziation which provides assistant and service dogs. Adam and his family hosted a fund raising party at his home, where he invited the people who used the service dogs. The Snyder family also owns two retired service dogs as pets.
- Ever since his freshman year in high school, Adam has made annual camping trips into the middle of the desert with his family and friends. "We've been setting up camp at the same place near Chiriaco Summit for years. It's basically in the middle of nowhere and we just ride 4x4's and enjoy one another's company."

- Growing up in Whittier, CA, Adam lived a short distance from the coast. He and his friends would often make the short drive to the beach, where they'd spend some time soaking in the rays and surfing. Due to the cold water in Oregon, Adam didn't surf in college, but he picked the sport back up when he was drafted by the 49ers in 2005. "On one of my first trips to Santa Cruz, I met a local shaper named Doug Haut. He shaped me a board and it kind of took off from there. I surfed quite a bit my first couple years in the league and try to get out there when I can these days." Adam now has a collection of five surfboards three 10-footers, a ninefooter and a seven-foot fish that he rides at the local breaks. His wife, Erika, learned how to surf in Hawaii and the couple enjoys the sport together.
- Since his early childhood, Adam has had aspirations to one day become a police officer. "It's been a line of work that has interested me for a long time. I imagine the camaraderie you build between your fellow officers is similar to the solidarity that's created among teammates on a football team. Everyone has each other's back." If Adam has any questions about joining the force, he doesn't need to turn far. His good friend and former 49ers teammate, Patrick Estes, joined the Santa Clara Police Department. Adam went on ride-alongs to get an up-close understanding of what being a police officer entails.
- Adam gained good work experience growing up in Whittier. He briefly served as a doughnut filler at Krispy Kreme Doughnuts before working a seasonal job at Honey Baked Hams, where he unloaded 50-60 pound boxes of meat into the freezer. Adam's most enjoyable job was at Rockview Dairy. "It wasn't your ordinary dairy, like milk and eggs. It was actually like a grocery store, it had everything. The coolest part was that it was a drive-thru. You'd just drive up, place your order and I'd go pick out the items from the back. I think it's weird that I haven't seen a similar type of place anywhere else."

SNYDER'S CAREER STATISTICS

GAMES/STARTS – 131/83; 2005 (16/8), 2006 (14/6), 2007 (16/11), 2008 (14/13), 2009 (16/16), 2010 (15/2), 2011 (16/13), 2012 (14/14); 2013 (10/0) **POSTSEASON GAMES/STARTS – 2/2**; 2011 (2/2)

Milestones

NFL Debut: vs. StL. (9/11/05); First Start: at Chi. (11/13/05); 50th Career Start: at Sea. (12/6/09)



C.J. SPILLMAN

27

SAFETY

H: 6-0 W: 199

BORN 5.6.86 // LOUISVILLE, KY // CENTRAL HS, LOUISVILLE, KY MARSHALL // 5TH YEAR // ACQUIRED WAI. IN '10 - SD

special teams ace and reserve safety, C.J. Spillman is armed with a knack for tracking down the ball carrier. Since being claimed off waivers by the 49ers in October 2010, Spillman has made his presence felt on special teams, having recorded 63 tackles on those units. In 2012, Spillman recorded 10 special teams tackles, ranked 2nd on the team with 9 big plays and 3rd with 633 special teams points.

// 2013 HIGHLIGHTS

• Tied his single-game career-high with 4 tackles at Ten. (10/20).

// GOLDMINE

- Credits his father, Claude, Sr., as having instilled the values and work ethic he now has. His father played football collegiately at Western Kentucky and later spent time with the Dallas Cowboys.
- Spillman prides himself as being a family man. His favorite thing to do when he is not playing football is hanging out with his two children, Trey and Amaya.
- C.J.'s workmanlike attitude has stood out to his teammates and coaches. The team named Spillman the 49ers Blue Collar Special Teams Player of the Year in 2012.

SPILLMAN'S GAME-BY-GAME

2013														
<u>Date</u>	Орр	W/L	P/S	Tot	Sol	Ast	Sk	Yds	Int	Yds	PD	FF	FR	<u>Yds</u>
Sep 8	GB	W	1/0	0	0	0	0.0	0.0	0	0	0	0	0	0
Sep 15	at Sea	L	1/0	1	0	1	0.0	0.0	0	0	0	0	0	0
Sep 22	Ind	L	1/0	0	0	0	0.0	0.0	0	0	0	0	0	0
Sep 26	at StL	W	1/0	0	0	0	0.0	0.0	0	0	0	0	0	0
Oct 6	Hou	W	1/0	0	0	0	0.0	0.0	0	0	0	0	0	0
Oct 13	Arz	W	1/0	0	0	0	0.0	0.0	0	0	0	0	0	0
Oct 20	at Ten	W	1/0	4	3	1	0.0	0.0	0	0	0	0	0	0
Oct 27	at Jax	W	1/0	0	0	0	0.0	0.0	0	0	0	0	0	0
Nov 10	Car	L	1/0	0	0	0	0.0	0.0	0	0	0	0	0	0
Nov 17	at NO	L	1/0	0	0	0	0.0	0.0	0	0	0	0	0	0
Nov 25	at Was													
Dec 1	StL													
Dec 8	Sea													
Dec 15	at TB													
Dec 23	Atl													
Dec 29	at Arz													
TOTALS			10/0	5	3	2	0.0	0.0	0	0	0	0	0	0

Special Teams Tackles: 13

SPILLMAN'S CAREER STATISTICS

	TACKLES								INTERCEPTIONS					FUMBLES		
YEAF	<u>TEAM</u>	<u>GP</u>	GS	<u>TOT</u>	<u>SOL</u>	<u>AST</u>	SACKS	YDS	INT	YDS	<u>LG</u>	<u>TD</u>	PD	<u>FF</u>	FR	YDS
2009	SD	5	1	8	6	2	0.0	0.0	0	0	0	0	0	0	0	0
2010	SD/SF	16	0	1	0	1	0.0	0.0	0	0	0	0	0	0	0	0
2011	SF	16	0	4	3	1	0.0	0.0	0	0	0	0	0	0	0	0
2012	SF	16	0	3	3	0	0.0	0.0	0	0	0	0	0	0	0	0
2013	SF	10	0	5	3	2	0.0	0.0	0	0	_	0	0	0	0	0
TOTA	IS	63	1	21	15	6	0.0	0.0	0	0	0	0	0	0	0	0

PLAYOFFS

	TACKLES									II.	FUMBLES					
YEAR	TEAM	<u>GP</u>	GS	TOT	<u>SOL</u>	AST	SACKS	YDS	INT	YDS	<u>LG</u>	<u>TD</u>	<u>PD</u>	FF	FR	YDS
2011	SF	2	0	2	2	0	0.0	0.0	0	0	0	0	0	0	0	0
2012	SF	3	0	0	0	0	0.0	0.0	0	0	0	0	0	0	0	0
TOTAL 9	S	5	n	2	2	0	0.0	0.0	0	0	0	0	0	0	0	0

Additional Statistics:

Special Teams Tackles: Regular Season - 72: 2009 (5), 2010: (27; SD - 6; SF - 21), 2011 (19), 2012 (10); 2013 (13); Postseason - 4: 2011 (2), 2012 (2)

Special Teams Fumble Recoveries: Regular Season – 1: 2012 (1); Postseason – 1: 2012 (1)

Milestones:

NFL Debut: at NYG (11/8/09); First Career Start: at Dal. (12/13/09); First Special Teams FR: vs. Mia. (12/9/12 – RB Marcus Thigpen); 50th Game: vs. Mia. (12/9/12)

SPILLMAN'S CAREER HIGHS

Total Tackles: 4 (2 times) Last at Ten. (10/20/13) **Assists:** 1 (6 times) Last at Ten. (10/20/13)

Solo: 3 (2 times) Last at Ten. (10/20/13)



JOE STALEY

TACKLE

H: 6-5 W: 315

BORN 8.30.84 // ROCKFORD, MI // ROCKFORD HS, ROCKFORD, MI CENTRAL MICHIGAN // 7TH YEAR // ACQUIRED D-1B IN '07

asked with the duty of protecting the guarterback's blind side, two-time All-Pro Joe Staley has excelled in his role since being selected as the second of San Francisco's two 1st-round draft picks in 2007. In addition to being named All Pro in 2011 and 2012, he was also selected to the Pro Bowl both years, earning the starting nod in the latter. Staley led an offensive line that helped the 49ers rush for 2,491 yards in 2012, ranking 4th in the NFL. As a rookie, he started all 16 contests at right tackle before switching to left tackle in his second year. A product of Central Michigan, Staley became the first player in school history to be



PRO BOWL

// CAREER HIGHLIGHTS • Became the 1st 49ers rookie O-lineman to start every single

drafted in the 1st round of the NFL Draft.

- game in a season since Cas Banaszek (1968-77), who started all 14 contests in 1968.
- Was 1 of only 3 NFL rookies (49ers LB Patrick Willis and Browns LT Joe Thomas) to line up for every single snap in 2007, and was 1 of 35 NFL players overall to accomplish the feat out of 1,898 total players.
- When Staley recovered a fumble for a TD [vs. NYJ (12/7/08)], he became the 6th offensive lineman in 49ers history to register a TD.

// 2013 HIGHLIGHTS

- Was part of an offensive line that helped amass the 2nd most total net yds. on opening day in 49ers franchise history with 494 yds. (404 passing yds. and 90 rushing yds.) vs. GB (9/8).
- Helped pave the way for 219 net yds. rushing at StL (9/26). It marked the first time the 49ers had three different RBs score a rushing TD in the same game since 12/2/01 vs. Buf. (Garrison Hearst, Fred Beasley and Paul Smith).

// 2013 HIGHLIGHTS (CONTINUED)

• The offensive line did not allow a sack on 17 total atts. by QB Colin Kaepernick and QB Colt McCoy at Jax. (10/27). The last time the 49ers did not allow a sack was 11/25/12 at NO. The 49ers also rushed for 221 yds. and 4 TDs on 38 carries at Jax., the most rushing yds. in a game by the team this season. The 4 rushing TDs are tied for the most by any team in a game in the NFL this season [Ten. - at StL (11/3); Was. - vs. SD (11/3)].

// GOLDMINE

- Entering his sophomore season at Central Michigan, Staley and the football program experienced a coaching change. New head coach Brian Kelly and offensive line coach Jeff Quinn asked the young tight end to make the switch to offensive tackle. He agreed and the transformation began. The 250-pound tight end began to wake up at 2 a.m. to consume a 2,000 calorie weight-gaining shake and would later work out twice a day to prepare his body for its new life in the trenches. In the first offseason, Staley added 20 pounds to his lean frame. By the time he was a senior, he reached 290 pounds and went on to become the first Chippewa to be drafted in the first round of the NFL Draft.
- During his time in the NFL, Staley has been known to sacrifice his privacy to help accommodate his teammates. In the past years, he has invited many young players to live with him free of cost. The long list of tenants includes current 49ers FB Brit Miller. "It helps out some guys so they can just focus on football," Staley said. "They don't have to worry about the rent and where the money is going to come from."
- This offseason, Staley was an ambassador for San Francisco's first Electric Run, a 5K race that benefits Smile Train, the world's largest cleft lip and palate charity. The race, which was held at Candlestick Park, raised \$10,000 for Smile Train and more than 8,000 people participated in the event. "Anything that benefits children is just a great cause and I was very excited to put my name down for the charity and the event itself," Staley said.

STALEY'S CAREER STATISTICS

GAMES/STARTS - 92/92; 2007 (16/16); 2008 (16/16); 2009 (9/9); 2010 (9/9); 2011 (16/16); 2012 (16/16); 2013 (10/10) **POSTSEASON GAMES/STARTS - 5/5**; 2011 (2/2); 2012 (3/3)

Additional Statistics:

Touchdowns – 1: 2008 [FR in endzone vs. NYJ (12/7/08)] **Receptions – 1**: 2011 [17—yd. pass from QB Alex Smith vs. Cle. (10/30/11)] Fumble Recoveries - 5: 2007 (1), 2008 (1), 2009 (2), 2012 (1).

Milestones:

NFL Debut: vs. Arz. (9/10/07); First Start: vs. Arz. (9/10/07); First Reception: vs. Cle. (10/30/11 – 17-yd. pass from QB Alex Smith); First FR: vs. NYJ (12/7/08 - WR Jason Hill); First FR Returned for a TD: vs. NYJ (12/7/08 - recovered WR Jason Hill fumble in the end zone)

Farewell Candlestick San Francisco 49ers



BUBBA VENTRONE

41

SAFETY

H: 5-10 W: 200

BORN 10.21.82 // PITTSBURGH, PA // CHARTIERS VALLEY, BRIDGEVILLE, PA VILLANOVA // 8TH YEAR // ACQUIRED FA IN '13

Bubba Ventrone joined the 49ers in June of 2013, and brings with him a solid special teams resume. He played in 73 career games with the New England Patriots and Cleveland Browns, registering 50 career tackles on defense and 39 special teams stops. He originally entered the league in 2005 as an undrafted free agent with New England, and went on to spend time on the Patriots and New York Jets practice squads. Ventrone made his NFL debut with New England in 2007, and remained with the team until being released in September of 2009. He spent the last four seasons in Cleveland after signing with the team in 2009. Ventrone is reunited with 49ers special teams coordinator/assistant head coach Brad Seely, who coached the specials teams in both Cleveland and New England.

// 2013 HIGHLIGHTS

 Recovered a muffed punt by WR Lance Moore at the Saints 11-yd. line at NO (11/17). It marked Ventrone's 1st special teams FR of the season and 2nd of his career. The takeaway led to an 11-yd. TD pass by QB Colin Kaepernick to WR Anguan Boldin.

// GOLDMINE

As a baby, Ventrone was given the nickname "Bubba" by his father, who called him 'Big Head Bubba'. He now goes by Bubba, except with his mother, wife and sister who refer to him by his given name, Raymond.

VENTRONE'S GAME-BY-GAME														
2013														
Date	Opp V		P/S	P/S Tot		Sol Ast		Sk Yds		Int Yds		FF	FR	<u>Yds</u>
Sep 8	GB	W	1/0	0	0	0	0.0	0.0	0	0	0	0	0	0
Sep 15	at Sea	L	1/0	0	0	0	0.0	0.0	0	0	0	0	0	0
Sep 22	Ind	L	1/0	0	0	0	0.0	0.0	0	0	0	0	0	0
Sep 26	at StL V		1/0	0	0	0	0.0	0.0	0	0	0	0	0	0
Oct 6	Hou W		1/0	0	0	0	0.0	0.0	0	0	0	0	0	0
Oct 13	Arz	W	1/0	0	0	0	0.0	0.0	0	0	0	0	0	0
Oct 20	at Ten	W	1/0	0	0	0	0.0	0.0	0	0	0	0	0	0
Oct 27	at Jax	W	1/0	0	0	0	0.0	0.0	0	0	0	0	0	0
Nov 10	Car	L	1/0	0	0	0	0.0	0.0	0	0	0	0	0	0
Nov 17	at NO	L	1/0	0	0	0	0.0	0.0	0	0	0	0	0	0
Nov 25	at Was													
Dec 1	StL													
Dec 8	Sea													
Dec 15	at TB													
Dec 23	3 Atl													
Dec 29	Dec 29 at Arz													
TOTALS		10/0	0	0	0	0.0	0.0	0	0	0	0	0	0	

Special Teams Tackles: 7

Special Teams Fumble Recoveries: 1

VENTRONE'S CAREER STATISTICS TACKLES INTERCEPTIONS **FUMBLES YEAR TEAM** <u>GP</u> <u>GS</u> **TOT SOL AST SACKS YDS** <u>INT</u> **YDS** <u>LG</u> <u>TD</u> <u>PD</u> FF <u>FR</u> **YDS** 2006 NE INJURED RESERVE 2 0 0 0 0 0 0 0 0 2007 NYJ/NE 0 0.0 0 0 0.0 2008 0 0 NE 15 0 0 0 0.0 0.0 0 0 0 0 0 0 2009 **CLE** 14 0 3 3 0 0.0 0.0 0 0 0 0 0 0 0 2010 CLE 16 0 10 9 0.0 0.0 0 0 0 0 1 0 0 0 2011 **CLE** 14 0 0 0 0.0 0.0 0 0 0 0 0 0 0 **CLE** 12 0 0 0 0 0.0 0.0 0 0 0 0 0 0 0 2012 SF 0 0 0 0 0 0 0 0 0 2013 10 0 0.0 0.0 0 **TOTALS** 83 0 13 12 0 0 0 0 0 0 1 0.0 0.0 1 **PLAYOFFS**

YDS

0.0

0.0

<u>INT</u>

0

0

YDS

0

0

INTERCEPTIONS

<u>TD</u>

0

0

<u>LG</u>

<u>PD</u>

0

0

FUMBLES

<u>FR</u>

0

0

<u>FF</u>

0

0

YDS

0

0

Additional Statistics:

TEAM

NE

Special Teams Tackles - 43: 2008 (6), 2009 (12), 2010 (9), 2011 (3), 2012 (7); 2013 (7)

TACKLES

SOL.

0

0

<u>AST</u>

0

0

SACKS

0.0

0.0

Special Teams Fumble Recoveries - 2: 2010 (1); 2013 (1)

<u>GS</u>

0

0

TOT

0

0

Kick Returns – 4: 2010 (4) **Rushes – 1:** 2012 (1)

Rushing Yards - 35: 2012 (35)

<u>GP</u>

2

2

Milestones:

YEAR

2007

TOTALS

NFL Debut: at Ind. (11/4/07); First FF: at Jax. (11/21/10 – QB David Garrard); First FR: vs. NE (11/7/10 – RB Sammy Morris)

VENTRONE'S CAREER HIGHS

Total Tackles: 3 (2 times) Last at Jax. (11/21/10) **Forced Fumbles:** 1 at Jax. (11/21/10) **Solo:** 3 (2 times) at Jax. (11/21/10) **Fumble Recoveries:** 1 vs. NE (11/7/10)

Assists: 1 vs. Pit. (1/2/11)



DONTE WHITNER

31

SAFETY

H: 5-10 W: 208

BORN 7.24.85 // CLEVELAND, OH // GLENVILLE HS, CLEVELAND, OH OHIO STATE // 8TH YEAR // ACQUIRED FA IN '11

onte Whitner's athletic career almost ended before it even had a chance to start. When he was just 6 years old, he was hit by a car while chasing a ball into the street. With multiple fractures in both legs, doctors told his mother that he would never be able to walk normal again. Donte has used that story as motivation throughout his life



HAWAII 01.27.13

TOTALS

to prove the doubters wrong. A first-time Pro Bowler in 2012, he recorded a career-high 119 tackles and 2 forced fumbles, while also scoring on a 42-yard interception return in New Orleans. In 2011, Whitner's first with the 49ers, he won the Garry Niver Award, which is given to the player who displays the most professionalism and cooperation in dealing with media. He was originally selected 8th overall in the 2006 NFL Draft by Buffalo and went on to help the Bills finish in the top 10 in pass defense in three of his five years (7th in '06, 2nd in '09, 3rd in '10) with the team.

// 2013 HIGHLIGHTS

- Registered 3 tackles, 1 INT and 2 PDs at StL (9/26), marking his 9th career INT.
- Notched 5 tackles, 1 FF and 1 FR vs. Hou. (10/6). Whitner stripped the ball from Texans RB Ben Tate, for his 1st FF of the season. He also recovered the loose ball, marking his 1st FR of the season.
- Tallied 7 tackles and recorded 1 FF, his 2nd of the season, on RB Jonathan Stewart vs. Car. (11/10).

// GOLDMINE

• Watching Donte sprint from sideline to sideline on Sundays makes it hard to believe there were doubts about whether he would be able to walk again after suffering a near fatal accident as a youth. At the age of 6, Donte was run over by a car after darting into the middle of the street to chase a ball. For the next three months, Donte's mother, Deborah, carted her son around their Cleveland neighborhood in a wagon. Donte, who suffered multiple fractures to both legs, was forced to wear a body cast and doctors cautioned Deborah that her son might never walk normally again.

WHITNER'S GAME-BY-GAME														
2013														
<u>Date</u>	Орр	W/L	P/S	Tot	Sol	<u>Ast</u>	Sk	Yds	Int	Yds	PD	FF	FR	<u>Yds</u>
Sep 8	GB	W	1/1	7	5	2	0.0	0.0	0	0	1	0	0	0
Sep 15	at Sea	L	1/1	9	4	5	0.0	0.0	0	0	2	0	0	0
Sep 22	Ind	L	1/1	8	7	1	0.0	0.0	0	0	0	0	0	0
Sep 26	at StL	W	1/1	3	3	0	0.0	0.0	1	0	2	0	0	0
Oct 6	Hou	W	1/1	5	3	2	0.0	0.0	0	0	0	1	1	0
Oct 13	Arz	W	1/1	8	6	2	0.0	0.0	0	0	0	0	0	0
Oct 20	at Ten	W	1/1	2	1	1	0.0	0.0	0	0	0	0	0	0
Oct 27	at Jax	W	1/1	6	2	4	0.0	0.0	0	0	1	0	0	0
Nov 10	Car	L	1/1	7	4	3	0.0	0.0	0	0	0	1	0	0
Nov 17	at NO	L	1/1	7	2	5	0.0	0.0	0	0	2	0	0	0
Nov 25	at Was													
Dec 1	StL													
Dec 8	Sea													
Dec 15	at TB													
Dec 23	Atl													
Dec 29	at Arz													

10/10 62 37 25 0.0 0.0 1

WHITNER'S CAREER STATISTICS **FUMBLES TACKLES** INTERCEPTIONS **GP** GS **SOL SACKS YDS YDS** PD **YDS YEAR TEAM** TOT <u>AST</u> INT LG <u>TD</u> FF FR **BUF** 0.0 0.0 **BUF** 0.0 0.0 **BUF** 1.0 13.0 **BUF** 0.0 0.0 76t **BUF** 0.5 2.0 SF 0.0 0.0 SF 0.0 0.0 42t SF 0.0 0.0 **TOTALS** 1.5 15.0 76t

PLAYOFFS

TACKLES									INTERCEPTIONS						FUMBLES		
YEAR	TEAM	<u>GP</u>	GS	TOT	<u>S0L</u>	AST	SACKS	YDS	INT	YDS	<u>LG</u>	<u>TD</u>	<u>PD</u>	FF	FR	YDS	
2011	SF	2	2	18	8	10	0.0	0.0	0	0	_	0	0	1	0	0	
2012	SF	3	3	19	10	9	0.0	0.0	0	0	_	0	0	0	0	0	
TOTALS		5	5	37	18	19	0.0	0.0	0	0	_	0	0	1	0	0	

Additional Statistics:

Special Teams Tackles - 1: 2010 (1)

Milestones:

NFL Debut: at NE (9/10/06); First Start: at Mia. (9/17/06); 50th Start: at Atl. (12/27/09); 100th Game: vs. Arz. (12/30/12); 100th Start: vs. Ind. (9/22/13); First Sack: at StL. (9/28/08 – QB Trent Green); First INT: at NE (9/10/06 – QB Tom Brady); First FF: vs. NE (11/18/07 – RB Kevin Faulk); First INT Returned for a TD: vs. TB. (9/20/09) – QB Byron Leftwich); First FR: vs. Jax. (10/10/10) – QB David Garrard)

WHITNER'S CAREER HIGHS

Total Tackles: 18 vs. Pit. (11/28/10)
Solo: 12 vs. Ten. (12/24/06)
Assists: 10 vs. Pit. (11/28/10)

Sacks: 1.0 at StL (9/28/08)


Interceptions: 1 (9 times) Last at StL (9/26/13)

Interception Yards: 76 vs. TB (9/20/09)
Passes Defensed: 3 vs. Det. (11/14/10)

Forced Fumbles: Regular Season – 1 (8 times) Last vs. Car. (11/10/13);

Postseason – 1 vs. NO (1/14/12)

Fumble Recoveries: 1 (6 times) Last vs. Hou. (10/6/13)



MICHAEL WILHOITE

57

LINEBACKER

H: 6-0 W: 240

BORN 12.7.86 // TOPEKA, KS // HIGHLAND PARK HS, TOPEKA, KS WASHBURN // 2ND YEAR // ACQUIRED FA IN '11

ichael Wilhoite has taken advantage of his opportunities in 2013, registering 19 tackles in two games in place of LB Patrick Willis. He began his professional football career with the Omaha Nighthawks of the UFL as an undrafted free agent in 2011. A short time later the 49ers added him to their practice squad in December of that year. Wilhoite attended training camp with the Niners in 2012, and later signed to the team's practice squad where he spent the first 11 games of the season. He was promoted to the 49ers active roster for the final five games of 2012 and all three postseason contests. Wilhoite was the recipient of the team's Thomas Herrion Memorial Award in 2012, which is presented to a rookie or first-year player who best represents the dream of Thomas Herrion and makes the most of their opportunities.

// 2013 HIGHLIGHTS

- Recorded 5 tackles in his 1st career start, at StL (9/26). Part of a defense that held the Rams offense to only 18 yds. rushing on 19 carries, the 7th-best single-game defensive rushing performance in franchise history.
- Registered a single-game career-high with 14 tackles vs. Hou. (10/6), and also added 1 PD.

// GOLDMINE

• Wilhoite took an interesting road to the NFL that began at Division II Washburn University in Topeka, KS. With two redshirt years, one due to an injury, Wilhoite spent six years developing his skills as a safety. Despite playing in the Cactus Bowl, the Division II all-star game, he did not latch on with a NFL team following his final season, in 2010. He later signed with the nearby Omaha Knighthawks of the UFL. "I had never played linebacker in my life until I got to the UFL. I used that experience as a research project. There were former first round picks on the team that I could learn what the NFL was like. The coaches had all worked in the NFL, so I made sure to pay attention to them in case I ever got a shot."

• Michael was the recipient of the 2012 Thomas Herrion Award. The award is presented annually to a rookie or first-year player who has taken advantage of every opportunity, turned it into a positive and made their dream come true like Thomas Herrion and is voted on by the coaches. After signing with the 49ers as an undrafted free agent from Washburn, Wilhoite made the 49ers practice squad and became a special teams captain after he was promoted to the team's active roster in December.

WILHOITE'S GAME-BY-GAME

2013														
Date	Opp	W/L	P/S	Tot	Sol	Ast	Sk	Yds	Int	Yds	PD	FF	FR	Yds
Sep 8	GB	W	1/0	0	0	0	0.0	0.0	0	0	0	0	0	0
Sep 15	at Sea	L	1/0	0	0	0	0.0	0.0	0	0	0	0	0	0
Sep 22	Ind	L	1/0	2	0	2	0.0	0.0	0	0	0	0	0	0
Sep 26	at StL	W	1/1	5	2	3	0.0	0.0	0	0	0	0	0	0
Oct 6	Hou	W	1/1	14	9	5	0.0	0.0	0	0	1	0	0	0
Oct 13	Arz	W	1/0	0	0	0	0.0	0.0	0	0	0	0	0	0
Oct 20	at Ten	W	1/0	0	0	0	0.0	0.0	0	0	0	0	0	0
Oct 27	at Jax	W	1/0	0	0	0	0.0	0.0	0	0	0	0	0	0
Nov 10	Car	L	1/0	0	0	0	0.0	0.0	0	0	0	0	0	0
Nov 17	at NO	L	1/0	0	0	0	0.0	0.0	0	0	0	0	0	0
Nov 25	at Was													
Dec 1	StL													
Dec 8	Sea													
Dec 15	at TB													
Dec 23	Atl													
<u>Dec 29</u>	at Arz													
TOTALS			10/2	21	11	10	0.0	0.0	0	0	1	0	0	0

Special Teams Tackles: 10

2013 Media Guide

						WILH	OITE'S	CAREER	STAT	ISTIC:	S					
					TACKLES	3				- II	NTERCEP'	TIONS			UMBLES	5
YEAR	TEAM	<u>GP</u>	GS	TOT	<u>SOL</u>	<u>AST</u>	SACKS	YDS	INT	YDS	<u>LG</u>	<u>TD</u>	<u>PD</u>	FF.	FR	YDS
2012	SF	5	0	0	0	0	0.0	0.0	0	0	_	0	0	0	0	0
2013	SF	10	2	21	11	10	0.0	0.0	0	0	_	0	1	0	0	0
TOTALS		15	2	21	11	10	0.0	0.0	0	0	_	0	1	0	0	0

PLAYOFFS

					TACKLES					ll ll	NTERCEP	TIONS		F	UMBLES	6
YEAR	TEAM	<u>GP</u>	GS	TOT	SOL.	AST	SACKS	YDS	INT	YDS	<u>LG</u>	TD	<u>PD</u>	FF	FR	YDS
2012	SF	3	0	0	0	0	0.0	0.0	0	0	-	0	0	0	0	0
TOTALS		3	0	0	0	0	0.0	0.0	0	0	_	0	0	0	0	0

Additional Statistics:

Special Teams Tackles: Regular Season — 16: 2012 (7); 2013 (10); Postseason — 3: 2012 (3)

Milestones:

NFL Debut: at StL (12/2/12) First Start: at StL (9/26/13)

WILHOITE'S CAREER HIGHS

Total Tackles: 14 vs. Hou. (10/6/13) **Assists:** 5 vs. Hou. (10/6/13)

Solo: 9 vs. Hou. (10/6/13) **Passes Defensed:** 1 vs. Hou. (10/6/13)



IAN WILLIAMS

93

NOSE TACKLE

H: 6-1 W: 305

BORN 8.31.89 // ALTAMONTE SPRINGS, FL // LYMAN HS, LONGWOOD, FL NOTRE DAME // 3RD YEAR // ACQUIRED FA IN '11

an Williams has continued to grow and develop since signing with the 49ers as an undrafted free agent out of Notre Dame, in 2011. Along with DT Demarcus Dobbs and QB Scott Tolzien, it marked the first time since 2001 that the 49ers had at least two undrafted free agents make the team. The team rewarded him with a two-year contract extension on March 7, 2013, keeping him in the red and gold through 2015. While at Notre Dame, former 49er Bryant Young coached Williams during his junior year. Ian still talks to Young regularly, seeking his advice.

// 2013 HIGHLIGHTS

 Made his first career start at Sea. (9/15), suffering a seasonending ankle injury, and was subsequently placed on Injured Reserve on 9/17.

// GOLDMINE

• Williams learned that one of the most important things you have to learn when entering the NFL is time management, and attributes much of the early lessons he's learned to the older veteran players. "Just seeing the older players has helped me. You'd think once you've been in the League for a few years, guys start to relax, but that's not the case here, especially with Justin Smith. Those are the guys who I'm around every day, Justin and Ray McDonald. Those guys are going hard every single day. They're coming in and doing extra stuff all the time."

• Ian values having relationships with people who have played in the league. Former 49er Bryant Young coached Ian during his junior year at Notre Dame. "Just to have him as a reference and to be able to talk to him about stuff is huge, especially since he was out here for so long. He's like a legend and is going to be a Hall of Famer. It's great to have somebody like that who you're able to talk to and just run things by him.

		AAII	LLI <i>f</i>	AIMS	,	Αľ		9 II -	GA	IMIE				
2013 Date	Орр	W/L	P/S	Tot	Sol	Ast	Sk	Yds	Int	Yds	PD	FF	FR	Yds
Sep 8														
Sep 15	at Sea	L	1/1	1	0	1	0.0	0.0	0	0	0	0	0	0
		PL	ACED	ON II	NJUF	RED F	RESE	RVE (ON 9	/17				
TOTALS			2/1	4	2	2	0.0	0.0	0	0	0	0	0	0

WILLIAMS, CAME-BA-CAME

						WILL	IAMS' (CAREER	STAT	ISTICS	;					
					TACKLES					II	ITERCEP'	TIONS		F	UMBLES	5
YEAR	TEAM	<u>GP</u>	GS	TOT	SOL	AST	SACKS	YDS	<u>INT</u>	YDS	<u>LG</u>	<u>TD</u>	<u>PD</u>	FF	FR	YDS
2011	SF	1	0	1	0	1	0.0	0.0	0	0	_	0	0	0	0	0
2012	SF	3	0	6	3	3	0.0	0.0	0	0	_	0	0	0	0	0
2013	SF	2	1	4	2	2	0.0	0.0	0	0	-	0	0	0	0	0
TOTALS		6	1	11	5	6	0.0	0.0	0	0	_	0	0	0	0	0

PLAYOFFS

					TACKLES	3				ll ll	NTERCEP	TIONS		F	UMBLES	3
YEAR	TEAM	<u>GP</u>	<u>GS</u>	TOT	<u>SOL</u>	<u>AST</u>	SACKS	<u>YDS</u>	INT	YDS	<u>LG</u>	<u>TD</u>	PD	<u>FF</u>	FR	YDS
2011	SF	0	0	0	0	0	0.0	0.0	0	0	_	0	0	0	0	0
2012	SF	0	0	0	0	0	0.0	0.0	0	0	_	0	0	0	0	0
TOTALS		0	0	0	0	0	0.0	0.0	0	0	_	0	0	0	0	0

Milestones

NFL Debut: vs. TB (10/9/12); First Start: at Sea. (9/15/13)

WILLIAMS' CAREER HIGHS

Total Tackles: 4 vs. Arz. (12/30/12) **Assists:** 2 at Sea. (12/23/12) **Solo:** 3 vs. Arz. (12/30/12)



PATRICK WILLIS

LINEBACKER

H: 6-1 W: 240

BORN 1.25.85 // BRUCETON, TN // CENTRAL HS, BRUCETON, TN MISSISSIPPI // 7TH YEAR // ACQUIRED D-1 IN '07

guably the greatest linebacker in the game today, Patrick Willis' sheer athleticism and knack for the football make him an annual candidate for NFL Defensive Player of the Year. His superman-like performances week-in and week-out have contributed to the six-time All-Pro leading the NFL in tackles on multiple occasions. As the 11th-overall selection in the 2007 NFL Draft, Willis made an immediate impact as a rookie, earning First-Team All-Pro, Pro Bowl and NFL Defensive Rookie of the Year honors. He has continued to build a resume that is destined for Canton. Not only has Willis been named All-Pro every year of his career, but he has also earned Pro Bowl recognition each season, becoming the only 49er to earn Pro Bowl honors in each of their first six seasons. A team captain in 2012, he ranked 2nd on the team in tackles (171) and finished the season with 9 PDs, 2 FFs and 1 FR. The leader of the 49ers defense was rewarded with a five-year contract extension that will keep him in the Bay Are through 2016.









PRO BOWL

PRO BOWL



// CAREER HIGHLIGHTS

- Became the first player in franchise history to be selected as an All-Pro in each of his first six seasons (First-Team - 2007, 2009-12; Second-Team -2008).
- A six-time Pro Bowl selection (2007-12), was the only rookie to earn All-Pro honors in 2007 as he was named the AP Defensive Rookie of the Year. He became the first 49ers defensive rookie to make the Pro Bowl and first-team All-Pro since CB Ronnie Lott in 1981. He joined CB Bruce Taylor (1970), DT Dana Stubblefield (1993) and DT Bryant Young (1994) as 49ers who have won the Defensive Rookie of the Year award.
- Is one of just 17 players in NFL history to be selected to the Pro Bowl in each of their first 6 seasons and just the second active player (Cle. T Joe Thomas).
- Became the first 49er since S Ronnie Lott to be selected to the Pro Bowl in each of his first four seasons. After being selected to the Pro Bowl as a starter following the 2012 season, Willis is the only 49er to have been named to the Pro Bowl in his first six NFL seasons.

• Is 1 of just 2 players with at least 18.0 sacks and 7 INTs since 2007.

Was named Defensive Rookie of the Month for October 2007

AND 7+ INTS (SINCE 2007) Sacks Ints Plaver Lawrence Timmons. Pit. 24.0 7 Patrick Willis, SF 18.5

NFL PLAYERS WITH 18.0+ SACKS

- after totaling 43 tackles, and for December after amassing 53 stops, 3.0 sacks, 1 FF and 1 PD.
- In 100 starts, Willis has tallied 10-or-more tackles in 65 games and 20-or-more stops in 4 contests.
- Was one of three NFL rookies (49ers T Joe Staley and Browns T Joe Thomas) in 2007 to line up for every single snap.
- · According to statistics compiled by Elias Sports Bureau, his 174 total tackles in 2007 led the NFL by more than 30 tackles, his 141 stops in 2008 ranked 2nd (behind Browns D'Qwell Jackson's 154 tackles) and his 152 tackles in 2009 ranked 1st. Finished with 128 tackles in 2010, ranking 9th in the NFL.

// 2013 HIGHLIGHTS

- Recorded his 1st FF of the season vs. Arz. (10/13), 15th of his career, stripping the ball from Cardinals WR Larry Fitzgerald. He also added 8 tackles.
- Tallied his 2nd FF of the season, stripping the ball from TE Marcedes Lewis at Jax. (10/27). The fumble was picked up by LB Dan Skuta and returned 47-yds. for a TD.
- Notched 11 tackles and his 1st sack of the season vs. Car. (11/10).

WILLIS' GAME-BY-GAME	5
----------------------	---

2013									_			_		
Date	Орр	W/L	P/S	Tot	Sol	Ast	Sk	Yds	Int	Yds	PD	FF	FR	<u>Yds</u>
Sep 8	GB	W	1/1	8	7	1	0.0	0.0	0	0	0	0	0	0
Sep 15	at Sea	L	1/1	13	6	7	0.0	0.0	0	0	0	0	0	0
Sep 22	Ind	L	1/1	7	6	1	0.0	0.0	0	0	0	0	0	0
Sep 26	at StL	W	_	_	_	INA	ACTI\	/E (Gr	oin)	_	_	_	_	_
Oct 6	Hou	W	_	_	_	INA	ACTI\	/E (Gr	oin)	_	_	_	_	_
Oct 13	Arz	W	1/1	8	6	2	0.0	0.0	0	0	0	1	0	0
Oct 20	at Ten	W	1/1	11	10	1	0.0	0.0	0	0	0	0	0	0
Oct 27	at Jax	W	1/1	8	6	2	0.0	0.0	0	0	0	1	0	0
Nov 10	Car	L	1/1	11	5	6	1.0	8.0	0	0	0	0	0	0
Nov 17	at NO	L	1/1	12	6	6	0.0	0.0	0	0	0	0	0	0
Nov 25	at Was													
Dec 1	StL													
Dec 8	Sea													
Dec 15	at TB													
Dec 23	Atl													
Dec 29	at Arz													
TOTALS			8/8	78	52	26	1.0	8.0	0	0	0	2	0	0

Farewell Candlestick San Francisco 49ers

// GOLDMINE

- Patrick and his siblings were separated from his biological father when he was 16. He moved in with his guardians, the Finleys, who were in their 20's when they took in Patrick and his three other siblings. Chris Finley was a math teacher and Patrick's basketball coach in high school. Julie Finley taught 5th grade. He refers to Chris and Julie as mom and dad.
- Patrick believes several of the jobs he held as a youth have made him into the hard-working person he is today. At the ripe age of 10, Patrick worked in a cotton field to help financially support his family. "My grandmother got me a job chopping cotton. I got \$110 a week for chopping the weeds around the cotton so it could grow." Patrick's next job was in masonry, where he would mix mortar for the building of structures. He then worked alongside his father, who was a logger. "I would use a chainsaw and cut the limbs off. It was a pretty crazy job, I would get cut up all over." When Patrick was a sophomore and junior in high school, he would perform general maintenance around the school, which included waxing all the floors on the property.
- Patrick was a standout basketball player at Central High School, where he averaged close to 20 points and 10 rebounds per game throughout his career. An all-district, all-region and All-West Tennessee selection, Patrick played every position on the court and was named the district's Most Valuable Player. It wasn't on the blacktop where he crafted his game, but rather on the dirt in front of his house. At the age of 7, Patrick, his brother and his dad constructed a basketball hoop from cedar planks. For the next 10 years, one could often find Patrick and his family playing toe-to-toe on that very same hoop. "That's what kept me busy. We didn't have sport clubs, malls or movie theatres nearby. All we had was each other."
- Competition is what has driven Patrick throughout his life. "I love to compete, no matter what sport it is. Basketball, baseball, football, golf, bowling, fishing, whatever. Basketball was my first love....I played everything, guard, forward, center. In baseball, I played everything too, except for catcher." Patrick set the record for most home runs in his Little League. He started playing golf with his dad, Chris Finley, when he was 16. "Even though I'm not too good, I love to compete."
- One of Patrick's biggest influences growing up was his uncle, Arthur Joe Willis, who was a professional light-heavyweight boxer from 1989-2000, and competed in 33 pro fights. Patrick looked up to his uncle because he was able to make a name for himself as a successful boxer. Arthur matched up against James "Lights Out" Toney in 1990, and Toney later went on to beat former heavyweight champion Evander Holyfield in 2003.

- Since moving to the Bay Area, Patrick has been able to purchase a house of his own. "Buying my house in the Bay Area was awesome, truly a blessing. To grow up in a house like I grew up in and then now to have my real, own house that I can call home feels amazing. I'm truly grateful." Having his own house has served as a great place for his family to come and visit. Pat, being the leader he is both on the field and off, also uses his house to host team get-togethers to bring the guys closer together. "I think having get-togethers at my house, hanging out with teammates and getting to know them off-the-field is big. At the end of the day, one or two guys don't win as a team, three guys don't win as a team, the whole group does. And I think we've built a camaraderie hanging out like we did last year, having get-togethers, just bonding time because it's like family."
- Patrick has a variety of tattoos, with each carrying its own special meaning. One of his most inspirational tattoos is the word 'Believe' on his forearm. "When a person says 'I think,' I feel that leaves room for doubt. If I want to do something, I want to 'believe' I can do it, not just think." Patrick has three tear drop tattoos, which signify three significant people that have passed away in his life his grandfather, uncle and brother.
- Tragedy struck Patrick's family right before his senior year at Ole Miss. His brother, Detris, drowned in a swimming hole when he was just 17 years old. Detris was a talented FB/LB who was heading into his senior year at Central High School and was a Division I-A prospect. In memory of his late brother, Patrick had the Superman shield tattooed on his chest. "We both loved Superman growing up. We were strong no matter what, but also had our weaknesses." Below Patrick's Superman tattoo reads, "My brother shall rise again." "I believe someday when my time on earth is over, I'll see him again."
- In 2007 and 2009, Patrick was named the recipient of the 49ers Bill Walsh Award. The Bill Walsh Award is voted on by the coaches and awarded to the 49ers team MVP. Willis is one of three players in franchise history to win the award twice (RB Frank Gore, DT Justin Smith).

2013 Media Guide

						WIL	.LIS' CA	REER S	TATIS	TICS						
					TACKLES					NTERCEP	PTIONS			F	UMBLES	3
YEAR	TEAM	<u>GP</u>	<u>GS</u>	<u>T0T</u>	<u>SOL</u>	<u>AST</u>	SACKS	YDS	<u>INT</u>	YDS	<u>LG</u>	<u>TD</u>	<u>PD</u>	<u>FF</u>	FR	YDS
2007	SF	16	16	226	143	83	4.0	9.0	0	0	0	0	5	2	1	0
2008	SF	16	16	185	126	59	1.0	5.0	1	86	86t	1	10	1	1	0
2009	SF	16	16	173	121	52	4.0	22.0	3	33	23t	1	8	3	0	0
2010	SF	15	15	153	104	49	6.0	46.0	0	0	0	0	5	2	0	0
2011	SF	13	13	121	60	61	2.0	12.0	1	10	10	0	12	4	2	0
2012	SF	16	16	171	91	80	0.5	4.5	2	2	2	0	9	2	1	3
2013	SF	8	8	78	52	26	1.0	8.0	0	0	_	0	0	2	0	0
TOTALS		100	100	1,107	697	410	18.5	106.5	7	131	86t	2	49	16	5	3

PLAYOFFS

					TACKLES				l	INTERCEP	TIONS			F	UMBLES	
YEAR	TEAM	<u>GP</u>	GS	<u>TOT</u>	<u>SOL</u>	<u>AST</u>	SACKS	<u>YDS</u>	INT	YDS	<u>LG</u>	<u>TD</u>	PD	FF	FR	YDS
2011	SF	2	2	21	14	7	1.0	11.0	0	0	-	0	1	0	1	0
2012	SF	3	3	27	24	3	1.0	9.0	0	0	_	0	0	0	0	0
TOTA	LS	5	5	48	38	10	2.0	20.0	0	0	_	0	1	0	1	0

Milestones:

NFL Debut: vs. Arz. (9/10/07); **First Start:** vs. Arz. (9/10/07); **100th Start:** at N0 (11/17/13); **First Sack:** at Atl. (11/4/07 – QB Matt Ryan); **First INT:** at Sea. (9/14/08 – QB Matt Hasselbeck); **First FF:** vs. Arz. (9/10/07 – RB Edgerrin James); **First FR:** vs. Min. (12/9/07 – WR Aundrae Allison); **1,000 Tackles:** at NE (12/16/12)

WILLIS' CAREER HIGHS

Total Tackles: Regular Season – 22 at NE (10/5/08); Postseason – 11 (2 times) Last vs. Bal. (2/3/13)

Solo: Regular Season - 15 at Arz. (11/25/07); Postseason - 10 at Atl.

(1/20/13)

Assists: Regular Season – 9 (2 times) Last at Sea. (12/23/12); Postseason

- 4 vs. NYG (1/22/12) **Sacks:** 2.5 vs. StL (10/4/09) Passes Defensed: 3 (3 times) Last vs. Arz. (11/20/11)
Interceptions: 1 (6 times) Last at NYJ (9/30/12)
Interception Yards: 86 at Sea. (9/14/08)
Interception Return Long: 86t at Sea. (9/14/08)
Forced Fumbles: 2 (2 times) Last at Was. (11/6/11)

Fumble Recoveries: Regular Season – 1 (5 times) Last at Min. (9/23/12);

Postseason – 1 vs. NO (1/14/12)



ERIC WRIGHT

30

0 0 0 0

CORNERBACK

H: 5-10 W: 193

BORN 7.24.85 // SAN FRANCISCO, CA // ARCHBISHOP RIORDAN HS, SAN FRANCISCO, CA UNLV // 7TH YEAR // ACQUIRED FA IN '13

1/0

ric Wright enters his 7th season in the NFL and 1st with the 49ers, after spending the first 4 seasons of his career with the Cleveland Browns and then one-year stints each with the Detroit Lions and Tampa Bay Buccaneers. He brings with him a knack for the big play, as he has recorded 14 interceptions, forced 3 fumbles, recovered 5 fumbles and returned 2 interceptions for touchdowns during his NFL career.

// 2013 HIGHLIGHTS

- Placed on the Reserve/NFI List on 8/27.
- Activated from the Reserve/NFI List on 11/4.

		WF	RIGH	HT'S	G	AM	E-E	3Y-0	BA	ME				
2013 Date	Орр	W/L	P/S	Tot	Sol	Ast	Sk	Yds	Int	Yds	PD	FF	FR	Yds
Sep 8	GB	W	_	_	_	RE	SER\	/E/NF	l –	_	_	–	_	_
Sep 15	at Sea	L	_	_	_	RE	SER\	/E/NF	l –	_	_	–	_	_
Sep 22	Ind	L	_	_	_	RE	SER\	/E/NF	l –	_	_	-	_	_
Sep 26	at StL	W	_	_	_	RE	SER\	/E/NF	l –	_	_	-	_	_
Oct 6	Hou	W	_	_	_	RE	SER\	/E/NF	l –	_	_	–	_	_
Oct 13	Arz	W	_	_	_	RE	SER\	/E/NF	l –	_	_	-	_	_
Oct 20	at Ten	W	_	_	_	RE	SER\	/E/NF	l –	_	_	–	_	_
Oct 27	at Jax	W	_	_	_	RE	SER\	/E/NF	l –	_	_	–	_	_
Nov 10	Car	L	_	_	_	IN	IACTI	VE	–	_	_	–	_	_
Nov 17	at NO	L	1/0	4	4	0	0.0	0.0	0	0	0	0	0	0
Nov 25	at Was													
Dec 1	StL													
Dec 8	Sea													
Dec 15	at TB													
Dec 23	Atl													
Dec 29	at Arz													

4 0 0.0 0.0 0

						WRI	HT'S C	AREER	STATI	STICS						
					TACKLES					II	NTERCEP'	TIONS		F	UMBLES	3
YEAR	TEAM	<u>GP</u>	GS	TOT	<u>SOL</u>	<u>AST</u>	SACKS	YDS	<u>INT</u>	YDS	<u>LG</u>	<u>TD</u>	PD	FF.	FR	YDS
2007	CLE	14	13	70	52	18	1.0	11.0	1	0	-	0	11	0	0	0
2008	CLE	16	16	74	55	19	0.0	0.0	3	131	94t	1	12	2	3	-2
2009	CLE	16	16	65	57	8	0.0	0.0	4	74	47	0	14	0	0	0
2010	CLE	13	10	42	36	6	0.0	0.0	1	0	_	0	9	0	1	11
2011	DET	16	16	73	66	7	0.0	0.0	4	49	22	0	16	1	0	0
2012	TB	10	10	39	34	5	0.0	0.0	1	60	60t	1	8	0	1	0
2013	SF	1	0	4	4	0	0.0	0.0	0	0	_	0	0	0	0	0
TOTALS		86	81	367	304	63	1.0	11.0	14	314	94t	2	70	3	5	9
PLAYOF	FS															
					TACKLES					ll ll	NTERCEP'	TIONS		F	UMBLES	3
YEAR	TEAM	<u>GP</u>	GS	TOT	<u>SOL</u>	AST	SACKS	YDS	INT	YDS	<u>LG</u>	TD	PD	FF	FR	YDS
2011	DET	1	1	7	5	2	0.0	0.0	0	0	0	0	1	0	0	0

TOTALS

Additional Statistics:

Special Teams Tackles - 5: 2007 (5)

Milestones:

TOTALS

NFL Debut: vs. Pit. (9/9/07); **First Start:** vs. Pit. (9/9/07); **First INT:** vs. Mia. (10/14/07 – QB Cleo Lemon); **First INT Returned for TD:** vs. NYG (10/13/08 – QB Eli Manning); **First FF:** at Was. (10/19/08 – RB Clinton Portis); **First FR:** vs. Ind. (11/30/08 – RB Joseph Addai);

0.0

WRIGHT'S CAREER HIGHS

Total Tackles: 10 at Pit. (11/11/07) **Solo:** 9 (2 times) Last at Pit. (11/11/07)

Assists: 4 at Buf. (11/17/08)

Passes Defensed: 4 vs. Min. (12/11/11)

Interceptions: 1 (14 times) Last vs. NYG (9/16/12) Long Interception Return: 94t vs. NYG (10/13/08) Forced Fumbles: 1 (3 times) Last vs. KC (9/18/11) Fumble Recoveries: 1 (5 times) Last at Dal. (9/23/12)

// TRANSACTIONS

Originally a 2nd-round (53rd pick overall) draft choice by Cle. in 2007...Signed by Det. on 7/30/11...Signed by TB on 3/14/12...Suspended 4 games on 11/26/12...Suspension lifted on 12/24/12... Released by TB on 7/22/13...Signed by SF on 8/8/13.

// 2012 (TAMPA BAY)

- Appeared in 10 games (10 starts), compiling 39 tackles, 1 INT, 1 FR and 8 PDs.
- Recorded 3 tackles, 1 INT and 1 PD at NYG (9/16). Returned the pick 60 yds. for a TD on a pass thrown by QB Eli Manning. It marked the second time he had returned an INT for a TD in his career.
- Registered 5 tackles and 1 FR at Dal. (9/23).

// 2011 (DETROIT)

- Started all 16 regular season games for the third time in his first 5 seasons in the NFL, tallying 73 tackles, 4 INTs, 1 FF and a career-high 16 PDs in his first season with the Detroit Lions.
- Notched 4 tackles, 1 INT, 1 FF and 2 PDs vs. KC (9/18).
- Compiled 4 tackles, 1 PD and 1 INT on a pass thrown by QB.
- Recorded 4 tackles, 1 PD and 1 INT vs. Atl. (10/23). Wright's INT came on a pass thrown by QB Matt Ryan, and was returned 22 yds. down to the Falcons 15-yd. line, setting up a Lions FG.
- Registered 6 tackles, 1 INT and 2 PDs vs. Car. (11/20).
- Tallied 4 tackles, 1 INT and 4 PDs vs. Min. (12/11).
- Appeared in the first postseason game of his career, notching 7 tackles and 1 PD in a losing effort at NO (1/7/12).

// 2010 (CLEVELAND)

- Played in 13 games (10 starts), tallying 42 tackles, 1 INT, 1 FR and 9 PDs.
- Tallied 5 tackles, 1 INT and 2 PDs vs. NE (11/7).
- Registered 2 tackles and 1 FR at Buf. (12/12).

// 2009 (CLEVELAND)

- For the second year in a row, started all 16 regular season games, compiling 65 tackles, 4 INTs and 14 PDs.
- Snagged his 1st INT of the season at Buf. (10/11), on a pass by QB Trent Edwards.
- Tallied 4 tackles, 1 PD and 1 INT at Det. (11/22). Returned the INT, thrown by QB Matthew Stafford, 47 yds. to the Lions 13-yd. line, setting up a Browns TD two plays later.
- Registered 5 tackles, 3 PDs and 1 INT vs. Oak. (12/27).
- In the season finale vs. Jax. (1/3/10), Wright recorded 5 tackles,
 1 PD and 1 INT, marking the second time in his career that he hauled in an INT in consecutive games.

// 2008 (CLEVELAND)

- Started all 16 regular season games, registering 74 tackles, 2 FFs, 3 FRs, 12 PDs and 3 INTs, one of which he took back 94 yds. for a TD.
- In the regular season opener vs. Dal. (9/7), Wright tallied 4 tackles and 1 INT, on a pass by QB Tony Romo, that he returned 20 vds
- Registered 7 tackles and 1 INT at Cin. (9/28). It marked the first time in his career with an INT in consecutive games.

- On Monday Night Football, Wright notched 3 tackles, 2 PDs and recorded an INT, on a pass thrown by QB Eli Manning, that he returned 94 yds. for his first career TD vs. NYG (10/13). His efforts during the game earned him NFC Defensive Player of the Week honors
- Forced his 1st career fumble at Was. (10/19), jarring the ball loose from RB Clinton Portis.
- Registered 4 tackles and recovered his 1st career fumble vs. Ind. (11/30).
- Tallied 4 tackles and 1 FR at Ten. (12/7), marking the first time in his career that he recovered a fumble in back-to-back games.
- Notched 2 tackles, 1 FF and 1 FR vs. Cin. (12/21).

// 2007 (CLEVELAND)

- Appeared in 14 games (13 starts), compiling 70 tackles, 1.0 sack, 1 INT and 11 PDs during his rookie season.
- Made his NFL debut and 1st career start at CB and registered 5 tackles vs. Pit. (9/9).
- Notched his 1st career INT on a pass from QB Cleo Lemon, adding 8 tackles and 1 PD vs. Mia. (10/14).
- Brought down QB Ben Roethlisberger, tallying his 1st career sack at Pit. (11/11). Also contributed 10 tackles and 1 PD.

// COLLEGE

Played his first two seasons, in 2003 and 2004, at USC before transferring to UNLV for one season, where he opted to enter the 2007 NFL Draft following his junior year. Played in 22 collegiate games (10 starts), totaling 62 tackles, 2.0 sacks, 3 INTs, 1 FF, 1 FR and 15 PDs. In 2006 at UNLV, played in 9 games (6 starts), and compiled 29 tackles, 1 INT, 1 FF and 9 PDs. Also added 2 carries for 36 yds. and returned 18 kickoffs for 430 yds. In 2004 at USC, was named to the Freshman All-Pac 10 team by *Sporting News*, after compiling 33 tackles 2.0 sacks, 2 INTs, 1 FR and 6 PDs. Redshirted in 2003, after having surgery on his hamstring, sidelining him the entire season.

// PERSONAL

- Attended Archbishop Riordan (CA) HS, where he was a 2002 SuperPrep All-Farwest, Tacoma-News Tribune Western 100, All-Northern California co-MVP and San Francisco Chronicle All-Metro first-team honoree as a RB and DB.
- As a senior, rushed for 1,166 yds. and 17 TDs, and caught 18 passes for 268 yds. for 4 TDs. On defense, added 80 tackles, 2 INTs, 4 FFs and 10 PDs.
- Competed on the track team where he participated in the 100 meter dash and long-jump.
- Born Eric Andrew Wright (7/24/85) in San Francisco, CA.

// INJURY REPORT

2007: Inactive for two games [vs. Hou. (11/25) and at Arz. (12/2)] with a knee injury.

2010: Inactive vs. Car. (11/28) with a knee injury; Placed on Injured Reserve on 12/20 with a knee injury.

2012: Inactive vs. Atl. (11/25) with an achilles injury.

										W	RI	ЭН	T'S	G/	ME-B	-GAN	1E.												
2007 (CI	leveland)										المم			2010 (C														
Date		,	P/S	Tot	Sol	Ast	Sk	Yds	Int	Yds	PD	FF	FR	Yds	Date		,	P/S	Tot	Sol	Ast	Sk	Yds	Int	Yds	PD	FF	FR \	/ds
Sep 9	Pit	L	1/1	5	2	3		0.0	0	0	0	0	0	0	Sep 12	at TB	L	1/1	4	3	1	0	0	0	0	1	0	0	0
Sep 16	Cin	W	1/1	6	4	2	0.0	0.0	0	0	1	0	0	0	Sep 19	KC	L	1/1	4	3	1	0	0	0	0	1	0	0	0
Sep 23	at Oak	L	1/1	3	2	1	0.0	0.0	0	0	0	0	0	0	Sep 26	at Bal	L	1/1	5	4	1	0	0	0	0	1	0	0	0
Sep 30	Bal	W	1/1	9	9	0	0.0	0.0	0	0	0	0	0	0	0ct 3	Cin	W	1/1	6	5	1	0	0	0	0	1	0	0	0
0ct 7	at NE	L W	1/1	6	4	2		0.0	0	0	2	0	0	0	0ct 10	Atl	L	1/1	3	3	0	0	0	0	0	1	0	0	0
Oct 14 Oct 28	Mia at StL	W	1/1 1/1	8 4	6 4	2	0.0	0.0	1 0	0 0	1	0	0	0	Oct 17 Oct 24	at Pit at NO	L W	1/1 1/1	3 1	2 1	1	0 0	0	0	0 0	1	0	0	0
Nov 4	Sea	W	1/1	8	5	3	0.0		0	0	1	0	0	0	Nov 7	NE	W	1/1	5	5	0	0	0	1	0	2	0	0	0
Nov 11	at Pit	L	1/1	10	9	1		11.0	0	0	1	0	0	0	Nov 14	NYJ	L	1/1	7	6	1	0	0	0	0	0	0	0	0
Nov 18	at Bal	W	1/1	1	1	0	0.0	0.0	0	0	0	0	0	0	Nov 21	at Jax	L	1/1	0	0	0	0	0	0	0	0	0	0	0
Nov 25	Hou	W	-	-			VE (K	′ 1	-	-	-	-	-	_	Nov 28	Car	W	-	-		4CTI\	VE (K	nee)	-	_	-	-	-	-
Dec 2	at Arz	L	- 1/0	_			VE (K		_	_	-	_	_	_	Dec 5	at Mia	W	1/0	1	1	0	0	0	0	0	0	0	0	0
Dec 9 Dec 16	at NYJ Buf	W W	1/0 1/1	0 5	0 3	0 2	0.0	0.0	0 0	0 0	0 1	0	0	0	Dec 12 Dec 19	at Buf at Cin	L	1/0 1/0	2 1	2 1	0	0	0	0	0 0	0	0	1	0
Dec 10	at Cin	L	1/1	3	3	0		0.0	0	0	3	0	0	0	Dec 19	at OIII	PI	aced o	-	-						- 1	U	U	U
Dec 30	SF	W	1/1	2	0	2		0.0	0	0	0	0	0	0_	TOTALS			13/10	42	36	6	0	0	1	0	9	0	1	0
TOTALS			14/13	70	52	18	1.0	11.0	1	0	11	0	0	0															
0000 (0)															2011 (D	,		D (0											
_ `	leveland	•	D/C	Tot	Cal	A a t	CI	Yds	Int	Vda	DD	FF	ГD	Vda	Date Con 11		W/L						Yds						
<u>Date</u> Sep 7	Opp Dal	VV/L	. P/S 1/1	<u>Tot</u> 4	3	1	Sk 0	0	1	20	0	<u> </u>	<u>rn</u> 0	0	Sep 11 Sep 18	at TB KC	W W	1/1 1/1	6 4	6 4	0	0 0	0	0 1	0 4	1 2	0 1	0	0
Sep 14	Pit	Ĺ	1/1	4	4	0	0	ő	Ó	0	1	0	0	0	Sep 25	at Min	W	1/1	7	6	1	0	0	0	0	0	0	0	0
Sep 21	at Bal	L	1/1	7	6	1	0	0	0	0	1	0	0	0	Oct 2	at Dal	W	1/1	3	3	0	0	0	0	0	0	0	0	0
Sep 28	at Cin	W	1/1	7	5	2	0	0	1	17	0	0	0	0	Oct 10	Chi	W	1/1	3	1	2	0	0	0	0	0	0	0	0
Oct 13	NYG	W	1/1	3	3	0	0	0	1	94t	2	0	0	0	Oct 16	SF	L	1/1	5	4	1	0	0	0	0	0	0	0	0
Oct 19	at Was	L	1/1	2	2	0	0	0	0	0	0	1	0	0	Oct 23	Atl	L	1/1	4	4	0	0	0	1	22	1	0	0	0
Oct 26 Nov 2	at Jax Bal	W L	1/1 1/1	4 5	3 5	1 0	0	0	0	0 0	1 2	0	0	0	Oct 30 Nov 13	at Den at Chi	W L	1/1 1/1	4 2	4 2	0	0	0	0	0 0	1	0	0	0
Nov 2	Den	Ĺ	1/1	4	2	2	0	0	0	0	1	0	0	0	Nov 20	Car	W	1/1	6	6	0	0	0	1	8	2	0	0	0
Nov 17	at Buf	W	1/1	8	4	4	0	0	0	0	0	0	0	0	Nov 24	GB	Ľ	1/1	6	5	1	0	0	0	0	1	0	0	0
Nov 23	Hou	L	1/1	7	5	2	0	0	0	0	1	0	0	0	Dec 4	at NO	L	1/1	2	1	1	0	0	0	0	2	0	0	0
Nov 30	Ind	L	1/1	4	3	1	0	0	0	0	0	0	1	0	Dec 11	Min	W	1/1	4	4	0	0	0	1	15	4	0	0	0
Dec 7	at Ten	L	1/1	4	4	0	0	0	0	0	0	0	1	0	Dec 18	at 0ak		1/1	7	7	0	0	0	0	0	0	0	0	0
Dec 15	at Phi	L	1/1	5	3	2	0	0	0	0	1	0	0	0	Dec 24	SD at CP	W	1/1	8 2	7 2	1	0	0	0	0	0	0	0	0
Dec 21 Dec 28	Cin at Pit	L	1/1 1/1	2 4	1 2	1	0	0 0	0	0	1	1	1 0	0	<u>Jan 1</u> Totals	at GB		1/1 16/16	73	66	<u>0</u> 7	<u>0</u> 0	0 0	<u>0</u>	0 49	1 16	0 1	<u>0</u>	0
TOTALS	utiit		16/16	74		19	0	Õ	3	131	12		3	0	TOTALO			10/10	10	00	•	Ü		7	73	10	•	•	•
															2011 Po	stseaso	•												
`	leveland	,	D/C	T-4	0-1	۸ ـ ـ	OI-	V-I-	14	V-I-	DD.		ED	V-I-	<u>Date</u>	Opp	W/L	<u>P/S</u>					Yds						_
Date Sep 13	Opp Min	VV/L	. P/S 1/1	3	3	AST 0	0 0	0	111t 0	1 as	<u> </u>	FF	<u>гк</u> 0	0	<u>Jan 7</u> TOTALS	at NO		1/1 1/1	7 7	5 5		0.0	0.0	0	<u>0</u>	1	<u>0</u>	<u>0</u>	0
Sep 20	at Den	Ĺ	1/1	4	3	1	0	0	0	0	0	0	0	0	TOTALO			.,.	•	•	_	0.0	0.0	Ū	·	• '	Ü	٠	•
Sep 27	at Bal	L	1/1	1	1	0	0	0	0	0	2	0	0	0	2012 (Ta	ampa Ba	ay)												
Oct 4	Cin	L	1/1	1	1	0	0	0	0	0	1	0	0	0	<u>Date</u>			. P/S					Yds						
Oct 11	at Buf	W	1/1	4	3	1	0	0	1	0	1	0	0	0	Sep 9	Car	W	1/1	4	4	0	0	0	0	0	2	0	0	0
Oct 18 Oct 25	at Pit GB	L L	1/1 1/1	4 4	4 4	0 0	0	0	0 0	0 0	2	0	0	0	Sep 16 Sep 23	at NYG at Dal	L	1/1 1/1	3 5	2 5	1 0	0	0	1 0	60t 0	1 0	0	0 1	0
Nov 1	at Chi	L	1/1	5	4	1	0	0	0	0	0	0	0	0	Sep 23	Was	Ĺ	1/1	3	2	1	0	0	0	0	0	0	0	0
Nov 16	Bal	Ĺ	1/1	3	2	1	0	0	0	0	1	0	0	0	Oct 14	KC	W	1/1	4	3	1	0	0	0	0	2	0	0	0
Nov 22	at Det	L	1/1	4	4	0	0	0	1	47	1	0	0	0	Oct 21	NO	L	1/1	8	7	1	0	0	0	0	2	0	0	0
Nov 29	Cin	L	1/1	4	2	2	0	0	0	0	0	0	0	0	Oct 25	at Min		1/1	4	4	0	0	0	0	0	1	0	0	0
Dec 6	SD	L	1/1	3	3	0	0	0	0	0	0	0	0	0	Nov 4	at Oak		1/1	4	3	1	0	0	0	0	0	0	0	0
Dec 10	Pit	W	1/1	7	7	0	0	0	0	0	1	0	0	0	Nov 11	SD et Cor	W	1/1	1	1	0	0	0	0	0	0	0	0	0
Dec 20 Dec 27	at KC Oak	W W	1/1 1/1	8 5	7 5	1 0	0	0	0 1	0 8	0 3	0	0	0 0	Nov 18 Nov 25	at Car Atl	W	1/1 –	3	3 INI	0 ∆CTI\	0 VF (Δ	0 l chille	<i>e)</i>	0	0	0	0	0
Jan 3	Jax	W	1/1	5	4	1	0	0	1	19	3 1	0	0	0	Dec 2	at Den	L	_					NDED		_	_	_	_	_
TOTALS			16/16		57	8	Ō	Õ	4	74	14		0	0	Dec 9	Phi	Ĺ	_					NDED		_	_	_	_	_
								·							Dec 16	at N0	L	_	IN/	ACTIV	E/SL	JSPE	NDED	_	_	-	_	_	_
															Dec 23	StL	L	_					NDED	-	-	-	-	-	-
															Dec 30		W	10/10	-		ACTI\		_	-	-	_	_	-	
															TOTALS			10/10	39	34	ິວ	0	0	1	60	8	0	1	0



SUNDAY, SEPTEMBER 8 GREEN BAY 28, SAN FRANCISCO 34 CANDLESTICK PARK



The 49ers opened up the 2013 season with a 34–28 victory over the Green Bay Packers. After forcing Green Bay to punt after their first two offensive possessions, QB Colin Kaepernick connected with five different receivers during a 13-play, 83-yd. drive as he completed 6 of 7 pass atts. for 79 yds. The drive was capped off with a 20-yd. TD pass to TE Vernon Davis. Green Bay responded with a 6-play, 80-yd. drive of their own as QB Aaron Rodgers found WR Randall Cobb for a 5-yd. TD pass with 1:05 remaining in the first quarter. On the Packers next possession, 49ers LB NaVorro Bowman brought down RB Eddie Lacy at the GB 13-yd. line, forcing a fumble. The ball was recovered by 49ers CB Tarell Brown, marking the first FR of his career. Three plays later, QB Colin Kaepernick connected with WR Anguan Boldin for a 10-yd. TD to take the lead 14-7. The Niners defense forced a three-and-out on the Packers next possession, and after trading punts, the 49ers recorded their second takeaway of the game. Packers TE Jermichael Finley bobbled an Aaron Rodgers pass and 49ers rookie S Eric Reid made a finger—tip catch for the interception. Reid became the first 49ers rookie to intercept a pass on opening day since both DB Don Griffin and CB Tim McKyer each registered an INT at TB (9/7/86). The 49ers could not capitalize on their strong field position as K Phil Dawson missed a 48-yd. FG att. wide left. With less than two minutes left in the first half. QB Aaron Rodgers led the Packers on an 8-play, 62-yd. drive that was capped off by a 12-yd. TD pass to TE Jermichael Finley with just 0:16 remaining in the first half. The TD evened the score at 14-14 heading into halftime. On the opening possession of the second half, 49ers QB Colin Kaepernick completed 4 of 4 pass atts. to WR Anquan Boldin for 70 yds. before finding TE Vernon Davis on a 2-yd. TD. After two subsequent punts, QB Aaron Rodgers led the Packers on a 7-play, 69 yd. drive and connected with WR Jordy Nelson for an 8-yd. TD pass to knot the score at 21-21. K Phil Dawson made a 27-yd. FG, his first for the 49ers, capping off a 10-play, 71-yd. drive. After three-and-outs by both teams, the Packers took their first lead of the game, 28–24. WR Jordy Nelson hauled in a 37-yd. pass and rookie RB Eddie Lacy rushed five times for 26 yards, including a 2-yd. TD run. The lead would last just 2:39 on the game clock. RB Frank Gore found the end zone on a 1-yd. TD run to put the 49ers up 31-28. The Packers offense was forced to punt after a three-and-out. The 49ers faced a fourth and two at the GB 36-yd. line with 3:00 remaining in the game. The 49ers converted the fourth-down attempt when Kaepernick scrambled right and connected with Boldin for 15 yds. Dawson connected from 33-yds., extending the 49ers lead to 34-28 with just 26 seconds remaining. Needing a TD, WR Randall Cobb hauled in a 36-yd. pass on the first play, but was tackled by S Donte Whitner inbounds to keep the clock running. Following a spike to stop the clock with 3 seconds remaining, 49ers LB Aldon Smith rushed QB Aaron Rodgers forcing an incomplete pass as time expired. 49ers QB Colin Kaepernick completed 69.2% of his passes for a career-high 412 passing vds, and WR Anguan Boldin finished with 13 recepts. and a league-best 208 receiving yds.

NOTES: Head coach Jim Harbaugh became just the first coach in franchise history to win opening day games in each of his first three seasons...According to the Elias Sports Bureau, the 49ers have been at .500 or better for each of Jim Harbaugh's 33 career games. That's the longest active streak to start a career since Pit. head coach Mike Tomlin. The Steelers were .500 or better for each of his first 34 games (2007-2009)...The 49ers have won three consecutive season openers for the first time since 2001-03 (2001 - W vs. Atl.; 2002 - W at NYG; 2003 - W Chi.)...The 49ers have won three consecutive games, including the playoffs, against GB for the first time since 10/18/81-12/06/87... QB Colin Kaepernick set the 49ers franchise record for most passing yards in a season opener as he completed 27 of 39 atts. for 412 yds., 3 TDs and a QB rating of 129.4. The previous mark was set by QB Steve Young, who threw for 363 yds. vs. NYJ (9/6/98)...Boldin's 208 rec. yds. set the 49ers franchise record for most rec. yds. on opening day. The previous mark of 169 rec. yds. was held by WR Jerry Rice vs. LA (9/5/94)...**Boldin** is the first 49er to register at least 10 recepts. in a game since TE Vernon Davis notched 10 recepts. for 102 yds. vs. Ten. (11/8/09)...TE **Vernon Davis** registered his 5th career multi-TD game, as he hauled in 6 recepts. for 98 yds. and 2 TDs...Davis' 6 TD recepts. vs. GB are the most by a tight end in NFL history, according to STATs, Inc... Davis has tallied at least 1 TD recept. in all five regular season games against Green Bay. ..RB Frank Gore notched his 52nd career rushing TD...Rookie S Eric Reid notched his first career INT off Packers QB Aaron Rodgers. Reid became the first 49ers rookie to intercept a pass on opening day since both DB Don Griffin and CB Tim McKyer each registered an INT at TB (9/7/86)...With 1.5 sacks vs. GB, LB Aldon Smith moves into a tie with Vikings DE Jared Allen for the most sacks in the NFL since the start of the 2011 season with 35.0 sacks...LB NaVorro **Bowman** notched his 2nd-career FF, stripping the ball from Packers RB Eddie Lacy. The loose ball was scooped up by CB Tarell Brown, marking his first-career FR. The takeaway led to a 10-yd. TD pass from Kaepernick to Boldin.

	1st	2nd	3rd	4th	Pts
Green Bay	7	7	7	7	28
San Francisco	7	7	7	13	34

SF – V. Davis, 20 pass from C. Kaepernick (P. Dawson) (13–83, 6:59)
GB – R. Cobb, 5 pass from A. Rodgers (M. Crosby) (6–80, 1:47)
SF – A. Boldin, 10 pass from C. Kaepernick (P. Dawson) (3–14, 2:18)
GB – J. Finley, 12 pass from A. Rodgers (M. Crosby) (8–62, 1:16)
SF – V. Davis, 2 pass from C. Kaepernick (P. Dawson) (9–80, 5:14)
GB – J. Nelson, 8 pass from A. Rodgers (M. Crosby) (7–69, 2:48)
SF – P. Dawson, 27 FG (10–71, 4:32)

GB – E. Lacy, 2 run (M. Crosby) (8–76, 2:30) **SF** – F. Gore, 1 run (P. Dawson) (5–80, 2:39) **SF** – P. Dawson, 33 FG (11–50, 4:26)

TEAM STATISTICS	<u>SF</u> 23	<u>GB</u> 23
First Downs	23	23
Net Yards Gained	385	494
Rushes/Yards	19/63	34/90
Net Yards Passing	322	404
Att/Comp/INT	37/21/1	39/27/0
Sacked/Yards Lost	2/8	2/11
Punts/Average	5/47.2	6/46.2
Fumbles/Lost	0/0	1/1
Penalties/Yards	11/85	5/44
Time of Possession	38:35	21:25
3rd Down Efficiency	9/18 (50%)	4/10 (40%)

RUSHING: 49ERS – F. Gore 21–44–1, C. Kaepernick 7–22, K. Hunter 6–24... **PACKERS** – E. Lacy 14–41, A. Rodgers 2–13, R. Cobb 2–6, J. Kuhn 1–3.

RECEIVING: 49ERS – A. Boldin 13–208–1, V. Davis 6–98–2, K. Williams 3–36, B. Miller 2–24, F. Gore 2–21, V. McDonald 1–25... **PACKERS** – J. Nelson 7–130–1, R. Cobb 7–108–1, J. Finley 5–56–1, E. Lacy 1–31, J. Starks 1–8.

PASSING: 49ERS – C. Kaepernick 39–27–412–0–3 TDs... **PACKERS** – A. Rodgers 37–21–333–1–3 TDs.

INTs: 49ERS - E. Reid 1-0... PACKERS - None

SACKS: 49ERS – A. Smith 1.5, R. McDonald 0.5... **PACKERS** – C. Matthews 1.0, J. Jolly 1.0.

49ERS TURNOVER RATIO: +2 (0 fumbles, 0 INTs/1 fumbles, 1 INT).

Weather: Sunny

Temperature: 69 degrees Wind: North 6 mph Playing Surface: Grass

Time: 3:22

Attendance: 69,732



SUNDAY, SEPTEMBER 15 SAN FRANCISCO 3, SEATTLE 29 CENTURYLINK FIELD



The 49ers played in a hostile environment at CenturyLink Field and departed from Seattle with their first loss of the 2013 season. On their first drive of the day, San Francisco went three-and-out but the defense forced Seattle into a three-and-out as well. As the Seahawks lined up for their first punt of the day, S Craig Dahl came flying from the left side to register his first-career blocked punt. It marked the first blocked punt by the 49ers since LB Larry Grant blocked P Robert Malone's punt at NYJ (9/30/12). After moving the ball to the Seahawks 5-yd. line, QB Colin Kaepernick's pass was tipped into the air by CB Walter Thurmond and intercepted by S Earl Thomas. Just five plays later, Seahawks QB Russell Wilson threw a deep ball that was intercepted by 49ers rookie S Eric Reid. On the play, Reid became the first rookie since the merger in 1970 to record interceptions in each of the team's first two games. Neither team managed to put together a scoring drive during the first quarter, which was temporarily suspended due to severe weather with 3:13 remaining. After a one-hour delay, play resumed at 7:05 PM PDT. With 10:44 remaining in the second quarter, 49ers FB Bruce Miller was flagged for holding in the end zone, resulting in a safety. The Seahawks received the punt and quickly were forced into another three-and-out. Choosing not to punt, QB Russell Wilson was stopped for no gain and the ball was turned over on downs. Two plays later, QB Colin Kaepernick had the ball stripped from behind by DE Cliff Avril, which was recovered by LB K.J. Wright at the SF 29-yd. line. The 49ers defense stalled the Seattle offense forcing a 30-yd. FG by K Steven Hauschka, extending Seattle's lead to 5-0. On the opening possession of the second half, Seattle went on a 10-play, 80-yd. drive highlighted by a 51-yd. pass to WR Doug Baldwin, with RB Marshawn Lynch capping off the drive with a 14-yd. TD run. San Francisco responded with a 9-play, 71-yd. drive of their own, but was forced to settle for a 21yd. FG by K Phil Dawson. Seattle moved right back downfield, aided by two 49ers penalties totaling 54 yds. With 13:51 left in the game, QB Russell Wil– son connected with RB Marshawn Lynch on a 7-yd. TD pass, extending the Seahawks lead to 19–3. Following an INT by CB Richard Sherman, K Steven Hauschka made a 37-yd. FG. After a Seattle punt, QB Colin Kaepernick was intercepted by S Kam Chancellor, who returned it to the SF 2-yd. line. RB Marshawn Lynch found the end zone on the next play with a 2-yd TD run, making it 29-3 with 4:26 remaining in the game.

NOTES: S Eric Reid registered his 2nd INT of the season, picking off a pass by Seahawks QB Russell Wilson. According to the Elias Sports Bureau, Reid is the only 49ers rookie, since the merger in 1970, to register an INT in each of the team's first two games. The last rookie in the NFL to register an INT in the team's first two games was Phi. S Nate Allen in 2010...DL Glenn Dorsey notched his first sack as a member of the 49ers, and the 5th of his career, bringing down Seahawks QB Russell Wilson...LB Aldon Smith brought down Wilson two times, giving him 3.5 sacks on the season and 37.0 for his career. This marked Smith's 10th career game, and first of the season, with 2.0-or-more sacks. Since 2011, Smith's 37.0 sacks rank first in the NFL... LB Ahmad Brooks tallied his first sack of the season, 27.5 for his career, as he also brought down Wilson...S **Craig Dahl** registered his first-career blocked punt on Seahawks P Jon Ryan. It marked the first blocked punt by the 49ers since LB Larry Grant blocked P Robert Malone's punt at NYJ (9/30/12)...QB Colin Kaepernick set a regular season career-high with 87 yds. rushing on 9 atts...TE Garrett Celek and NT Ian Williams each made their first-career start.

	1st	2nd	3rd	4th	Pts
San Francisco	0	0	3	0	3
Seattle	0	5	7	17	29

SEA - Penalty on B. Miller enforced in end zone for a Safety

SEA – S. Hauschka, 30 FG (6–17, 2:15)

SEA – M. Lynch, 14 run (S. Hauschka) (10–80, 5:48)

SF – P. Dawson, 21 FG (9–71, 4:52)

SEA – M. Lynch, 7 pass from R. Wilson (S. Hauschka) (10–80, 5:36)

SEA – S. Hauschka, 37 FG (4–6, 1:36)

SEA – M. Lynch, 2 run (S. Hauschka) (1–2, 0:04)

TEAM STATISTICS	<u>SF</u> 12	SEA
First Downs	12	19
Net Yards Gained	207	290
Rushes/Yards	20/100	47/172
Net Yards Passing	107	118
Att/Comp/INT	28/13/3	19/8/1
Sacked/Yards Lost	3/20	4/24
Punts/Average	4/49.0	5/34.0
Fumbles/Lost	2/2	1/0
Penalties/Yards	12/121	10/84
Time of Possession	23:17	36:43
3rd Down Efficiency	3/12 (25%)	5/16 (31%)

RUSHING: 49ERS – C. Kaepernick 9–87, F. Gore 9–16, A. Dixon 1–4, K. Hunter 1 (–7)... **SEAHAWKS** – M. Lynch, 28–98–2, R. Wilson 10–33, R. Turbin 6–31, S. Ware 3–10.

RECEIVING: 49ERS – K. Williams 4–39, V. Davis 3–20, B. Miller 2–22, V. McDonald 1–19, F. Gore 1–14, A. Boldin 1–7, M. Moore 1–6... **SEAHAWKS** – M. Lynch 3–37–1, Z. Miller 2–22, D. Baldwin 1–51, G. Tate 1–19, S. Rice 1–13.

PASSING: 49ERS – C. Kaepernick 28–13–127–3–0 TDs... **SEAHAWKS** – R. Wilson 19–8–142–1–1 TDs.

INTs: 49ERS – E. Reid 1–1... **SEAHAWKS** – K. Chancellor 1–30, R. Sherman 1–28, E. Thomas 1–11.

SACKS: 49ERS – A. Smith 2.0, A. Brooks 1.0, G. Dorsey 1.0... **SEAHAWKS** – K. Wright 1.0, M. Bennett 1.0, C. Avril 1.0.

49ERS TURNOVER RATIO: -4 (2 fumble, 3 INT/0 fumbles, 1 INT).

Weather: Cloudy

Temperature: 64 degrees **Wind:** SSW 6 mph **Playing Surface:** Field Turf

Time: 4:09

Attendance: 68,338



SUNDAY, SEPTEMBER 22 INDIANAPOLIS 27, SAN FRANCISCO 7 CANDLESTICK PARK



The San Francisco 49ers dropped a hard-fought battle with the Indianapolis Colts at Candlestick Park, 27-7. Indianapolis took a 7-0 lead on their opening possession when QB Andrew Luck lead the Colts on a 7-play, 80-yd. drive that was capped off with a 1-yd. TD run by RB Trent Richardson. After a three-and-out by both teams, the 49ers responded with a lengthy 91-yd. scoring drive to even the score at 7-7. RB Frank Gore had 3 carries for 54 yds. and RB Kendall Hunter found the end zone with a 13-yd. run to finish off the longest scoring drive of the season for the 49ers. On the ensuing possession, the Niners defense stopped Trent Richardson for no gain, forced an incomplete pass by Luck and recorded a 7-yd. sack by DT Justin Smith to force a punt, but could not turn the next possession into points. With 7:00 remaining in the first half, Indianapolis recaptured the lead when K Adam Vinatieri converted a 43-yd. FG att. Eight minutes into the second half, the Colts extended their lead to 13-7 when Vinatieri split the uprights again on a 41-yd. FG att. The score remained 13-7 until the 4th gtr. Colts QB Andrew Luck capped off an 11-play, 80-yd. drive with a 6-yd. TD run. On the next drive, QB Colin Kaepernick was sacked at the 49ers 8-yd. line and fumbled which was recovered by Indianapolis. RB Ahmad Bradshaw found the end zone with a 1-yd. TD three plays later to make the score 27-7. Colin Kaepernick completed 5 of 8 passes for 64 yds. on the 49ers final drive before his final pass was tipped at the line of scrimmage and intercepted. The Colts wound down the final seconds off the clock with a kneel down.

NOTES: With 21 rec. yds. on the day, RB **Frank Gore** now has 2,687 career rec. yds., moving into 2nd place in franchise history for the most receiving yds. by a running back. RB Roger Craig holds the franchise record with 4,442 career. rec. yds...RB **Kendall Hunter** capped off a 9 play, 91–yd. drive with a 13–yd. TD run. This marked Hunter's 5th career TD and 1st of the season...DT **Justin Smith** notched his 1st sack of the season, bringing down Colts QB Andrew Luck. Smith now has 76.5 career sacks...TE **Vance McDonald** made his first career start and DL **Glenn Dorsey** made his first start as a member of the 49ers.

	1st	2nd	3rd	4th	Pts
Indianapolis	7	3	3	14	27
San Francisco	7	0	0	0	7

IND – T. Richardson, 1 run (A. Vinatieri) (7–80, 3:40)
 SF – K. Hunter, 13 run (P. Dawson) (9–91, 4:34)

IND — A. Vinatieri, 43 FG (8–30, 4:48)
IND — A. Vinatieri, 41 FG (10–52, 5:08)
IND — A. Luck, 6 run (A. Vinatieri) (11–80, 7:01)
IND — A. Bradshaw, 1 run (A. Vinatieri) (3–8, 0:56)

TEAM STATISTICS	<u>IND</u>	<u>SF</u> 14
First Downs	23	14
Net Yards Gained	336	254
Rushes/Yards	39/179	23/115
Net Yards Passing	157	139
Att/Comp/INT	27/18/0	27/13/1
Sacked/Yards Lost	1/7	3/11
Punts/Average	4/44.5	7/38.4
Fumbles/Lost	0/0	1/1
Penalties/Yards	1/10	6/48
Time of Possession	36:25	23:35
3rd Down Efficiency	5/12 (42%)	3/12 (25%)

RUSHING: 49ERS – F. Gore 11–82, C. Kaepernick 7–20, H. Hunter 4–14, A. Dixon 1–(–1)... **COLTS** – A. Bradshaw 19–95–1, T. Richardson 13–35–1, D. Brown 3–25, A. Luck 4–24–1.

RECEIVING: 49ERS – A. Boldin 5–67, F. Gore 2–21, K. Williams 2–12, G. Celek 1–30, B. Miller 1–10, V. McDonald 1–6, K. Hunter 1–4... **COLTS** – R. Wayne, 5–63, D. Heyward–Bey 5–59, A. Bradshaw 3–16, T. Hilton 2–13, C. Fleener 2–13.

PASSING: 49ERS – C. Kaepernick 27–13–150–1–0 TDs... **COLTS** – A. Luck 27–18–164–0–0 TDs.

INTs: 49ERS - None... COLTS - C. Vaughn 1-1.

SACKS: 49ERS - J. Smith 1.0... COLTS - R. Mathis 1.5, J. Freeman 1.0, C. Redding 0.5.

49ERS TURNOVER RATIO: -2 (1 fumble, 1 INT/0 fumble, 0 INT).

Weather: Sunny

Temperature: 66 degrees **Wind:** Northeast 5 mph **Playing Surface:** Grass

Time: 2:48

Attendance: 69,732



THURSDAY, SEPTEMBER 26 SAN FRANCISCO 35, ST. LOUIS 11 EDWARD JONES DOME



The 49ers rebounded on the road with a rout of the St. Louis Rams, 35–11, on Thursday Night Football. The Rams got on the board first when K Greg Zuerlein converted a 40-yd. FG att. with 7:13 remaining in the 1st gtr. Following several punts back and forth, the 49ers responded with a lengthy 80-yd. TD drive. A 27-yd. rush by RB Frank Gore and a 42-yd. pass from QB Colin Kaepernick to WR Anguan Boldin helped move the 49ers within striking distance of the end zone. On 3rd and 19, Kaepernick found Boldin, who tiptoed the sideline and lunged into the end zone, giving the 49ers a 7–3 lead with 6:22 remaining in the 2nd qtr. On the ensuing possession, Rams QB Sam Bradford threw a deep ball into the end zone that was tipped into the air by CB Tramaine Brock and intercepted by S Donte Whitner for a touchback. Kaepernick connected with four different receivers as the 49ers moved the ball into Rams territory. After a first-down run on 3rd and 1 by Frank Gore was reversed, the 49ers chose not to kick on 4th down. Instead, the ball was handed off to Gore, who received great blocking and outran the defense 34 yards to the corner of the end zone to give the 49ers a 14-3 lead. The Niners forced a very quick three-and-out and received the ball at the SF 39-yd. line. With 0:04 remaining in the first half, K Phil Dawson attempted a free-kick 71-yd. FG, which missed wide left. On the second play from scrimmage in the second half, RB Frank Gore was stripped by Rams LB Alec Ogletree and the ball was recovered by S Rodney McLeod at the SF 44-yd. line. Despite the great field position, the Rams offense was stifled and was forced to punt. The Niners then went on an 11-play, 88 yd. TD drive, capped off with a 12-yd. pass from QB Colin Kaepernick to TE Vernon Davis to extend the lead to 21-3. With 11:18 remaining in the game, 49ers LB NaVorro Bowman sacked QB Sam Bradford forcing a fumble. After a scramble to recover the loose ball, 49ers DT Tony Jerod-Eddie pounced on it at the StL 3-yd. line. Two plays later, RB Anthony Dixon found the end zone from 1-yd. out. The Rams scored their first TD of the game four plays after a 49ers turnover when Bradford connected with TE Lance Kendricks for a 6-yd. score. After a successful two-point conversion, the 49ers lead was trimmed to 28-11. The 49ers were handed great field position after the onside kick attempt went out of bounds. The 49ers extended the lead to 35-11 when RB Kendall Hunter found the end zone with a 29-yd. TD run, marking the first time the 49ers have had three different running backs score a rushing TD in the same game since 12/2/01 vs. Buf. (Garrison Hearst, Fred Beasley, Paul Smith). The teams traded punts before Rams QB Sam Bradford kneeled to end the game.

NOTES: The 49ers improved their record in Prime Time to 64-33...Harbaugh improved his road record to 12-6, which is tied for 3rd best in the NFL since the start of the 2011 season...The **49ers** improved their record on Thursday Night Football to 7–2...The **49ers defense** held the Rams to 18 yds. rushing on 19 carries (0.9 avg.). This marks the 7th-best single-game defensive rushing performance in franchise history...RB Frank Gore rushed for 153 yds. and 1 TD on 20 carries. The 153 yds. by Gore are t-5th most in a single game in his career...Gore now has 14 rushing TDs against the Rams, the most by any player against the Rams in NFL history... **Gore** rushed for 107 yds. and 1 TD on 10 carries in the first half. This marks the 7th time he surpassed the 100-yd. mark in the first half in his career and the first time since 10/30/11 vs. Cle. (103 yds. and 1 TD on 19 carries)...The 49ers improve to 26-7 when Gore has 100-yd.-ormore... The **49ers** had 3 rushing TDs vs. the Rams. It marked the first time the 49ers have had three different RBs score a rushing TD in the same game since 12/2/01 vs. Buf. (Garrison Hearst, Fred Beasley and Paul Smith). QB Colin Kaepernick completed 15-of-23 for 167 yds., 2 TDs, and a QB rating of 115.7. The 49ers improved to 6-0 when Kaepernick starts and has a QB rating of 100.0-or-better...WR **Anquan Boldin** finished the day with 5 recepts. for 90 yds. and 1 TD. He hauled in his 2nd TD of the season, and 60th of his career, on a 20-yd. TD pass from QB Colin Kaepernick... TE **Vernon Davis** hauled in his 3rd TD of the season on a 12-yd. TD pass from QB Colin Kaepernick. Davis now has 43 career TDs...S Donte Whitner picked off Rams QB Sam Bradford, marking his 1st INT of the season and 9th of his career...LB NaVorro Bowman sacked and stripped Bradford and the loose ball was recovered by DT **Tony Jerod-Eddie**. It marked the 2nd FF of the season and 3rd career FF for Bowman and the first-career FR for Jerod-Eddie...The 49ers defense registered 5.0 sacks on Rams QB Sam Bradford. This marks the first time the 49ers defense notched 5.0 sacksor-more in a game since 11/25/12 at NO (5.0 sacks of QB Drew Brees).

	1st	2nd	3rd	4th	Pts
San Francisco	0	14	7	14	35
St. Louis	3	0	0	8	11

STL – G. Zuerlein, 40 FG (5–35, 1:57)

F - A. Boldin, 20 pass from C. Kaepernick (P. Dawson) (7–80, 2:55)

SF – F. Gore, 34 run (P. Dawson) (8–80, 3:19)

SF - V. Davis, 12 pass from C. Kaepernick (P. Dawson) (11–88, 5:03)

SF – A. Dixon, 1 run (P. Dawson) (2–3, 0:48)

STL – L. Hendricks, 6 pass from S. Bradford (B. Cunningham run) (4–24, 0:57)

SF – K. Hunter, 29 run (P. Dawson) (4–42, 1:19)

TEAM STATISTICS	<u>SF</u> 19	<u>STL</u>
First Downs	19	14
Net Yards Gained	370	188
Rushes/Yards	40/219	19/18
Net Yards Passing	151	170
Att/Comp/INT	23/15/0	41/19/1
Sacked/Yards Lost	2/16	5/32
Punts/Average	7/52.0	11/42.7
Fumbles/Lost	2/2	2/1
Penalties/Yards	10/85	8/82
Time of Possession	31:45	28:15
3rd Down Efficiency	6/15 (40%)	3/17 (18%)

RUSHING: 49ERS – F. Gore 20–153–1, K. Hunter 11–49–1, C. Kaepernick 3–11, A. Dixon 3–6–1, L. James 3–0... **RAMS** – D. Richardson 12–16, B. Cunningham 4–6, S. Bradford 3–(–4).

RECEIVING: 49ERS – A. Boldin 5–90–1, B. Miller 3–22, J. Baldwin 2–19, V. Davis 2–18–1, V. McDonald 1–9, K. Hunter 1–9, Q. Patton 1–0... **RAMS** – A. Pettis 5–59, C. Givens 4–49, J. Cook 4–45, T. Austin 2–6, B. Cunningham 1–17, B. Quick 1–12, D. Richardson 1–8, L. Kendricks 1–6–1.

PASSING: 49ERS – C. Kaepernick 23-15-167-0-2 TDs... **RAMS** – S. Bradford 41-19-202-1-1 TDs.

INTs: 49ERS - D. Whitner 1-0... RAMS - None.

SACKS: 49ERS – N. Bowman 2.0, A. Brooks 1.5, G. Dorsey 1.0, J. Smith 0.5... **RAMS** – R. Quinn 1.0, C. Long 0.5, M. Brockers 0.5.

49ERS TURNOVER RATIO: 0 (2 fumbles, 0 INT/1 fumble, 1 INT).

Weather: Dome

Temperature: 75 degrees

Wind: None

Playing Surface: Field Turf

Time: 3:32

Attendance: 56,640



SUNDAY, OCTOBER 6 HOUSTON 3, SAN FRANCISCO 34 CANDLESTICK PARK



The 49ers earned their second consecutive victory by scoring early and often in a rout of the Houston Texans, 34–3. On just the third play of the game, 49ers CB Tramaine Brock intercepted a pass by Texans QB Matt Schaub and returned it 18 yds. for a TD. It marked his third-career INT and first-career TD. The Texans put together a lengthy drive on the ensuing possession, but came up empty handed when K Randy Bullock missed a 45-yd. FG att. wide left. The 49ers used the good field position to turn their first offensive possession into points. QB Colin Kaepernick completed 4 of 6 pass atts. for 45 yds. and RB Frank Gore finished off the drive with a 1-yd. TD run, making the score 14-0. The 12-play, 65-yd. scoring drive lasted 5:51, marking their second-longest drive of the season. Following punts by both teams, CB Tramaine Brock came up with another stellar defensive play. With 7:08 remaining in the first half, Brock broke quickly on a pass intended for WR Andre Johnson, tipped the pass into the air, and hauled in his second INT of the game. He returned it 13 yds. to the Hou. 32-yd. line and put the 49ers in prime position to extend their lead once again. Colin Kaepernick scrambled for 14 yds. and Frank Gore rushed twice for 16 yds., putting the 49ers just 2-yds. from the goal line. RB Anthony Dixon took the handoff and got into the end zone, extending the lead to 21-0. It marked the first time Dixon had recorded TDs in consecutive games in his career. The scored remained 21-0 until the 3rd qtr. Texans QB Matt Schaub and RB Arian Foster played key roles in a 7-play, 43-yd. drive, that was capped off with a 41-yd. FG by K Randy Bullock. After punts by both teams, the 49ers began from the SF 41-yd. line. The Niners gained 39 yds. on 8 plays, including a 26-yd. run by Frank Gore, to get into FG range for K Phil Dawson. Dawson nailed a 38-yd. FG, his third of the season, extending the 49ers lead to 24-3. With :33 seconds left in the 3rd qtr., 49ers DT Tony Jerod-Eddie intercepted a QB Matt Schaub pass and returned it 6 yds. to the SF 31-yd. line. It marked the first INT by a 49ers defensive lineman since DT Ray McDonald returned an INT 31 yds. for a TD at Car. (10/24/10). Three plays later, QB Colin Kaepernick found TE Vernon Davis open down the left sideline and hit him in stride. Davis outran S Ed Reed into the end zone for a 64-yd. TD, marking the third-longest TD recept. of his career [73t at StL (1/3/10); 66t at GB (12/5/10)]. The 49ers registered their fourth takeaway of the game on the Texans next possession. With 13:34 remaining in the 4th qtr., 49ers S Donte Whitner stripped the ball away from RB Ben Tate and recovered the fumble. As he got up to run, the ball slipped out of his hands and was recovered by CB Tarell Brown, who gained 16 vds, and was shoved out of bounds at the Hou. 16-yd. line. After three short runs, K Phil Dawson converted a 24-yd. FG, his second of the game, extending the lead to 34-3. The 49ers forced an unsuccessful 4th down att. by the Texans on their next possession and kneeled down to run down the clock.

NOTES: The **49ers** improved their overall record in prime time to 65–33 and to 39–15 at home...The **49ers** improved their record to 15–3–1 at home since head coach **Jim Harbaugh** took over in 2011. San Francisco has the 3rd highest winning percentage (.816) in the NFL during that time span [GB] -17-1 (.944); Bal. -16-2 (.889)]...**Harbaugh** improved his record against the AFC to 8-2, giving him the best record by a current NFC head coach against the AFC...The **49ers** won the game by 31 points, marking the largest margin of victory for the team since 10/7/12 [42 points vs. Buf., 45–3]... The **49ers defense** forced 4 turnovers against Hou., marking the first time the defense forced 4-or-more turnovers in a game since 12/16/12 at NE (2 INTs, 2 FRs)...The **49ers** recorded 3 INTs on the night, marking the first game with 3-or-more INTs since 12/19/11 vs. Pit. (3 INTs)...CB Tramaine **Brock** registered his first career multi–INT game and the first by the 49ers since 1/1/12 (CB Tarell Brown – 2 INTs at StL)...**Brock** picked off Texans QB Matt Schaub and returned it 18 yds. for a TD, marking his first career TD and third career INT. It is the first INT returned for a TD by the 49ers since 11/25/12...DT **Tony Jerod–Eddie** registered his first career INT, picking off Schaub. This marks the first INT by a 49ers defense lineman since DT Ray McDonald returned an INT 31 yds. for a TD at Car. (10/24/10)...TE Vernon Davis hauled in a 64-yd. TD pass from QB Colin Kaepernick. This marked the third-longest TD reception in his career [73t at StL (1/3/10); 66t at GB (12/5/10)]

	1st	2nd	3rd	4th	Pts
Houston	0	0	3	0	3
San Francisco	14	7	3	10	34

 SF
 T. Brock, 18 INT return (P. Dawson)

 SF
 F. Gore, 1 run (P. Dawson) (12–65, 5:51)

 SF
 A. Dixon, 2 run (P. Dawson) (4–32, 1:58)

HOU – R. Bullock, 41 FG (7–43, 2:36) **SF** – P. Dawson, 38 FG (8–39, 3:20)

SF - V. Davis, 64 pass from C. Kaepernick (P. Dawson) (3–69, 1:09)

SF – P. Dawson, 24 FG (4–2, 2:31)

TEAM STATISTICS	<u>HOU</u>	<u>SF</u>
First Downs	17	17
Net Yards Gained	313	284
Rushes/Yards	30/131	36/177
Net Yards Passing	182	107
Att/Comp/INT	40/22/3	15/6/0
Sacked/Yards Lost	1/6	1/6
Punts/Average	3/41.0	4/43.8
Fumbles/Lost	2/1	1/0
Penalties/Yards	7/52	3/17
Time of Possession	33:52	26:08
3rd Down Efficiency	6/16 (38%)	4/11 (36%)

RUSHING: 49ERS – F. Gore 17–81–1, L. James 4–31, K. Hunter 5–29, C. Kaepernick 1–14, K. Williams 1–13, A. Dixon 5–12–1, C. McCoy 3–(–3)... **TEXANS** – A. Foster 21–98, B. Tate 7–28, C. Wood 1–5, T. Yates 1–0.

RECEIVING: 49ERS – V. Davis 3–88–1, A. Boldin 2–21, B. Miller 1–4... **TEXANS** – O. Daniels 6–60, A. Foster 4–20, A. Johnson 3–39, G. Graham 3–15, D. Hopkins 2–23, B. Tate 2–12, K. Martin 1–14, D. Posey 1–5.

PASSING: 49ERS – C. Kaepernick 15–6–113–0–1 TDs... **TEXANS** – M. Schaub 35–19–173–3–0 TDs. T. Yates 5–3–15–0–0 TDs.

INTs: 49ERS – T. Brock 2–31–1, T. Jerod–Eddie 1–6... **TEXANS** – None.

SACKS: 49ERS – R. McDonald 1.0... **TEXANS** – W. Mercilus 1.0.

49ERS TURNOVER RATIO: +4 (0 fumble, 0 INT/1 fumble, 3 INT).

Weather: Sunny Temperature: 76 degrees Wind: North 9 mph Playing Surface: Grass

Time: 2:50 **Attendance:** 69,732



SUNDAY, OCTOBER 13 ARIZONA 20, SAN FRANCISCO 32 CANDLESTICK PARK



The 49ers defeated division-rival Arizona 32-20 to earn their third consecutive victory. On just the Cardinals third pass attempt of the game, 49ers rookie S Eric Reid jumped a short route over the middle to record his 3rd INT of the season. Reid returned the pick 53 yds. to the ARZ 7-yd. line and K Phil Dawson converted a 35-yd. FG att. four plays later to give the 49ers a 3–0 lead. Later in the 1st qtr., the 49ers defense stepped up with another takeaway as CB Carlos Rogers intercepted a deep pass over the middle and returned it 11 yds. to the ARZ 11. The Niners extended their lead to 6-0 when K Phil Dawson made a 26-yd. FG with 4:35 remaining in the 1st qtr. The Cardinals took the lead just 1:25 later when QB Carson Palmer connected with WR Larry Fitzgerald on a 75-yd. catch-and-run TD. The 49ers then engineered a lengthy drive, but QB Colin Kaepernick has his pass intercepted by Cardinals S Yeremiah Bell in the end zone and fell forward to the 1 yd.—line. Three plays later, the Niners regained the lead when rookie LB Corey Lemonier came on a speed rush and sacked Palmer in the end zone for a safety. Just two plays after receiving the ball following the safety, the 49ers extended their lead to 15-7 as Kaepernick found TE Vernon Davis sprinting downfield for a 61-yd. TD. On the ensuing possession, the Cardinals answered with a TD drive of their own. Arizona used two long pass plays to get into the red zone and RB Andre Ellington capped it off with a 15-yd. TD run to make the score 15-14 with 7:09 remaining in the first half. Late in the 2nd qtr., the 49ers put together the final scoring drive of the first half. QB Colin Kaepernick completed 3 of 3 pass atts. for 58 yds., including a 35-yd. TD pass to TE Vernon Davis, extending their lead to 22-14 at the half. Davis finished the first half with 7 recepts. for 171 yds. and 2 TDs. After receiving the ball to start the second half, the 49ers punted to the Cardinals who produced a nine-play, 61-yd. scoring drive. Carson Palmer connected with WR Michael Floyd for a 10-yd. TD pass, but a failed twopoint conversion left the score 22-20. Despite a 32-yd. run by Frank Gore on the first play of the next series, the 49ers were forced to punt. The Cardinals used their next possession to drive again, but 49ers LB Patrick Willis stripped Fitzgerald at the SF 23-yd. line. The loose ball was scooped up by Niners S Eric Reid at the SF 11. After getting the ball back, the 49ers used an efficient pass game and a powerful run game to march downfield. On the eighth consecutive run of the drive, RB Kendall Hunter scored from 6 yds. out to extend the lead to 29-20. The 18-play, 89-vd, drive lasted an NFL season-long 9:32. The Niners defense forced the Cardinals' 4th turnover of the game just two plays into their next drive when Lemonier stripped Cardinals RB Alfonso Smith, which was recovered by 49ers LB NaVorro Bowman. K Phil Dawson made a 44-yd. FG, his 3rd FG of the game, to give the 49ers a 32-20 lead with 4:20 remaining in the game. The defense held the Cardinals from putting any points on the board to secure the 32-20 victory and move to 4-2 on the season.

NOTES: The **49ers** improved their all-time record against the Cardinals to 27–17 and 16–8 at home (16–5 at Candlestick Park)...The **49ers defense** forced 4 turnovers in the game and converted each of those into points (1) TD, 3 FGs)...QB **Colin Kaepernick** engineered a crucial 18-play, 89-yd. TD drive that took 9:32 off the clock, to extend the 49ers lead to 29-20. The 18-play drive is the longest in the NFL this season ... TE **Vernon Davis** finished the day with 8 recepts. for a career-high 180 yds. and 2 TDs... **Davis** became the first tight end in franchise history to record a TD recept. of 60-yds.-or-more in consecutive weeks [64-yd. TD recept. vs. Hou (10/6)]. The last NFL tight end recorded 60-yd. TD recepts. in consecutive games was Cin. TE Bob Trumpy [78-yd. TD vs. SD (9/21/69); 80-yd. TD vs. KC (9/28/69); 62-yd. TD at SD (10/4/69)]...WR Anquan Boldin notched his 800th career recept. on a 7-yd. pass by QB **Colin Kaepernick**, becoming the 4th fastest in NFL history to accomplish that milestone, doing so in 146 games (WR Marvin Harrison – 131 games; WR Andre Johnson – 137 games; WR Torry Holt - 142 games]...RB **Frank Gore** paced the ground game with 101 yds. on 25 carries...LB Corey Lemonier recorded his first career sack and first career safety, bringing down Cardinals QB Carson Palmer in the end zone...Lemonier registered his first career FF, jarring the ball loose from Arz. RB Alfonso Smith...S Eric Reid notched his 3rd INT of the season, picking off Palmer and returning it deep into Cardinals territory....CB Carlos Rogers registered his first INT of the season, 16th of his career.

	1st	2nd	3rd	4th	Pts
Arizona	7	7	6	0	20
San Francisco	6	16	0	10	32

SF – P. Dawson, 35 FG (4–10, 1:00) **SF** – P. Dawson, 26 FG (4–3, 1:35)

ARZ – L. Fitzgerald, 75 pass from C. Palmer (J. Feely) (3–80, 1:25)

SF – C. Palmer sacked in end zone by C. Lemonier for a safety

SF – V. Davis, 61 pass from C. Kaepernick (P. Dawson) (2–71, 0:51)

ARZ – A. Ellington, 15 run (J. Feely) (3–80, 1:28)

SF – V. Daviš, 35 pass from C. Kaepernick (P. Dawson) (3–58, 0:59) **ARZ** – M. Floyd, 10 pass from C. Palmer (J. Feely) (3–80, 1:28)

F – K. Hunter, 6 run (P. Dawson) (18–89, 9:32)

SF – P. Dawson, 44 FG (4–5, 1:41)

TEAM STATISTICS	ARZ	<u>SF</u> 20
First Downs	16	20
Net Yards Gained	403	387
Rushes/Yards	21/109	38/149
Net Yards Passing	294	238
Att/Comp/INT	41/25/2	29/16/1
Sacked/Yards Lost	1/4	2/14
Punts/Average	5/42.2	6/41.7
Fumbles/Lost	3/2	2/1
Penalties/Yards	6/38	4/35
Time of Possession	25:41	34:19
3rd Down Efficiency	5/13 (38%)	4/14 (29%)

RUSHING: 49ERS – F. Gore 25–101, C. Kaepernick 4–18, K. Hunter 3–11–1, M. Moore 1–9, B. Miller 2–6, A. Dixon 3–4... **CARDINALS** – A. Ellington 7–56–1, R. Mendenhall 10–40, S. Taylor 2–7, L. Fitzgerald 1–4, A. Smith 1–2.

RECEIVING: 49ERS – V. Davis 8–180–2, A. Boldin 3–28, K. Williams 1–14, B. Miller 1–11, J. Baldwin 1–9, V. McDonald 1–7, A. Dixon 1–3... **CARDI–NALS** – L. Fitzgerald 6–117–1, M. Floyd 5–44–1, A. Ellington 5–36, R. Housler 4–32, B. Golden 1–53, A. Roberts 1–5, J. Brown 1–5, J. Dray 1–4, R. Mendenhall 1–2.

PASSING: 49ERS – C. Kaepernick 29–16–252–1–2 TDs... **CARDINALS** – C. Palmer 41–25–298–2–2 TDs.

INTs: 49ERS – E. Reid 1–53, C. Rogers 1–11... **CARDINALS** – Y. Bell 1–0.

SACKS: 49ERS – C. Lemonier 1.0... **CARDINALS** – K. Dansby 0.5, C. Campbell 0.5.

49ERS TURNOVER RATIO: +2 (1 fumble, 1 INT/2 fumble, 2 INT).

Weather: Sunny

Temperature: 65 degrees Wind: NW 5 mph Playing Surface: Grass

Time: 3:31

Attendance: 69,732



SUNDAY, OCTOBER 20 SAN FRANCISCO 31, TENNESSEE 17



The 49ers earned their fourth consecutive victory with a 31–17 win on the road over the Tennessee Titans. Following a defensive stop on the first series of the game, the 49ers got on the board when K Phil Dawson converted a 44-yd. FG to cap off a 12-play, 65-yd. drive. The two teams traded punts before the Niners extended their lead to 10-0 with 6:50 remaining in the 2nd gtr. QB Colin Kaepernick engineered an 8-play, 80-yd. drive and finished it off by finding the end zone with a 20-yd. rush. Just three plays later, 49ers CB Tramaine Brock intercepted a Jake Locker pass and returned it 10 yds. to the TEN 45-yd. line. The takeaway marked Brock's 3rd INT of the season. Following a 20-yd. run by Kaepernick and a 20-yd. pass to rookie TE Vance McDonald, RB Frank Gore got in the end zone from 1 yd. out to extend the lead to 17–0. With the score, the 49ers had converted each of their last 12 takeaways into points (8 TDs, 4 FGs). On the opening series of the second half, Kaepernick completed all 4 pass atts. for 62 yds. and helped set up Gore for another 1-yd. TD run to cap off a 12-play, 79-yd. drive that lasted 7:40. Gore's 2nd TD of the game, and 67th of his career, moved him past former RB Roger Craig for the 3rd most TDs in franchise history. The score remained 24-0 until the 4th qtr. as the Titans strung together their first lengthy drive of the game and got as close as the SF 4-yd. line before a 9-yd. sack by LB Ahmad Brooks forced them to settle for a 31-yd. FG by K Rob Bironas. With 7:20 remaining in the game, the Titans found the end zone for the first time when QB Jake Locker connected with RB Chris Johnson on a 66-yd. catch-and-run TD. The 49ers were forced to punt on the ensuing series, but Titans RB Darius Reynaud muffed the catch. The loose ball rolled into the end zone where special teams ace Kassim Osgood recovered it for the TD, extending the lead to 31–10. On the next series, the Titans went 58 yds. in 10 plays and Jake Locker found TE Delanie Walker for a 26-yd. TD pass with 3:24 remaining. The 49ers recovered the ensuing onside kick att. and proceeded to run out the clock. QB Colin Kaepernick completed 13 of 21 passes for 199 yds. and had a passer rating of 93.2. The 49ers have now won all 9 games in which Kaepernick has a passer rating of 90.0 or higher (min. 10 atts.). DT Justin Smith finished with a game-high 2.0 sacks and rookie DT Quinton Dial made his NFL debut.

NOTES: The 49ers improved to 13-6 on the road since head coach Jim Harbaugh took over in 2011, ranking 3rd in the NFL in road win percentage during that span (.666) [Bill Belichick, NE - .700; John Fox, Den. - .722]... The **49ers** improved their all—time record against the Titans to 8-5 and 5-2 on the road (1-1 at LP Field)...The **49ers** recorded their fourth consecutive double-digit victory for the first time since 1997... Harbaugh improved his overall record to 29-9-1 as a head coach since he took over for the 49ers in 2011, which is the 3rd best win percentage (.756) in the NFL during that time span [Mike McCarthy, GB (30-8, .789); Bill Belichick, NE (30-9, .769)]... Harbaugh improved to 9-2 in his coaching career against the AFC, giving him the best record by a current NFC head coach against the AFC. He improved his record against the AFC South to 2-1... Harbaugh improved to 10-1 in the month of October since taking over in 2011...The 49ers have scored 30-or-more points in each of the last 4 games, marking the first time since 1998 (Weeks 12-15) that they have accomplished that feat... The **49ers** have converted each of their last 12 takeaways into points (8 TDs, 4 FGs)...WR Kassim Osgood recovered a muffed punt in the end zone. It marked the first muffed punt recovered for a TD by the 49ers since 10/4/09 vs. StL (LB Scott McKillop). It marked **Osgood**'s 3rd career special team's FR and first career FR for a TD. **Osgood** now has 6 career TDs (5 rec. and 1 FR). It's Osgood's first TD since 9/12/10 vs. Den. (24-yd. TD recept.)...QB Colin Kaepernick completed 13 of 21 passes for 199 yds. and a passer rating of 93.2. The **49ers** improved to 9-0 when **Kaepernick** has a passer rating of 90.0 or higher (min. 10 atts.)...QB Colin Kaepernick rushed for 68 yds. and 1 TD on 11 carries. The 20-yd. TD run was his 1st of the season and 6th of his career...RB Frank Gore registered 2 rushing TDs, each from 1-yd. out, marking his 9th career game with 2 rushing TDs and the first since 1/3/10 at StL (23 atts. for 107 yds., 2 TDs). This marks the first 49er to have 2 rushing TDs in a game since 1/2/11 vs. Arz. (RB Brian Westbrook – 13 atts. for 79 yds. and 2 TDs)...Gore now ranks 3rd in franchise history with 67 career TDs (56 rushing, 10 rec., 1 return)...**Gore** now has 404 career points, moving into 9th place in franchise history...DT Justin Smith registered 2.0 sacks on the day, marking his first multi-sack game of the season and the most in a game by Smith since 9/11/11 vs. Sea. (2.0)...LB Ahmad Brooks added a sack, giving him 3.5 sacks on the season and 30.0 for his career... CB Tramaine Brock tallied his 3rd INT of the season and 5th of his career... Rookie DT Quinton Dial made his NFL debut.

	1st	2nd	3rd	4th	Pts
San Francisco	3	14	7	7	31
Tennessee	0	0	0	17	17

- P. Dawson, 44 FG (12-65, 6:34)

SF C. Kaepernick, 20 run (P. Dawson) (8-80, 4:46)

SF - F. Gore, 1 run (P. Dawson) (6-45, 3:02)

SF - F. Gore, 1 run (P. Dawson) (12–79, 7:40)
TEN - R. Bironas, 31 FG (11–67, 3:43)
TEN - C. Johnson, 66 pass from J. Locker (R. Bironas) (2–86, 0:35) K. Osgood, fumble recovery in end zone (P. Dawson)

TEN – D. Walker, 26 pass from J. Locker (R. Bironas) (10–58, 2:59)

TEAM STATISTICS	SF 19	<u>TEN</u>
First Downs	19	15
Net Yards Gained	349	368
Rushes/Yards	41/153	13/70
Net Yards Passing	196	298
Att/Comp/INT	21/13/0	41/25/1
Sacked/Yards Lost	2/3	3/28
Punts/Average	6/43.5	6/43.8
Fumbles/Lost	0/0	1/1
Penalties/Yards	5/42	10/100
Time of Possession	35:46	24:14
3rd Down Efficiency	8/16 (50%)	5/14 (36%)

RUSHING: 49ERS – F. Gore 24–70–2, C. Kaepernick 11–68–1, A. Dixon 1–8, K. Hunter 4–6, B. Miller 1–1... **TITANS** – C. Johnson 9–39, J. Locker 3-29, S. Greene 1-2.

RECEIVING: 49ERS – A. Boldin 5–74, V. Davis 4–62, F. Gore 2–34, V. Mc– Donald 1–20, B. Miller 1–9... **TITANS** – K. Wright 9–98, C. Johnson 4–71– 1, N. Washington 3-62, D. Walker 3-52-1, D. Williams 3-25, K. Britt 1-8, J. Battle 1-6, D. Reynaud 1-4.

PASSING: 49ERS – C. Kaepernick 31–13–199–0–0 TDs... **TITANS** – J. Locker 41-25-326-1-2 TDs.

INTs: 49ERS – T. Brock 1–10... TITANS – None.

SACKS: 49ERS – J. Smith 2.0, A. Brooks 1.0... **TITANS** – A. Johnson 1.0, J. Casey 1.0.

49ERS TURNOVER RATIO: +2 (0 fumbles, 0 INT/1 fumble, 1 INT).

Weather: Sunny

Temperature: 68 degrees Wind: North 3 mph **Playing Surface:** Grass

Time: 3:17

Attendance: 69,143



SUNDAY, OCTOBER 27 SAN FRANCISCO 42, JACKSONVILLE 10 WEMBLEY STADIUM



The 49ers earned their fifth consecutive victory by defeating the Jacksonville Jaguars 42-10 at Wembley Stadium in London. It marked the 49ers second trip to London to play in the NFL's International Series, and improved to 2-0 at Wembley Stadium. The 49ers, now 6-2 entering the Bye week, started the game by driving 76 yds. on 8 plays en route to a 19-yd. TD run by RB Frank Gore. Following a punt by the Jaguars, the 49ers regained the ball and put together another lengthy scoring drive. Kaepernick capped off the 8-play, 80-yd. drive with a 13-yd. TD run after picking up key blocks from Gore and T Joe Staley to extend the lead to 14-0. The Niners defense forced a three-and-out by the Jaguars and their offense began right where it left off. With 11:52 remaining in the 2nd qtr., QB Colin Kaepernick con-nected with TE Vernon Davis in the corner of the end zone, capping off a 10play, 62-yd. drive and extending the lead to 21-0. The 49ers forced another three—and—out and took over at the SF 37—yd. line. Kaepernick completed long passes of 31 yds. and 19 yds. to TE Vernon Davis before using his legs to score his 2nd rushing TD of the game from 9 yds. out. The 6-play, 63-yd. drive took 2:38 off the clock. Both teams punted before the Jaguars were finally able to put points on the board just prior to halftime. Jacksonville drove 61 yds. on 12 plays and K Josh Scobee converted a 38-yd. FG att., making the score 28-3 at halftime. The Jaguars put together another lengthy drive on the opening possession of the 2nd half. However, after getting inside the red zone, the 49ers forced an incomplete pass on 4th and goal and held the Jaguars out of the end zone. On the ensuing possession, Gore was stripped by Jaguars DE Jason Babin and the loose ball was recovered by LB Russell Allen. Three plays later, Jaguars QB Chad Henne connected with WR Mike Brown on a 29-yd. TD pass, trimming the lead to 28-10. All of the 49ers running backs played a key role on the next possession. RB Anthony Dixon took the kickoff 47 yds. to the SF 46, RB Kendall Hunter rushed for 41 yds. on the first play of the drive and RB Frank Gore found the end zone with a 2-yd. TD run. The 4-play, 54-yd. drive extended their lead to 35-10. Four plays into the Jaguars next series, 49ers LB Patrick Willis forced a fumble by TE Marcedes Lewis and the loose ball was recovered by LB Dan Skuta who broke a tackle and and returned the fumble 47 yds. for a TD. It marked Skuta's first career TD and first career FR. The 49ers defense then forced another unsuccessful 4th and goal att. by the Jaguars and were able to run out the remaining 5:03 of the game. With Gore and Kaepernick each rushing for 2 TDs, it marked the first time in franchise history that a quarterback and running back each had 2 rushing TDs since 10/1/61 (QB Billy Kilmer - 2 TDs and HB-FB J.D. Smith). The 49ers have now scored 30-or-more points in each of the last 5 games, tying the franchise record set in 1994 and 1997.

NOTES: The **49ers** improved to 14–6 on the road since head coach **Jim** Harbaugh took over in 2011, tying New England Patriots head coach, Bill Belichick, for 1st in the NFL in road win percentage during that span (.700)... The 49ers improved to 2-0 all-time at Wembley Stadium, becoming only the second NFL team ever to win multiple games in London (New England – 2)...The **49ers** recorded their fifth consecutive double-digit victory for the first time since 1995...Harbaugh improved his overall record to 30-9-1 as a head coach, since he made his NFL head-coaching debut in 2011, becoming the fourth-fastest head coach to reach 30 wins since the merger in 1970...QB Colin Kaepernick and RB Frank Gore each registered 2 rushing TDs, marking the first time the 49ers had a quarterback and running each run for 2 TDs in the same game since 10/1/61 (QB Billy Kilmer – 2 TDs and HB-FB J.D. Smith - 2 TDs). The last time it happened in the NFL was on 11/9/03 (SD QB Doug Flutie – 2 TDs and RB LaDainian Tomlinson – 2 TDs)... LB Patrick Willis tallied his 2nd FF of the season, 16th of his career, as he stripped the ball from TE Marcedes Lewis. The fumble was picked up by LB **Dan Skuta** and returned 33-yds. for a TD. It marked **Skuta**'s first career TD and first career FR...The **49ers** have scored 30-or-more points in each of the last 5 games, tying the franchise record. The team also accomplished this feat in 1994 and 1997...The 49ers converted 6 of 9 third down conversions (66.7 pct.), the highest third down percentage by the team since 12/14/03 (6 for 9 – 66.7 pct. at Cin.)...The **49ers** rushed for 221 yds. and 4 TDs on 38 carries at Jax., the most rushing yds. in a game by the team this season and the 4th most in the NFL...The 49ers 4 rushing TDs are the most by any team in a game in the NFL season... It marked the first time in his career that Gore registered 2 rushing TDs in consecutive games...The **49ers** are 10–0 when **Kaepernick** has a passer rating of 90.0 or higher (min. 10 atts.)... Kaepernick also had 7 carries for 54 yds. (7.7 avg.) and 2 TDs, marking his first career game with 2 rushing TDs...RB Kendall Hunter rushed for a career-high 84 yds. on 9 carries (9.3 avg.).

	1st	2nd	3rd	4th	Pts
San Francisco	14	14	7	7	42
Jacksonville	0	3	7	17	10

- F. Gore, 19 run (P. Dawson) (8-76, 3:18) SF

C. Kaepernick, 12 run (P. Dawson) (8–80, 4:14)
V. Davis, 2 pass from C. Kaepernick (P. Dawson) (10–72, 4;41) SF

SF – C. Kaepernick, 9 run (P. Dawson) (6–63, 2:38) **JAX** – J. Scobee, 38 FG (12–60, 2:40)

JAX – M. Brown, 29 pass from C. Henne (J. Scobee) (3–28, 0:52)

F. Gore, 2 run (P. Dawson) (4-54, 2:08) - D. Skuta, 47 fumble return (P. Dawson)

TEAM STATISTICS	<u>SF</u>	<u>JAX</u>
First Downs	<u>SF</u> 25	20
Net Yards Gained	398	318
Rushes/Yards	38/221	25/90
Net Yards Passing	177	228
Att/Comp/INT	17/11/0	45/29/0
Sacked/Yards Lost	0/0	0/0
Punts/Average	1/45.0	4/38.5
Fumbles/Lost	3/1	1/1
Penalties/Yards	4/35	6/76
Time of Possession	28:29	31:31
3rd Down Efficiency	6/9 (67%)	4/14 (29%)

RUSHING: 49ERS – K. Hunter 9–84, F. Gore 19–71–2, C. Kaepernick 7–54–2, K. Williams 1–10, A. Dixon 1–2, B. Miller 1–0... **JAGUARS** – M. Jones-Drew 19-75, D. Robinson 4-15, C. Henne 1-1, J. Blackmon 1-(-1).

RECEIVING: 49ERS – A. Boldin 4–56, V. Davis 3–52, B. Miller 2–56, K. Williams 1-7, F. Gore 1-6... **JAGUARS** - C. Shorts 7-74, M. Jones-Drew 6-47, J. Blackmon 4-31, M. Brown 3-43-1, J. Forsett 3-6, W. Ta'ufo'ou 3-3, A. Sanders 1-11, C. Harbor 1-7, M. Lewis 1-6.

PASSING: 49ERS – C. Kaepernick 16–10–164–0–1 TDs... **JAGUARS** – C. Henne 45-29-228-0-1 TDs.

INTs: 49ERS - None... JAGUARS - None.

SACKS: 49ERS - None... JAGUARS - None.

49ERS TURNOVER RATIO: 0 (1 fumbles, 0 INT/1 fumble, 0 INT).

Weather: Rain Showers **Temperature:** 60 degrees Wind: WSW 13 mph Playing Surface: Grass

Time: 2:5

Attendance: 83,559



SUNDAY, NOVEMBER 10 CAROLINA 10, SAN FRANCISCO 9 CANDLESTICK PARK



The San Francisco 49ers dropped a hard-fought, defensive struggle to the Carolina Panthers, 10-9. The Niners received the opening kickoff and drove 46 yds. in nine plays to set up a 53-yd. FG by K Phil Dawson, his season long. Following several non-scoring drives by both teams, the Niners sent out P Andy Lee to punt from the SF 30. His punt was tipped by Panthers LB Jordan Senn and traveled 22 yds. before deflecting off of Panthers CB Drayton Florence. The loose ball was recovered by 49ers S Eric Reid at the CAR 41. Five plays later, K Phil Dawson converted a 43-yd. FG att. with 13:38 remaining in the 2nd qtr. to extend the lead to 6–0. Each team punted before the Panthers took over at the CAR 43. With 9:10 remaining in the half, 49ers CB Tramaine Brock intercepted a pass by QB Cam Newton and returned the pick 41 yds. to the CAR 24. A few plays later, K Phil Dawson made a 25-yd. FG, his third of the game, to give the 49ers a 9-0 advantage. On the ensuing possession, the Panthers had an 8-play, 80-yd. drive, which was capped off with a 27-yd. TD run by RB DeAngelo Williams to make the score 9-7. The 2nd half started with a punt by each team before the Panthers drove 59 yds. and lined up for a potential go-ahead FG by K Graham Gano. However, the 48-yd. FG att. was pushed wide left. The score remained unchanged until the 4th qtr. when Panthers K Graham Gano converted a 53-yd. FG att. to give Carolina their first lead of the game, 10-9. The 49ers defense provided a big stop on the Panthers final drive to give the offense a chance at a game-winning drive, but the last minute drive ended with an interception thrown by QB Colin Kaepernick.

NOTES: Over the past 6 games, the **49ers** have registered 15 takeaways and have converted each one into points (9 TDs, 6 FGs)...S Eric Reid registered his first-career special teams FR, picking up the loose ball after it was touched by Panthers CB Drayton Florence. The takeaway led to a 43yd. FG by K Phil Dawson...CB Tramaine Brock notched his 4th INT of the season, 6th of his career, picking off Panthers QB Cam Newton and returning it 42 yds. The INT led to a 25-yd. FG by Dawson...LB Ahmad Brooks sacked Panthers QB Cam Newton three times, giving him 6.5 sacks on the season and 33.0 sacks for his career. The 3.0 sacks by Brooks ties his career-high [3.0 sacks vs. Arz. (12/14/09)]...Brooks has now registered 31.0 sacks since joining the 49ers in 2008. He now ranks 9th in franchise history, moving past DE Pierce Holt (29.5), DE Roy Barker (30.0) and DE Jeff Stover (30.5)...LB Patrick Willis notched his first sack of the season and the 18th of his career...K **Phil Dawson** nailed a 52-vd. FG on the opening drive of the game, his longest of the season... Dawson went 3-of-3 on FG attempts, hitting from 52, 43 and 25 yds.

	1st	2nd	3rd	4th	Pts
Carolina	0	7	0	3	10
San Francisco	3	6	0	0	9

 SF
 P. Dawson, 53 FG (9-46, 4:15)

 SF
 P. Dawson, 43 FG (5-16, 1:43)

 SF
 P. Dawson, 25 FG (5-17, 2:42)

CAR – De. Williams, 27 run (G. Gano) (8–80, 4:24)

CAR – G. Gano, 53 FG (7–9, 3:30)

TEAM STATISTICS	<u>CAR</u>	<u>SF</u>
First Downs	15	10
Net Yards Gained	250	151
Rushes/Yards	30/111	24/105
Net Yards Passing	139	46
Att/Comp/INT	32/16/1	22/11/1
Sacked/Yards Lost	4/30	6/45
Punts/Average	7/45.7	7/48.7
Fumbles/Lost	3/1	1/1
Penalties/Yards	3/25	4/25
Time of Possession	32:03	27:57
3rd Down Efficiency	7/17 (41%)	2/13 (15%)

RUSHING: 49ERS – F. Gore 16–82, C. Kaepernick 4–16, K. Hunter 3–8, L. James 1–(–1)... **PANTHERS** – De. Williams 8–46–1, J. Stewart 13–41, C. Newton 7–17, M. Tolbert 2–7.

RECEIVING: 49ERS – M. Manningham 3–30, A. Boldin 3–23, F. Gore 2–21, B. Miller 1–10, K. Williams 1–5, V. Davis 1–2... **PANTHERS** – S. Smith 6–63, B. Lafell 4–48, T. Ginn 2–19, M. Tolbert 2–16, G. Olsen 1–14, D. Hixon 1–9.

PASSING: 49ERS – C. Kaepernick 22–11–91–1–0 TDs... **PANTHERS** – C. Newton 32–16–169–1–0 TDs.

INTs: 49ERS – T. Brock 1–41... **PANTHERS** – D. Florence 1–2.

SACKS: 49ERS – A. Brooks 3.0, P. Willis 1.0... **PANTHERS** – C. Johnson 1.5, L. Kuechly 1.0, A. Klein 1.0, G. Hardy 1.0, D. Edwards 1.0, M. Mitchell 0.5.

49ERS TURNOVER RATIO: 0 (1 fumble, 1 INT/1 fumble, 1 INT).

Weather: Sunny

Temperature: 62 degrees Wind: East 6 mph Playing Surface: Grass

Time: 3:03

Attendance: 69,732



SUNDAY, NOVEMBER 17 SAN FRANCISCO 20, NEW ORLEANS 23 MERCEDES-BENZ SUPERDOME

NO

Penalties/Yards

Time of Possession

3rd Down Efficiency



The 49ers dropped a back-and-forth game to the New Orleans Saints, 23-20, in the Superdome. The game started slowly for both teams as each of the first five series resulted in punts. The Saints began their third possession of the game at its own 3-yardline before driving 97 yds. in 11 plays, capping off the drive with a 3-yd. TD pass from QB Drew Brees to TE Josh Hill. On the ensuing possession, 49ers P Andy Lee punted 37 yds. to the NO 11, where Saints WR Lance Moore muffed the catch. Niners S Bubba Ventrone quickly jumped on the loose ball to give the 49ers excellent field position. Two plays later, QB Colin Kaepernick connected with WR Anguan Boldin in the end zone for an 11-yd. TD pass to even the score at 7-7 with 10:21 remaining in the first half. San Francisco regained possession after forcing a three-and-out. On the fifth play of the series, Kaepernick was intercepted by Saints CB Corey White. White returned the pick to the SF 1 before Kaepernick chased him down causing White to bobble the ball as he extended for the goal line. The loose ball went out of bounds in the end zone for a touchback and the 49ers regained possession. The Niners proceeded to drive 43 yds. in six plays and K Phil Dawson converted a season-long 55 yd. FG att. to give San Francisco a 10-7 lead. Following an 82-yd. kick return by Saints RB Travaris Cadet, New Orleans regained the lead when FB Jed Collins found the end zone for a 1-yd. TD run. The score remained 14-10 until the third quarter. On the opening possession of the second half, Niners LB Ahmad Brooks intercepted a Drew Brees pass and returned it 22 yds. to the NO 22. Three plays later, Colin Kaepernick found TE Vernon Davis for a 17-yd. TD. The 49ers defense came away with another takeaway on the next series. With the Saints choosing to go for it on 4th and 4 at the SF 40, S Donte Whitner broke up a pass intended for Josh Hill and the Niners regained possession. Kaepernick connected with WR Anquan Boldin on three consecutive third down atts., and K Phil Dawson made a 29-yd. FG to give the 49ers a 20-14 advantage. On the ensuing series, the Saints countered with a field goal of their own by K Garrett Harley, making the score 20-17 with 7:53 remaining in the game. After a San Francisco punt, the Saints took over at the NO 28. Several plays later, New Orleans faced a 3rd and 2 from the SF 35. LB Ahmad Brooks got into the backfield and sacked Brees, forcing a fumble. Despite LB Patrick Willis recovering the loose ball, the turnover was negated due to a penalty for a blow to the head and neck area of the quarterback. The Saints retained possession and tied the game with a 42-yd. FG from K Garrett Hartley. San Francisco was forced to punt on the next series and the Saints began from the NO 40. Six plays later, Hartley converted a 31-yd. FG att. as time expired to give the Saints the victory, 23–20.

NOTES: Over the past 7 games, the 49ers have forced 18 takeaways and have converted each one into points (11 TDs, 7 FGs)...The 49ers special teams unit has registered a takeaway in 3 of the last 4 games...S **Bubba** Ventrone recovered a muffed punt by Saints WR Lance Moore at the Saints 11-yd. line. It marked Ventrone's first special teams FR of the season and 2nd of his career. The takeaway led to an 11-yd. TD pass by QB Colin **Kaepernick** to WR **Anguan Boldin**...LB **Ahmad Brooks** picked off Saints QB Drew Brees, marking his first INT of the season and 3rd of his career. Brooks' last INT came last season at NO (11/25/12). The INT led to a 17-yd. TD pass from QB Colin Kaepernick to TE Vernon Davis...Following a fumble by Saints CB Corey White out of the end zone, the 49ers engineered a 6-play, 43-yd. drive that was capped off by a 55-yd. FG by K **Phil Dawson**. The 55-yd. FG was the longest of the season for **Dawson** and 2nd longest of his career [56–yd. FG at Buf. (11/17/08)]...TE **Vernon Davis** notched his 8th TD of the season on a 17-yd. pass from QB Colin Kaepernick...Davis now has 48 career TD recepts, and is tied with WR Dwight Clark (48) for the 5th most receiving TDs in franchise history...With 33 yds. receiving on the day, **Davis** now has 4,904 career rec. yds. and ranks 8th in franchise history, moving past WR Freddie Solomon (4,873)...WR **Anquan Boldin** hauled in an 11–yd. TD pass from QB **Colin Kaepernick**, marking his 3rd TD of the season and 61st of his career...**Boldin** finished the game with 6 recepts. for 56 yds. and 1 TD...With a start against the Saints, RB Frank Gore has now started 38 consecutive games, which is the longest current streak among active RBs. He also broke a tie and moved past RB Ken Willard for the 2nd most games played by a RB in franchise history with 125 games...CB Eric Wright, a bay area native, made his debut with the 49ers.

	1st	2nd	3rd	4th	Pts
San Francisco	0	10	7	3	20
New Orleans	7	7	0	9	23

NO J. Hill, 3 pass from D. Brees (G. Hartley) (11-97, 6:44)

A. Boldin, 11 pass from C. Kaepernick (P. Dawson) (2–11, 0:10)

SF P. Dawson, 55 FG (6–43, 2:51)

NO

J. Collins, 1 run (G. Hartley) (3–21, 1:36) V. Davis, 17 pass from C. Kaepernick (P. Dawson) (3–22, 1:15) SF

P. Dawson, 29 FG (13–49, 6:11) SF NO G. Hartley, 21 FG (9-77, 5:33) G. Hartley, 42 FG (12–48, 4:42)

G. Hartley, 42 FG (12–48, 4:42G. Hartley, 31 FG (6–47, 1:41)

TEAM STATISTICS	<u>SF</u> 12	<u>NO</u> 23
First Downs	12	23
Net Yards Gained	196	387
Rushes/Yards	22/81	23/92
Net Yards Passing	115	295
Att/Comp/INT	31/17/1	43/30/1
Sacked/Yards Lost	3/12	1/10
Punts/Average	7/49.4	3/51.3
Fumbles/Lost	1/0	3/2
Rushes/Yards Net Yards Passing Att/Comp/INT Sacked/Yards Lost Punts/Average	22/81 115 31/17/1 3/12 7/49.4	23/92 295 43/30/1 1/10 3/51.3

RUSHING: 49ERS - F. Gore 13-48, C. Kaepernick 3-25, L. James 2-7, K. Hunter 4–1... **SAINTS** – P. Thomas 11–49, M. Ingram 6–25, D. Sproles 3-16, J. Collins 2-3-1, D. Brees 1-(-1).

5/45

25:21

6/15 (40%)

4/48

34:39

6/14 (43%)

RECEIVING: 49ERS – A. Boldin 6–56–1, V. Davis 4–33–1, F. Gore 2–8, B. Miller 2-8, V. McDonald 1-10, M. Manningham 1-8, L. James 1-4... **SAINTS** – J. Graham 6–41, M. Colston 5–80, P. Thomas 5–35, D. Sproles 4-19, L. Moore 3-23, R. Meachem 2-78, K. Stills 1-11, N. Toon 1-8, M. Ingram 1-4, J. Hill 1-3-1, J. Collins 1-3.

PASSING: 49ERS – C. Kaepernick 31–17–127–1–2 TDs... **SAINTS** – D. Brees 43-30-305-1-1 TDs.

INTs: 49ERS – A. Brooks 1–22... **SAINTS** – C. White 1–43.

SACKS: 49ERS - A. Brooks 1-10... SAINTS - J. Galette 1-9, C. Jordan 1-2, A. Hicks 1-1.

49ERS TURNOVER RATIO: +2 (0 fumbles, 1 INT/2 fumble, 1 INT).

Weather: Dome

Temperature: 79 degrees Playing Surface: Turf

Time: 3:14

Attendance: 73,025

National Football League Game Summary

NFL Copyright © 2013 by The National Football League. All rights reserved. This summary and play-by-play is for the express purpose of assisting media in their coverage of the game; any other use of this material is prohibited without the written permission of the National Football League. Updated: 11/19/2013

Start Time: 3:25 PM CST Date: Sunday, 11/17/2013 San Francisco 49ers at New Orleans Saints

at Mercedes-Benz Superdome, New Orleans, LA

Game Day Weather –

Game Weather: Cloudy

Played Indoors on Turf: UBU Speed Series-S5-M

Temp: 79° F (26.1° C) Humidity: 83%, Wind: S 10 mph

Outdoor Weather: Cloudy, Wind Chill: 82

Officials -

Referee: Corrente, Tony (99) Umpire: Bryan, Fred (11) Head Linesman: Hayward, George (54) Line Judge: Lewis, Darryll (130) Side Judge: Torbert, Ronald (62) Field Judge: Cavaletto, Gary (60)

Back Judge: Wilson, Gregory (119) Replay Official: Slavin, Howard

- Lineups

	San Francisco 49ers				New Orleans Saints						
		Offense			Defense			Offense			Defense
WR	81	A.Boldin	LDT	63	T.Jerod-Eddie	WR	17	R.Meachem	LE	76	A.Hicks
LT	74	J.Staley	NT	90	G.Dorsey	LT	71	C.Brown	NT	77	B.Bunkley
LG	77	M.Iupati	RDT	94	J.Smith	LG	66	B.Grubbs	RE	94	C.Jordan
С	59	J.Goodwin	OLB	55	A.Brooks	С	60	B.De La Puente	OLB	93	J.Galette
RG	75	A.Boone	ILB	53	N.Bowman	RG	73	J.Evans	ILB	57	D.Hawthorne
RT	76	A.Davis	ILB	52	P.Willis	RT	64	Z.Strief	ILB	50	C.Lofton
TE	85	V.Davis	OLB	51	D.Skuta	TE	80	J.Graham	OLB	98	P.Haralson
WR	82	M.Manningham	LCB	22	C.Rogers	TE	89	J.Hill	LCB	33	J.Greer
QB	7	C.Kaepernick	RCB	25	T.Brown	QB	9	D.Brees	S	27	M.Jenkins
RB	21	F.Gore	FS	35	E.Reid	FB	45	J.Collins	RCB	28	K.Lewis
FB	49	B.Miller	SS	31	D.Whitner	RB	23	P.Thomas	NB	53	R.Humber

Substitutions Substitutions -

P 4 A.Lee, K 9 P.Dawson, WR 14 K.Osgood, RB 23 L.James, RB 24 A.Dixon, CB 26 T.Brock, S 27 C.Spillman, CB 30 E.Wright, RB 32 K.Hunter, CB 40 D.Morris, S 41 R.Ventrone, S 43 C.Dahl, TE 46 D.Carrier, LS 47 K.McDermott, LB 57 M.Wilhoite, G/C 67 D.Kilgore, G 68 A.Snyder, TE/DT 83 D.Dobbs, WR 84 J.Baldwin, TE 89 V.McDonald, LB 96 C.Lemonier, LB 99 A.Smith

K 5 G.Hartley, P 6 T.Morstead, QB 7 L.McCown, WR 12 M.Colston, WR 16 L.Moore, RB 22 M.Ingram, CB 24 C.White, S 25 R.Bush, CB 31 C.Carr, RB 39 T.Cadet, S 41 R.Harper, S 42 I.Abdul-Quddus, RB 43 D.Sproles, LS 47 J.Drescher, ILB 52 K.Reddick, ILB 54 W.Herring, OLB 55 K.Dawson, G 68 T.Lelito, T 79 B.Harris, WR 84 K.Stills, WR 88 N.Toon, NT 92 J.Jenkins, DE 96 T.Johnson, DE 97 G.Foster

Did Not Play -Did Not Play —

QB 2 C.McCoy, DT 71 Q.Dial

 Not Active Not Active

QB 5 M.Bethel-Thompson, WR 11 Q.Patton, LB 54 N.Moody, G 78 J.Looney, TE QB 4 R.Griffin, RB 29 K.Robinson, S 32 K.Vaccaro, CB 38 R.Sweeting, T 72 88 G.Celek, DT 91 R.McDonald, DT 95 C.Carradine

T.Armstead, DE 75 T.Walker, TE 82 B.Watson

Field Goals	(made () & missed) -
-------------	---------	---------------

P.Dawson	(55) (29)	G.Hartley			(21) (42) (31)	1	
		1	2	3	4	ОТ	Total
VISITOR:	San Francisco 49ers	0	10	7	3	0	20
HOME:	New Orleans Saints	7	7	0	9	0	23

Scoring Plays

Team	Qtr	Time	Play Description (Extra Point) (Drive Info)	Visitor	Home
Saints	1	0:44	J.Hill 3 yd. pass from D.Brees (G.Hartley kick) (11-97, 6:44)	0	7
49ers	2	10:16	A.Boldin 11 yd. pass from C.Kaepernick (P.Dawson kick) (2-11, 0:10)	7	7
49ers	2	3:34	P.Dawson 55 yd. Field Goal (6-43, 2:51)	10	7
Saints	2	1:58	J.Collins 1 yd. run (G.Hartley kick) (3-21, 1:36)	10	14
49ers	3	10:52	V.Davis 17 yd. pass from C.Kaepernick (P.Dawson kick) (3-22, 1:15)	17	14
49ers	4	13:23	P.Dawson 29 yd. Field Goal (13-49, 6:11)	20	14
Saints	4	7:50	G.Hartley 21 yd. Field Goal (9-77, 5:33)	20	17
Saints	4	2:06	G.Hartley 42 yd. Field Goal (12-48, 4:42)	20	20
Saints	4	0:00	G.Hartley 31 yd. Field Goal (6-47, 1:41)	20	23

National Football League Game Summary

NFL Copyright © 2013 by The National Football League. All rights reserved. This summary and play-by-play is for the express purpose of assisting media in their coverage of the game; any other use of this material is prohibited without the written permission of the National Football League.

Updated: 11/19/2013

Paid Attendance: 73,025 Time: 3:14

Final Individual Statistics

	San I	Franc	isco 4	9ers							New	<i>i</i> Orle	ans S	aints			
RUSHING			ATT	YDS	AVG	LG	TD	RUSH	HING				ATT	YDS	AVG	LG	TD
F.Gore			13	48	3.7	24	0	P.Tho	mas				11	49	4.5	10	0
C.Kaepernick			3	25	8.3	16	0	M.Ing	ram				6	25	4.2	15	0
L.James			2	7	3.5	7	0	D.Spr					3	16	5.3	7	0
K.Hunter			4	1	0.3	5	0	J.Colli					2	3	1.5	2	1
Total			22	81	3.7	24	0	D.Bre Total	es				1 23	-1 92	-1.0 4.0	-1 15	0 1
PASSING	ATT	СМР	YDS	SK/YD	TD I	.G IN	RT	PASS	TNG		ATT	СМР	YDS	SK/YD	TD	LG IN	RT
C.Kaepernick	31	17	127	3/12		L 7 1	72.9	D.Bre			43	30	305	1/10	1	44 1	87.8
Total	31	17	127	3/12		17 1	72.9	Total	CS		43	30	305	1/10	1	44 1	87.8
PASS RECEIVING		TAR	REC	YDS	AVG	LG	TD	PASS	RECE	IVING		TAR	REC	YDS	AVG	LG	TD
A.Boldin		9	6	56	9.3	14	1	J.Gral	nam			11	6	41	6.8	13	0
V.Davis		5	4	33	8.3	17	1	M.Col	ston			8	5	80	16.0	26	0
F.Gore		3	2	8	4.0	6	0	P.Tho	mas			5	5	35	7.0	10	0
B.Miller		2	2	8	4.0	7	0	D.Spr				4	4	19	4.8	8	0
V.McDonald		2	1	10	10.0	10	0	L.Mod				4	3	23	7.7	16	0
M.Manningham		4	1	8	8.0	8	0		achem			2	2	78	39.0	44	0
L.James		1	1	4	4.0	4	0	K.Still				2	1	11	11.0	11	0
J.Baldwin		3	0	0	0.0	0	0	N.Too				1	1	8	8.0	8	0
								M.Ing	ram			2	1	4	4.0	4	0
								J.Hill	,			2	1	3	3.0	3	1
Total		29	17	127	7.5	17	2	J.Colli Total	ns			1 42	1 30	3 305	3.0 10.2	3 44	0 1
INTERCEPTIONS			NO	YDS	AVG	LG	TD	INTE	RCEP	TIONS			NO	YDS	AVG	LG	TD
A.Brooks			1	22	22.0	22	0	C.Whi	ite				1	43	43.0	43	0
Total			1	22	22.0	22	0	Total					1	43	43.0	43	0
PUNTING	NO	YDS	AVG	NET	ТВ	IN20	LG	PUNT			NO	YDS	AVG	NET	ТВ	IN20	LG
A.Lee	7	346	49.4	48.7	0	3	55	T.Mor	stead		3	154	51.3	43.7	0		59
Total	7	346	49.4	48.7	0	3	55	Total			3	154	51.3	43.7	0	1	59
PUNT RETURNS		NO	YDS	AVG	FC	LG	TD		RETU	JRNS		NO	YDS	AVG	FC		TD
L.James		2	23	11.5	0	12	0	L.Moc				2	0	0.0	0		0
[DOWNED]		1	0	0.0	0	0	0	D.Spr				1	5	5.0	3	5	0
		_				40	•	[DOW	/NED]			1	0	0.0	0		0
Total		2	23	11.5	0	12	0	Total				3	5	1.7	3		0
KICKOFF RETURNS		NO	YDS	AVG	FC	LG	TD			ETURNS		NO	YDS	AVG	FC		TD
[TOUCHBACK]		5	0	0.0	0	0	0	T.Cad		1/1		1	82	82.0	0		0
Total		0	0	0.0	0	0	0	Total	CHBAC	·KJ		4 1	0 82	0.0 82.0	0		0
			·	0.0	·	·	·					_	-	02.0	J		·
San Francis FUMBLES	co 49er	S		FUM	LOS	r ov	WN-REC	YDS	TD	FORCED	OPP	P-REC	YDS	TD	OUT	-BDS	
A.Brooks				1		0	1	0	0	1		0	0	0		0	
R.Ventrone				0		0	0	0	0	0		1	0	0		0	
Total				1		0	1	0	0	1		1	0	0		0	
New Orlean FUMBLES	s Saints	5		FUM	LOS	r ov	WN-REC	YDS	TD	FORCED	OPP	-REC	YDS	TD	OUT	-BDS	
											J. F				551		
D.Brees L.Moore				1		0	0			0		0	0	0		0	
L.Moore C.White				1 1		1 1	0			0		0 0	0	0 0		0 1	
Z.Strief				0		0	0			1		0	0	0		0	
Total				3		2	0			1		0	0	0		1	
10001				,		-	U	J	J	_		U	J	U		_	

Final Team Statistics

	Visitor 49ers	Home Saints
TOTAL FIRST DOWNS	12	23
By Rushing	3	6
By Passing	8	15
By Penalty	1	2
THIRD DOWN EFFICIENCY	6-15-40%	6-14-43%
FOURTH DOWN EFFICIENCY	0-0-0%	0-1-0%
TOTAL NET YARDS	196	387
Total Offensive Plays (inc. times thrown passing)	56	67
Average gain per offensive play	3.5	5.8
NET YARDS RUSHING	81	92
Total Rushing Plays	22	23
Average gain per rushing play	3.7	4.0
Tackles for a loss-number and yards	3-10	1-1
NET YARDS PASSING	115	295
Times thrown - yards lost attempting to pass	3-12	1-10
Gross yards passing	127	305
PASS ATTEMPTS-COMPLETIONS-HAD INTERCEPTED	31-17-1	43-30-1
Avg gain per pass play (inc.# thrown passing)	3.4	6.7
KICKOFFS Number-In End Zone-Touchbacks	5-5-4	5-5-5
PUNTS Number and Average	7-49.4	3-51.3
Had Blocked	0	0
FGs - PATs Had Blocked	0-0	0-0
Net Punting Average	48.7	43.7
TOTAL RETURN YARDAGE (Not Including Kickoffs)	45	48
No. and Yards Punt Returns	2-23	3-5
No. and Yards Kickoff Returns	0-0	1-82
No. and Yards Interception Returns	1-22	1-43
PENALTIES Number and Yards	5-45	4-48
FUMBLES Number and Lost	1-0	3-2
TOUCHDOWNS	2	2
Rushing	0	1
Passing	2	1
EXTRA POINTS Made-Attempts	2-2	2-2
Kicking Made-Attempts	2-2	2-2
FIELD GOALS Made-Attempts	2-2	3-3
RED ZONE EFFICIENCY	2-3-67%	2-5-40%
GOAL TO GO EFFICIENCY	0-0-0%	2-3-67%
SAFETIES	0	0
FINAL SCORE	20	23
TIME OF POSSESSION	25:21	34:39

Ball Possession And Drive Chart

San Francisco 49ers

#	Time Recd	Time Lost	_	How Ball Obtained	Drive Began	# Play	Yds Gain	Yds Pen	Net Yds	1st Down	Last Scrm	How Given Up
1	15:00	13:32	1:28	Kickoff	SF 20	3	6	0	6	0	SF 26	Punt
2	10:46	9:25	1:21	Punt	SF 31	3	6	0	6	0	SF 37	Punt
3	7:55	7:28	0:27	Punt	SF 42	3	0	0	0	0	SF 42	Punt
4	0:44	10:26	5:18	Kickoff	SF 20	9	32	0	32	2	NO 48	Punt
5	10:26	10:16	0:10	Muffed Punt	NO 11	2	11	0	11	1	* NO 11	Touchdown
6	9:22	6:25	2:57	Punt	SF 27	5	14	-5	9	1	SF 36	Interception
7	6:25	3:34	2:51	Fumble	SF 20	6	31	12	43	2	NO 37	Field Goal
8	1:58	0:02	1:56	Kickoff	SF 20	5	17	-5	12	1	SF 32	Punt
9	12:07	10:52	1:15	Interception	NO 22	3	22	0	22	2	* NO 17	Touchdown
10	4:34	13:23	6:11	Downs	SF 40	13	49	0	49	3	* NO 11	Field Goal
11	7:50	6:48	1:02	Kickoff	SF 20	3	1	0	1	0	SF 21	Punt
12	2:06	1:41	0:25	Kickoff	SF 20	3	7	0	7	0	SF 27	Punt

(427) Average SF 36

New Orleans Sa

#	Time Recd	Time Lost		How Ball Obtained	Drive Began	# Play	Yds Gain	Yds Pen	Net Yds	1st Down	Last Scrm	How Given Up
1	13:32	10:46	2:46	Punt	NO 24	5	18	0	18	1	NO 42	Punt
2	9:25	7:55	1:30	Punt	NO 9	3	8	0	8	0	NO 17	Punt
3	7:28	0:44	6:44	Punt	NO 3	11	92	5	97	6	* SF 3	Touchdown
4	10:16	9:22	0:54	Kickoff	NO 20	3	5	0	5	0	NO 25	Punt
5	3:34	1:58	1:36	Kickoff	SF 21	3	21	0	21	3	* SF 1	Touchdown
6	0:02	0:00	0:02	Punt	NO 22	1	-1	0	-1	0	NO 22	End of Half
7	15:00	12:07	2:53	Kickoff	NO 20	6	26	0	26	1	NO 46	Interception
8	10:52	4:34	6:18	Kickoff	NO 20	11	50	-10	40	3	SF 40	Downs
9	13:23	7:50	5:33	Kickoff	NO 20	9	77	0	77	2	* SF 3	Field Goal
10	6:48	2:06	4:42	Punt	NO 28	12	44	4	48	4	* SF 24	Field Goal
11	1:41	0:00	1:41	Punt	NO 40	6	47	0	47	3	* SF 13	Field Goal

(285) Average NO 26

Kickoff Drive No.-Start Average

Time of	Possession by Quarter	1st	2nd	3rd	4th	ОТ	Total
Visitor	San Francisco 49ers	4:00	12:28	5:49	3:04		25:21
Home	New Orleans Saints	11:00	2:32	9:11	11:56		34:39

49ers: 5 - SF 20

Saints: 5 - NO 32

^{*} inside opponent's 20

San Francisco 49ers vs New Orleans Saints 11/17/2013 at Mercedes-Benz Superdome

Final Defensive Statistics

San Francisco 49ers			Re	egular	Defens	ive Pl	ays					S	pecial ⁻	Геат	S			Misc		
	TKL	AST	СОМВ	SK	/ YDS	TFL	Q	IN	PD	FF	FR	TKL	AST	FF	FR	BL	TKL	AST	FF	FR
N.Bowman	12	2	14	0	0	1	0	0	0	0	0	1	0	0	0	0	0	0	0	0
E.Reid	6	0	6	0	0	0	0	0	1	0	0	0	0	0	0	0	0	0	0	0
P.Willis	4	2	6	0	0	0	0	0	0	0	0	0	0	0	0	0	0	0	0	0
J.Smith	3	2	5	0	0	1	0	0	0	0	0	0	0	0	0	0	0	0	0	0
C.Rogers	4	0	4	0	0	0	0	0	0	0	0	0	0	0	0	0	0	0	0	0
E.Wright	4	0	4	0	0	0	0	0	0	0	0	0	0	0	0	0	0	0	0	0
D.Whitner	3	0	3	0	0	1	0	0	2	0	0	0	0	0	0	0	0	0	0	0
G.Dorsey	2	1	3	0	0	0	0	0	0	0	0	0	0	0	0	0	0	0	0	0
D.Skuta	1	2	3	0	0	0	1	0	0	0	0	0	0	0	0	0	0	0	0	0
A.Brooks	2	0	2	1	10	0	0	1	1	1	1	0	0	0	0	0	0	0	0	0
T.Brown	2	0	2	0	0	0	0	0	0	0	0	0	0	0	0	0	0	0	0	0
T.Jerod-Eddie	1	1	2	0	0	0	0	0	0	0	0	0	0	0	0	0	0	0	0	0
A.Smith	1	0	1	0	0	0	1	0	0	0	0	0	0	0	0	0	0	0	0	0
T.Brock	1	0	1	0	0	0	0	0	1	0	0	1	0	0	0	0	0	0	0	0
K.Osgood	0	0	0	0	0	0	0	0	0	0	0	1	0	0	0	0	0	0	0	0
R.Ventrone	0	0	0	0	0	0	0	0	0	0	0	0	0	0	1	0	0	0	0	0
Total	46	10	56	1	10	3	2	1	5	1	1	3	0	0	1	0	0	0	0	0

TKL = Tackle AST = Assist COMB = Combined QH=QB Hit IN = Interception PD = Pass Defense FF = Forced Fumble FR = Fumble Recovery

New Orleans Saints			R	egular	Defensi	ive Pla	iys					5	pecial '	Геат	ıs			Misc		
	TKL	AST	СОМВ	SK	/ YDS	TFL	QH	IN	PD	FF	FR	TKL	AST	FF	FR	BL	TKL	AST	FF	FR
D.Hawthorne	6	2	8	0	0	1	0	0	0	0	0	0	0	0	0	0	0	0	0	0
A.Hicks	4	3	7	1	1	1	1	0	0	0	0	0	0	0	0	0	0	0	0	0
C.Lofton	3	3	6	0	0	1	0	0	0	0	0	0	0	0	0	0	0	0	0	0
R.Humber	3	2	5	0	0	0	0	0	0	0	0	0	0	0	0	0	0	0	0	0
C.Carr	4	0	4	0	0	0	0	0	1	0	0	0	0	0	0	0	0	0	0	0
K.Lewis	3	0	3	0	0	0	0	0	1	0	0	0	0	0	0	0	0	0	0	0
C.Jordan	2	0	2	1	2	1	3	0	2	0	0	0	0	0	0	0	0	0	0	0
R.Bush	2	0	2	0	0	0	0	0	1	0	0	0	0	0	0	0	0	0	0	0
J.Galette	1	1	2	1	9	1	1	0	0	0	0	0	0	0	0	0	0	0	0	0
M.Jenkins	1	1	2	0	0	0	0	0	1	0	0	0	0	0	0	0	0	0	0	0
C.White	1	1	2	0	0	0	0	1	1	0	0	0	0	0	0	0	0	0	0	0
B.Bunkley	1	1	2	0	0	0	0	0	0	0	0	0	0	0	0	0	0	0	0	0
R.Harper	1	1	2	0	0	0	0	0	0	0	0	0	0	0	0	0	0	0	0	0
J.Jenkins	0	1	1	0	0	0	0	0	0	0	0	0	0	0	0	0	0	0	0	0
T.Johnson	0	0	0	0	0	0	1	0	0	0	0	0	0	0	0	0	0	0	0	0
J.Greer	0	0	0	0	0	0	0	0	2	0	0	0	0	0	0	0	0	0	0	0
K.Reddick	0	0	0	0	0	0	0	0	0	0	0	1	0	0	0	0	0	0	0	0
L.Moore	0	0	0	0	0	0	0	0	0	0	0	1	0	0	0	0	0	0	0	0
I.Abdul-Quddus	0	0	0	0	0	0	0	0	0	0	0	1	0	0	0	0	0	0	0	0
Z.Strief	0	0	0	0	0	0	0	0	0	0	0	0	0	0	0	0	1	0	1	0
J.Graham	0	0	0	0	0	0	0	0	0	0	0	0	0	0	0	0	1	0	0	0
Total	32	16	48	3	12	5	6	1	9	0	0	3	0	0	0	0	2	0	1	0

San Francisco 49ers vs New Orleans Saints 11/17/2013 at Mercedes-Benz Superdome

First Half Summary

PERIOD SCORES

TIME OF POSSESSION

		Scoring Flays	
		———— Scoring Plays —	
Saints	7 7 = 14	Saints	13:32
49ers	$0 \ 10 = 10$	49ers	16:28

Team	Qtr	Time	Play Description (Extra Point) (Drive Info)	Visitor	Home
Saints	1	0:44	J.Hill 3 yd. pass from D.Brees (G.Hartley kick) (11-97, 6:44)	0	7
49ers	2	10:16	A.Boldin 11 yd. pass from C.Kaepernick (P.Dawson kick) (2-11, 0:10)	7	7
49ers	2	3:34	P.Dawson 55 yd. Field Goal (6-43, 2:51)	10	7
Saints	2	1:58	J.Collins 1 yd. run (G.Hartley kick) (3-21, 1:36)	10	14

	San Francisco 49ers	New Orleans Saints
TOTAL FIRST DOWNS	7	10
First Downs Rushing-Passing-by Penalty	2 - 4 - 1	4 - 5 - 1
THIRD DOWN EFFICIENCY	3-9-33%	2-5-40%
TOTAL NET YARDS	117	143
Total Offensive Plays	35	26
NET YARDS RUSHING	56	46
NET YARDS PASSING	61	97
Gross Yards Passing	64	97
Times thrown-yards lost attempting to pass	2-3	0-0
Pass Attempts-Completions-Had Intercepted	19 - 10 - 1	17 - 12 - 0
Punts-Number and Average	5 - 49.4	3 - 51.3
Penalties-Number and Yards	3 - 15	2 - 27
Fumbles-Number and Lost	0 - 0	2 - 2
Red Zone Efficiency	1-1-100%	2-2-100%
Average Drive Start	SF 34	NO 26

	Sar	r Franc	isco 49	9ers						New	v Orlea	ns Saiı	nts				
RUSHING			ATT	YDS	AVG	ì	LG	TD	RUSHING			ATT	YDS	AVC	3	LG	TD
F.Gore			7	33	4.7	7	24	0	P.Thomas			5	29	5.8	8	10	0
C.Kaepernick			2	9	4.5	5	5	0	M.Ingram			2	17	8.	5	15	0
L.James			2	7	3.5	5	7	0	J.Collins			1	1	1.0	0	1	1
K.Hunter			3	7	2.3	3	5	0	D.Brees			1	-1	-1.0	0	-1	0
Total			14	56	4.0)	24	0	Total			9	46	5.	1	15	1
PASSING	ATT	СМР	YDS	SK/YD	TD	LG	IN	RT	PASSING	ATT	СМР	YDS	SK/YD	TD	LG	IN	RT
C.Kaepernick	19	10	64	2/3	1	11	1	55.6	D.Brees	17	12	97	0/0	1	44	0	104.3
Total	19	10	64	2/3	1	11	1	55.6	Total	17	12	97	0/0	1	44	0	104.3
PASS RECEIVING		TAR	REC	YDS	AVG	ì	LG	TD	PASS RECEIVING		TAR	REC	YDS	AVC	3	LG	TD
A.Boldin		6	3	25	8.3	3	11	1	P.Thomas		4	4	27	6.8	8	10	0
V.Davis		2	2	9	4.5	5	5	0	J.Graham		4	2	8	4.0	0	6	0
F.Gore		2	2	8	4.0)	6	0	D.Sproles		2	2	7	3.	5	8	0
V.McDonald		2	1	10	10.0)	10	0	R.Meachem		1	1	44	44.0	0	44	0
M.Manningham		4	1	8	8.0)	8	0	L.Moore		2	1	5	5.0	0	5	0
L.James		1	1	4	4.0)	4	0	J.Collins		1	1	3	3.0	0	3	0
J.Baldwin		2	0	0	0.0)	0	0	J.Hill		1	1	3	3.0	0	3	1
									M.Colston		1	0	0	0.0	0	0	0
									M.Ingram		1	0	0	0.0	0	0	0
Total		19	10	64	6.4	1	11	1	Total		17	12	97	8.	1	44	1

San Francisco 49ers			R	egular	Defens	ive Pla	ays					Spe	cial Te	ams				Misc		
	TKL	AST	СОМВ	SK	/ YDS	TFL	Q	IN	PD	FF	FR	TKL	AST	FF	FR	BL	TKL	AST	FF	FR
P.Willis	3	2	5	0	0	0	0	0	0	0	0	0	0	0	0	0	0	0	0	0
N.Bowman	2	2	4	0	0	1	0	0	0	0	0	1	0	0	0	0	0	0	0	0
E.Reid	3	0	3	0	0	0	0	0	1	0	0	0	0	0	0	0	0	0	0	0
C.Rogers	3	0	3	0	0	0	0	0	0	0	0	0	0	0	0	0	0	0	0	0
Total	11	4	15	0	0	1	0	0	1	0	0	1	0	0	0	0	0	0	0	0

San Francisco 49ers vs New Orleans Saints 11/17/2013 at Mercedes-Benz Superdome

First Half Summary

New Orleans Saints			R	egular	Defens	ive Pla	ays					S	pecial '	Team	ıs			Misc		
	TKL	AST	СОМВ	SK	/ YDS	TFL	QH	IN	PD	FF	FR	TKL	AST	FF	FR	BL	TKL	AST	FF	FR
D.Hawthorne	3	1	4	0	0	0	0	0	0	0	0	0	0	0	0	0	0	0	0	0
C.Lofton	3	1	4	0	0	1	0	0	0	0	0	0	0	0	0	0	0	0	0	0
A.Hicks	2	2	4	1	1	1	1	0	0	0	0	0	0	0	0	0	0	0	0	0
R.Humber	2	2	4	0	0	0	0	0	0	0	0	0	0	0	0	0	0	0	0	0
Total	10	6	16	1	1	2	1	0	0	0	0	0	0	0	0	0	0	0	0	0

Play By Play First Quarter 11/17/2013

P1

NO wins the coin toss and elects to defer. SF elects to Receive, and NO elects to defend the north goal.

T.Morstead kicks 65 yards from NO 35 to end zone, Touchback.

1-10-SF 20	(15:00) (Shotgun) C.Kaepernick pass incomplete deep left to M.Manningham (J.Greer).
2-10-SF 20	(14:56) F.Gore left end to SF 21 for 1 yard (M.Jenkins; R.Humber).
	Timeout #1 by SF at 14:17.
3-9-SF 21	(14:17) (Shotgun) C.Kaepernick pass short right to V.Davis to SF 26 for 5 yards (C.Carr). Pass -1, YAC 6

(13:43) A.Lee punts 55 yards to NO 19, Center-K.McDermott. D.Sproles to NO 24 for 5 yards (N.Bowman).

New Orleans Saints at 13:32

4-4-SF 26

1-10-NO 24	(13:32) P.Thomas right guard to NO 28 for 4 yards (N.Bowman; G.Dorsey).
2-6-NO 28	$(12:56) \ (Shotgun) \ D. Brees \ pass \ short \ left \ to \ J. Graham \ to \ NO \ 34 \ for \ 6 \ yards \ (P. Willis; \ N. Bowman). \ Pass \ 6, \ YAC \ 0$
<u>1-10-NO 34</u>	(12:16) (Shotgun) D.Brees pass short right to D.Sproles to NO 33 for -1 yards (N.Bowman). Pass -6, YAC 5
2-11-NO 33	(11:41) D.Brees pass incomplete short left to M.Ingram.
3-11-NO 33	(11:36) (Shotgun) D.Brees pass short right to P.Thomas to NO 42 for 9 yards (P.Willis). Pass 5, YAC 4
4-2-NO 42	(10:58) T.Morstead punts 42 yards to SF 16, Center-J.Drescher, downed by NO-W.Herring.
	PENALTY on NO-C.White, Interference with Opportunity to Catch, 15 yards, enforced at SF 16.

San Francisco 49ers at 10:46

1-10-SF 31	(10:46) F.Gore right end to SF 31 for no gain (D.Hawthorne).
2-10-SF 31	(10:17) C.Kaepernick pass short right to F.Gore pushed ob at SF 37 for 6 yards (R.Humber). Pass 6, YAC 0
3-4-SF 37	(9:38) (Shotgun) C.Kaepernick pass incomplete short right to M.Manningham (C.Jordan).
4-4-SF 37	(9:33) A.Lee punts 54 yards to NO 9, Center-K.McDermott, fair catch by D.Sproles.

New Orleans Saints at 9:25

1-10-NO 9	(9:25) (Shotgun) P.Thomas right guard to NO 15 for 6 yards (N.Bowman).
2-4-NO 15	(8:50) M.Ingram right guard to NO 17 for 2 yards (G.Dorsey).
3-2-NO 17	(8:11) (Shotgun) D.Brees pass incomplete short right to L.Moore (T.Brock).
4-2-NO 17	(8:07) T.Morstead punts 53 yards to SF 30, Center-J.Drescher. L.James to SF 42 for 12 yards (K.Reddick).

San Francisco 49ers at 7:55

1-10-SF 42	(7:55) C.Kaepernick pass incomplete short right to A.Boldin (K.Lewis).
2-10-SF 42	(7:50) C.Kaepernick pass incomplete short left to A.Boldin (C.Jordan) [C.Jordan].
3-10-SF 42	(7:46) (Shotgun) C.Kaepernick pass incomplete deep right to J.Baldwin (J.Greer). NO-J.Greer was injured during the play. He is Out.
4-10-SF 42	(7:40) A.Lee punts 55 yards to NO 3, Center-K.McDermott, downed by SF-K.Osgood.

New Orleans Saints at 7:28

1-10-NO 3 2-7-NO 6	(7:28) D.Brees pass short right to J.Collins to NO 6 for 3 yards (C.Rogers). Pass -1, YAC 4 INJURY UPDATE: NO# 33 J.Greer, knee, OUT for the game. (6:58) D.Brees pass short middle to J.Hill to NO 11 for 5 yards (P.Willis).	
	PENALTY on SF-J.Smith, Defensive Holding, 5 yards, enforced at NO 6 - No Play.	X2
<u>1-10-NO 11</u>	(6:28) M.Ingram right guard to NO 26 for 15 yards (E.Reid).	R3
<u>1-10-NO 26</u>	(5:46) D.Brees pass short left to P.Thomas to NO 31 for 5 yards (D.Skuta; P.Willis). Pass -4, YAC 9	
2-5-NO 31	(5:05) (Shotgun) D.Brees pass incomplete short left to J.Graham.	
3-5-NO 31	(5:02) (Shotgun) D.Brees pass short left to R.Meachem pushed ob at SF 25 for 44 yards (C.Rogers). Pass 10, YAC 34	P4
1-10-SF 25 2-2-SF 17	(4:22) (Shotgun) D.Brees pass short right to D.Sproles pushed ob at SF 17 for 8 yards (E.Reid). San Francisco challenged the illegal forward pass ruling, and the play was Upheld. (Timeout #2.) (3:33) P.Thomas right end to SF 13 for 4 yards (P.Willis).	R5
<u>1-10-SF 13</u>	(2:51) D.Brees pass short middle to P.Thomas to SF 10 for 3 yards (P.Willis). Pass 3, YAC 0	
2-7-SF 10	(2:14) (Shotgun) P.Thomas right tackle to SF 5 for 5 yards (A.Brooks).	
3-2-SF 5	(1:37) D.Brees pass short right to J.Graham to SF 3 for 2 yards (C.Rogers). Pass 2, YAC 0	P6
<u>1-3-SF 3</u>	(:49) (Shotgun) D.Brees pass short right to J.Hill for 3 yards, TOUCHDOWN. Pass 1, YAC 2	P7
	G.Hartley extra point is GOOD, Center-J.Drescher, Holder-L.McCown.	

 $SF\ 0\ NO\ 7,\ 11\ plays, 97\ yards, 1\ penalty,\ 6:44\ drive, 14:16\ elapsed$

T.Morstead kicks 65 yards from NO 35 to end zone, Touchback.

San Francisco 49ers at 0:44

1-10-SF 20 (:44) F.Gore right guard to SF 24 for 4 yards (R.Humber).

San Francisco 49ers vs New Orleans Saints at Mercedes-Benz Superdome

2-6-SF 24 (:12) (Shotgun) C.Kaepernick pass short right to F.Gore to SF 26 for 2 yards (C.Lofton) [T.Johnson]. Pass 2, YAC 0

END OF QUARTER		Time	F	irst D	owns		Effici	encies
	Score	Poss	R	P	X	T	3 Down	4 Down
San Francisco 49ers	0	4:00	0	0	0	0	0/3	0/0
New Orleans Saints	7	11:00	2	4	1	7	2/4	0/0

Play By Play	Second Quarter 11/1	17/2013
San Francisco 49er	s continued.	
3-4-SF 26	(15:00) (Shotgun) C.Kaepernick pass short left to A.Boldin to SF 32 for 6 yards (D.Hawthorne). Pass 5, YAC 1	P1
1-10-SF 32	(14:20) K.Hunter left end to SF 37 for 5 yards (A.Hicks).	
2-5-SF 37	(13:47) F.Gore right tackle to SF 39 for 2 yards (C.Lofton).	
3-3-SF 39	(13:05) (Shotgun) K.Hunter left end to SF 44 for 5 yards (C.White).	R2
<u>1-10-SF 44</u>	(12:31) C.Kaepernick pass short right to V.Davis to SF 48 for 4 yards (R.Bush). Pass 1, YAC 3	
2-6-SF 48	(11:54) C.Kaepernick scrambles left end ran ob at NO 48 for 4 yards (D.Hawthorne).	
3-2-NO 48	(11:14) (Shotgun) L.James left guard to NO 48 for no gain (A.Hicks; B.Bunkley).	
4-2-NO 48 San Francisco 49e	(10:36) A.Lee punts 37 yards to NO 11, Center-K.McDermott. L.Moore MUFFS catch, RECOVERED by SF-R.Ventrone at NO 11. R.Ventrone to NO 11 for no gain (L.Moore).	
1-10-NO 11	(10:26) C.Kaepernick pass incomplete short right to J.Baldwin.	
2-10-NO 11	San Francisco challenged the pass completion ruling, and the play was Upheld. (Timeout #3.) (10:21) C.Kaepernick pass short left to A.Boldin for 11 yards, TOUCHDOWN. Pass 10, YAC 1	Р3
	P.Dawson extra point is GOOD, Center-K.McDermott, Holder-A.Lee.	
	SF 7 NO 7, 2 plays, 11 yards, 0:10 drive, 4:44 elapsed	7
P.Dawson kicks 65	yards from SF 35 to end zone, Touchback.	
New Orleans Sain	is at 10:16	
1-10-NO 20	(10:16) D.Brees pass short left to L.Moore ran ob at NO 25 for 5 yards (T.Brown). Pass 5, YAC 0	
2-5-NO 25	(9:47) D.Brees pass incomplete short middle to J.Graham (D.Whitner).	
	Timeout #1 by NO at 09:41.	
3-5-NO 25	(9:41) (Shotgun) D.Brees pass incomplete short left to M.Colston (E.Reid).	
4-5-NO 25	(9:35) T.Morstead punts 59 yards to SF 16, Center-J.Drescher. L.James to SF 27 for 11 yards (I.Abdul-Quddus).	
San Francisco 49e	rs at 9:22	
1-10-SF 27	(9:22) (Shotgun) K.Hunter right end to SF 24 for -3 yards (C.Lofton).	
2-13-SF 24	(8:32) PENALTY on SF-C.Kaepernick, Delay of Game, 5 yards, enforced at SF 24 - No Play.	
2-18-SF 19	(8:32) C.Kaepernick pass short middle to V.McDonald to SF 29 for 10 yards (R.Humber; C.Lofton). Pass 6, YAC 4	
3-8-SF 29	(7:50) (Shotgun) C.Kaepernick pass short right to M.Manningham to SF 37 for 8 yards (C.Carr). Pass 4, YAC 4	P4
1-10-SF 37	(7:14) F.Gore right tackle to SF 36 for -1 yards (J.Galette; D.Hawthorne).	
2-11-SF 36	(6:35) C.Kaepernick pass short left intended for M.Manningham INTERCEPTED by C.White at SF 44. C.White to SF 1 for 43 yards. FUMBLES ball out of bounds in End Zone, Touchback. The Replay Assistant challenged the runner was down by contact ruling, and the play was Upheld. Timeout #2 by NO at 06:25. Charged to New Orleans as it had been called prior to the replay.	,
San Francisco 49e	rs at 6:25	
1-10-SF 20	(6:25) C.Kaepernick sacked at SF 19 for -1 yards (A.Hicks).	
2-11-SF 19	(5:49) F.Gore left tackle pushed ob at SF 43 for 24 yards (R.Bush).	R5
1-10-SF 43	(5:15) C.Kaepernick pass incomplete short left to M.Manningham.	
	PENALTY on NO-C.White, Defensive Pass Interference, 12 yards, enforced at SF 43 - No Play.	X6
1-10-NO 45	(5:10) F.Gore left tackle to NO 42 for 3 yards (A.Hicks; J.Jenkins).	
2-7-NO 42	(4:30) C.Kaepernick scrambles right end to NO 37 for 5 yards (C.Jordan).	
3-2-NO 37	(3:43) (Shotgun) C.Kaepernick pass incomplete short left to V.McDonald (M.Jenkins).	
4-2-NO 37	(3:39) P.Dawson 55 yard field goal is GOOD, Center-K.McDermott, Holder-A.Lee.	
	SF 10 NO 7, 6 plays, 43 yards, 1 penalty, 2:51 drive, 11:26 elapsed	
P.Dawson kicks 68	yards from SF 35 to NO -3. T.Cadet pushed ob at SF 21 for 82 yards (T.Brock).	
New Orleans Sain	ts at 3:34, (1st play from scrimmage 3:23)	
1-10-SF 21	(3:23) D.Brees pass short right to P.Thomas to SF 11 for 10 yards (E.Reid) [D.Skuta]. Pass 4, YAC 6	P8
<u>1-10-SF 11</u>	(2:43) P.Thomas right guard to SF 1 for 10 yards (T.Brown). SF-T.Brown was injured during the play. His return is Questionable.	R9
Two-Minute Warni	ng	
<u>1-1-SF 1</u>	(2:00) J.Collins left guard for 1 yard, TOUCHDOWN.	R10
	G.Hartley extra point is GOOD, Center-J.Drescher, Holder-L.McCown.	

San Francisco 49ers at 1:58

San Francisco 49ers vs New Orleans Saints at Mercedes-Benz Superdome

1-10-SF 20	$(1:58) \ (Shotgun) \ C. Kaepernick \ pass \ short \ right \ to \ L. James \ to \ SF \ 24 \ for \ 4 \ yards \ (C. White; R. Harper). \ Pass \ -1, \ YAC \ 5 \ According to \ SF \ 24 \ for \ 4 \ yards \ (C. White; R. Harper).$
2-6-SF 24	(1:33) (Shotgun) C.Kaepernick pass short middle to A.Boldin to SF 32 for 8 yards (C.Carr). Pass 6, YAC 2
<u>1-10-SF 32</u>	(1:09) (Shotgun) C.Kaepernick pass incomplete short right to A.Boldin (C.Carr).
2-10-SF 32	(1:06) (Shotgun) C.Kaepernick sacked at SF 30 for -2 yards (C.Jordan).
	Timeout #3 by NO at 00:59.
3-12-SF 30	(:59) (Shotgun) L.James left tackle to SF 37 for 7 yards (R.Harper).
4-5-SF 37	(:59) (Punt formation) PENALTY on SF-A.Lee, Delay of Game, 5 yards, enforced at SF 37 - No Play.
4-10-SF 32	(:12) A.Lee punts 46 yards to NO 22, Center-K.McDermott. L.Moore to NO 22 for no gain (K.Osgood).

New Orleans Saints at 0:02

1-10-NO 22 $\,$ (:02) D.Brees kneels to NO 21 for -1 yards.

END OF QUARTER		Time	F	irst D	owns		Efficiencies			
	Score	Poss	R	P	X	T	3 Down	4 Down		
San Francisco 49ers	10	12:28	2	4	1	7	3/6	0/0		
New Orleans Saints	14	2:32	2	1	0	3	0/1	0/0		

P7

San Francisco 49ers vs New Orleans Saints at Mercedes-Benz Superdome Third Quarter **Play By Play** 11/17/2013 NO elects to Receive, and SF elects to defend the South goal. P.Dawson kicks 65 yards from SF 35 to end zone, Touchback. New Orleans Saints at 15:00 1-10-NO 20 (15:00) M.Ingram right guard to NO 19 for -1 yards (J.Smith). (14:25) (Shotgun) D.Brees pass short left to D.Sproles to NO 27 for 8 yards (N.Bowman). Pass 5, YAC 3 2-11-NO 19 3-3-NO 27 (13:48) (Shotgun) D.Brees pass short left to J.Graham to NO 40 for 13 yards (N.Bowman). Pass 4, YAC 9 P11 1-10-NO 40 (13:06) D.Brees pass incomplete deep left to J.Graham. 2-10-NO 40 (12:59) (Shotgun) P.Thomas right guard to NO 46 for 6 yards (T.Jerod-Eddie; J.Smith). 3-4-NO 46 (12:23) (Shotgun) D.Brees pass short right INTERCEPTED by A.Brooks at NO 44. A.Brooks to NO 22 for 22 yards (Z.Strief). FUMBLES (Z.Strief), and recovers at NO 22. A.Brooks to NO 22 for no gain (J.Graham). San Francisco 49ers at 12:07 1-10-NO 22 (12:07) F.Gore left end pushed ob at NO 11 for 11 yards (M.Jenkins). **R**8 1-10-NO 11 (11:31) K.Hunter left end to NO 17 for -6 yards (D.Hawthorne). Penalty on SF, Illegal Formation, declined. 2-16-NO 17 (10:58) (Shotgun) C.Kaepernick pass deep right to V.Davis for 17 yards, TOUCHDOWN. Pass 17, YAC 0 **P9** P.Dawson extra point is GOOD, Center-K.McDermott, Holder-A.Lee. SF 17 NO 14, 3 plays, 22 yards, 1:15 drive, 4:08 elapsed P.Dawson kicks 65 yards from SF 35 to end zone, Touchback. New Orleans Saints at 10:52 1-10-NO 20 (10:52) (Shotgun) P.Thomas right tackle to NO 20 for no gain (E.Wright). 2-10-NO 20 (10:13) (Shotgun) D.Brees pass short right to N.Toon to NO 28 for 8 yards (E.Wright). Pass 7, YAC 1 3-2-NO 28 (9:37) D.Sproles right guard to NO 31 for 3 yards (A.Smith). PENALTY on NO-B.Grubbs, Offensive Holding, 10 yards, enforced at NO 28 - No Play. 3-12-NO 18 (9:14) (Shotgun) D.Brees pass short right to M.Colston to NO 32 for 14 yards (E.Reid). Pass 12, YAC 2 P12 (8:32) D.Brees pass short middle to M.Ingram to NO 36 for 4 yards (N.Bowman). Pass 4, YAC 0 1-10-NO 32 2-6-NO 36 (8:00) M.Ingram right guard to NO 41 for 5 yards (D.Whitner). 3-1-NO 41 (7:29) J.Collins left guard to NO 43 for 2 yards (N.Bowman). R13 (6:48) D.Brees pass short right to K.Stills to SF 46 for 11 yards (E.Wright). Pass 10, YAC 1 1-10-NO 43 P14 1-10-SF 46 (6:01) (Shotgun) D.Brees pass short left to L.Moore to SF 44 for 2 yards (C.Rogers). Pass 2, YAC 0 2-8-SF 44 (5:24) (Shotgun) D.Brees pass short left to D.Sproles to SF 40 for 4 yards (D.Skuta). Pass 4, YAC 0 3-4-SF 40 (4:46) (Shotgun) D.Brees pass incomplete short left to J.Graham [A.Smith]. 4-4-SF 40 (4:41) (Shotgun) D.Brees pass incomplete short left to J.Hill (D.Whitner). San Francisco 49ers at 4:34 1-10-SF 40 (4:34) F.Gore left guard to SF 40 for no gain (B.Bunkley). SF-M.Iupati was injured during the play. His return is Doubtful. 2-10-SF 40 (4:02) (Shotgun) C.Kaepernick pass short right to V.Davis to SF 47 for 7 yards (D.Hawthorne; C.Lofton). Pass 7, YAC 0 3-3-SF 47 (3:17) (Shotgun) C.Kaepernick pass short left to A.Boldin pushed ob at NO 41 for 12 yards (K.Lewis). Pass 5, YAC 7 P10 (2:48) F.Gore right tackle to NO 41 for no gain (A.Hicks). 1-10-NO 41

END OF QUARTER		Time	F	irst D	owns		Efficiencies		
	Score	re Poss	R	P	\mathbf{X}	T	3 Down	4 Down	
San Francisco 49ers	17	5:49	1	3	0	4	2/2	0/0	
New Orleans Saints	14	9:11	1	3	0	4	3/5	0/1	

(:24) (Shotgun) F.Gore right guard to NO 26 for 2 yards (C.Lofton; A.Hicks).

(1:06) F.Gore right tackle to NO 28 for 1 yard (A.Hicks).

Timeout #1 by SF at 01:31.

(2:10) C.Kaepernick pass short left to B.Miller pushed ob at NO 34 for 7 yards (D.Hawthorne). Pass -2, YAC 9

(1:31) (Shotgun) C.Kaepernick pass short right to A.Boldin pushed ob at NO 29 for 5 yards (K.Lewis). Pass 4, YAC 1

P11

2-10-NO 41

3-3-NO 34

1-10-NO 29

2-9-NO 28

San Francisco 49ers vs New Orleans Saints at Mercedes-Benz Superdome **Fourth Quarter Play By Play** 11/17/2013 San Francisco 49ers continued. 3-7-NO 26 (15:00) (Shotgun) C.Kaepernick pass short right to A.Boldin to NO 12 for 14 yards (K.Lewis). Pass 14, YAC 0 P12 1-10-NO 12 (14:15) F.Gore right tackle to NO 11 for 1 yard (D.Hawthorne). 2-9-NO 11 (13:39) C.Kaepernick pass incomplete short left [C.Jordan]. 3-9-NO 11 (13:31) (Shotgun) C.Kaepernick pass incomplete short right to V.Davis (R.Bush). 4-9-NO 11 (13:27) P.Dawson 29 yard field goal is GOOD, Center-K.McDermott, Holder-A.Lee. SF 20 NO 14, 13 plays, 49 yards, 6:11 drive, 1:37 elapsed P.Dawson kicks 65 yards from SF 35 to end zone, Touchback. New Orleans Saints at 13:23 1-10-NO 20 (13:23) P.Thomas right tackle to NO 25 for 5 yards (J.Smith; D.Skuta). 2-5-NO 25 (12:47) D.Brees pass deep right to R.Meachem to SF 41 for 34 yards (E.Reid). Pass 32, YAC 2 P15 (11:59) (Shotgun) D.Sproles right tackle to SF 34 for 7 yards (N.Bowman). 1-10-SF 41 2-3-SF 34 (11:14) M.Ingram left guard to SF 32 for 2 yards (G.Dorsey). 3-1-SF 32 (10:38) D.Brees pass deep right to M.Colston to SF 6 for 26 yards (E.Wright). Pass 22, YAC 4 P16 (9:50) P.Thomas right guard to SF 2 for 4 yards (T.Jerod-Eddie). 1-6-SF 6 2-2-SF 2 (9:13) (Shotgun) D.Brees pass short right to J.Graham to SF 3 for -1 yards (D.Whitner). Pass -1, YAC 0 3-3-SF 3 (8:34) P.Thomas left guard to SF 3 for no gain (J.Smith). 4-3-SF 3 (7:53) G.Hartley 21 yard field goal is GOOD, Center-J.Drescher, Holder-L.McCown. SF 20 NO 17, 9 plays, 77 yards, 5:33 drive, 7:10 elapsed T.Morstead kicks 65 yards from NO 35 to end zone, Touchback. San Francisco 49ers at 7:50 1-10-SF 20 (7:50) C.Kaepernick pass short right to B.Miller to SF 21 for 1 yard (R.Humber). Pass 0, YAC 1 2-9-SF 21 (7:07) (Shotgun) C.Kaepernick pass incomplete short left to F.Gore. Timeout #2 by SF at 07:00. 3-9-SF 21 (7:00) (Shotoun) C Kaepernick pass incomplete deep right to I Baldwin N

4-18-SF 24	(2:11) G.Hartley 42 yard field goal is GOOD, Center-J.Drescher, Holder-L.McCown.	,
	Timeout #1 by NO at 02:11.	
3-21-SF 27	(2:21) (Shotgun) D.Sproles right tackle to SF 24 for 3 yards (N.Bowman).	
2-21-SF 27	(2:27) (Shotgun) D.Brees pass incomplete deep right to K.Stills.	
	PENALTY on NO-D.Brees, Intentional Grounding, 11 yards, enforced at SF 16.	
<u>1-10-SF 16</u>	(2:35) D.Brees pass incomplete short right to M.Colston.	
1-10-SF 30	PENALTY on SF-A.Brooks, Personal Foul, 15 yards, enforced at SF 45. On the play, SF# 52 P. Willis recovered the ball, but on the penalty for a blow to the head and neck area of a quarterback, the 49ers were not allowed to retain possession. The penalty was marked from the point of the sack. (3:12) (Shotgun) D.Brees pass short left to M.Colston to SF 16 for 14 yards (N.Bowman). Pass 11, YAC 3	X19
3-2-SF 35	(3:18) (Shotgun) D.Brees sacked at SF 45 for -10 yards (A.Brooks). FUMBLES (A.Brooks), declared dead at SF 45.	V10
2-8-SF 41	(3:56) (Shotgun) D.Brees pass short middle to M.Colston to SF 35 for 6 yards (N.Bowman). Pass 3, YAC 3	
<u>1-10-SF 43</u>	(4:37) M.Ingram right tackle to SF 41 for 2 yards (J.Smith).	
2-10-NO 41	(5:20) D.Brees pass deep left to L.Moore to SF 43 for 16 yards (T.Brock). Pass 16, YAC 0	P18
<u>1-10-NO 41</u>	(5:25) (Shotgun) D.Brees pass incomplete short middle to J.Graham.	
2-2-NO 36	(6:05) (Shotgun) P.Thomas right guard to NO 41 for 5 yards (N.Bowman).	R17
1-10-NO 28	(6:48) (Shotgun) D.Brees pass short left to P.Thomas to NO 36 for 8 yards (N.Bowman). Pass -3, YAC 11	
New Orleans Saints	at 6:48	
4-9-SF 21	(6:55) A.Lee punts 51 yards to NO 28, Center-K.McDermott, fair catch by D.Sproles.	
3-9-SF 21	(7:00) (Shotgun) C.Kaepernick pass incomplete deep right to J.Baldwin.	

SF 20 NO 20, 12 plays, 48 yards, 1 penalty, 4:42 drive, 12:54 elapsed

T.Morstead kicks 65 yards from NO 35 to end zone, Touchback.

San Francisco 49ers at 2:06

1-10-SF 20 (2:06) (Shotgun) C.Kaepernick sacked at SF 11 for -9 yards (J.Galette).

Timeout #2 by NO at 02:01.

2-19-SF 11 (2:01) (Shotgun) C.Kaepernick pass incomplete short right.

Two-Minute Warning

San Francisco 49ers vs New Orleans Saints at Mercedes-Benz Superdome

4-3-SF 27	(1:48) A.Lee punts 48 yards to NO 25, Center-K.McDermott, fair catch by D.Sproles.										
	PENALTY on SF-K.Osgood, Fair Catch Interference, 15 yards, enforced at NO 25.										
New Orleans Saints	New Orleans Saints at 1:41										
1-10-NO 40	(1:41) (Shotgun) D.Sproles right guard to NO 46 for 6 yards (A.Smith).										
2-4-NO 46	(1:18) (Shotgun) D.Brees pass short right to J.Graham to SF 45 for 9 yards (D.Whitner). Pass 8, YAC 1	P21									
1-10-SF 45	(:53) D.Brees pass incomplete to M.Colston.										
2-10-SF 45	(:50) (Shotgun) D.Brees pass short right to M.Colston to SF 25 for 20 yards (E.Reid). Pass 12, YAC 8	P22									
1-10-SF 25	(:19) (Shotgun) D.Brees pass short right to J.Graham to SF 13 for 12 yards (P.Willis). Pass 4, YAC 8	P23									

1-10-SF 13 (:03) G.Hartley 31 yard field goal is GOOD, Center-J.Drescher, Holder-L.McCown.

Timeout #3 by NO at 00:03.

(1:56) (Shotgun) C.Kaepernick scrambles left end pushed ob at SF 27 for 16 yards (C.Carr).

3-19-SF 11

		SF 20 NO	O 23,	6 play	s, 47 y	ards,	1:41 drive, 15	5:00 elapsed
END OF QUARTER		Time	F	irst D	owns		Effici	encies
	Score	Poss	R	P	X	T	3 Down	4 Down
San Francisco 49ers	20	3:04	0	1	0	1	1/4	0/0
New Orleans Saints	23	11:56	1	7	1	9	1/4	0/0

Miscellaneous Statistics Report

San Francisco 49ers vs New Orleans Saints 11/17/2013 at Mercedes-Benz Superdome

Ten Longest Plays for San Francisco 49ers

Yards	Qtr	Play Start	Play Description
24	2	2-11-SF 19	(5:49) F.Gore left tackle pushed ob at SF 43 for 24 yards (R.Bush).
17	3	2-16-NO 17	(10:58) (Shotgun) C.Kaepernick pass deep right to V.Davis for 17 yards, TOUCHDOWN. Pass 17, YAC 0
16	4	3-19-SF 11	(1:56) (Shotgun) C.Kaepernick scrambles left end pushed ob at SF 27 for 16 yards (C.Carr).
14	4	3-7-NO 26	(15:00) (Shotgun) C.Kaepernick pass short right to A.Boldin to NO 12 for 14 yards (K.Lewis). Pass 14, YAC 0
12	3	3-3-SF 47	(3:17) (Shotgun) C.Kaepernick pass short left to A.Boldin pushed ob at NO 41 for 12 yards (K.Lewis). Pass 5, YAC 7
11	2	2-10-NO 11	(10:21) C.Kaepernick pass short left to A.Boldin for 11 yards, TOUCHDOWN. Pass 10, YAC 1
11	3	1-10-NO 22	(12:07) F.Gore left end pushed ob at NO 11 for 11 yards (M.Jenkins).
10	2	2-18-SF 19	(8:32) C.Kaepernick pass short middle to V.McDonald to SF 29 for 10 yards (R.Humber; C.Lofton). Pass 6, YAC 4
8	2	3-8-SF 29	(7:50) (Shotgun) C.Kaepernick pass short right to M.Manningham to SF 37 for 8 yards (C.Carr). Pass 4, YAC 4
8	2	2-6-SF 24	(1:33) (Shotgun) C.Kaepernick pass short middle to A.Boldin to SF 32 for 8 yards (C.Carr). Pass 6, YAC 2

Ten Longest Plays for New Orleans Saints

Yards	Qtr	Play Start	Play Description
44	1	3-5-NO 31	(5:02) (Shotgun) D.Brees pass short left to R.Meachem pushed ob at SF 25 for 44 yards (C.Rogers). Pass 10, YAC 34
34	4	2-5-NO 25	(12:47) D.Brees pass deep right to R.Meachem to SF 41 for 34 yards (E.Reid). Pass 32, YAC 2
26	4	3-1-SF 32	(10:38) D.Brees pass deep right to M.Colston to SF 6 for 26 yards (E.Wright). Pass 22, YAC 4
20	4	2-10-SF 45	(:50) (Shotgun) D.Brees pass short right to M.Colston to SF 25 for 20 yards (E.Reid). Pass 12, YAC 8
16	4	2-10-NO 41	(5:20) D.Brees pass deep left to L.Moore to SF 43 for 16 yards (T.Brock). Pass 16, YAC 0
15	1	1-10-NO 11	(6:28) M.Ingram right guard to NO 26 for 15 yards (E.Reid).
14	3	3-12-NO 18	(9:14) (Shotgun) D.Brees pass short right to M.Colston to NO 32 for 14 yards (E.Reid). Pass 12, YAC 2
14	4	1-10-SF 30	(3:12) (Shotgun) D.Brees pass short left to M.Colston to SF 16 for 14 yards (N.Bowman). Pass 11, YAC 3
13	3	3-3-NO 27	(13:48) (Shotgun) D.Brees pass short left to J.Graham to NO 40 for 13 yards (N.Bowman). Pass 4, YAC 9
12	4	1-10-SF 25	(:19) (Shotgun) D.Brees pass short right to J.Graham to SF 13 for 12 yards (P.Willis). Pass 4, YAC 8

Touchdown Sco	ring Information	Offense	Defense	Special Teams
VISITOR	San Francisco 49ers	2	0	0
HOME	New Orleans Saints	2	0	0

Player Scoring Information

Club	Player	TD	Rush TD	Rec K TD	O TD	Punt In	t TD	Fum TD	Misc TD	FG	ХP	2Pt Rush	2Pt Rec	Sfty	Points	
SF	P.Dawson	0	0	0	0	0	0	0	0	2	2	0	0	0	8	
SF	V.Davis	0	0	1	0	0	0	0	0	0	0	0	0	0	6	
SF	A.Boldin	0	0	1	0	0	0	0	0	0	0	0	0	0	6	
NO	G.Hartley	0	0	0	0	0	0	0	0	3	2	0	0	0	11	
NO	J.Collins	0	1	0	0	0	0	0	0	0	0	0	0	0	6	
NO	J.Hill	0	0	1	0	0	0	0	0	0	0	0	0	0	6	

Possession Detail	First H	alf	Second I	Half	Game			
	Visitor	Home	Visitor	Home	Visitor	Home		
Largest Lead	3	7	6	3	6	7		
Drives Leading	0	1	2	1	2	2		
Time of Possession Leading	0:00	0:02	7:13	2:53	7:13	2:55		
Largest Deficit	-7	-3	-3	-6	-7	-6		
Drives Trailing	3	1	1	3	4	4		
Time of Possession Trailing	7:24	1:36	1:15	16:33	8:39	18:09		
Times Score Tied Up		1		1		2		
Lead Changes		3		2		5		

Playtime Percentage

Percent of playtime per player on offense, defense and special teams

	San	Francisco 4	9ers	, ,	,		New Orleans Saints							
		Offense	Defense	Special '	Teams			Off	ense	Def	ense	Special	Teams	
J Staley	Т	57 100%		4	14%	Z Strief	Т	69	100%			5	17%	
A Boone	G	57 100%		4	14%	B Grubbs	G	69	100%			5	17%	
A Davis	Т	57 100%		4	14%	B De La Puente	С	69	100%			5	17%	
J Goodwin	С	57 100%		1	3%	C Brown	Т	69	100%			5	17%	
C Kaepernick	QB	57 100%				D Brees	QB	69	100%					
V Davis	TE	56 98%				J Evans	G	65	94%			5	17%	
A Boldin	WR	49 86%				J Graham	TE	51	74%					
F Gore	RB	47 82%				M Colston	WR	47	68%					
M Iupati	G	40 70%		3	10%	K Stills	WR	42	61%					
V McDonald	TE	38 67%		9	31%	P Thomas	RB	35	51%			5	17%	
B Miller	FB	33 58%		7	24%	L Moore	WR	34	49%			2	7%	
M Manningham	WR	27 47%				J Hill	TE	30	43%			25	86%	
A Snyder	G	18 32%		4	14%		FB	23	33%			5	17%	
J Baldwin	WR	16 28%				D Sproles	RB	21	30%			5	17%	
K Hunter	RB	7 12%				R Meachem	WR	21	30%			_		
L James	RB	4 7%		8	28%	M Ingram	RB	13	19%					
D Carrier	TE	3 5%		7	24%	B Harris	T	11	16%			10	34%	
K Osgood	WR	2 4%		20	69%	N Toon	WR	11				10	J+ 70	
D Kilgore	С	2 4%		9	31%	T Lelito	G	9	13%			5	17%	
N Bowman	LB		69 100%	6	21%					F-7	1000/			
P Willis	LB		69 100%	5	17%	M Jenkins	FS	1	1%		100%	4	14%	
C Rogers	СВ		69 100%)		C Lofton	LB				100%	4	14%	
D Whitner	SS		69 100%	1		K Lewis	СВ			56	98%			
E Reid	FS		68 99%	7	24%	J Galette	LB			56	98%	4.6	550 /	
A Brooks	LB		64 93%	5	17%	C White	СВ			50	88%	16	55%	
J Smith	DT		58 84%	5	17%	C Jordan	DE			49	86%	4	14%	
T Brock	СВ		54 78%	10	34%	P Haralson	LB			40	70%	4	14%	
T Jerod-Eddie	NT		54 78%	5	17%	D Hawthorne	LB			40	70%	3	10%	
A Smith	LB		44 64%	5	17%	A Hicks	DE			36	63%	4	14%	
E Wright	СВ		31 45%	3	10%	R Humber	LB			33	58%	20	69%	
G Dorsey	NT		30 43%	5	17%	R Bush	FS			33	58%	3	10%	
D Skuta	LB		26 38%	12	41%	B Bunkley	NT			23	40%			
T Brown	СВ		25 36%	1	3%	J Jenkins	NT			20	35%	4	14%	
D Dobbs	TE		23 33%	16	55%	C Carr	CB			18	32%	16	55%	
C Lemonier	LB		5 7%	8	28%	R Harper	SS			17	30%	12	41%	
C Spillman	FS		1 1%	25	86%	K Dawson	DE			16	28%	24	83%	
A Dixon	RB			20	69%	T Johnson	DE			14	25%			
M Wilhoite	LB			20	69%	J Greer	СВ			9	16%			
R Ventrone	SS			20	69%	W Herring	LB			1	2%	24	83%	
C Dahl	SS			18	62%	G Foster	DE			1	2%	5	17%	
D Morris	DB			12	41%	I Abdul-Quddus	FS					24	83%	
K McDermott	LS			11	38%		RB					20	69%	
A Lee	Р			11	38%		LB					20	69%	
P Dawson	K			9		J Drescher	LS					8	28%	
						T Morstead	Р					8	28%	

 G Hartley
 K
 5
 17%

 L McCown
 QB
 5
 17%

ALL-TIME REGULAR SEASON SERVICE

MOST SEASONS PL	AYED
<u>Player</u>	<u>Seasons</u>
1. John Brodie (1957–1973)	17
2. Jerry Rice (1985–2000)	16
Jimmy Johnson (1961–1976)	16
4. Charlie Krueger (1959–1973)	15
5. Bryant Young (1994–2007)	14
Matt Hazeltine (1955–1968)	14
Leo Nomellini (1950–1963)	14

	MUST CUNSECUTIVE GAMES PLAYED						
	<u>Player</u>	<u>Games</u>					
1.	Brian Jennings (2000–2012)	208					
	Len Rohde (1960–1974)	208					
3.	Jerry Rice (1985–2000)	189					
4.	Leo Nomellini (1950–1963)	174					

	MUST REGULAR SEASON GAMES PLAYED									
	<u>Player</u>	<u>Pos</u>	<u>Years</u>	<u>Seasons</u>	<u>Games</u>					
1.	Jerry Rice	WR	1985-2000	16	238					
2.	Jimmy Johnson	DB/HB	1961-1976	16	213					
3.	Brian Jennings	TE/LS	2000-2012	13	208					
	Bryant Young	DT	1994-2007	14	208					
	Len Rohde	T	1960-1974	15	208					
6.	John Brodie	QB	1957-1973	17	201					
7.	Charlie Krueger	DT	1959-1973	15	198					
8.	Randy Cross	G/C	1976-1988	13	185					
9.	Jesse Sapolu	G/C	1983-1997	15	182					
10.	Matt Hazeltine	LB	1955–1968	14	176					

10.	Matt Hazeltine	LB	1955–1968	14	176	
1	MOST REGULAR	SEAS	ON GAMES P	LAYED BY	POSITIO	N
	Quarterbacks	<u>Pos</u>	<u>Years</u>	<u>Seasons</u>	<u>Games</u>	
1.	John Brodie	QB	1957-1973	17	201	
2.	Joe Montana	QB	1979-1992	14	167	
3.	Steve Young	QB	1987-1999	13	150	
4.	Y.A. Tittle	QB	1951-1960	10	112	
5.	Steve Spurrier	QB	1967–1975	9	92	
6.	Alex Smith	QB	2005-2012	8	80	
7.	Jeff Garcia	QB	1999–2003	5	74	
8.	Elvis Grbac	QB	1993-1996	4	43	
9.	Steve DeBerg	QB	1978-1980	3	39	
	Billy Kilmer	QB	1961–1966	6	39	
	Offensive Linemen	Pos	Years	Seasons	Games	
1.	Len Rohde	T	1960-1974	15	208	
2.	Keith Fahnhorst	Τ	1974-1987	14	193	
3.	Randy Cross	G/C	1976-1988	13	185	
4.	Jesse Sapolu	G/C	1983-1997	15	182	
5.	Steve Wallace	T	1986-1996	11	166	
6.	Bruce Bosley	C/G	1956-1968	13	163	
7.	John Ayers	G	1977-1986	10	148	
8.	Guy McIntyre	G	1984-1993	10	145	
9.	Fred Quillan	С	1978-1987	10	143	
10.	Harris Barton	T	1987–1996	10	138	
	WRs/TEs	Pos	<u>Years</u>	Seasons	<u>Games</u>	
1.	Jerry Rice	WR	1985-2000	16	238	
2.	Brian Jennings	TE/LS	2000-2012	13	208	
3.	Brent Jones	TE	1987-1997	11	143	
4.	Mike Wilson	WR	1981-1990	10	136	
5.	Dwight Clark	WR	1979-1987	9	134	
6.	Gene Washington	WR	1969-1977	9	124	
7.	Terrell Owens	WR	1996-2003	8	121	
	John Taylor	WR	1987-1995	9	121	
_	E 11' 0 1	MID	4070 4005	•		

9. Freddie Solomon

10. Vernon Davis

WR

TE

1978-1985

2006-*

	Running Backs	Pos	Years	Seasons	Games
1.		FB	1950–1963	12	131
2.	Frank Gore	RB	2005-*	9	126
3.		FB	1965–1973	9	125
			1983–1973	8	121
4.		RB			
5.	Tom Rathman	FB	1986–1993	8	115
6.	Fred Beasley	FB	1998–2005	8	114
7.	Terry Jackson	RB	1999–2005	7	100
8.	Hugh McElhenny	HB	1952-1960	9	97
	J.D. Smith	HB	1956–1964	9	97
10.	Dexter Carter	RB	1990–1996	7	90
	Defensive Lineme	n Pos	Years	Seasons	Games
1.		DT	1994–2007	14	208
2.	Charlie Krueger	DT	1959–1973	15	198
3.		DT	1950–1963	14	174
4.		DT	1961–1970	10	140
5.	Cedrick Hardman	DE	1970–1979	10	139
6.	Tommy Hart	DE	1968–1977	10	131
7.	Michael Carter	NT	1984–1992	9	121
8.	Dwaine Board	DE	1979-1988	10	117
9.	Dennis Brown	DE	1990-1996	7	110
10.	Dana Stubblefield	DT	1993-2002	9	108
	Linebackers	Doo	Vooro	Coccono	Comoo
		<u>Pos</u>	Years	<u>Seasons</u>	Games
1.		LB	1955–1968	14	176
2.	Keena Turner	LB	1980–1990	11	153
	Dave Wilcox	LB	1964–1974	11	153
4.	Frank Nunley	LB	1967–1976	10	137
5.	Willie Harper	LB	1973-1983	11	134
	Mike Walter	LB	1984-1993	10	134
7.	Jeff Ulbrich	LB	2000-2009	10	120
8.		LB	1969–1977	9	119
9.		LB	1994–2000	7	112
10.		C/LB	1957–1965	9	104
10.	Derek Smith	LB	2001–2007	7	104
		_			
	<u>Secondary</u>	<u>Pos</u>	<u>Years</u>	<u>Seasons</u>	<u>Games</u>
1.	,	DB/HB	1961–1976	16	213
2.	Mel Phillips	DB	1966-1977	12	147
3.	Ronnie Lott	S	1981-1990	10	129
4.	Merton Hanks	S	1991-1998	8	125
5.	Don Griffin	CB	1986-1993	8	114
6.	Tim McDonald	S	1993–1999	7	111
7.	Eric Wright	CB	1981–1990	10	110
8.	Bruce Taylor	CB	1970–1977	8	100
9.	Dwight Hicks	S	1979–1985	7	96
10.	Kermit Alexander	DB	1963–1969	7	94
	<u>Kickers</u>	<u>Pos</u>	<u>Years</u>	<u>Seasons</u>	<u>Games</u>
1.	Ray Wersching	K	1977-1987	11	155
2.	Tommy Davis	K	1959-1969	11	138
3.	Mike Cofer	K	1988-1993	6	96
4.	Joe Nedney	K	2005–2010	6	86
5.	Bruce Gossett	K	1970–1974	5	70
	Devete	ъ.	v	0	0
	<u>Punters</u>	<u>Pos</u>	Years	<u>Seasons</u>	<u>Games</u>
1.	Andy Lee	P	2004-*	10	154
2.	Tom Wittum	Р	1973–1977	5	70
3.	Max Runager	Р	1984–1988	5	59
4.	Tommy Thompson	Р	1995-1997	3	48
5.	Barry Helton	Р	1988-1990	3	47

San Francisco 49ers Farewell Candlestick

114

113

ALL-TIME REGULAR SEASON SCORING

ALL-TIME REGULAR SEASON SCURING												
	A	LL-TI	ME LE	ADING S	CORI	ERS					MOST TOUCHDOWN	C Coroor
Player	Years	Gms	TDs R	sh Rec	Ret	2-pt	<u>PAT</u>	<u>FG</u>	Pts		Player	<u>3, Gareer</u> TD
Jerry Rice	1985–2000		187	10 176	1	4	0/0	0/0	1,130	1	Jerry Rice (WR)	
Ray Wersching	1977–1987	155	0	0 0	0	0	409/425	190/261	979		Terrell Owens (WR)	
3. Tommy Davis	1959–1969	138	0	0 0	0	0	348/350	130/276	738		Frank Gore (RB)	
4. Mike Cofer	1988–1993	96	0	0 0	0	0	289/297	128/194	673	4.		
5. Gordy Soltau	1950–1958	107	25	0 25	0	0	284/302	70/138	644 541	5.	Ken Willard (FB)	
6. Joe Nedney 7. Terrell Owens	2005–2010 1996–2003	86 121	0 83	0 0 2 81	0	0 2	154/154 0/0	129/149 0/0	502	6.	Gene Washington (WR).	
8. Bruce Gossett	1970–1974	70	0	0 0	0	0	163/168	99/153	460		Joe Perry (FB)	
9. Frank Gore	2005-*	126	69	58 10	1	1	0/0	0/0	416		Hugh McElhenny (HB)	
10. Roger Craig	1983-1990	121	66	50 16	0	0	0/0	0/0	396		Billy Wilson (E) Dwight Clark (WR)	
11. Ken Willard	1965–1973	125	61	45 16	0	0	0/0	0/0	366	10	Freddie Solomon (WR)	
12. Gene Washington		124	59	0 59	0	0	0/0	0/0	354			
13. Joe Perry	1950–1963	131	57	50 7	0	0	6/7	1/6	351		MOST FGs MADE,	
14. Hugh McElhenny	1952–1960 1951–1960	97 100	51 49	35 15 0 49	1 0	0 0	0/0 0/0	0/0 0/0	306 294		<u>Player</u>	<u>FGM</u>
15. Billy Wilson16. Dwight Clark	1979–1987	134	49 48	0 49	0	0	0/0	0/0	294 288		Ray Wersching	
Freddie Solomon	1978–1985	114	48	3 43	0	0	0/0	0/0	288	3.	Tommy Davis Joe Nedney	
18. Wade Richey	1998–2000	48	0	0 0	0	0	122/127	54/72	284	4.		
19. John Taylor	1987-1995	121	46	0 43	3	0	0/0	0/0	276	5.	Bruce Gossett	
20. J.D. Smith	1956-1964	97	42	37 5	0	0	0/0	0/0	252	6.		
	MO	ST PO	INTS	N SINGL	E SE	ASON				7.	Gordie Soltau	
Player		TDs	XPM	XPA	FG		FGA 2	<u>Pt</u>	ts	8.	Wade Richey	
1. David Akers	2011	0	34	34			_		6 +	9.		
2. Jerry Rice	1987	$\bigcirc 23$	0	0		0	0		385	10.	. Jose Cortez	36
Mike Cofer	1989	0	49	\bigcirc 51 \bigcirc	1	29	36	0	36		MOST FGs ATTEMPT	ED. Career
David Akers	2012	0	44	44		29	42	0 13			Player	FGA
Ray Wersching	1984	0	56	56		25	35	0 13	_	1.	Tommy Davis	<u>276</u>
5. Jeff Wilkins	1996 1983	0	40	40 51		30 25	34		30	2.	Ray Wersching	
 Ray Wersching Gary Anderson 	1903	0 0	51 38	38		25 29	30 36	0 12 0 12		3.		
8. Mike Cofer	1988	0	40	41		27	38	0 12		4.		
Joe Nedney	2008	0	34	34		29	33		21	5.	Joe Nedney	
10. Ray Wersching	1986	0	41	42		25	35	0 11		6.	Gordie Soltau David Akers	
Joe Nedney	2006	0	29	29	2	29	35	0 11	16	8.		
(Led NFL) Led Con	ference	L Record				V	ADD FIELD	00410.0		9.		
Led Coll	iciciice - ivi	Litecoru			_,		ARD FIELD	GUALS, Ca			Jose Cortez	
	NGEST FIELDS	GOALS	<u>S</u>			Play			<u>No.</u>		MOOT DAT: MADE	0
<u>Player</u>	Game	(0 (0 (4 0)		<u>Lg</u>			Nedneyid Akers				MOST PATS MADE	
1. David Akers		(9/9/12) (12/24/0	15)	+63 56			e Cofer				Player Pou Wereabing	<u>PAT</u>
2. Joe Nedney Mike Cofer		(12/24/0 (10/14/9	,	56			Wersching				Ray Wersching Tommy Davis	
4. David Akers		(10/16/	,	55			nmy Davis				Mike Cofer	
David Akers		l. (9/18/1	,	55			Dawson				Gordie Soltau	
Phil Dawson		(11/17/1	•	55			d Peterson ce Gossett				Bruce Gossett	
6. David Akers Steve Mike–Ma		. (12/23/ Rams (11		54 54		Diu	LE 0055EII			6.	Joe Nedney	154
Bruce Gossett	,	(10/21/	,	54		CII	ELD GOAL F	OCT Coros		7.	Wade Richey	
9. David Akers		$(9/25/1)^{-1}$,	53				on, caree		8.	3	
David Akers	at Sea	. (12/24/	′11)	53		Play		140	Pct.		David Akers	
Phil Dawson		r. (11/10	•	53			Nedney, 129 id Akers, 73-			10.	. Jose Cortez	/4
Joe Nedney		. (10/12/	,	53 53			Wersching,				MOST PATS ATTEMPT	ED, Career
Ray Wersching Tommy Davis		. (9/2/84) Rams (10		53			e Cofer, 128-				Player	PAT
Tommy Davis		i. (10/4/6		53			ce Gossett, 9			1.	Ray Wersching	425
, , ,		`				o. Dia					Tommy Davis	
	ALL-TIME S	CORING	G				CVEELIEG	Caroor		3.		
Touchdowns by R	ushing			965		Pla	SAFETIES	*	afeties	4.	Mike Cofer	
Touchdowns by R	eceptions			1,334				_		5.	Bruce Gossett	
Touchdowns by In	terception Retu	rn		80			ant Young rlie Krueger.			6.	,	
Touchdowns by K	ICKOTT KETURN			21			Nomellini			7. 8.		
Touchdowns by Pi Fields Goals Made							Players			9.		
Safeties							t Corev Lemo				Jose Cortez	

San Francisco 49ers Farewell Candlestick

(Last, Corey Lemonier 10/13/13 vs. Arz.)

10. Jose Cortez......74

ALL-TIME REGULAR SEASON SCORING

TOP SINGLE-GAME SCORING PERFORMANCES

	TUP SINGLE-GAME SCURING PERFURIMANCES								
		MOST POINTS							
1. 2. 3. 5.	Player Jerry Rice (WR) Gordy Soltau (E) Jerry Rice (WR) Billy Kilmer (QB) Jeff Wilkins (K) Gordy Soltau (E) Player	Game at Atl. (10/14/90) – 5 TDs vs. LA Rams (10/28/51) – 3 TDs, 1 FG, at TB (11/14/93) – 4 TDs at Min. (10/15/61) – 4 TDs vs. Atl. (9/29/96) – 6 FGs, 3 PATs vs. Bal. (12/13/53) – 2 TDs, 6 PATs, 1 F MOST TOUCHDOWNS Game	24 24 21						
1. 2.	Jerry Rice (WR) Jerry Rice (WR) Billy Kilmer (QB)	at Atl. (10/14/90) at TB (11/14/93) at Min. (10/15/61)	5 4 4						
		OST FIELD GOALS MADE	FOM						
1.	Player Jeff Wilkins Ray Wersching Joe Nedney Jeff Chandler Bruce Gossett	Game vs. Atl. (9/29/96) at NO (10/16/83) vs. TB (10/30/05) vs. Chi. (9/7/03) at Den. (9/23/73)	FGM 6 6 5 5						
	MOST	FIELD GOALS ATTEMPTED							
1.	Player David Akers Joe Nedney Jeff Wilkins Ray Wersching Tommy Davis Tommy Davis Gordy Soltau	Game vs. Arz. (11/20/11) vs. TB (10/30/05) vs. Atl. (9/29/96) at NO (10/16/83) at LA Rams (10/17/65) at Dal. (11/20/60) at GB (11/23/58)	FGA 6 6 6 6 6 6						
		MOST PATs MADE							
1.	Player Mike Cofer Mike Cofer Mike Cofer Bruce Gossett Tommy Davis	Game at Det. (12/19/93) vs. Atl. (10/18/92) vs. Chi. (10/23/91) at Atl. (10/29/72) at Det. (10/1/61)	PATs Made 8 8 8 8 8 8						
	M	OST PATs ATTEMPTED							
1.	Player Mike Cofer Mike Cofer Mike Cofer Bruce Gossett Tommy Davis	Game at Det. (12/19/93) vs. Atl. (10/18/92) vs. Chi. (10/23/91) at Atl. (10/29/72) at Det. (10/1/61)	PATs Att. 8 8 8 8 8						
2. 3. 5.	Player Joe Nedney (11/26/06 Mike Cofer (12/4/88 to Wade Richey (12/27/98 Gary Anderson (9/14/9) David Akers (10/9/11 to Jose Cortez (9/5/02 to	to 9/30/07)	17 16 16 15						

	MOST TOUCHDOWNS, Season	
	Player	<u>TD</u>
1.	Jerry Rice (1987), 22 rec., 1 rush	23
2.	Jerry Rice (1995), 15 rec., 1 rush, 1 fum. rec	
	Jerry Rice (1989), 17 rec	
4.	Terrell Owens (2001), 16 rec	16
	Jerry Rice (1993), 15 rec, 1 rush	
	Jerry Rice (1986), 15 rec., 1 rush	16
	MOOT FOR MADE OFFICE	
	MOST FGs MADE, Season	ECM.
	Player	<u>FGM</u>
1.	David Akers (2011)	
2.	Jeff Wilkins (1996)	
ა.	David Akers (2012)	
	Joe Nedney (2008)	
	Gary Anderson (1997)	
	Mike Cofer (1989)	
	MOST CONSECUTIVE GAMES WITH FG MA	<u>ADE</u>
	<u>Player</u>	<u>Games</u>
1.	David Akers (9/11/11 to 12/30/12)	
2.	Bruce Gossett (11/29/70 to 10/1/72)	21
	MOST FGs ATTEMPTED, Season	
	<u>Player</u>	FGA
1.	David Akers (2011)	_
2.	David Akers (2012)	
3.	Mike Cofer (1988)	
4.	Gary Anderson (1997)	
	Mike Cofer (1990)	
	Mike Cofer (1989)	
	Bruce Gossett (1971)	36
	MOST PATS MADE, Season	
	Player	PAT
1.	Doug Brien (1994)	
2.	Mike Cofer (1993)	
3.	Ray Wersching (1984)	
4.	Mike Cofer (1992)	
5.	Tommy Davis (1965)	
	Ray Wersching (1985)	52
	MOOT CONCECUTIVE DAT- MADE	
	MOST CONSECUTIVE PATS MADE Player	PAT
1.	Tommy Davis (9/27/59 to 12/12/65)	
1.	Totaling Davis (9/2//59 to 12/12/05)	234
	MOST PATS ATTEMPTED, Season	
	<u>Player</u>	<u>PAT</u>
1.	Doug Brien (1994)	
2.	Mike Cofer (1993)	61
3.	Ray Wersching (1984)	56
4.	Mike Cofer (1992)	
5.	Tommy Davis (1965)	
	Ray Wersching (1985)	53
	MOST CONSECUTIVE GAMES WITH A TOUCH	DOWN
		Games
1.	Jerry Rice (12/19/86 to 12/27/87)	
2.	Terrell Owens (11/8/98 to 12/27/98)	
	Jerry Rice (12/8/89 to 11/27/89)	
	Dave Parks (11/7/65 to 9/11/66)	

ALL-TIME REGULAR SEASON PASSING

ALL-TIME LEADING PASSERS (BY YARDS)												
											QB	INT
	<u>Player</u>	<u>Years</u>	<u>Gms</u>	<u>Att</u>	<u>Cmp</u>	<u>Pct</u>	<u>Yards</u>	<u>TD</u>	<u>INT</u>	<u>Lg</u>	<u>Rat</u>	Pct.
1.	Joe Montana	1979-1992 (14)	167	4,600	2,929	63.7	35,124	244	123	96t	93.5	2.7
2.	John Brodie	1957-1973 (17)	201	4,490	2,518	56.1	32,162	230	224	80t	75.0	5.0
3.	Steve Young	1987-1999 (13)	150	3,648	2,400	65.8	29,907	221	86	97t	101.4	2.4
4.	Jeff Garcia	1999-2003 (5)	74	2,360	1,449	61.4	16,408	113	56	76t	88.3	2.4
5.	Y.A. Tittle	1951-1960 (10)	112	2,194	1,226	55.9	16,016	108	134	78t	70.0	6.1
6.	Alex Smith	2005-2012 (8)	80	2,177	1,290	59.3	14,280	81	63	75	79.1	2.9
7.	Steve DeBerg	1978-1980 (3A)	39	1,201	670	55.8	7,220	37	60	93t	63.1	5.0
8.	Steve Spurrier	1967-1975 (9)	92	840	441	52.5	5,250	33	48	81t	61.2	5.7
9.	Tim Rattay	2000-2005 (6)	32	586	356	60.8	3,941	24	18	89t	81.6	3.1
10.	Frankie Albert	1950-1952 (3)	36	601	316	52.6	3,847	27	43	60	57.7	7.2
11.	Colin Kaepernick	2011-* (3)	25	443	263	59.4	3,524	19	9	64t	90.5	2.0
12.	Shaun Hill	2007-2009 (3)	18	522	322	61.7	3,490	23	11	61	87.3	2.1
13.	Jim Plunkett	1976-1977 (2)	26	491	254	51.7	3,285	22	30	85t	62.5	6.1
14.	Elvis Grbac	1994-1996 (3)	42	430	284	66.0	3,098	18	16	81t	85.6	3.7
15.	Steve Bono	1989-1993 (5)	34	359	220	61.3	2,558	14	7	78	87.7	1.9
16.	Ken Dorsey	2004-2005 (2)	11	316	171	54.1	1,712	8	11	59	63.7	3.5
17.	George Mira	1964-1968 (5)	47	240	112	46.7	1,711	17	14	79t	70.0	5.8
18.	Norm Snead	1975-1975 (2)	14	237	138	58.2	1,705	11	11	60t	76.7	4.6
19.	J.T. O'Sullivan	2008 (1)	9	220	128	58.2	1,678	8	11	63	73.6	5.0
20.	Tom Owen	1974–1975 (2)	14	235	112	47.7	1,645	11	17	68t	56.4	7.2
		MOST BAS	CINA	VADB	C INLE	INIOT	E CEAS	ON				
		MOST PAS	SING	YARD	5 IN 5	INGL	E SEAS	UN				
										(βB	INT

										QB	INT
	<u>Player</u>	<u>Year</u>	<u>Att</u>	<u>Cmp</u>	<u>Pct</u>	<u>Yards</u>	<u>TD</u>	<u>INT</u>	<u>LG</u>	<u>Rat</u>	<u>Pct</u>
1.	Jeff Garcia	2000	561	355	63.3	4,278	31	10	69t	97.6	1.8
2.	Steve Young	1998	517	322	62.3	4,170	36	12	81t	101.1	2.3
3.	Steve Young	1993	462	314	68.0	4,023	29	16	80t	(101.5)	3.5
4.	Steve Young	1994	461	324	70.3	3,969	35	10	69t	112.8	2.2
5.	Joe Montana	1990	520	321	61.7	3,944	26	16	78t	89.0	3.1
6.	Joe Montana	1983	515	332	64.5	3,910	26	12	77t	94.6	2.3
7.	Joe Montana	1985	494	303	61.3	3,653	27	13	73	91.3	2.6
8.	Steve DeBerg	1979	578	347	60.0	3,652	17	21	50	73.1	3.6
9.	Joe Montana	1984	432	279	64.6	3,630	28	10	80t	102.9	2.3
10.	Joe Montana	1981	488	311	63.7	3,565	19	12	78t	88.4	2.5

Led NFL

Led Conference

MOST CONSECUTIVE COMPLETIONS						
<u>Player</u>	Game(s)	<u>Cmp</u>				
1. Joe Montana	last 5 vs. Cle. (11/29/87)	22				
	first 17 at GB (12/6/87)					
2. Steve Young	at Was. (11/24/96)	19				

CONSECUTIVE	PASSES WITHOUT INTERCEPTION	<u>on</u>
<u>Player</u>	Game(s)	<u>Atts</u>
1. Alex Smith	12 passes at Bal. (11/24/11) to	249
	33 passes at Min. (9/23/12)	
2. Steve Young	22 passes vs. Min. (10/3/93) to	184
	12 passes at LA Rams (11/28/93)	
3. Joe Montana	12 passes at Phi. (9/24/89) to	154
	6 passes vs. GB (11/19/89)	

CONSECU	TIVE GAMES WITH TOUCHDOWN PAS	<u>s</u>
<u>Player</u>	Game(s) Game	<u>ames</u>
1. Steve Youn	, , , , , ,	18
2. Steve Youn	note: DNP in 5 games in 1995 g vs. NYJ (9/6/98) to vs. StL (12/27/98) note: EQ on 11/8/98	15
3. Joe Montar	na vs. Buf. (12/17/89) to vs. NYG (12/3/90)	14

	BEST QB RATING, C	areer
	<u>Player</u>	QB Rat
1.	Steve Young	101.4
2.	Joe Montana	93.5
3.	Jeff Garcia	88.3
4.	Shaun Hill	87.3
5.	Tim Rattay	81.6
6.	Alex Smith	79.1
7.	John Brodie	75.0
8.	Y.A. Tittle	70.0
9.	Steve DeBerg	63.1
10.	Steve Spurrier	61.2
	(min. 500 attempts)	

<u>A</u>	AVG YDS PER ATTEMPT, Career			
	<u>Player</u>	<u>Y/A</u>		
1.	Steve Young	8.20		
2.	Joe Montana	7.64		
3.	Y.A. Tittle	7.30		
4.	John Brodie	7.16		
5.	Jeff Garcia	6.95		
	(min. 500 attempts)			

	MOST ATTEMPTS, Career
	<u>Player</u> <u>Att</u>
1.	Joe Montana 4,600
2.	John Brodie 4,490
3.	Steve Young 3,648
4.	Jeff Garcia2,360
5.	Y.A. Tittle 2,194
6.	Alex Smith 2,177
7.	Steve DeBerg
8.	Steve Spurrier 840
9.	Frankie Albert 601
10.	Tim Rattay 586
	MOST COMPLETIONS, Career
4	Player Comp Joe Montana 2,929
1.	
2.	John Brodie
ა. 4.	Steve Young 2,400
4. 5.	Jeff Garcia 1,449 Alex Smith 1,290
5. 6.	Y.A. Tittle
7.	Steve DeBerg
8.	
o. 9.	Steve Spurrier
9. 10.	Shaun Hill
10.	
	MOST TD PASSES, Career
	<u>Player</u> <u>TD</u>
1.	Joe Montana244
2.	John Brodie 230
3.	Steve Young 221
4.	Jeff Garcia113
5.	Y.A. Tittle 108
6.	Alex Smith 81
7.	Steve DeBerg37
8.	Steve Spurrier33
9.	Frankie Albert
10.	Tim Rattay24
	MOST INTs, Career
	Player INT
1.	John Brodie
2.	Y.A. Tittle
3.	Joe Montana 123
4.	Steve Young 86
5.	Alex Smith 63
6.	Steve DeBerg60
7.	Jeff Garcia56
8.	Steve Spurrier48
9.	Frankie Albert 43
10.	Jim Plunkett 30
	BEST COMPLETION PCT., Career
1.	Player Comp %
2.	Player Comp. % Steve Young 65.8
	Steve Young 65.8
	Steve Young 65.8 Joe Montana 63.7
3.	Steve Young 65.8 Joe Montana 63.7 Shaun Hill 61.7
3. 4.	Steve Young 65.8 Joe Montana 63.7 Shaun Hill 61.7 Jeff Garcia 61.4
3. 4. 5.	Steve Young 65.8 Joe Montana 63.7 Shaun Hill 61.7 Jeff Garcia 61.4 Tim Rattay 60.8
3. 4. 5. 6.	Steve Young 65.8 Joe Montana 63.7 Shaun Hill 61.7 Jeff Garcia 61.4 Tim Rattay 60.8 Alex Smith 59.3
3. 4. 5.	Steve Young 65.8 Joe Montana 63.7 Shaun Hill 61.7 Jeff Garcia 61.4 Tim Rattay 60.8 Alex Smith 59.3 John Brodie 56.1
3. 4. 5. 6. 7.	Steve Young 65.8 Joe Montana 63.7 Shaun Hill 61.7 Jeff Garcia 61.4 Tim Rattay 60.8 Alex Smith 59.3 John Brodie 56.1 Y.A. Tittle 55.9
3. 4. 5. 6. 7. 8.	Steve Young 65.8 Joe Montana 63.7 Shaun Hill 61.7 Jeff Garcia 61.4 Tim Rattay 60.8 Alex Smith 59.3 John Brodie 56.1

ALL-TIME REGULAR SEASON PASSING

TOP SINGLE-GAME PASSING

	MOST PASSING YARDS				
	<u>Player</u>	<u>Game</u>	Yards		
1.	Joe Montana	at Atl. (10/14/90)	476		
2.	Steve Young	at LA Rams (11/28/93)	462		
3.	Joe Montana	at LA Rams (12/11/89)	458		
4.	Steve Young	vs. Buf. (9/13/92)	449		
5.	Joe Montana	at Was. (11/17/86)	441		

MOST ATTEMPTS				
Player Game				
Joe Montana	at Was. (11/17/86)	60		
Joe Montana	at Atl. (10/6/85)	57		
Tim Rattay	vs. Arz. (10/10/04)	57		
Jeff Garcia	at Dal. (12/8/02)	55		
Jeff Garcia	at Car. (11/18/01)	54		
Steve DeBerg	at Atl. (12/16/79)	54		
John Brodie	at Chi. (11/13/66)	54		
	Player Joe Montana Joe Montana Tim Rattay Jeff Garcia Jeff Garcia Steve DeBerg	Joe Montana at Was. (11/17/86) Joe Montana at Atl. (10/6/85) Tim Rattay vs. Arz. (10/10/04) Jeff Garcia at Dal. (12/8/02) Jeff Garcia at Car. (11/18/01) Steve DeBerg at Atl. (12/16/79)		

	MOST COMPLETIONS				
	<u>Player</u>	<u>Game</u>	<u>Cmp</u>		
1.	Tim Rattay	vs. Arz. (10/10/04)	38		
2.	Joe Montana	at Atl. (10/6/85)	37		
3.	Jeff Garcia	vs. Chi. (12/17/00)	36		
	Jeff Garcia	at Dal. (12/8/02)	36		
5.	Jeff Garcia	at Car. (11/18/01)	34		
	Joe Montana	at Pit. (9/13/87)	34		

	MOST TOUCHDOWN PASSES				
	<u>Player</u>	<u>Game</u>	<u>TD</u>		
1.	Joe Montana	at Atl. (10/14/90)	6		
2.	Joe Montana	at Phi. (9/24/89)	5		
	Joe Montana	at Atl. (10/6/85)	5		
	Steve Spurrier	at Chi. (11/19/72)	5		
	John Brodie	at Min. (11/28/65)	5		

	MOST INTERCEPTIONS			
	Player Game			
1.	John Brodie	at Det. (11/4/73)	6	
2.	Steve DeBerg	at Dal. (10/12/80)	5	
	Scott Bull	vs. Pit. (11/27/78)	5	
	Tom Owen	at Cle. (12/1/74)	5	
	John Brodie	vs. Bal. (11/29/64)	5	
	Y.A. Tittle	vs. Bal. (12/5/59)	5	
	Y.A. Tittle	at Bal. (11/30/58)	5	
	Frankie Albert	vs. Pit. (12/7/52)	5	

HIG	HIGHEST COMPLETION PERCENTAGE (20+ atts)				
	<u>Player</u>	<u>Game</u>	Pct.		
1.	Steve Young	vs. Det. (10/20/91), 18-20	90.0		
2.	Steve Young	vs. NO (9/14/97), 18-21	85.7		
3.	John Brodie	vs. Atl. (9/29/68), 17-20	85.0		
4.	Joe Montana	vs. Atl. (9/25/83), 27-32	84.4		

Α	AVERAGE YARDS PER ATTEMPT (20+ atts)				
	<u>Player</u>	<u>Game</u>	Y/A		
1.	Steve Young	vs. Det. (12/19/93)	15.39		
2.	Steve Young	vs. LA Rams (11/28/93)	14.44		
3.	Steve Young	vs. Atl. (10/18/92)	14.25		
4.	Steve Young	vs. Atl. (9/21/97)	14.00		

MOST ATTEMPTS, Season			
		<u>Att</u>	
1.	Steve DeBerg (1979)5		
2.	Jeff Garcia (2000)5		
3.	Jeff Garcia (2002)5		
4.	Joe Montana (1990)5	20	
5.	Steve Young (1998)5	17	
N	MOST COMPLETIONS, Seaso	<u>n</u>	
	<u>Player</u> <u>Cr</u>		
1.	Jeff Garcia (2000)3		
2.	Steve DeBerg (1979)3	47	
3.	Joe Montana (1983)3		
4.	Jeff Garcia (2002)3		
5.	Steve Young (1994)3		
	MOST TD PASSES, Season		
_	- -	<u>TD</u>	
1.	Steve Young (1998)		
2.	Steve Young (1994)		
3.	Jeff Garcia (2001)	32	
4.	Jeff Garcia (2000) Joe Montana (1987)		
		31	
	MOST INTs, Season	NT	
4		<u>NT</u>	
1. 2.	Y.A. Tittle (1955)		
3.	John Brodie (1971) Frankie Albert (1950)	24 22	
3. 4.	Steve DeBerg (1978)		
4.	John Brodie (1966)	22	
	BEST COMP. PCT., Season Player	ct	
1.	Steve Young (1994)70		
2.	Joe Montana (1989)70		
3.	Steve Young (1993)68		
4.	Steve Young (1996)67		
5.	Steve Young (1997)67		
	BEST QB RATING, Season		
		lat	
1.	Steve Young (1994)112	2.8	
2.	Joe Montana (1989)112		
3.	Steve Young (1992)107	'.O	
4.	3 ()		
5.	Joe Montana (1984)102	2.9	
	FEWEST INTs, Season		
		<u>NT</u>	
1.	Alex Smith (2011)		
2.	Steve Young (1997)		
	Steve Young (1996)		
4.	Steve Young (1992)		
5.	Shaun Hill (2008)		
	Steve Young (1991) Joe Montana (1989)		
	· ,		
ΔV	IG YNS PER ATTEMPT Seaso	nn	

49ERS QB WIN	IS/LO	SSES	AS ST	ARTER
<u>Player</u>	Win	Loss	<u>Ties</u>	<u>Pct</u>
Joe Montana	100	39		0.719
Steve Young	91	33		0.734
John Brodie	74	77	8	0.490
Y.A. Tittle	45	31	2	0.592
Alex Smith	38	36	1	0.514
Jeff Garcia	35	36		0.493
Steve Spurrier	13	12	1	0.520
Frankie Albert	13	16	1	0.448
Colin Kaepernick	11	6		0.647
Jim Plunkett	11	15		0.423
Shaun Hill	10	6		0.625
Steve DeBerg	7	28		0.200
Elvis Grbac	6	3		0.667
Steve Bono	5	1		0.833
George Mira	4	2		0.667
Tom Owen	4	4		0.500
Tim Rattay	4	12		0.250
Jeff Kemp	3	2	1	0.600
Troy Smith	3	3		0.500
Scott Bull	3	4		0.429
Joe Reed	3	4		0.429
Matt Cavanaugh	2	0		1.000
Norm Snead	2	5		0.286
J.T. O'Sullivan	2	6		0.250
Lamar McHan	2	7		0.222
Ken Dorsey	2	8		0.200
Bob Gagliano	1	0		1.000
Jimmy Cason	1	0		1.000
Jim Druckenmiller	1	0		1.000
Ty Detmer	1	0		1.000
Mike Moroski	1	1		0.500
Jimmy Powers	1	1		0.500
Earl Morrall	1	3		0.250
Trent Dilfer	1	5		0.167
Chris Weinke	0	1		0.000
Bobby Waters	0	2		0.000
Dennis Morrison	0	2		0.000
Cody Pickett	0	2		0.000
Steve Stenstrom	0	3		0.000
	501	417	1.4	N 544

	300-YARD GAMES, Career	
	<u>Player</u>	<u>Games</u>
1.	Joe Montana	35
2.	Steve Young	28
3.	Jeff Garcia	14
4.	Steve DeBerg	5
	Y.A. Tittle	5

	300-YARD GAMES, Season	
	<u>Player</u>	<u>Games</u>
1.	Steve Young (1998)	7
2.	Jeff Garcia (2000)	6
3.	Steve Young (1994)	5
	Joe Montana (1982, '85, '87, '90).	5

San Francisco 49ers Farewell Candlestick

 1. John Brodie (1961)
 9.14

 2. Joe Montana (1989)
 9.12

 3. Steve Young (1991)
 9.02

 4. Steve Young (1993)
 8.71

 5. Steve Young (1992)
 8.62

STARTING QB YEARLY RECORDS

<u>Year</u>	<u>Player</u>	Record as a Starter
1950	Frankie Albert	3–9
1951	Frankie Albert	6–4–1
1952	Y.A. Tittle Frankie Albert	1-0 4-3
1932		• =
1953	Y.A. Tittle Y.A. Tittle	3–2 8–2
เลออ	Jim Powers	0-2 1-1
1954	Y.A. Tittle	6–4–1
1954	Jim Cason	1–0
1955	Y.A. Tittle	4–8
1956	Y.A. Tittle	4–3–1
	Earl Morrall	1–3
1957	Y.A. Tittle	7–4
	John Brodie	1–0
1958	Y.A. Tittle	3–3
	John Brodie	3–3
1959	Y.A. Tittle	6–4
	John Brodie	1–1
1960	John Brodie	4–4
	Y.A. Tittle	3–1
1961	John Brodie	7–6–1
1962	John Brodie	6-8
1963	Lamar McHan	2–7
	John Brodie	0-3
1964	Bob Waters John Brodie	<u>0-2</u> 3-9
1904	George Mira	1–1
1965	John Brodie	7–5–1
1000	George Mira	0-1
1966	John Brodie	5–6–2
	George Mira	1-0
1967	John Brodie	5–5
	George Mira	2-0
	Steve Spurrier	0–2
1968	John Brodie	7–6–1
1969	John Brodie	2–6–2
4070	Steve Spurrier	2–2
1970	John Brodie	10-3-1
1971	John Brodie John Brodie	9–5 2–3
1972	Steve Spurrier	2–3 6–2–1
1973	John Brodie	2–4
1370	Steve Spurrier	2–3
	Joe Reed	1–2
1974	Tom Owen	4–3
	Joe Reed	2–2
	Dennis Morrison	0–2
	Norm Snead	0-1
1975	Norm Snead	2–5
	Steve Spurrier	3–3
	Tom Owen	0-1
1976	Jim Plunkett	6–6
1077	Scott Bull Jim Plunkett	2–0 5 0
<u>1977</u> 1978	Steve DeBerg	5–9 1–10
1970	Scott Bull	1-10
1979	Steve DeBerg	2–13
	Joe Montana	0-1
1980	Steve DeBerg	4–5
	Joe Montana	2–5

Voor	Dlaver	Decord on a Starter
<u>Year</u> 1981	<u>Player</u> Joe Montana	Record as a Starter 13–3
1982	Joe Montana	3-6
1983 1984	Joe Montana Joe Montana	<u>10–6</u> 14–1
1984		
1005	Matt Cavanaugh	1-0
1985	Joe Montana	9–6
1986	Matt Cavanaugh	1-0 6-2
1980	Joe Montana	6–2 3–2–1
	Jeff Kemp	
4007	Mike Moroski	1-1
1987	Joe Montana	10–1
	Steve Young	2–1
4000	Bob Gagliano	1-0
1988	Joe Montana	8–5
	Steve Young	2–1
1989	Joe Montana	11–2
	Steve Young	3–0
1990	Joe Montana	14–1
	Steve Young	0–1
1991	Steve Young	5–5
	Steve Bono	5–1
1992	Steve Young	14–2
1993	Steve Young	10–6
1994	Steve Young	13–3
1995	Steve Young	8–3
	Elvis Grbac	3–2
1996	Steve Young	9–3
	Elvis Grbac	3–1
1997	Steve Young	12–3
	Jim Druckenmiller	1–0
1998	Steve Young	11–4
	Ty Detmer	1–0
1999	Jeff Garcia	2–8
	Steve Young	2–1
	Steve Stenstrom	0-3
2000	Jeff Garcia	6–10
2001	Jeff Garcia	12–4
2002	Jeff Garcia	10–6
2003	Jeff Garcia	5–8
	Tim Rattay	2–1
2004	Tim Rattay	1–8
	Ken Dorsey	1–6
2005	Alex Smith	2–5
	Tim Rattay	1–3
	Ken Dorsey	1–2
	Cody Pickett	0-2
2006	Alex Smith	7–9
2007	Alex Smith	2–5
	Trent Dilfer	1–5
	Shaun Hill	2–0
	Chris Weinke	0–1
2008	Shaun Hill	5–3
0000	J.T. O'Sullivan	2–6
2009	Alex Smith	5–5
0010	Shaun HIII	3–3
2010	Alex Smith	3–7
0011	Troy Smith	3–3
2011	Alex Smith	13–3
2012	Alex Smith	6-2-1
2012	Colin Kaepernick	<u>5–2</u>
2013	Colin Kaepernick	6–4

ALL-TIME REGULAR SEASON RUSHING

	ALL-TIME LEADING RUSHERS (BY YARDS)							
	<u>Player</u>	<u>Years</u>	<u>Gms</u>	<u>Att</u>	<u>Yards</u>	Avg	<u>Lg</u>	<u>TD</u>
1.	Frank Gore	2005-* (9)	126	2,086	9,587	4.6	80t	58
2.	Joe Perry	1950-1960, '63 (12)	131	1,475	7,344 +	4.9	78t	50
3.	Roger Craig	1983-1990 *8)	121	1,686	7,064	4.2	71	50
4.	Ken Willard	1965-1973 (9)	125	1,582	5,930	3.7	69t	45
5.	Garrison Hearst	1997-2003 (7)	73	1,189	5,535	4.7	96t	26
6.	J.D. Smith	1956-1964 (9)	97	1,007	4,370	4.3	80t	37
7.	Hugh McElhenny	1952-1960 (9)	97	877	4,288	4.9	89t	35
8.	Kevan Barlow	2001-2005 (5)	72	891	3,614	4.1	78t	24
9.	Steve Young (QB)	1987-1999 (13)	150	608	3,581	5.9	49t	37
10.	Wendell Tyler	1983-1986 (4)	48	624	3,112	4.9	40	16
11.	Delvin Williams	1974-1977 (4)	54	669	2,966	4.4	80t	20
12.	Wilbur Jackson	1974-1979 (6)	72	745	2,955	4.0	80	10
13.	Ricky Watters	1992-1994 (3)	43	653	2,840	4.3	43	25
14.	Charlie Garner	1999-2000 (2)	32	499	2,371	4.8	53	11
15.	Tom Rathman	1986-1993 (8)	115	516	1,902	3.7	35	26
16.	Vic Washington	1971-1973 (3)	40	483	1,813	3.8	42	14
17.	Paul Hofer	1976-1981 (6)	77	416	1,746	4.2	47	16
18.	Larry Schreiber	1971-1975 (5)	60	502	1,734	3.5	23	10
19.	Joe Montana (QB)	1979-1992 (14)	167	414	1,595	3.9	21	20
20.	Jeff Garcia (QB)	1999-2003 (5)	74	318	1,571	4.9	33	21
	door not include	AAEC Statistics						

		Statistics

	MOST RUSHING YARDS IN SINGLE SEASON						
	<u>Player</u>	<u>Year</u>	<u>Att</u>	<u>Yards</u>	Avg	<u>Lg</u>	TD
1.	Frank Gore	2006	312	1,695	5.4	72	8
2.	Garrison Hearst	1998	310	1,570	5.1	96t	7
3.	Roger Craig	1988	310	1,502	4.8	46t	9
4.	Wendell Tyler	1984	246	1,262	5.1	40	7
5.	Charlie Garner	1999	241	1,229	5.1	53	4
6.	Frank Gore	2012	258	1,214	4.7	37	8
7.	Frank Gore	2011	282	1,211	4.3	55	8
8.	Garrison Hearst	2001	252	1,206	4.8	(43t)	4
9.	Delvin Williams	1976	248	1,203	4.9	80t	7
10.	Charlie Garner	2000	258	1,142	4.4	42	7
11.	Frank Gore	2009	229	1,120	4.9	80t	10
12.	Frank Gore	2007	260	1,102	4.2	43t	5
13.	Roger Craig	1989	271	1,054	3.9	27	6
14.	Roger Craig	1985	214	1,050	4.9	62t	9
15.	Joe Perry	1954	(173)	(1,049)	6.1	58	8
16.	Frank Gore	2008	240	1,036	4.3	41t	6
	J.D. Smith	1959	207	1,036	5.0	73t	10

(Led NFL)

Led Conference

	MOST ATTEMPTS, Career
	Player Att
1.	Frank Gore2,086
2.	Roger Craig
3.	Ken Willard
4.	Joe Perry
5.	Garrison Hearst
6.	J.D. Smith
7.	Kevan Barlow891
8.	Hugh McElhenny877
9.	Wilbur Jackson745
10.	Delvin Williams669
	MOST TOUCHDOWNS, Career
	<u>Player</u> <u>TD</u>
1.	Frank Gore58
2.	Roger Craig50
	Joe Perry50
4.	Ken Willard45
5.	Steve Young (QB)37
	J.D. Smith37
7.	Hugh McElhenny35
8.	Garrison Hearst26
9.	Tom Rathman26
10.	Ricky Watters25
	HIGHEST RUSHING AVG., Career
	Player Avg., Career
1.	Steve Young (QB)
2.	
3.	Wendell Tyler4.99
ა. 4.	Joe Perry4.98
4. 5.	Jeff Garcia (QB)4.94 Hugh McElhenny4.89
5. 6.	
o. 7.	Charlie Garner4.75 Garrison Hearst4.66
7. 8 .	Frank Gore4.00
9.	Delvin Williams4.43
9. 10.	Ricky Watters4.35
10.	(min. 300 attempts)
	, ,
	100-YARD GAMES, Career
	<u>Player</u> <u>Games</u>
1.	Frank Gore34
2.	Joe Perry20
3.	Garrison Hearst16
4.	Roger Craig14
5.	J.D. Smith12
	Hugh McElhenny12
	1,000-YD SEASONS, Career
	<u>Player</u> <u>Seasons</u>
1.	Frank Gore6
2.	Garrison Hearst3
	Roger Craig3
4.	Charlie Garner2
	Joe Perry2
<u>C</u>	CONSECUTIVE 1,000-YD SEASONS,
	<u>Career</u>
	Player Seasons
1.	Frank Gore (2006–09)4
2.	Charlie Garner (1999–2000)2
	Garrison Hearst (1997–98)
	Roger Craig (1988–89)2

ALL-TIME REGULAR SEASON RUSHING

TOP SINGLE-GAME RUSHING

	MOST RUSHING YARDS				
	<u>Player</u>	<u>Game</u>	<u>Yards</u>		
1.	Frank Gore	vs. Sea. (11/19/06)	212		
2.	Frank Gore	vs. Sea. (9/20/09)	207		
3.	Charlie Garner	at Dal. (9/24/00)	201		
4.	Garrison Hearst	vs. Det. (12/14/98)	198		
5.	Delvin Williams	at StL (10/31/76)	194		

	MOST RUSHING ATTEMPTS				
	<u>Player</u>	<u>Game</u>	<u>Att</u>		
1.	Charlie Garner	at Dal. (9/24/00)	36		
2.	Maurice Hicks	at Arz. (12/12/04)	34		
	Delvin Williams	at StL (10/31/76)	34		
4.	Frank Gore	vs. Cle. (10/30/11)	31		
	Frank Gore	at Den. (12/31/06)	31		
	Garrison Hearst	vs. Sea. (12/1/02)	31		
	J.D. Smith	at Bal. (10/7/62)	31		
	J.D. Smith	at Chi. (10/14/62)	31		

MOST RUSHING TOUCHDOWNS Player Game TD 1. Billy Kilmer (QB) at Min. (10/15/61) 4

,	HIGHEST RUSHING AVERAGE (10+ Attempts)				
	<u>Player</u>	<u>Game</u>	Avg		
1.	Joe Perry	vs. Det. (11/2/58)	13.4		
2.	Frank Gore	vs. Sea. (9/20/09)	12.9		
3.	Wilbur Jackson	vs. NO (11/27/77)	11.9		
4.	Hugh McElhenny	at Chi. (10/17/54)	11.4		
5.	Maurice Hicks	at StL (12/24/05)	10.9		

	MOST CONSECUTIVE 100-YARD RUSHING GAMES						
	<u>Player</u>	Game(s)	<u>Games</u>				
1.	Frank Gore	at Phi. (10/2/11) to at Was. (11/6/11)	5				
2.	Garrison Hearst	vs. NYG (11/30/98) to at NE (12/20/98)	4				
3.	Frank Gore	vs. 0ak. (10/17/10) to vs. Den. (10/31/10) 3				
	Frank Gore	at Det. (11/12/06) to at StL (11/26/06)	3				
	J.D. Smith	at Bal. (10/7/62) to at GB (10/21/62)	3				
	Billy Kilmer (QB)	at Det. (10/1/61) to at Min. (10/15/61)	3				

	MOST RUSHING ATTEMPTS,	<u>Season</u>
	<u>Player</u>	<u>Att</u>
1.	Frank Gore (2006)	312
2.	Roger Craig (1988)	310
	Garrison Hearst (1998)	310
4.	Frank Gore (2011)	282
5.	Roger Craig (1989)	271
	MOST RUSHING TOUCHDOWN	S, Season
	<u>Player</u>	<u>TD</u>
1.	Frank Gore (2009)	10
	Derek Loville (1995)	
	Ricky Watters (1993)	
	Billy Kilmer, QB (1961)	
	J.D. Smith (1959)	10
	Joe Perry (1953)	10
	HIGHEST RUSHING AVG.,	Season
	Player	Avg
1.	Hugh McElhenny (1952)	6.98
2.	Joe Perry (1958)	
3.	Joe Perry (1954)	
4.	Frank Gore (2006)	
5.	Delvin Williams (1975)	
	MOST 100-YARD RUSHING GAN	MFS Season
	Player	Games
1.	Frank Gore (2006)	9
2.	Garrison Hearst (1998)	6
	Roger Craig (1988)	
4.	Frank Gore (2011)	
	Frank Gore (2009)	5
	J.D. Smith (1959)	5

MOST CONSECUTIVE GAMES WITH A RUSHING TD					
Game(s)	<u>Games</u>				
at GB (11/22/53) to at GB (10/10/54)	7				
vs. Was. (9/26/54) to vs. Det. (10/24/54)	5				
	Game(s) at GB (11/22/53) to at GB (10/10/54)				

ALL-TIME REGULAR SEASON RECEIVING

	ALL-TIME LEADING RECEIVERS (BY RECEPTIONS)								
	Player	<u>Years</u>		Gms	Rec	Yards	Avg	Lg	TD
1.	Jerry Rice	1985-2000	(16)	238	1,281	19,247	15.0	96t	187
2.	Terrell Owens	1996-2003		121	592	8,572	14.5	79t	81
3.	Roger Craig (RB)	1983-1990	(8)	121	508	4,442	8.7	73	16
4.	Dwight Clark	1979-1987	(9)	134	506	6,750	13.3	80t	48
5.	Brent Jones (TE)	1987-1997	(11)	143	417	5,195	12.5	69t	33
6.	Billy Wilson	1951-1960	(10)	100	407	5,902	14.5	77t	49
7.	Vernon Davis (TE)	2006-* (8)		113	379	4,904	12.9	73t	48
8.	Gene Washington	1969-1977	(9)	124	371	6,664	17.9	79t	59
9.	John Taylor	1987-1995	(9)	121	347	5,598	16.3	97t	43
10.	J.J. Stokes	1995-2002	(8)	111	327	4,139	12.7	53	30
11.	Frank Gore (RB)	2005-* (9)		126	327	2,756	8.4	48	10
12.	Freddie Solomon	1978-1985	(8)	114	310	4,873	15.7	93t	43
13.	Tom Rathman	1986-1993	(8)	115	294	2,490	8.5	36	8
14.	Bernie Casey	1961-1966	(6)	79	277	4,008	14.5	68t	27
15.	Ken Willard (RB)	1965-1973	(9)	125	273	2,156	7.9	62	16
16.	Michael Crabtree	2009-* (5)		58	260	3,345	12.9	60t	21
17.	Gordie Soltau	1950-1958	(9)	107	249	3,487	14.0	54t	25
18.	Earl Cooper	1980-1985	(6)	88	213	1,908	9.0	73t	12
19.	Dave Parks	1964-1967	(4)	50	208	3,334	16.0	83t	27
20.	Monty Stickles	1960-1967	(8)	102	207	2,993	14.5	54	14
		MOST RE	CEPTIO	NS IN	SINGLE S	EASON			
	<u>Player</u>	<u>Year</u>	<u>Rec</u>		<u>Yards</u>	<u>Avg</u>	<u>L</u>	<u>g</u>	<u>TD</u>
1.	Jerry Rice	1995	122	(1,848	15.1	81	lt	15
2.	Jerry Rice	1994	112	•	1,499	13.4	69	9t	13
3.	Jerry Rice	1996	$\bigcirc 108$)	1,254	11.6	3	9	8
4.	Terrell Owens	2002	100		1,300	13.0	76	St .	\bigcirc 13
	Jerry Rice	1990	100		1,502	15.0	64		\bigcirc 13 \bigcirc
6.	Jerry Rice	1993	98	•	1,503	15.3	80)t	$\bigcirc 15)$
7.	Terrell Owens	2000	97		1,451	15.0	69	9t	13
8.	Terrell Owens	2001	93		1,412	15.2	60)t	$\bigcirc 16$
9.	Roger Craig	1985	$\bigcirc 92$)	1,016	11.0		3	6
10.	Derek Loville (RB)	1995	87	-	662	7.6		1	3
11.	Jerry Rice	1986	86]	1,570	18.3	66	6t	$\boxed{15}$
12.		2012	85	_	1,105	13.0	49		9
	Dwight Clark	1981	85		1,105	13.0	78		4
14.	,	1992	84	_	1,201	14.3	80		10
15.	Earl Cooper	1980	83]	567	6.8	66		4
16.		2004	82		825	10.1		5	2
	Jerry Rice	1998	82		1,157	14.1	75		9
	Jerry Rice	1989	82	•	1,483	18.1	68		$\bigcirc 17 \bigcirc$
	Dwight Clark	1980	82		991	12.1	71	lt	8

	MOST RECEIVING TARDS, C	<u>areer</u>
	<u>Player</u>	<u>Yds</u>
1.	Jerry Rice	19,247
2.	Terrell Owens	
3.	Dwight Clark	
4.	Gene Washington	6,664
5.	Billy Wilson	
6.	John Taylor	
7.	Brent Jones	
8.	Freddie Solomon	
9.	Vernon Davis (TE)	
10.	Roger Craig	
	MOST TOUCHDOWNS, Ca	<u>reer</u>
	<u>Player</u>	<u>TD</u>
1.	Jerry Rice	176
2.	Terrell Owens	
3.	Gene Washington	59
4.	Billy Wilson	
5.	Vernon Davis (TE)	48
	Dwight Clark	48
7.	Freddie Solomon	43
	John Taylor	43
9.	Brent Jones (TE)	33
10.	J.J. Stokes	30
	DECT DECEMBER AND OF	
	BEST RECEIVING AVG., Ca	
	<u>Player</u>	<u>Avg</u>
1.	Gene Washington	
2.	John Taylor	
3.	Dave Parks	
4.	Freddie Solomon	
5.	Jerry Rice	15.0
	(min. 200 attempts)	
	100-YARD GAMES, Care	oor
	Player	Games
1.	Jerry Rice	<u>uailles</u>
2.	Terrell Owens	
3. 4.	Gene Washington	
4. 5.	Dwight Clark	
Э.	John Taylor	12
	1,000-YD SEASONS, Car	reer
	Player	<u>Seasons</u>
1.	Jerry Rice	

3. John Taylor2

Led NFL

Led Conference

ALL-TIME REGULAR SEASON RECEIVING

TOP SINGLE-GAME RECEIVING

	MOST RECEVING YARDS				
	<u>Player</u>	<u>Game</u>	<u>Yards</u>		
1.	Jerry Rice	vs. Min. (12/18/95)	289		
2.	John Taylor	at LA Rams (12/11/89)	286		
3.	Terrell Owens	vs. Chi. (12/17/00)	283		
4.	Jerry Rice	vs. LA Rams (12/9/85)	241		
5.	Dave Parks	at Bal. (10/3/65)	231		
6.	Jerry Rice	at Atl. (10/14/90)	225		
	Bernie Casey	at Chi. (11/13/66)	225		
8.	Anquan Boldin	vs. GB (9/8/13)	208		
9.	Jerry Rice	at Was. (11/17/86)	204		
10.	Gordie Soltau	at NYG (11/9/52)	196		

	MOST RECEPTIONS					
	<u>Player</u>	<u>Game</u>	Rec			
1.	Terrell Owens	vs. Chi. (12/17/00)	20			
2.	Jerry Rice	vs. LA Rams (11/20/94)	16			
3.	Jerry Rice	vs. Min. (12/18/95)	14			
4.	Anquan Boldin	vs. GB (9/8/13)	13			
	Eric Johnson	vs. Arz. (10/10/04)	13			
	Terrell Owens	vs. Phi. (11/25/02)	13			
	Jerry Rice	at Atl. (10/14/90)	13			

	MOST RECEIVING TOUCHDOWNS						
	<u>Player</u> <u>Game</u>						
1.	Jerry Rice	at Atl. (10/14/90)	5				
2.	Jerry Rice	at TB (11/14/93)	4				
3.	(17 Times) Last: Vernon Davis	at Hou. (10/25/09)	3				

	RECEIVING AVERAGE (5+ Attempts)					
	Player Game					
1.	John Taylor	at Atl. (12/3/89), 5-162	32.4			
2.	Jerry Rice	at Dal. (11/12/95), 5-161	32.2			
3.	Gene Washington	vs. NE (10/31/71), 5-160	32.0			
4.	Jerry Rice	at GB (11/4/90), 6-187	31.2			
5.	Billy Wilson	at Bal. (12/2/56), 5-148	29.6			

MOST CONSECUTIVE GAMES WITH A RECEPTION					
<u>Player</u>	Game(s)	<u>Games</u>			
1. Jerry Rice	e (12/9/85) to (12/23/00)	225*			
2. Terrell Ov	vens (10/20/96) to (12/21/03)	115			
3. Dwight Cl	lark (9/14/80 to (9/13/87)	105			
* NFI Red	cord (streak extended to 274 in '04 a	s member of Raiders)			

	MOST DESCRIVING TOUGUDOWNS Cook	
	MOST RECEIVING TOUCHDOWNS, Seas	<u>on</u> TD
1.	Player Jerry Rice (1987)	
2.	Jerry Rice (1989)	
3.	Terrell Owens (2001)	
4.	Jerry Rice (1995)	
	Jerry Rice (1993)	
	Jerry Rice (1986)	
7.	Terrell Owens (1998)	
	Jerry Rice (1991)	14
9.	(5 Times) Last: Vernon Davis (2009)	13
	MOST RECEIVING YARDS, Season	
	Player	Yards
1.	Jerry Rice (1995)	
2.	Jerry Rice (1986)	1 570
3.	Jerry Rice (1993)	
4.	Jerry Rice (1990)	
5.	Jerry Rice (1994)	
6.	Jerry Rice (1989)	1,483
7.	Terrell Owens (2000)	1,451
8.	Terrell Owens (2001)	
9.	Dave Parks (1965)	
10.	Jerry Rice (1989)	1,306
<u>CO</u>	NSECUTIVE GAMES WITH A TOUCHDOWN R	
_	<u>Player</u>	<u>Games</u>
1.	Jerry Rice (12/19/86 to 12/27/87)	13
2.	Terrell Owens (11/8/98 to 12/27/98) Jerry Rice (12/8/89 to 11/27/89)	ŏ
	Dave Parks (11/7/65 to 9/11/66)	O
	Dave Faiks (11/7/03 to 9/11/00)	0
	BEST RECEIVING AVERAGE, Season	
	Player	Avg
1.	Freddie Solomon (1983)	
2.	Gene Washington (1974)	
3.	Gene Washington (1970)	
4.	Jerry Rice (1988)	20.4
5.	Gene Washington (1972)	20.0
	(min. 25 receptions)	
	MOST 100-YARD RECEIVING GAMES, S	2000
1.	Player Jerry Rice (1995)	<u>Games</u>
2.	Jerry Rice (1995)	
3.	Jerry Rice (1990)	
4.	Terrell Owens (2001)	6
	Dwight Clark (1982)	6
	3 ()	
	CONSECUTIVE 100-YARD RECEIVING GA	<u>MES</u>
	<u>Player</u>	<u>Games</u>
1.	Jerry Rice (10/29/95 to 11/20/95)	
2.	Jerry Rice (12/10/95 to 12/24/95)	
	Jerry Rice (9/10/89 to 9/24/89)	3
	Jerry Rice (9/11/88 to 9/25/88)	
	Jerry Rice (11/15/87 to 11/29/87)	
	Dwight Clark (12/11/82 to 12/26/82)	
	Dwight Clark (9/12/82 to 11/21/82)	^

ALL-TIME REGULAR SEASON SCRIMMAGE YARDS

	ALL-TIM	IE LEADERS IN T	OTAL	YARDS F	ROM SC	RIMMA	AGE	
	Player	<u>Years</u>	<u>Gms</u>	<u>Touches</u>	<u>Yards</u>	Avg	Yds/Gm	TD
1.	Jerry Rice (WR)	1985-2000 (16)	238	1,365	19,872	14.6	83.5	176
2.	Frank Gore (RB)	2005-* (9)	126	2,413	12,343	5.1	98.0	69
3.	Roger Craig (RB)	1983-1990 (8)	121	2,194	11,506	5.2	95.1	66
4.	Terrell Owens (WR)	1996-2003 (8)	121	613	8,734	14.2	72.2	83
5.	Joe Perry (RB)	1950-1960, '63 (12)) 131	1,660	8,624	5.2	65.8	57
6.	Ken Willard (RB)	1965-1973 (9)	125	1,855	8,086	4.4	64.7	61
7.	Garrison Hearst (RB)	1997-2003 (7)	73	1,363	7,139	5.2	97.8	33
8.	Hugh McElhenny (HB)	1952-1960 (9)	97	1,072	6,954	6.5	71.7	50
9.	Dwight Clark (WR)	1979-1987 (9)	134	512	6,800	13.3	50.7	48
10.	Gene Washington (WR)	1969-1977 (9)	124	376	6,663	17.7	53.7	59
11.	Billy Wilson (E)	1951-1960 (10)	100	407	5,902	14.5	59.0	49
12.	John Taylor (WR)	1987-1995 (9)	121	353	5,629	15.9	46.5	43
13.	J.D. Smith (HB)	1956–1964 (9)	97	1,128	5,479	4.9	56.5	42
14.	Freddie Solomon (WR)	1978-1985 (8)	114	357	5,202	14.6	45.6	43
15.	Brent Jones (TE)	1987-1997 (11)	143	417	5,195	12.5	36.3	33
16.	Kevan Barlow (RB)	2001–2005 (5)	72	1,028	4,757	4.6	66.1	27
17.	Vernon Davis (TE)	2006-* (8)	113	384	4,915	12.9	43.5	48
18.	Tom Rathman (RB)	1986-1993 (8)	115	810	4,392	5.4	38.2	34
19.	Ricky Watters (RB)	1992–1994 (3)	43	793	4,290	5.4	99.8	33
20.	Wilbur Jackson (RB)	1974–1979 (6)	72	893	4,188	4.7	58.2	13
	MOST TO	TAL YARDS FROM	1 SCR	RIMMAGE	IN SING	LE SEA	SON	
	Player	Year Touches		Yards	Av	q Y	/ds/Gm	TD
1.	Frank Gore	2006 373		2,180	5.	_	136.3	9
2.	Garrison Hearst	1998 349		2,105	6.	.0	131.6	9
2	Dogor Croig	1005 206		2 066	6	0	120.1	15

	MOST TOTAL YARDS FROM SCRIMMAGE IN SINGLE SEASON									
	<u>Player</u>	<u>Year</u>	Touches	<u>Yards</u>	Avg	Yds/Gm	<u>TD</u>			
1.	Frank Gore	2006	373	2,180	5.8	136.3	9			
2.	Garrison Hearst	1998	349	2,105	6.0	131.6	9			
3.	Roger Craig	1985	306	2,066	6.8	129.1	15			
4.	Roger Craig	1988	386	2,036	5.3	127.3	10			
5.	Jerry Rice	1995	127	1,884	14.8	117.8	16			
6.	Charlie Garner	2000	326	1,789	5.5	111.8	10			
7.	Charlie Garner	1999	297	1,764	5.9	110.3	6			
8.	Jerry Rice	1986	96	1,642	17.1	102.6	16			
9.	Ricky Watters	1994	305	1,596	5.2	99.8	11			
10.	Jerry Rice	1994	119	1,592	13.4	99.5	15			
11.	Jerry Rice	1993	101	1,572	15.6	98.3	$\bigcirc 16$			
12.	Garrison Hearst	2001	293	1,553	5.3	97.1	5			
13.	Frank Gore	2007	313	1,538	4.9	102.5	6			
14.	Roger Craig	1989	320	1,527	4.8	95.4	7			
15.	Frank Gore	2009	281	1,526	5.4	109.0	13			

Led NFL Led Conference

MOST TOUCHES, Career						
	Player	<u>.</u> Touches				
1.	Frank Gore	2 398				
2.	Roger Craig					
3.	Ken Willard					
4.	Joe Perry					
5.	Jerry Rice					
6.	Garrison Hearst					
7.	J.D. Smith					
8.	Hugh McElhenny					
9.	Kevan Barlow	1,028				
10.	Wilbur Jackson	893				
	BEST YARDS PER TOUCH, C	areer				
	Player	Ava				
1.	Jerry Rice	14.6				
2.	Hugh McElhenny					
3.	Tom Rathman					
4.	Ricky Watters					
5.	Roger Craig					
6.	Garrison Hearst					
7.	Joe Perry	5.2				
8.	Frank Gore					
9.	Delvin Williams	5.1				
10.	J.D. Smith	4.9				
	(min. 750 touches)					
	MOST TOUCHES, Seaso	<u>n</u>				
	<u>Player</u>	<u>Touches</u>				
1.	Roger Craig (1988)					
2.	Frank Gore (2006)					
3.	Garrison Hearst (1998)					
4.	Charlie Garner (2000)					
5.	Roger Craig (1989)	320				
	BEST YARDS PER TOUCH, Se	<u>eason</u>				
	<u>Player</u>	<u>Avg</u>				
1.	Paul Hofer (1980)					
2.	Roger Craig (1985)	6.75				
3.	Delvin Williams (1975)	6.63				
4.	John David Crow (1965)					
5.	Joe Perry (1958)	6.29				
	(min. 150 touches)					

TOP SINGLE-GAME SCRIMMAGE YARD TOTALS

MOST YARDS IN SINGLE GAME				MOST TOUCHES IN SINGLE GAME					
	<u>Player</u>	<u>Game</u>	Yards		Player	<u>Game</u>	Touches		
1.	Jerry Rice	vs. Min. (12/18/95)	299	1.	Maurice Hicks	at Arz. (12/12/04)	39		
2.	Terrell Owens	vs. Chi. (12/17/00)	288		Charlie Garner	at Dal. (9/24/00)	39		
3.	John Taylor	at LA Rams (12/11/89)	286	3.	Delvin Williams	at StL (10/31/76)	35		
4.	Delvin Williams	vs. Was. (11/7/76)	279	4.	Derek Loville	vs. Buf. (12/3/95)	34		
5.	Jerry Rice	vs. LA Rams (12/9/85)	255	5.	Frank Gore	at Den. (12/31/06)	33		
6.	Frank Gore	vs. Sea. (9/20/09)	246		Frank Gore	at Sea. (12/14/06)	33		
7.	Frank Gore	vs. Sea. (11/19/06)	238		Kevan Barlow	at Phi. (12/21/03)	33		
8.	Charlie Garner	at Dal. (9/24/00)	235		Garrison Hearst	vs. Sea. (12/1/02)	33		
9.	Garrison Hearst	vs. NYJ (9/6/98)	225		J.D. Smith	at Bal. (10/7/62)	33		
	Jerry Rice	at Atl. (10/14/90)	225	10.	(4 Times) Last: Frank Gore	vs. Det. (12/27/09)	32		

ALL-TIME REGULAR SEASON INTERCEPTIONS

ALL-TIME INTERCEPTION LEADERS										
	<u>Player</u>	<u>Years</u>	<u>Gms</u>	<u>INT</u>	<u>Yards</u>	<u>Avg</u>	<u>Lg</u>	<u>TD</u>		
1.	Ronnie Lott	1981-1990 (1			643	12.6	83t	5		
2.	Jimmy Johnson	1961–1976 (1			615	13.1	63	2		
3.	Kermit Alexander	1963–1969 (7	,		499	13.9	66t	1		
4.	Merton Hanks	1991–1998 (8	,		380	12.3	67t	2		
5.	Dwight Hicks	1979–1985 (7			586	19.5	72	3		
6.	Lowell Wagner	1950–1953, '5			331	13.2	40	0		
7.	Tony Parrish	2002–2006 (5			504	22.9	60	1		
	Don Griffin	1986–1993 (8			49	2.2	23	0		
	Rex Berry	1951–1956 (6	,		404	18.4	44t	3		
10.	Dave Baker	1959–1961 (3	,		294	14.0	40	0		
11.	Tim McDonald	1993–1999 (7	,		325	16.3	73t	3		
	Dick Moegle	1955–1959 (5			232	11.6	40	1		
	Zack Bronson	1997–2003 (7			346	18.2	97t	2		
14.	Eric Wright	1981–1990 (1	,		256	14.2	60t	2		
	Bruce Taylor	1970–1977 (8	,		201	11.2	70	0		
	Carlton Williamson	1981–1987 (7	,		294	17.3	82	1		
17.	Tim McKyer	1986–1989 (4	,		62	3.9	21t	1		
18.	Walt Harris	2006–2008 (3	,		151	10.1	42	1		
	Abe Woodson	1958–1964 (7	,		159	10.6	61	0		
20.		2007–2012 (6	,		152	10.9	39t	1		
	Skip Vanderbundt	1969–1977 (9			165	11.8	37t	2		
	Frank Nunley	1967–1976 (1			136	9.7	24	0		
	Dave Wilcox	1964–1974 (1			149	10.6	35	1		
		MOST INTER			E SEASON					
	<u>Player</u>	<u>Year</u>	INT	<u>Yards</u>	<u>Avg</u>	<u>L</u>	_	TD		
1.	Ronnie Lott	1986	(10)	134	13.4	57	-	1		
	Dave Baker	1960	10	96	9.6		8	0		
3.	Tony Parrish	2003	9	202	22.4	-	9	0		
	Dwight Hicks	1981	9	239	26.6	_	2	1		
	Kermit Alexander	1968	9	155	17.2	66		1		
	Lowell Wagner	1951	9	115	12.8	4	_	0		
7.	Walt Harris	2006	8	84	10.5		2	1		
	Dick Moegle	1957	8	107	13.4		0	0		
	Jim Cason	1951	8	147	18.4	65		1		
10.	Tony Parrish	2002	7	204	29.1	6		0		
	Ahmed Plummer	2001	7	45	6.4	2	4	0		

165

93

64

11

164

117

142

MOST INT RETURN YARDS, Career						
Player Yards						
1. Ronnie Lott643						
2. Jimmy Johnson615						
3. Dwight Hicks586						
4. Tony Parrish504						
5. Kermit Alexander						
7. Merton Hanks						
8. Zack Bronson346						
9. Lowell Wagner331						
10. Tim McDonald325						
MOST INTS RETURNED FOR TD, Career						
<u>Player</u> <u>TD</u>						
1. Ronnie Lott5						
2. Deion Sanders3						
Tim McDonald3						
Dwight Hicks3						
Rex Berry3						
6. (10 players) Last: Patrick Willis2						
MOST INT RETURN YARDS, Season						
Player Yards						
1. Deion Sanders (1994)303						
3. Tony Parrish (2002)204						
4. Tony Parrish (2004)202						
5. Zack Bronson (2001)165						
MOST INTS RETURNED FOR TD, Season						
<u>Player</u> <u>TD</u>						
1. Deion Sanders (1994)3						
Ronnie Lott (1981)3						
3. Zack Bronson (2001)2						
Tim McDonald (1995)2						
Ken Norton (1995)2						
Tom Holmoe (1986)2						
Eric Wright (1983)2						
Dwight Hicks (1983)2						
Skip Vanderbundt (1972)2						
MOST INTS BY A NON-DB, Season						
Player INT						
1. Jim Fahnhorst, LB (1986)4						
Keena Turner, LB (1984)4						
Frank Nunley, LB (1974)4						

(Led NFL)

Zack Bronson

Merton Hanks

Dave Waymer

Tim McKyer

Eric Wright

Ronnie Lott

46 Players

Rex Berry

Led Conference

2001

1994

1990

1988

1983

1981

1953

67 Times

TOP SINGLE-GAME INTERCEPTION TOTALS

23.6

13.3

9.1

1.6

23.4

16.7

20.3

97t

38

24

7

60t

41t

29

	MOST INTERCEP	TIONS IN SINGLE GAME		М	OST INTERCEPTION RE	ETURN YARDS IN SINGL	E GAME
	<u>Player</u>	<u>Game</u>	INT		Player	Game	Yards
1.	Dave Baker	at LA Rams (12/4/60)	4	1.	Dwight Hicks	at Was. (10/4/81)	104
2.	Walt Harris	vs. 0ak. (10/8/06)	3	2.	Zack Bronson	at Chi. (10/28/01)	97
	Ronnie Heard	vs. Arz. (10/27/02)	3	3.	Merton Hanks	vs. NO (11/22/93)	94
	Rod Woodson	vs. NO (9/14/97)	3		Al Randolph	vs. Chi. (12/11/66)	94
	Eric Wright	at Min. (9/8/83)	3	5.	Deion Sanders	at Atl. (10/16/94)	93
	Tony Leonard	vs. Cin. (10/1/78)	3	6.	Deion Sanders	at SD (12/11/94)	90
	Dave Baker	at Dal. (11/20/60)	3		Kermit Alexander	at Pit. (11/24/68)	90
				8.	Tory Dixon	at GB (10/26/86)	88
	MOST INTS RETURNI	ED FOR TD IN SINGLE GAME		9.	Patrick Willis	at Sea. (9/14/08)	86
	<u>Player</u>	<u>Game</u>	<u>INT</u>		Eric Davis	vs. StL (11/26/95)	86
1.	Ken Norton	at StL (10/22/95)	2			,	

ALL-TIME REGULAR SEASON SACKS

	ALL-TIME SACK LEADERS					
	Player	<u>Years</u>	<u>Sacks</u>			
1.	Bryant Young (DT)	1994-2007 (14)	89.5			
2.	Charles Haley (LB)	1986–1999 (7)	66.5			
3.	Dana Stubblefield (DT)	1993–2002 (7)	46.5			
4.	Dwaine Board (DE)	1982–1988 (10)	45.0			
5.	Aldon Smith (LB)	2011–* (3)	38.0			
	Chris Doleman (DE)	1996–1998 (3)	38.0			
7.	Justin Smith (DT)	2008-* (6)	34.5			
8.	Ahmad Brooks (LB)	2009-* (5)	32.0			
	Andre Carter (DE)	2001–2005 (5)	32.0			
10.	\ /	1982–1988 (7)	30.5			
11.	Roy Barker (DE)	1996–1998 (3)	30.0			
	Pierce Holt (DE)	1988–1992 (5)	29.5			
13.	Larry Roberts (DE)	1986–1993 (8)	28.0			
	Fred Dean (DE)	1981–1985 (5)	28.0			
15.	Tim Harris (LB)	1991–1995 (4)	26.0			
16.	Kevin Fagan (DE)	1987–1993 (7)	25.5			
	Dennis Brown (DE)	1990–1996 (7)	24.5			
18.	Michael Carter (NT)	1984–1992 (9)	22.5			
19.	Parys Haralson (LB)	2006-2012 (7)	21.5			
	Julian Peterson (LB)	2000-2005 (6)	21.5			

	Note: Includes figures since	1982, when sacks	Tirst became an	otticiai statistic
--	-------------------------------------	------------------	-----------------	--------------------

MOST SACKS IN SINGLE SEASON

	<u>Player</u>	<u>Year</u>	<u>Sacks</u>
1.	Aldon Smith	2012	19.5
2.	Fred Dean	1983	17.5
3.	Tim Harris	1992	17.0
4.	Charles Haley	1990	16.0
5.	Chris Doleman	1998	15.0
	Dana Stubblefield	1997	15.0
7.	Aldon Smith	2011*	14.0
8.	Dwaine Board	1983	13.0
9.	Andre Carter	2002	12.5
	Roy Barker	1996	12.5

Led Conference *Rookie Year

MOST SACKS IN SINGLE GAME

	Player	<u>Game</u>	Sacks
1.	Fred Dean	vs. NO (11/13/83)	6.0
2.	Aldon Smith	vs. Chi. (11/19/12)	5.5
3.	Roy Barker	at StL (10/25/98)	4.0
	Chris Doleman	at NO (10/11/98)	4.0
	Dana Stubblefield	at Phi. (11/10/97)	4.0
	Pierce Holt	vs. NYG (11/27/89)	4.0
	Dwaine Board	at LA Raiders (9/22/85)	4.0

ALL-TIME REGULAR SEASON PUNTING

	ALL-TIME LEADING PUNTERS (BY AVERAGE)										
	<u>Player Years Punts Yards Avg Net Lg In20 Blk</u>										
1.	Andy Lee	2004-* (10)	844	38,926	46.1	39.5	82	261	3		
2.	Tommy Davis	1959-1969 (11)	511	22,833	44.7	NA	82	NA	2		
3.	Frankie Albert	1950-1952 (3)	139	5,830	41.9	NA	70	NA	1		
4.	Tommy Thompson	1995–1997 (3)	208	8,711	41.9	35.6	65	55	3		
5.	Tom Wittum	1973–1977 (5)	380	15,494	40.8	NA	68	NA	9		
6.	Jim Miller	1980–1982 (3)	214	8,686	40.6	31.7	80	36	1		
7.	Jason Baker	2001-2002 (2)	111	4,501	40.5	34.1	64	33	0		
8.	Max Runager	1984–1988 (5)	281	11,394	40.5	33.8	62	36	1		
9.	Klaus Wilmsmeyer	1992–1994 (3)	145	5,871	40.5	35.0	61	48	0		
10.	Chad Stanley	1999-2000 (2)	138	5,464	39.6	31.5	70	35	3		
	*minimum 100 pun	ts									

BEST PUNTING AVERAGE IN SINGLE SEASON

	<u>Player</u>	<u>Year</u>	<u>Punts</u>	<u>Yards</u>	Avg	Net	<u>Lg</u>	<u>In20</u>	<u>Blk</u>
1.	Andy Lee	2011	78	3,970	50.9	44.0	+ 68	28	1
2.	Andy Lee	2012	67	3,226	48.1	43.2	66	36	0
3.	Andy Lee	2008	66	3,155	47.8	39.0	(82)	13	1
4.	Andy Lee	2009	99	4,711	47.6	41.0	64	30	0
5.	Andy Lee	2007	(105)	4,968	47.3	41.0	74	42) 0
6.	Andy Lee	2010	91	4,203	46.2	38.2	64	34	0
7.	Tommy Davis	1965	54	2,471	45.8	NA	65	NA	0
8.	Tommy Davis	1959	59	2,694	45.7	NA	71	NA	0
9.	Tommy Davis	1962	48	2,188	45.6	NA	(82)	NA	0
10.	Tommy Davis	1964	79	3,599	45.6	NA	68	NA	0

MOST PUNTS IN SINGLE GAME

Led Conference + NFL Record

<u>Player</u>	Game	Punts
Tom Wittum	vs. LA Rams (11/21/76)	11
Andy Lee	vs. Sea. (9/30/07)	10
Jim Miller	vs. Atl. (11/8/81)	10
Jim Miller	vs. LA Rams (10/25/81)	10
Mike Connell	at Atl. (11/5/78)	10
Mike Connell	vs. Cin. (10/1/78)	10
Tom Wittum	at Atl. (11/6/77)	10
Tom Wittum	vs. Atl. (10/23/76)	10
Tommy Davis	at Det. (10/6/63)	10
	Tom Wittum Andy Lee Jim Miller Jim Miller Mike Connell Mike Connell Tom Wittum Tom Wittum	Tom Wittum Andy Lee Jim Miller Jim Miller Ws. Sea. (9/30/07) Vs. Atl. (11/8/81) Vs. LA Rams (10/25/81) Vs. LA Rams (11/21/76) Vs. LA Rams (11/21/76) Vs. Atl. (11/6/77) Vs. Atl. (10/23/76)

BEST PUNT AVERAGE IN SINGLE GAME

<u>Player</u>	Game	Avg
1. Andy Lee	vs. Sea. (9/11/11)	59.6
2. Andy Lee	at Bal. (11/24/11)	57.6
3. Andy Lee	at Pit. (9/23/07)	57.2
4. Andy Lee	at StL (1/1/12)	56.8
5. Andy Lee	at NE (12/16/12)	56.6
6. Andy Lee	vs. Dal. (9/18/11)	55.3
7. Klaus Wilmsmeyer	vs. Det. (10/9/94)	55.0
8. Andy Lee	at StL (12/21/08)	54.8
*minimum 4 punts		

	MOCT DUNITO COMOS
	MOST PUNTS, Career Player Punts
1.	Player Punts Andy Lee837
	Andy Lee837
2.	Tommy Davis
3. 4.	Tom Wittum
4. 5.	Max Runager
່ ວ.	Steve Spurrier230
	MOST PUNTS INSIDE 20, Career
	Player IN20
1.	Andy Lee261
2.	Max Runager84
3.	Tommy Thompson55
4.	Barry Helton50
5.	Klaus Wilmsmeyer48
	*inside-the-20 became official stat in 1976
	MOOT PUNTO Occasion
	MOST PUNTS, Season
	Player Punts
1.	Andy Lee (2005)107
	Andy Lee (2007)105
	Andy Lee (2009)99
4.	Andy Lee (2004)96
	Mike Connell (1978)96
	MOST PUNTS INSIDE 20, Season
	Player IN20
1.	Andy Lee (2007)42
2.	Andy Lee (2012)36
3.	Andy Lee (2010)34
4.	Andy Lee (2009)30
	Max Runager (1985)30

6. Andy Lee (2011)28
*inside-the-20 became official stat in 1976

ALL-TIME REGULAR SEASON PUNT RETURNS

	ALL-T	IME LEADERS IN	PUNT	RETURNS	(BY	AVERAGE)		
	<u>Player</u>	<u>Years</u>	<u>PR</u>	<u>FC</u>	<u>Yards</u>	<u>Avg</u>	<u>Lg</u>	<u>TD</u>
1.	Manfred Moore	1974-1975 (2)	21	0	309	14.7	88t	1
2.	Jim Cason	1950-1952, '54 (4)	24	NA	288	12.0	33	0
3.	Ted Ginn Jr.	2010-2012 (3)	94	48	1,113	11.8	78t	2
4.	Allen Rossum	2008-2009 (2)	27	8	307	11.4	45	0
5.	Iheanyi Uwaezuoke	1996-1998 (3)	34	14	373	11.0	36	0
6.	Dana McLemore	1982-1987 (6)	142	38	1,531	10.8	93t	4
7.	Jimmy Williams	2001-2004 (4)	55	18	576	10.5	89t	1
8.	Dexter Carter	1990-1996 (7)	117	56	1,213	10.4	78t	2
9.	John Taylor	1987-1995 (9)	149	55	1,517	10.2	95t	2
10.	Bruce Taylor	1970-1977 (8)	142	38	1,323	9.3	76	0
	*minimum 20 returns	S						

BEST PUNT RETURN AVERAGE IN SINGLE SEASON									
	<u>Player</u>	<u>Year</u>	<u>PR</u>	<u>FC</u>	<u>Yards</u>	Avg	<u>Lg</u>	TD	
1.	Jimmy Williams	2002	20	8	336	(16.8)	89t	1	
2.	Hugh McElhenny	1952	20	NA	284	14.2	94t	1	
3.	Ted Ginn Jr.	2010	24	18	321	13.4	78t	1	
4.	Joe Arenas	1951	21	NA	272	13.0	51	0	
5.	John Taylor	1988	44	7	556	(12.6)	95t	\bigcirc	
6.	Dana McLemore	1987	21	7	265	12.6	83t	1	
7.	Ted Ginn Jr.	2011	38	18	466	12.3	55t	1	
8.	Dexter Carter	1993	34	20	411	12.1	72t	1	
9.	Bruce Taylor	1970	43	10	516	12.0	76	0	
10.	John Taylor	1989	36	20	417	11.6	37	0	

(Led NFL)

*minimum 20 returns

Ralph McGill

Freddie Solomon

*minimum of 3 punt returns

Led Conference

TOP SINGLE-GAME PUNT RETURN PERFORMANCES

	MOST PUNT R	RETURN YARDS IN SINGLE G	SAME
	<u>Player</u>	<u>Game</u>	<u>Yards</u>
1.	Tony Leonard	vs. NO (10/17/76)	141
2.	Bruce Taylor	at Hou. (11/15/70)	133
3.	Dexter Carter	vs. Min. (10/3/93)	131
4.	Dexter Carter	vs. Min. (12/18/95)	126
5.	Dana McLemore	vs. LA Rams (1/2/83)	125

MOST PUNT RETURNS IN SINGLE GAME

Player Game **Returns** Tony Leonard vs. NO (10/17/76) 9 Ralph McGill at Atl. (10/29/72) 9 7 Michael Lewis vs. StL (11/18/07) Dana McLemore at NO (11/25/84) Tony Leonard at Atl. (11/6/77) Tony Leonard vs. LA Rams (11/21/76) Ralph McGill at Phi. (11/30/75)

vs. Atl. (10/12/75)

	BEST PUNT RETURN AVERAGE IN SINGLE GAME							
	<u>Player</u>	<u>Game</u>	<u>Avg</u>					
1.	Ted Ginn Jr.	at StL (12/26/10)	32.3					
2.	Dexter Carter	vs. Min. (12/18/95)	31.5					
3.	Dana McLemore	vs. LA Rams (1/2/83)	31.3					
4.	Abe Woodson	at GB (10/21/62)	30.3					
5.	John Taylor	vs. Was. (11/21/88)	28.3					
6.	Chuck Levy	at Phi. (11/10/97)	27.3					
7.	Dexter Carter	vs. Min. (10/3/93)	26.2					
8.	Dana McLemore	at NYG (10/8/84)	25.8					
9.	Bruce Taylor	vs. NYG (12/21/75)	25.7					

vs. TB (10/26/80)

MOST PUNT RETURNS, Career Player 1. John Taylor149 2. Dana McLemore142 Bruce Taylor.....142 4. Joe Arenas......124 5. Kermit Alexander120 6. Dexter Carter117 7. Freddie Solomon......106 8. Ralph McGill105 Abe Woodson......105 10. Hugh McElhenny......99 **MOST PUNT RETURN YARDS, Career** 1. Dana McLemore1,531 3. Bruce Taylor......1,323 Ted Ginn Jr.1,113 6. Ralph McGill964 Abe Woodson......949 8. Freddie Solomon.....804 Kermit Alexander782 10. Joe Arenas......774 **MOST PUNT RETURN TDs, Career** 1. Dana McLemore4 2. Ted Ginn Jr.2 Dexter Carter2 John Taylor2 Freddie Solomon.....2 Kermit Alexander2 Abe Woodson.....2 **MOST PUNT RETURNS, Season** 1. R.W. McQuarters (1998)......47 2. Dana McLemore (1984)45 3. Michael Lewis (2007)......44 John Taylor (1988)44 5. Bruce Taylor (1970)......43 6. Ted Ginn Jr. (2011)38 Dexter Carter (1996)38 Don Griffin (1986)38 Dana McLemore (1985)38 10. Dexter Carter (1996)36 John Taylor (1989)36 **MOST PUNT RETURN TDs, Season** 1. John Taylor (1988)2 Freddie Solomon (1980).....2

San Francisco 49ers Farewell Candlestick

25.0

ALL-TIME REGULAR SEASON KICKOFF RETURNS

ALL-TIME LEADERS IN KICKOFF RETURNS (BY AVERAGE)								
	<u>Player</u>	<u>Years</u>	<u>KR</u>	<u>Yards</u>	<u>Avg</u>	<u>Lg</u>	<u>TD</u>	
1.	Abe Woodson	1958-1964 (7)	166	4,873	29.4	105t	5	
2.	Joe Arenas	1951-1957 (7)	139	3,798	27.3	96	1	
3.	Allen Rossum	2008-2009 (2)	54	1,411	26.1	104t	1	
4.	Lenny Lyles	1959-1960 (2)	42	1,091	26.0	97t	1	
5.	Vic Washington	1971-1973 (3)	84	2,178	25.9	98t	1	
6.	Mike Holmes	1974-1975 (2)	27	671	24.9	57	0	
7.	J.D. Smith	1956-1964 (9)	36	882	24.5	39	0	
8.	Amos Lawrence	1981-1982 (2)	26	627	24.1	92t	1	
9.	James Owens	1979-1980 (2)	72	1,728	24.0	101t	2	
10.	Kermit Alexander	1963-1969 (7)	137	3,271	23.9	56	0	
	*minimum 25 return	18						

	BEST KICKOFF RETURN AVERAGE IN SINGLE SEASON								
	<u>Player</u>	<u>Year</u>	<u>KR</u>	<u>Yards</u>	Avg	<u>Lg</u>	TD		
1.	Joe Arenas	1953	16	551	34.4	82	0		
2.	Abe Woodson	1963	_ 29	935	32.2	103t	\bigcirc 3		
3.	Abe Woodson	1962	37	(1,157)	31.3	79	0		
4.	Lenny Lyles	1960	17	526	30.9	97t	1		
5.	Joe Arenas	1956	27	801	29.7	96	1		
6.	Abe Woodson	1960	17	498	29.3	64	0		
7.	Abe Woodson	1961	27	782	29.0	98t	1		
8.	Vic Washington	1972	27	771	28.6	98t	1		
9.	Abe Woodson	1964	32	880	27.5	70	0		
10.	Joe Arenas	1957	24	657	27.4	64	0		
	*minimum 1.25 ret/game								

Led NFL

Led Conference

TOP SINGLE-GAME KICKOFF RETURN PERFORMANCES

MOST KICKOFF RETURN YARDS IN SINGLE GAME Player Game Yards

1.	Abe Woodson	vs. Det. (11/11/62)	210
2.	Abe Woodson	at Det. (9/23/62)	205
3.	Lenny Lyles	vs. Bal. (12/18/60)	202
4.	Maurice Hicks	vs. SD (10/15/06)	195
5.	Allen Rossum	vs. Phi. (10/12/08)	194

MOST KICKOFF RETURNS IN SINGLE GAME

	<u>Player</u>	<u>Game</u>	<u>Returns</u>
1.	Maurice Hicks	vs. SD (10/15/06)	9
	Allen Rossum	vs. Phi. (10/12/08)	9
3.	Maurice Hicks	at Was. (1023/05)	8
4.	(15 times) Last: Ted Ginn Jr.	at SD (12/16/10)	7

BEST KICKOFF RETURN AVERAGE IN SINGLE GAME

	<u>Player</u>	Game	<u>Avg</u>
1.	Lenny Lyles	vs. Bal. (12/18/60)	67.3
2.	Doug Cunningham	vs. NO (10/22/67)	53.0
3.	Abe Woodson	vs. Min. (9/29/63)	51.0
4.	Allen Rossum	vs. Arz. (11/10/08)	46.5
5.	Amos Lawrence	vs. LA Rams (11/22/81)	46.0
	Abe Woodson	vs. NYG (11/17/63)	46.0
	*minimum of 3 kickoff returns		

MOST KICKOFF RETURNS FOR TOUCHDOWN IN SINGLE GAME

	<u>Player</u>	<u>Game</u>	<u>TD</u>
1.	(21 times) Last: Ted Ginn Jr.	vs. Sea. (9/11/11)	1

	<u>Player</u>	KR
1.	Dexter Carter	217
2.	Maurice Hicks	185
3.	Abe Woodson	166
4.	Joe Arenas	139
5.	Kermit Alexander	
6.	Ted Ginn Jr.	
7.	Vic Washington	
8.	Carl Monroe	
9.	James Owens	
10.	Paul Hofer	
	Doug Cunningham	
	Dodg Garmingham	00
MO	<mark>OST KICKOFF RETURN YARDS, Ca</mark>	reer
	Player	ards
1.	Abe Woodson	1,873
2.	Dexter Carter	1,707
3.	Maurice Hicks	
4.	Joe Arenas	
5.	Kermit Alexander	3.271
6.	Vic Washington2	
7.	Ted Ginn Jr	
8.	James Owens	
9.	Carl Monroe	
10.	Doug Cunningham	1.613
	3 3	,
N	10ST KICKOFF RETURN TDs, Card	
N	<u>Player</u>	TD
<u>M</u>	Player Abe Woodson	<u>TD</u> 5
	<u>Player</u>	<u>TD</u> 5
1.	Player Abe Woodson Dexter Carter James Owens	<u>TD</u> 5 2
1.	Player Abe Woodson Dexter Carter James Owens Dave Williams	TD 5 2 2
1.	Player Abe Woodson Dexter Carter James Owens	TD 5 2 2
1. 2. 5.	Player Abe Woodson Dexter Carter James Owens Dave Williams (10 times) Last: Ted Ginn Jr	TD 5 2 2 2
1. 2. 5.	Player Abe Woodson	<u>TD</u> 5 2 2 1
1. 2. 5.	Player Abe Woodson	TD 5 2 2 1 on KR
1. 2. 5.	Player Abe Woodson	TD 5 2 2 1 on KR 63
1. 2. 5.	Player Abe Woodson	TD 5 2 2 1 on KR 63 57
1. 2. 5. 1. 2. 3.	Player Abe Woodson	TD 5 2 2 1 on KR 63 57
1. 2. 5. 1. 2. 3. 4.	Player Abe Woodson	TD 5 2 2 1 on KR 63 57 50 48
1. 2. 5. 1. 2. 3.	Player Abe Woodson	TD 5 2 2 1 on KR 63 57 50 48
1. 2. 5. 1. 2. 3. 4. 5.	Player Abe Woodson	TD521
1. 2. 5. 1. 2. 3. 4.	Player Abe Woodson	TD 2221
1. 2. 5. 1. 2. 3. 4. 5.	Player Abe Woodson	TD5221
1. 2. 5. 1. 2. 3. 4. 5.	Player Abe Woodson	TD5221
1. 2. 5. 1. 2. 3. 4. 5. 7.	Player Abe Woodson	TD52211
1. 2. 5. 1. 2. 3. 4. 5. 7.	Player Abe Woodson	TD5221 on KR6357504741414141 TD
1. 2. 5. 1. 2. 3. 4. 5. 7.	Player Abe Woodson	TD5221 on KR6357504741414141 TD
1. 2. 5. 1. 2. 3. 4. 5. 7.	Player Abe Woodson	TD521

MOST KICKOFF RETURNS. Career

49ERS LONGEST PLAYS

	LONGECT DUNC FROM CORIMMACE	
	LONGEST RUNS FROM SCRIMMAGE	0/0/00
96t	Garrison Hearst vs. NYJ	
89t	Hugh McElhenny at Dal. Texans	
86t	Hugh McElhenny vo. Del Toyone	
82t 80	Hugh McElhenny vs. Dal. Texans	
80t	Frank Gore vs. Sea	
80t	Delvin Williams vs. Was.	
80t	J.D. Smith vs. GB	
79t	Frank Gore vs. Sea	
78t	Kevan Barlow vs. Pit	
78t	Joe Perry vs. Dal. Texans	10/26/52
78t	Joe Perry vs. GB	
LOI	NGEST RUNS FROM SCRIMMAGE BY QUART	ERBACK
50t	Colin Kaepernick vs. Mia	12/9/12
50	Colin Kaepernick at StL	12/2/12
49t	Steve Young vs. Min	
45	Y.A. Tittle at Bal. Colts	
42	Frankie Albert at GB	11/26/50
	LONGEST PASSES	
97t		
96t	Joe Montana to Jerry Rice at SD	
95t	Joe Montana to John Taylor at LA Rams	
93t		
92t	Joe Montana to John Taylor at LA Rams	
89t	Tim Rattay to Brandon Lloyd vs. Dal	
85t	Jim Plunkett to Delvin Williams vs. Was	
83t	John Brodie to Dave Parks at LA Rams	
82	Steve Young to Terry Kirby at Atl	
81t		
81t	Elvis Grbac to Jerry Rice at Dal	
04+		
81t	Steve Spurrier to Ted Kwalick vs. NO	10/22/72
81t 80t	Steve Spurrier to Ted Kwalick vs. NO(7x) Last time: Steve Young to Jerry Rice at Det	10/22/72
80t	Steve Spurrier to Ted Kwalick vs. NO(7x) Last time: Steve Young to Jerry Rice at Det	10/22/72 12/19/93
80t 86	Steve Spurrier to Ted Kwalick vs. NO	10/22/72 12/19/93 9/29/57
80t 86 82	Steve Spurrier to Ted Kwalick vs. NO	10/22/72 12/19/93 9/29/57 10/5/08
80t 86 82 82	Steve Spurrier to Ted Kwalick vs. NO	10/22/72 12/19/93 9/29/57 10/5/08 9/30/62
80t 86 82 82 81	Steve Spurrier to Ted Kwalick vs. NO	10/22/72 12/19/93 9/29/57 10/5/08 9/30/62 11/21/04
80t 86 82 82 81 81	Steve Spurrier to Ted Kwalick vs. NO	10/22/72 12/19/93 9/29/57 10/5/08 9/30/62 11/21/04 11/25/62
80t 86 82 82 81	Steve Spurrier to Ted Kwalick vs. NO	10/22/72 12/19/93 9/29/57 10/5/08 9/30/62 11/21/04 11/25/62 9/19/82
80t 86 82 82 81 81 80	Steve Spurrier to Ted Kwalick vs. NO	10/22/72 12/19/93 9/29/57 10/5/08 9/30/62 11/21/04 11/25/62 9/19/82 10/14/62
80t 86 82 82 81 81 80 79	Steve Spurrier to Ted Kwalick vs. NO	10/22/72 12/19/93 9/29/57 10/5/08 9/30/62 11/21/04 11/25/62 9/19/82 10/14/62 12/8/57
80t 86 82 82 81 81 80 79 76	Steve Spurrier to Ted Kwalick vs. NO	10/22/72 12/19/93 9/29/57 10/5/08 9/30/62 11/21/04 11/25/62 9/19/82 10/14/62 12/8/57 9/30/57
80t 86 82 82 81 81 80 79 76 75	Steve Spurrier to Ted Kwalick vs. NO	10/22/72 12/19/93 9/29/57 10/5/08 9/30/62 11/21/04 11/25/62 9/19/82 10/14/62 12/8/57 9/30/57 10/7/07
80t 86 82 82 81 81 80 79 76 75 74	Steve Spurrier to Ted Kwalick vs. NO	10/22/72 12/19/93 9/29/57 10/5/08 9/30/62 11/21/04 11/25/62 9/19/82 10/14/62 12/8/57 9/30/57 10/7/07 10/30/51
80t 86 82 82 81 81 80 79 76 75 74 74	Steve Spurrier to Ted Kwalick vs. NO (7x) Last time: Steve Young to Jerry Rice at Det LONGEST PUNTS Larry Barnes vs. Chi Andy Lee vs. NE Tommy Davis vs. Min Andy Lee at TB Tommy Davis at StL Cardinals Jim Miller at Den Tommy Davis at Chi Larry Barnes vs. Bal Verl Lillywhite vs. Cle Andy Lee vs. Bal Tommy Davis vs. Chi Jon Kilgore vs. Chi Andy Lee vs. Sea	10/22/72 12/19/93 9/29/57 10/5/08 9/30/62 11/21/04 11/25/62 9/19/82 10/14/62 12/8/57 9/30/57 10/7/07 10/30/51 12/6/69 9/30/07
80t 86 82 81 81 80 79 76 75 74 74 72 71 71	Steve Spurrier to Ted Kwalick vs. NO (7x) Last time: Steve Young to Jerry Rice at Det LONGEST PUNTS Larry Barnes vs. Chi Andy Lee vs. NE Tommy Davis vs. Min Andy Lee at TB Tommy Davis at StL Cardinals Jim Miller at Den Tommy Davis at Chi Larry Barnes vs. Bal Verl Lillywhite vs. Cle Andy Lee vs. Bal Tommy Davis vs. Chi Jon Kilgore vs. Chi Andy Lee vs. Sea Andy Lee vs. Sea Andy Lee vs. Sea Andy Lee at StL	10/22/72 12/19/93 9/29/57 10/5/08 9/30/62 11/21/04 11/25/62 9/19/82 10/14/62 12/8/57 9/30/57 10/7/07 10/30/51 12/6/69 9/30/07 9/16/07
80t 86 82 81 81 80 79 76 75 74 74 72 71	Steve Spurrier to Ted Kwalick vs. NO (7x) Last time: Steve Young to Jerry Rice at Det LONGEST PUNTS Larry Barnes vs. Chi Andy Lee vs. NE Tommy Davis vs. Min Andy Lee at TB Tommy Davis at StL Cardinals Jim Miller at Den Tommy Davis at Chi Larry Barnes vs. Bal Verl Lillywhite vs. Cle Andy Lee vs. Bal Tommy Davis vs. Chi Jon Kilgore vs. Chi Andy Lee vs. Sea Andy Lee vs. Sea Andy Lee at StL Tommy Davis vs. Chi	10/22/72 12/19/93 9/29/57 10/5/08 9/30/62 11/21/04 11/25/62 9/19/82 10/14/62 12/8/57 9/30/57 10/7/07 10/30/51 12/6/69 9/30/07 9/16/07
80t 86 82 81 81 80 79 76 75 74 74 72 71 71	Steve Spurrier to Ted Kwalick vs. NO (7x) Last time: Steve Young to Jerry Rice at Det LONGEST PUNTS Larry Barnes vs. Chi Andy Lee vs. NE Tommy Davis vs. Min Andy Lee at TB Tommy Davis at StL Cardinals Jim Miller at Den Tommy Davis at Chi Larry Barnes vs. Bal Verl Lillywhite vs. Cle Andy Lee vs. Bal Tommy Davis vs. Chi Jon Kilgore vs. Chi Andy Lee vs. Sea Andy Lee vs. Sea Andy Lee vs. Sea Andy Lee at StL	10/22/72 12/19/93 9/29/57 10/5/08 9/30/62 11/21/04 11/25/62 9/19/82 10/14/62 12/8/57 9/30/57 10/7/07 10/30/51 12/6/69 9/30/07 9/16/07
80t 86 82 81 81 80 79 76 75 74 74 72 71 71 71	Steve Spurrier to Ted Kwalick vs. NO (7x) Last time: Steve Young to Jerry Rice at Det LONGEST PUNTS Larry Barnes vs. Chi Andy Lee vs. NE Tommy Davis vs. Min Andy Lee at TB Tommy Davis at StL Cardinals Jim Miller at Den Tommy Davis at Chi Larry Barnes vs. Bal Verl Lillywhite vs. Cle Andy Lee vs. Bal Tommy Davis vs. Chi Jon Kilgore vs. Chi Andy Lee vs. Sea Andy Lee at StL Tommy Davis vs. Chi LONGEST PUNT RETURNS John Taylor vs. Was	10/22/72 12/19/93 9/29/57 10/5/08 9/30/62 11/21/04 11/25/62 9/19/82 10/14/62 12/8/57 9/30/57 10/30/51 12/6/69 9/30/07 9/16/07 10/25/59
80t 86 82 81 81 80 79 76 75 74 74 72 71 71 71 95t 94t	Steve Spurrier to Ted Kwalick vs. NO (7x) Last time: Steve Young to Jerry Rice at Det LONGEST PUNTS Larry Barnes vs. Chi Andy Lee vs. NE Tommy Davis vs. Min Andy Lee at TB Tommy Davis at StL Cardinals Jim Miller at Den Tommy Davis at Chi Larry Barnes vs. Bal Verl Lillywhite vs. Cle Andy Lee vs. Bal Tommy Davis vs. Chi Jon Kilgore vs. Chi Andy Lee vs. Sea Andy Lee at StL Tommy Davis vs. Chi LONGEST PUNT RETURNS John Taylor vs. Was Hugh McElhenny at Chi	10/22/72 12/19/93 9/29/57 10/5/08 9/30/62 11/21/04 11/25/62 9/19/82 10/14/62 12/8/57 9/30/57 10/30/51 12/6/69 9/30/07 9/16/07 10/25/59 11/21/88 10/19/52
80t 86 82 81 81 80 79 76 75 74 74 72 71 71 95t 94t 93t	Steve Spurrier to Ted Kwalick vs. NO (7x) Last time: Steve Young to Jerry Rice at Det LONGEST PUNTS Larry Barnes vs. Chi Andy Lee vs. NE Tommy Davis vs. Min Andy Lee at TB Tommy Davis at StL Cardinals Jim Miller at Den Tommy Davis at Chi Larry Barnes vs. Bal Verl Lillywhite vs. Cle Andy Lee vs. Bal Tommy Davis vs. Chi Jon Kilgore vs. Chi Andy Lee vs. Sea Andy Lee vs. Sea Andy Lee at StL Tommy Davis vs. Chi LONGEST PUNT RETURNS John Taylor vs. Was Hugh McElhenny at Chi Dana McLemore vs. LA Rams	10/22/72 12/19/93 9/29/57 10/5/08 9/30/62 11/21/04 11/25/62 9/19/82 10/14/62 12/8/57 9/30/57 10/30/51 12/6/69 9/30/07 9/16/07 10/25/59 11/21/88 10/19/52 1/2/83
80t 86 82 81 81 80 79 76 75 74 74 72 71 71 95t 94t 93t 89t	Steve Spurrier to Ted Kwalick vs. NO (7x) Last time: Steve Young to Jerry Rice at Det LONGEST PUNTS Larry Barnes vs. Chi Andy Lee vs. NE Tommy Davis vs. Min Andy Lee at TB Tommy Davis at StL Cardinals Jim Miller at Den Tommy Davis at Chi Larry Barnes vs. Bal Verl Lillywhite vs. Cle Andy Lee vs. Bal Tommy Davis vs. Chi Jon Kilgore vs. Chi Andy Lee vs. Sea Andy Lee at StL Tommy Davis vs. Chi LONGEST PUNT RETURNS John Taylor vs. Was Hugh McElhenny at Chi Dana McLemore vs. LA Rams Jimmy Williams vs. Sea	10/22/72 12/19/93 9/29/57 10/5/08 9/30/62 11/21/04 11/25/62 9/19/82 10/14/62 12/8/57 9/30/57 10/30/51 12/6/69 9/30/07 9/16/07 10/25/59 11/21/88 10/19/52 1/2/83 12/1/02
80t 86 82 81 81 80 79 76 75 74 74 72 71 71 95t 94t 93t 89t 88t	Steve Spurrier to Ted Kwalick vs. NO (7x) Last time: Steve Young to Jerry Rice at Det LONGEST PUNTS Larry Barnes vs. Chi Andy Lee vs. NE Tommy Davis vs. Min Andy Lee at TB Tommy Davis at StL Cardinals Jim Miller at Den Tommy Davis at Chi Larry Barnes vs. Bal Verl Lillywhite vs. Cle Andy Lee vs. Bal Tommy Davis vs. Chi Jon Kilgore vs. Chi Andy Lee vs. Sea Andy Lee at StL Tommy Davis vs. Chi LONGEST PUNT RETURNS John Taylor vs. Was Hugh McElhenny at Chi Dana McLemore vs. LA Rams Jimmy Williams vs. Sea Manfred Moore vs. Atl	10/22/72 12/19/93 9/29/57 10/5/08 9/30/62 11/21/04 11/25/62 9/19/82 10/14/62 12/8/57 9/30/57 10/30/51 12/6/69 9/30/07 9/16/07 10/25/59 11/21/88 10/19/52 1/2/83 12/1/02 11/24/74
80t 86 82 81 81 80 79 76 75 74 74 72 71 71 95t 94t 93t 89t 88t 85t	Steve Spurrier to Ted Kwalick vs. NO (7x) Last time: Steve Young to Jerry Rice at Det LONGEST PUNTS Larry Barnes vs. Chi Andy Lee vs. NE Tommy Davis vs. Min Andy Lee at TB Tommy Davis at StL Cardinals Jim Miller at Den Tommy Davis at Chi Larry Barnes vs. Bal Verl Lillywhite vs. Cle Andy Lee vs. Bal Tommy Davis vs. Chi Jon Kilgore vs. Chi Andy Lee vs. Sea Andy Lee at StL Tommy Davis vs. Chi LONGEST PUNT RETURNS John Taylor vs. Was Hugh McElhenny at Chi Dana McLemore vs. LA Rams Jimmy Williams vs. Sea Manfred Moore vs. Atl Abe Woodson at GB	10/22/72 12/19/93 9/29/57 10/5/08 9/30/62 11/21/04 11/25/62 9/19/82 10/14/62 12/8/57 9/30/57 10/30/51 12/6/69 9/30/07 9/16/07 10/25/59 11/21/88 10/19/52 1/2/83 12/1/02 11/24/74 10/21/62
80t 86 82 81 81 80 79 76 75 74 74 72 71 71 95t 94t 93t 89t 88t 85t 83t	Steve Spurrier to Ted Kwalick vs. NO (7x) Last time: Steve Young to Jerry Rice at Det LONGEST PUNTS Larry Barnes vs. Chi Andy Lee vs. NE Tommy Davis vs. Min Andy Lee at TB Tommy Davis at StL Cardinals Jim Miller at Den Tommy Davis at Chi Larry Barnes vs. Bal Verl Lillywhite vs. Cle Andy Lee vs. Bal Tommy Davis vs. Chi Jon Kilgore vs. Chi Andy Lee vs. Sea Andy Lee at StL Tommy Davis vs. Chi LONGEST PUNT RETURNS John Taylor vs. Was Hugh McElhenny at Chi Dana McLemore vs. LA Rams Jimmy Williams vs. Sea Manfred Moore vs. Atl Abe Woodson at GB Dana McLemore vs. Chi	10/22/72 12/19/93 9/29/57 10/5/08 9/30/62 11/21/04 11/25/62 9/19/82 10/14/62 12/8/57 9/30/57 10/30/51 12/6/69 9/30/07 9/16/07 10/25/59 11/21/88 10/19/52 1/2/83 12/1/02 11/24/74 10/21/62 12/14/87
80t 86 82 82 81 81 80 79 76 75 74 74 72 71 71 95t 94t 93t 89t 88t 85t 83t 80t	Steve Spurrier to Ted Kwalick vs. NO (7x) Last time: Steve Young to Jerry Rice at Det LONGEST PUNTS Larry Barnes vs. Chi Andy Lee vs. NE Tommy Davis vs. Min Andy Lee at TB Tommy Davis at StL Cardinals Jim Miller at Den Tommy Davis at Chi Larry Barnes vs. Bal Verl Lillywhite vs. Cle Andy Lee vs. Bal Tommy Davis vs. Chi Jon Kilgore vs. Chi Andy Lee vs. Sea Andy Lee at StL Tommy Davis vs. Chi LONGEST PUNT RETURNS John Taylor vs. Was Hugh McElhenny at Chi Dana McLemore vs. LA Rams Jimmy Williams vs. Sea Manfred Moore vs. Atl Abe Woodson at GB Dana McLemore vs. Chi Abe Woodson vs. Det	10/22/72 12/19/93 9/29/57 10/5/08 9/30/62 11/21/04 11/25/62 9/19/82 10/14/62 12/8/57 9/30/57 10/30/51 12/6/69 9/30/07 10/25/59 11/21/88 10/19/52 1/2/83 12/1/02 11/24/74 10/21/62 12/14/87 11/5/61
80t 86 82 82 81 81 80 79 76 75 74 74 72 71 71 95t 94t 93t 89t 88t 85t 83t 80t 79t	Steve Spurrier to Ted Kwalick vs. NO (7x) Last time: Steve Young to Jerry Rice at Det LONGEST PUNTS Larry Barnes vs. Chi Andy Lee vs. NE Tommy Davis vs. Min Andy Lee at TB Tommy Davis at StL Cardinals Jim Miller at Den Tommy Davis at Chi Larry Barnes vs. Bal Verl Lillywhite vs. Cle Andy Lee vs. Bal Tommy Davis vs. Chi Jon Kilgore vs. Chi Andy Lee vs. Sea Andy Lee at StL Tommy Davis vs. Chi LONGEST PUNT RETURNS John Taylor vs. Was Hugh McElhenny at Chi Dana McLemore vs. LA Rams Jimmy Williams vs. Sea Manfred Moore vs. Atl Abe Woodson at GB Dana McLemore vs. Chi Dana McLemore vs. Chi Abe Woodson vs. Det Dana McLemore at NYG	10/22/72 12/19/93 9/29/57 10/5/08 9/30/62 11/21/04 11/25/62 9/19/82 10/14/62 12/8/57 9/30/57 10/30/51 12/6/69 9/30/07 10/25/59 11/21/88 10/19/52 1/2/83 12/1/02 11/24/74 10/21/62 11/5/61 10/8/84
80t 86 82 82 81 81 80 79 76 75 74 74 72 71 71 71 95t 94t 93t 89t 88t 85t 83t 80t 79t 78t	Steve Spurrier to Ted Kwalick vs. NO (7x) Last time: Steve Young to Jerry Rice at Det LONGEST PUNTS Larry Barnes vs. Chi Andy Lee vs. NE Tommy Davis vs. Min Andy Lee at TB Tommy Davis at StL Cardinals Jim Miller at Den Tommy Davis at Chi Larry Barnes vs. Bal Verl Lillywhite vs. Cle Andy Lee vs. Bal Tommy Davis vs. Chi Jon Kilgore vs. Chi Andy Lee vs. Sea Andy Lee at StL Tommy Davis vs. Chi LONGEST PUNT RETURNS John Taylor vs. Was Hugh McElhenny at Chi Dana McLemore vs. LA Rams Jimmy Williams vs. Sea Manfred Moore vs. Atl Abe Woodson at GB Dana McLemore vs. Chi Abe Woodson vs. Det	10/22/72 12/19/93 9/29/57 10/5/08 9/30/62 11/21/04 11/25/62 9/19/82 10/14/62 12/8/57 9/30/57 10/7/07 10/30/51 12/6/69 9/30/07 9/16/07 10/25/59 11/21/88 10/19/52 1/2/83 12/1/02 1/2/83 12/1/02 11/24/74 10/21/62 11/5/61 10/8/84 12/26/10

	LONGEST KICKOFF BETLIENS	
4051	LONGEST KICKOFF RETURNS	44/0/50
105t	Abe Woodson at LA Rams	
104t	Abe Woodson vs. Min.	
102t	Ted Ginn Jr. vs. Sea.	
101t	Terry Kirby vs. Car	11/16/97
101t	James Owens at Det	
99t	Abe Woodson at NYG	
98t 98t	Dexter Carter vs. NO	
98t	Abe Woodson at Det	
97t	Vic Washington vs. Dal.	
97t	Lenny Lyles vs. Bal.	
96t	Dexter Carter at Was	
96	Joe Arenas vs. Bal	
	LONGEST INTERCEPTION RETURNS	
97t	Zack Bronson at Chi	10/28/01
	Alvin Randolph vs. Chi	
93t		
90t	Deion Sanders at SD Tory Nixon at GB	
	Eric Davis vs. StL	
	Ronnie Lott at KC	
82	Carlton Williamson vs. Sea.	
	Tom Holmoe vs. StL Cardinals	11/9/86
	Deion Sanders vs. NO	
73t	Tim McDonald at Was	11/6/94
	LONGEST FUMBLE RETURNS	
99t	Don Griffin vs. Chi.	
96t	Lee Woodall vs. Buf	
80t	Dwaine Carpenter at Chi.	
80t 78t	Dwight Hicks at Was Derrick Johnson at Arz. (Mexico City)	10/4/81
75t	Clark Miller at Det	
73t	Skip Vanderbundt at Dal	
71	Gerard Williams vs. NO	9/23/79
71t	Darnell Walker at Min	
66t	Windlan Hall vs. Phi.	
65t	Keena Turner at Was	
63t	Tommy Hart at StL Cardinals	10/24/71
	LONGEST FIELD GOALS	0/0/10
63* 56	David Akers at GB	
56	Joe Nedney at StL	
55	David Akers at Det	
55	David Akers vs. Dal	
54	David Akers at Sea	
54	Steve Mike-Mayer at LA Rams	
54	Bruce Gossett vs. NO	
53	David Akers at Cin	
53 53	Joe Nedney vs. Phi.	
53	Ray Wersching at Det Tommy Davis at LA Rams	
55	LONGEST RETURNS OF FIELD GOAL ATT	
92t	Bruce Taylor at NO	
	Nate Clements at NYG	
62t	Johnny Jackson at Dal.	
58t	Bruce Taylor at NO	
41t	Donald Strickland vs. Phi	10/12/08
38	Kermit Alexander vs. Phi	
30	Kermit Alexander at Phi	9/20/64
*Tiod I	NEL Doggrd	

*Tied NFL Record

NFL RECORDS HELD BY 49ERS

Most Consecutive Seasons Leading NFL in Passer Rating

4 Steve Young (1991–94)

Most Consecutive 300-Yard Passing Games

6 Steve Young (1998); tied with StL Kurt Warner (2000) and Oak. Rich Gannon (2000)

<u>Highest Single-Game Completion Percentage (min. 15 atts.)</u>

94.7 Alex Smith at Arz. (10/29/12)

Most Seasons Leading League in Passing Touchdowns

4 Steve Young (1992–94, '98); tied with Johnny Unitas (1957–60), Len Dawson (1962–63, 1965–66), Brett Favre (1995–97, 2003)

Most Receiving Touchdowns in a Game

5 Jerry Rice vs. Atl. (10/14/90); tied with Chi. Bob Shaw vs. Bal. (10/2/50) and SD Kellen Winslow vs. Oak. (11/22/81)

Most Interceptions in a Game

Dave Baker vs. LA Rams (12/4/60); tied with 17 others

Most Interceptions Returned for a Touchdown in a Game

2 Ken Norton vs. StL (10/22/95); tied with 26 others

Most Seasons Leading League in Kickoff Return Avg.

3 Abe Woodson (1959, 1962–63)

Most Points in a Season, No Touchdowns, Single Season

166 David Akers (2011)

Most Field Goals Attempted in a Season

52 David Akers (2011)

Most Field Goals Made in a Season

44 David Akers (2011)

Longest Field Goal Made

63 yds. David Akers (9/9/12); tied with 3 others

Highest Single Season Net Punting Average

44.0 Andy Lee (2011)

1993

1994

49ERS NFL LEADERS

	RUSHING CHAMPIUNS				
1953	Joe Perry	1,018			
1954	Joe Perry				
	PASSING CHAMPIONS (Passer Rating)				
1970	John Brodie	93.9			
1987	.loe Montana	102 1			

 Steve Young
 101.8

 Steve Young
 107.0

 Steve Young
 112.8

 Steve Young
 97.2

 Steve Young
 104.7

49ERS NFL LEADERS

	RECEIVING CHAMPIONS (Receptions)
1954	Billy Wilson60
1956	Billy Wilson60
1957	Billy Wilson52
1965	Dave Parks80
1968	Clifton McNeil
1982	Dwight Clark60
1985	Roger Craig
1990 1996	Jerry Rice 100 Jerry Rice 108
1990	RECEIVING CHAMPIONS (Touchdowns)
1953	Billy Wilson
1953	Gene Washington
1986	Jerry Rice
1987	Jerry Rice22
1989	Jerry Rice
1990	Jerry Rice
1991	Jerry Rice14
1993	Jerry Rice16
1994	Jerry Rice13
2001	Terrell Owens
2002	Terrell Owens
2009	Vernon Davis #13
	PUNTING CHAMPIONS (Based on Average)
1962	Tommy Davis45.6
2011	Andy Lee50.9
	SCORING
1952	SCORING Gordy Soltau94
1952 1953	SCORING Gordy Soltau
1952 1953 1984	SCORING Gordy Soltau .94 Gordy Soltau .114 Ray Wersching .131
1952 1953 1984 1987	SCORING Gordy Soltau .94 Gordy Soltau .114 Ray Wersching .131 Jerry Rice .138
1952 1953 1984 1987 1989	SCORING Gordy Soltau .94 Gordy Soltau .114 Ray Wersching .131 Jerry Rice .138 Mike Cofer .136
1952 1953 1984 1987	SCORING Gordy Soltau .94 Gordy Soltau .114 Ray Wersching .131 Jerry Rice .138 Mike Cofer .136 David Akers .166*
1952 1953 1984 1987 1989 2011	SCORING Gordy Soltau .94 Gordy Soltau .114 Ray Wersching .131 Jerry Rice .138 Mike Cofer .136 David Akers .166* KICKOFF RETURNS (Based on Average)
1952 1953 1984 1987 1989 2011	SCORING Gordy Soltau .94 Gordy Soltau .114 Ray Wersching .131 Jerry Rice .138 Mike Cofer .136 David Akers .166* KICKOFF RETURNS (Based on Average) Joe Arenas .34.4
1952 1953 1984 1987 1989 2011	SCORING Gordy Soltau .94 Gordy Soltau .114 Ray Wersching .131 Jerry Rice .138 Mike Cofer .136 David Akers .166* KICKOFF RETURNS (Based on Average) Joe Arenas .34.4 Abe Woodson .29.4
1952 1953 1984 1987 1989 2011	SCORING Gordy Soltau .94 Gordy Soltau .114 Ray Wersching .131 Jerry Rice .138 Mike Cofer .136 David Akers .166* KICKOFF RETURNS (Based on Average) Joe Arenas .34.4 Abe Woodson .29.4 Abe Woodson .31.3
1952 1953 1984 1987 1989 2011 1953 1959 1962	SCORING Gordy Soltau .94 Gordy Soltau .114 Ray Wersching .131 Jerry Rice .138 Mike Cofer .136 David Akers .166* KICKOFF RETURNS (Based on Average) Joe Arenas .34.4 Abe Woodson .29.4
1952 1953 1984 1987 1989 2011 1953 1959 1962 1963	SCORING Gordy Soltau .94 Gordy Soltau .114 Ray Wersching .131 Jerry Rice .138 Mike Cofer .136 David Akers .166* KICKOFF RETURNS (Based on Average) Joe Arenas .34.4 Abe Woodson .29.4 Abe Woodson .31.3 Abe Woodson .32.2 FIELD GOALS MADE
1952 1953 1984 1987 1989 2011 1953 1959 1962 1963	SCORING Gordy Soltau .94 Gordy Soltau .114 Ray Wersching .131 Jerry Rice .138 Mike Cofer .136 David Akers .166* KICKOFF RETURNS (Based on Average) Joe Arenas .34.4 Abe Woodson .29.4 Abe Woodson .31.3 Abe Woodson .32.2 FIELD GOALS MADE Tommy Davis .19
1952 1953 1984 1987 1989 2011 1953 1959 1962 1963	SCORING Gordy Soltau .94 Gordy Soltau .114 Ray Wersching .131 Jerry Rice .138 Mike Cofer .136 David Akers .166* KICKOFF RETURNS (Based on Average) Joe Arenas .34.4 Abe Woodson .29.4 Abe Woodson .31.3 Abe Woodson .32.2 FIELD GOALS MADE Tommy Davis .19 David Akers .44*
1952 1953 1984 1987 1989 2011 1953 1959 1962 1963	SCORING Gordy Soltau .94 Gordy Soltau .114 Ray Wersching .131 Jerry Rice .138 Mike Cofer .136 David Akers .166* KICKOFF RETURNS (Based on Average) Joe Arenas .34.4 Abe Woodson .29.4 Abe Woodson .31.3 Abe Woodson .32.2 FIELD GOALS MADE Tommy Davis .19 David Akers .44* PUNT RETURNS (Based on Yards)
1952 1953 1984 1987 1989 2011 1953 1959 1962 1963	SCORING Gordy Soltau .94 Gordy Soltau .114 Ray Wersching .131 Jerry Rice .138 Mike Cofer .136 David Akers .166* KICKOFF RETURNS (Based on Average) Joe Arenas .34.4 Abe Woodson .29.4 Abe Woodson .31.3 Abe Woodson .32.2 FIELD GOALS MADE Tommy Davis .19 David Akers .44* PUNT RETURNS (Based on Yards) Abe Woodson .174
1952 1953 1984 1987 1989 2011 1953 1959 1962 1963	SCORING Gordy Soltau .94 Gordy Soltau .114 Ray Wersching .131 Jerry Rice .138 Mike Cofer .136 David Akers .166* KICKOFF RETURNS (Based on Average) Joe Arenas .34.4 Abe Woodson .29.4 Abe Woodson .31.3 Abe Woodson .32.2 FIELD GOALS MADE Tommy Davis .19 David Akers .44* PUNT RETURNS (Based on Yards) Abe Woodson .174 John Taylor .556
1952 1953 1984 1987 1989 2011 1953 1959 1962 1963 1960 2011	SCORING Gordy Soltau .94 Gordy Soltau .114 Ray Wersching .131 Jerry Rice .138 Mike Cofer .136 David Akers .166* KICKOFF RETURNS (Based on Average) Joe Arenas .34.4 Abe Woodson .29.4 Abe Woodson .31.3 Abe Woodson .32.2 FIELD GOALS MADE Tommy Davis .19 David Akers .44* PUNT RETURNS (Based on Yards) Abe Woodson .174 John Taylor .556 INTERCEPTIONS
1952 1953 1984 1987 1989 2011 1953 1959 1962 1963 2011 1960 2011	SCORING Gordy Soltau .94 Gordy Soltau .114 Ray Wersching .131 Jerry Rice .138 Mike Cofer .136 David Akers .166* KICKOFF RETURNS (Based on Average) Joe Arenas .34.4 Abe Woodson .29.4 Abe Woodson .31.3 Abe Woodson .32.2 FIELD GOALS MADE Tommy Davis .19 David Akers .44* PUNT RETURNS (Based on Yards) Abe Woodson .174 John Taylor .556 INTERCEPTIONS Dave Baker .10
1952 1953 1984 1987 1989 2011 1953 1959 1962 1963 1960 2011	SCORING Gordy Soltau .94 Gordy Soltau .114 Ray Wersching .131 Jerry Rice .138 Mike Cofer .136 David Akers .166* KICKOFF RETURNS (Based on Average) Joe Arenas .34.4 Abe Woodson .29.4 Abe Woodson .31.3 Abe Woodson .32.2 FIELD GOALS MADE Tommy Davis .19 David Akers .44* PUNT RETURNS (Based on Yards) Abe Woodson .174 John Taylor .556 INTERCEPTIONS

*NFL Record #Shared NFL Lead

ROOKIE SEASON RECORDS

YEAR 1974 2005

YEAR

YEAR 1998

YEAR

YEAR 2004

YEAR 2004

YEAR 1959

*minimum of 20 punts

			KU	JN	IE S	EASUN	RECU	ΚL	15		
	F	RUSHING ATTEMPTS			REC	EIVING TOUCHDO	WNS		P.A	ASSES INTERCEPTE	D
<u>NO</u>	<u>ATT</u>	<u>PLAYER</u>	YEAR	<u>NO</u>	TD	PLAYER	YEAR	NO	INT	<u>PLAYER</u>	YE
1.	191	Vic Washington	1971	1. 2t.	8 5	Dave Parks Jimmy Thomas	1964 1969	1. 2.	15 11	Tom Owen Alex Smith	1 2
2. 3.	189 174	Ken Willard Wilbur Jackson	1965 1974	۷۱.	5	R.C. Owens	1957	3.	7	Steve Spurrier	1
3. 4.	171	Earl Cooper	1974	4t.	4	Terrell Owens	1996	4.	6	Earl Morrall	19
5.	129	John H. Johnson	1954		4	J.J. Stokes	1995	5t.	5	Dennis Morrison	1
6.	127	Frank Gore	2005		4	Roger Craig	1983	71	5	George Mira	19
7.	125	Kevan Barlow	2001		4 4	Earl Cooper Vic Washington	1980 1971	7t.	4 4	Jim Druckenmiller Scott Bull	1: 1:
8. 9.	109 98	Don Lisbon Hugh McElhenny	1963 1952		4	Ken Willard	1965		4	Billy Kilmer	1
10.	96	Billy Kilmer	1961		4	Carroll Hardy	1955	10.	3	John Brodie	1
		DUCHING VARRE			Þ	ASSES COMPLETE	in .			PUNT RETURNS	
NO	YDS	RUSHING YARDS PLAYER	YEAR	NO	COMP	PLAYER	YEAR	NO	RET	PLAYER	YE
1.	811	Vic Washington	1971	1.	88	Tom Owen	1974	1.	47	R.W. McQuarters	1
2.	778	Ken Willard	1965	2.	84	Alex Smith	2005	2.	38	Don Griffin	1
3.	725	Roger Craig	1983	3.	38	Earl Morrall	1956	3. 4t.	35 22	Anthony Leonard	1
4. 5.	720 705	Earl Cooper Wilbur Jackson	1980 1974	4t.	23 23	Steve Spurrier George Mira	1967 1964	41.	22	Brandon Williams Ralph McGill	2 1
5. 6.	684	Hugh McElhenny	1974	6t.	21	Jim Druckenmiller	1997	6t.	21	Vinny Sutherland	2
7.	681	John H. Johnson	1954		21	Scott Bull	1976		21	Joe Arenas	1
8.	608	Frank Gore	2005		21	Dennis Morrison	1975	8.	20	Hugh McElhenny	1
9.	512	Kevan Barlow	2001	9. 10.	19 13	Billy Kilmer Joe Montana	1961 1979			UNIT DETUDNI VADD	^
10.	509	Billy Kilmer	1961	10.	13	Jue Montana	1979	NO		UNT RETURN YARD	
	RU	SHING TOUCHDOWNS	;			PASSING YARDS		<u>NO</u> 1.	<u>YDS</u> 406	PLAYER R.W. McQuarters	<u>YE</u> 1
NO	TD	PLAYER	YEAR	NO	YDS	PLAYER	YEAR	2.	377	Don Griffin	1
1.	10	Billy Kilmer	1961	1.	1,327	Tom Owen	1974	3.	293	Anthony Leonard	1
2.	9	John H. Johnson	1954	2.	875	Alex Smith	2005	4.	284	Hugh McElhenny	19
3.	8	Roger Craig	1983	3.	621	Earl Morrall	1956	5.	272	Joe Arenas	19
4t.	6	Hugh McElhenny	1952	4. 5.	331 286	George Mira Billy Kilmer	1964 1961	6.	219	Ralph McGill	1
6t.	6 5	William Floyd Ken Willard	1994 1965	6.	252	Scott Bull	1976		PIINT	RETURN TOUCHDO	WNS
ot.	5	Dicky Moegle	1955	7.	239	Jim Druckenmiller	1997	NO	TD	PLAYER	Y
8t.	4	Kevan Barlow	2001	8.	227	Dennis Morrison	1974	1t.	1	Otis Amey	
9t.	3	Frank Gore	2005	9. 10.	211 160	Steve Spurrier John Brodie	1967 1957		1	R.W. McQuarters	
	3 3	Earl Cooper Delvin Williams	1980 1974	10.	100	JUIII DI UUIE	1937		1	Don Griffin	
	3	Vic Washington	1974		ΡΔ	SSING TOUCHDOV	/NS		1 1	Dana McLemore	
	3	J.D. Smith	1958	NO	TD	PLAYER	YEAR		1	Anthony Leonard Manfred Moore	
				1.	10	Tom Owen	1974		i	Hugh McElhenny	
		RECEPTIONS		2t.	2	Scott Bull	1976				
<u>NO</u>	REC	PLAYER	YEAR		2 2	George Mira John Brodie	1964 1957		P	UNTING ATTEMPTS	
1. 2.	83 51	Earl Cooper Gene Washington	1980 1969	5t.	1	Alex Smith	2005	<u>NO</u>	ATT	<u>PLAYER</u>	YE
3.	49	Jerry Rice	1985	"	i	Jim Druckenmiller	1997	1.	96	Andy Lee Tom Wittum	2
4t.	48	Michael Crabtree	2009		1	Bill Musgrave	1991	2. 3.	79 78	Barry Helton	19 19
		Roger Craig	1983		1	Joe Montana	1979	4.	77	Jim Miller	1
6. 7	40	Eric Johnson	2001		1 1	Dennis Morrison Bob Waters	1974 1960	5.	73	Steve Spurrier	1
7. 8t.	38 36	J.J. Stokes Dave Parks	1995 1964		i	Earl Morrall	1956				
01.	36	Vic Washington	1971							PUNTING YARDS	
10.	35	Terrell Owens	1996		P	ASSES ATTEMPTE		<u>NO</u> 1.	<u>YDS</u> 3,990	PLAYER Andy Lee	<u>YE</u> 2
		DESERVING VARDS		<u>NO</u>	ATT	PLAYER	YEAR	2.	3,455	Tom Wittum	1
		RECEIVING YARDS		1. 2.	184 165	Tom Owen Alex Smith	1974 2005	3.	3,152	Jim Miller	19
<u>NO</u>	<u>YDS</u>	PLAYER Jarry Diag	YEAR	3.	78	Earl Morrall	1956	4.	3,069	Barry Helton	19
1. 2.	927 711	Jerry Rice Gene Washington	1985 1969	4.	53	George Mira	1964	5.	2,813	Jason Baker	20
3.	703	Dave Parks	1964	5.	52	Jim Druckenmiller	1997			UNTING AVERAGE*	
4.	625	Michael Crabtree	2009	6.	51	Dennis Morrison	1974	No.		PUNTING AVERAGE*	
5.	567	Earl Cooper	1980	7. 8.	50 48	Steve Spurrier Scott Bull	1967 1976	<u>NO</u>	<u>AVG</u> 45.7	PLAYER Tommy Davis	<u>YE</u> 1:
6. 7.	520 517	Terrell Owens	1996	9.	48 34	Billy Kilmer	1976	1. 2.	43.7 43.7	Tom Wittum	19
7. 8.	517 402	J.J. Stokes Alex Loyd	1995 1950	10.	23	Joe Montana	1979	3.	41.6	Andy Lee	2
9.	395	R.C. Owens	1957				. 3. 2	4.	40.9	Jim Miller	19
10.	367	Hugh McElhenny	1952	1				5.	40.7	Jason Baker	20
		•		1						*minimum	ot 20 pu

Farewell Candlestick San Francisco 49ers

ROOKIE SEASON RECORDS (CONT.)

KICKOFF RETURNS							
<u>NO</u>	RET	<u>PLAYER</u>	YEAR				
1.	50	Vinny Sutherland	2001				
2.	41	James Owens	1979				
3.	41	Dexter Carter	1971				
4.	33	Vic Washington	1990				
5t.	26	Rasheed Marshall	2005				
	26	Anthony Leonard	1976				
7.	21	Joe Arenas	1951				
	KICKOFF RETURN YARDS						

KICKOFF RETURN YARDS							
<u>NO</u>	<u>YDS</u>	<u>PLAYER</u>	YEAR				
1.	1,140	Vinny Sutherland	2001				
2.	1,002	James Owens	1979				
3.	858	Vic Washington	1971				
4.	783	Dexter Carter	1990				
5.	553	Anthony Leonard	1976				
6.	542	Joe Arenas	1951				

	KICKOFF RETURN TOUCHDOWNS						
NO	TD	PLAYER	YEAR				
1t.	1	Amos Lawrence	1981				
	1	James Owens	1979				
	1	Dave Williams	1977				

INTERCEPTIONS						
NO	<u>INT</u>	PLAYER	YEAR			
1.	7	Ronnie Lott	1981			
2t.	6	Tim McKyer	1986			
	6	Dicky Moegle	1955			
4t.	5	Kermit Alexander	1963			
	5	Jimmy Johnson	1961			
	5	Dave Baker	1959			
	5	Fred Bruney	1953			
	5	Jim Powers	1950			

	INTER	CEPTION RETURN	YARDS
NO	YDS	PLAYER	YEAR
1.	138	Alvin Randolph	1967
2.	117	Ronnie Lott	1981
3.	116	Jimmy Johnson	1961
4.	81	Todd Shell	1984
5.	77	Rex Berry	1951
		•	

INT	ERCEF	TION RETURN TO	OUCHDOWNS
NO	TD	PLAYER	YEAR
1.	3	Ronnie Lott	1981
2t.	1	Tim McKyer	1986
	1	Bill Belk	1968
	1	Alvin Randolph	1966

TOTAL TOUCHDOWNS				
TD	PLAYER	YEAR		
12	Roger Craig	1983		
10	Billy Kilmer	1961		
10	Hugh McElhenny	1952		
9	Earl Cooper	1980		
9	Ken Willard	1965		
9	John H. Johnson	1954		
	TD 12 10 10 9 9	TD PLAYER 12 Roger Craig 10 Billy Kilmer 10 Hugh McElhenny 9 Earl Cooper 9 Ken Willard		

TUTAL PUINTS				
PTS	PLAYER	YEAR		
105	Doug Brien	1994		
103	Wade Richey	1997		
72	Roger Craig	1983		
	105 103	105 Doug Brien 103 Wade Richey		

	JACKS					
<u>10</u>	SACKS	PLAYER	YEAR			
1.	14.0	LB Aldon Smith	2011			
2.	12.0	DT Charles Haley	1986			
3.	10.5	DT Dana Stubblefield	1993			
4.	6.5	DE Andre Carter	2001			

LA Rams

Car.

ROOKIE SINGLE GAME RECORDS

5t.

147

147

RUSHING YARDS				
YDS	PLAYER	DATE	OPPONENT	
170	Hugh McElhenny	10/5/52	Dal.	
134	Amp Lee	12/13/92	Min.	
131	Billy Kilmer	10/8/61	LA Rams	
125	Vic Washington	11/28/71	NYJ	
124	Dexter Carter	12/17/90	LA Rams	
124	John H. Johnson	11/20/54	Pit.	
118	Jimmy Thomas	12/6/69	Chi.	
108	Frank Gore	1/1/06	Hou.	
100	Ricky Watters	9/6/92	NYG	
	170 134 131 125 124 124 118 108	YDS 170 Hugh McElhenny 134 Amp Lee 131 Billy Kilmer 125 Vic Washington 124 Dexter Carter 124 John H. Johnson 118 Jimmy Thomas 108 Frank Gore	YDS PLAYER DATE 170 Hugh McElhenny 10/5/52 134 Amp Lee 12/13/92 131 Billy Kilmer 10/8/61 125 Vic Washington 11/28/71 124 Dexter Carter 12/17/90 124 John H. Johnson 11/20/54 118 Jimmy Thomas 12/6/69 108 Frank Gore 1/1/06	

RUSHING TOUCHDOWNS					
NO	TD	PLAYER	DATE	<u>OPPONENT</u>	
1.	4	Billy Kilmer	10/15/61	Min.	
2t.	3	Ricky Watters	10/18/92	Atl.	
	3	Roger Craig	12/4/83	TB	

RECEPTIONS				
NO	REC	PLAYER	DATE	OPPONENT
1t.	10	Jerry Rice	12/9/85	LA Rams
	10	Earl Cooper	9/7/80	NO
3.	9	Earl Cooper	9/14/80	StL
4t.	8	Earl Cooper	10/26/80	TB
	8	Earl Cooper	10/19/80	LA Rams
	8	Monty Stickles	9/25/60	NYG

RECEIVING YARDS				
NO	<u>YDS</u>	PLAYER	DATE	<u>OPPONENT</u>
1.	241	Jerry Rice	12/9/85	LA Rams
2.	146	Dave Parks	10/25/64	Min.
3.	131	Aaron Thomas	11/19/61	Chi.
4.	125	Clyde Conner	12/8/56	GB
5.	123	Monty Stickles	9/25/60	NYG
		-		

		TOTAL TOUC	HDOWNS	
NO	TD	<u>PLAYER</u>	DATE	<u>OPPONENT</u>
1.	4	Billy Kilmer	10/15/61	Min.
2.	3	Roger Craig	12/4/83	TB
		PUNT RETUR	RN YARDS	
<u>NO</u>	<u>YDS</u>	<u>PLAYER</u>	DATE	<u>OPPONENT</u>
1.	141	Anthony Leonard	10/17/76	NO
2.	133	Bruce Taylor	11/15/70	Houston
3.	125	Dana McLemore	1/2/83	LA Rams
4.	122	Hugh McElhenny	10/19/52	Chi.
5.	109	Ralph McGill	10/29/72	Atl.
		KICKOFF RETU	JRN YARDS	
<u>N0</u>	<u>YDS</u>	<u>PLAYER</u>	DATE	OPPONENT
1.	179	Vic Washington	11/14/71	NO
2.	172	LaMichael James	12/23/12	Sea.
3.	163	Jamal Willis	10/15/95	Ind.
4.	159	Doug Cunningham	10/22/67	NO
	4 4 7	D 14.1	10/0/00	

	INTERCEPTIONS					
NO	INT	PLAYER	DATE	OPPONENT		
1t.	2	Tim McKyer	12/19/86	LA Rams		
	2	Ronnie Lott	10/11/81	Det.		
	2	Carlton Williamson	11/29/81	NYG		
	2	Ricky Churchman	11/30/80	NE		
	2	Jimmy Johnson	11/5/61	Det.		
	2	Dicky Moegle	10/23/55	Chi.		
	2	Rex Berry	10/21/51	Chi.		
	2	Jimmy Powers	10/22/50	Det.		

12/2/82

11/18/01

Dana McLemore

Vinny Sutherland

ROOKIE HIGHLIGHTS

LONG RUNS FROM SCRIMMAGE					
PPONENT	DATE				
at Dal.	10/5/52				
Dal.	10/26/52				
Chi.	12/6/69				
at Atl.	10/14/90				
at Was.	10/23/05				
	PPONENT at Dal. Dal. Chi. at Atl.				

LONG RECEPTIONS				
NO	YDS	PLAYER	<u>OPPONENT</u>	DATE
1.	83t	Dave Parks	at LA Rams	10/18/64
2.	80t	Dave Parks	Min.	10/25/64
3.	79t	Dave Parks	at Min.	11/8/64
4.	78	Keith Henderson	Atl.	11/12/89
	78t	Carroll Hardy	Det.	10/30/55

LONG PUNTS				
YDS	PLAYER	<u>OPPONENT</u>	DATE	
86	Larry Barnes	Chi.	9/29/57	
81	Andy Lee	at TB	11/21/04	
71	Tommy Davis	Chi.	10/25/59	
70	Chad Stanley	at Jac.	9/12/99	
65	Jim Miller	at NYJ	9/21/80	
	86 81 71 70	YDS PLAYER 86 Larry Barnes 81 Andy Lee 71 Tommy Davis 70 Chad Stanley	YDS 86PLAYER Larry BarnesOPPONENT Chi.81Andy Lee 71at TB71Tommy Davis Chad StanleyChi.70Chad Stanleyat Jac.	

	LONG PUNT RETURNS				
<u>NO</u>	<u>YDS</u>	<u>PLAYER</u>	<u>OPPONENT</u>	DATE	
1.	94t	Hugh McElhenny	Chi.	10/16/52	
2.	93t	Dana McLemore	LA Rams	1/2/83	
3.	88t	Manfred Moore	Atl.	11/24/74	
4.	76t	Don Griffin	Atl.	11/23/86	
	76	Bruce Taylor	at Chi.	11/8/70	

LONG KICKOFF RETURNS				
NO	YDS	<u>PLAYER</u>	<u>OPPONENT</u>	DATE
1.	94	Doug Cunningham	NO	11/22/67
2.	92t	Amos Lawrence	LA Rams	11/22/81
3.	85t	James Owens	Den.	11/18/79
4.	80t	Dave Williams	at Min.	12/4/77
5.	74	Vic Washington	NE	10/31/71

	ozi /illioo zawik	onee Ernam	11/22/01	
3.	85t James Owe	ns Den	. 11/18/79	
4.	80t Dave Willian	ns at Min	. 12/4/77	
5.	74 Vic Washing			
٥.	7 1 VIO Waoming	111	10/01/11	
	<u>100-</u>	YARD RUSHING GAMI	<u>ES</u>	
	<u>Player</u>	Game(s)	YDS (ATT-LG-TD)	
1.	Hugh McElhenny	at Dal. Texans (10/5/52)	170 (7-89t-1)	
2.	Joe Perry**	vs. Bal. (10/29/50)	142 (16–49–0)	
3.	Joe Perry**	vs. GB (12/10/50)	135 (9-78t-1)	
4.	Amp Lee	at Min. (12/13/92)	134 (23–43–1)	
5.	Billy Kilmer	vs. LA Rams (10/8/61)	131 (19–26–2)	
6.	Vic Washington	at NYJ (11/28/71)	125 (27–20–1)	
7.	Dexter Carter	at LA Rams (12/17/90)	124 (13-74t-1)	
	John Henry Johnson	at Pit. (11/20/54)	124 (17-24t-1)	
9.	Jimmy Thomas	vs. Chi. (12/6/69)	118 (6–75t–1)	
10.	Billy Kilmer	at Min. (10/15/61)	115 (20–21–4)	
11.	Ken Willard	at Min. (11/28/65)	113 (18–21–0)	
12.	Frank Gore	vs. Hou. (1/1/06)	108 (25–28–0)	
	Joe Arenas	vs. GB (12/9/51)	108 (12–14–2)	
14.	Billy Kilmer	at Det. (10/1/61)	103 (16–31–2)	
	Hugh McElhenny	at Chi. (10/19/52)	103 (12–25t–2)	
**player who was in his 1st NFL season, but had previous prof experience.				

		NG RETUNS OF FIE		EMPTS
	<u>YDS</u>	<u>PLAYER</u>	<u>OPPONENT</u>	<u>DATE</u>
1.	92t	Bruce Taylor	at NO	12/13/70
2.	62t	Johnny Jackson	at Dal.	10/15/89
		LONG COM	DIETIONS	
110	\/D.G			
	YDS	PLAYER	<u>OPPONENT</u>	DATE
1.	79t	George Mira	at Min.	11/8/64
2. 3.	68t	Tom Owen Tom Owen	at Chi.	11/17/74
3. 4.	53t 50t		Atl. NO	11/24/74
4.	50t 50	Harry Sydney Jim Powers	at Det.	11/15/87 10/8/50
	50	JIIII Powers	at bet.	10/8/50
		LONG INTERCER	TION RETURN	IS
NO	YDS	PLAYER	OPPONENT	DATE
1.	94t	Alvin Randolph	Chi.	12/11/66
2.	70t	Jason Webster	Atl.	11/19/00
	70	Bruce Taylor	GB	11/1/70
4.	63	Jimmy Johnson	GB	12/10/61
5.	53t	Todd Shell	at NO	11/25/84
		LONG FIEI		
<u>NO</u>	<u>YDS</u>	<u>PLAYER</u>	<u>OPPONENT</u>	<u>DATE</u>
1.	54	Steve Mike-Mayer	at LA Rams	11/9/75
2.	52	Jose Cortez	StL	9/23/01
3.	49	Jose Cortez	at NYJ	10/1/01
4.	48	Doug Brien	at NO	11/28/94
5.	47	Doug Brien	at LA Rams	9/18/94
		LONG FUMBI	E RETURNS	
NO	YDS	PLAYER	OPPONENT	DATE
1.	75t	Derrick Johnson	at Arz.	10/2/05
2.	34	Eric Davis	at LA Rams	12/17/90
3.	18	Ed Pine	at Min.	12/2/62
4.	17	Jamie Winborn	at NO	1/6/02
5.	16	Jack Capple	Min.	10/24/65

100-YARD RECEIVING GAMES				
<u>Player</u>	Game(s)	YDS (REC-TD)		
1. Jerry Rice	vs. LA Rams (12/9/85)	241 (10–1)		
2. Dave Parks	vs. Min. (10/25/64)	146 (5–1)		
3. Aaron Thomas	vs. Chi. (11/19/61)	131 (3–2)		
4. Clyde Conner	vs. GB (12/8/56)	125 (7-1)		
5. Monty Stickles	vs. NYG (9/25/60)	123 (8–0)		
6. Carroll Hardy	at GB (11/20/55)	122 (4–2)		
7. Bernie Casey	vs. GB (12/10/61)	118 (5–1)		
Hugh McElhenny	at NYG (11/9/52)	118 (4–0)		
9. Dave Parks	at LA Rams (10/18/64)	112 (3–1)		
10. Jerry Rice	vs. Dal. (12/22/85)	111 (7–0)		
11. Terrell Owens	vs. Car. (12/8/96)	110 (5–1)		
12. Alyn Beals**	vs. LA Rams (10/1/50)	106 (7-0)		
J.J. Stokes	at Atl. (12/24/95)	106 (5–1)		
14. Alex Loyd	at Cle. (11/12/50)	102 (5–0)		
Don Lisbon	vs. Dal. (11/10/63)	102 (5–2)		
**player who was in his 1st NFL season, but had previous prof experience.				

CAREER 100/300 YARD GAMES

	CAREER 100-YARD RUSHI	NG GAMES
NO	PLAYER	W-L-T
34	Frank Gore	27-7-0
20	Joe Perry	16-4-0
16	Garrison Hearst	15-1-0
14	Roger Craig	11-3-0
12	Hugh McElhenny	8-4-0
12	J.D. Smith	7-5-0
10	Wendell Tyler	8-2-0
10	Delvin Williams	5-5-0
9	Ricky Watters	8-1-0
9	Ken Willard	5-3-1
6	Charlie Garner	3-3-0
5	Kevan Barlow	2-3-0
4	Billy Kilmer	4-0-0
3	Wilbur Jackson	2-1-0
3	Paul Hofer	0-3-0
2	Joe Cribbs	2-0-0
2	Larry Schreiber	2-0-0
2	Maurice Hicks	2-0-0
1	Brian Westbrook	1-0-0
1	Joe Arenas	1-0-0
1	Dexter Carter	1-0-0
1	Lenvil Elliott	1-0-0
1	Keith Henderson	1-0-0
1	John Henry Johnson	1-0-0
1	Terry Kirby	1-0-0
1	Amp Lee	1-0-0
1	Gary Lewis	1-0-0
1	Verl Lillywhite	1-0-0
1	Lawrence Phillips	1-0-0
1	C.R. Roberts	1-0-0
1	Jimmy Thomas	1-0-0
1	Vic Washington	1-0-0
1	O.J. Simpson	0-1-0
1	Steve Young	0-1-0
187		140-46-1

	CAREER 300-YARD PASS	SING GAMES
NO	PLAYER	W-L-T
35	Joe Montana	26-9-0
28	Steve Young	21-7-0
14	Jeff Garcia	5-9-0
6	John Brodie	4-1-1
5	Y.A. Tittle	4-1-0
5	Steve DeBerg	0-5-0
3	Elvis Grbac	2-1-0
3	Alex Smith	1-2-0
2	Steve Bono	2-0-0
2	Jeff Kemp	1–1–0
2	Steve Spurrier	0-2-0
1	Colin Kaepernick	1-0-0
1	Troy Smith	1-0-0
1	Tim Rattay	1-0-0
1	George Mira	1-0-0
1	Tom Owen	1-0-0
1	J.T. O'Sullivan	1-0-0
1	Shaun Hill	0-1-0
1	Mike Moroski	0-1-0
113		72-40-1

	CAREER 100-YARD RECE	IVING GAMES
NO	PLAYER	W-L-T
66	Jerry Rice	46-20-0
25	Terrell Owens	15–10–0
17	Gene Washington	11–5–1
16	Dwight Clark	11–5–0
12	John Taylor	10-2-0
11	Freddie Solomon	5-6-0
11	Dave Parks	2–8–1
10	Gordy Soltau	5–5–0
9	Vernon Davis	4–5–0
9	Bernie Casey	3-4-2
9	Billy Wilson	3-4-2
8	R.C. Owens	5–2–1
7	Michael Crabtree	4–3–0
5	Monty Stickles	3–2–0
4	Paul Hofer	2-2-0
4	J.J. Stokes	2–2–0
3	J.R. Boone	2–1–0
3	Dick Witcher	2–1–0
3	Clinton McNeil	1–2–0
3	Ted Kwalick	0-2-1
3	Garrison Hearst	2–1–0
3	Brandon Lloyd	0-3-0
2	Isaac Bruce	1–1–0
2	Antonio Bryant	1-1-0
2	Clyde Conner	2-0-0
2	Roger Craig	2-0-0
2	John David Crow	1–1–0
2	Eric Johnson	1-1-0
2	Hugh McElhenny	1-1-0
1	Anguan Boldin	1-0-0
1	Joshua Morgan	0-1-0
1	Frank Gore	0-1-0
-	Danny Abramowicz	1-0-0
1	Arnaz Battle	0-1-0
1	Alyn Beals	0-1-0
1	Jimmy Cason	0-1-0
1	Curtis Conway	0-1-0
1	Charlie Garner	0-1-0
	Carroll Hardy	0-1-0
1	Jimmy Johnson	1-0-0
1	Brent Jones	1-0-0
1	Don Lisbon	1-0-0
1	Alex Loyd	0-1-0
1	Willie McGee	1-0-0
1	Jeff Moore	1-0-0
<u>_</u>	Renaldo Nehemiah	1-0-0
1	Joe Perry	0-1-0
1	Ted Popson	1-0-0
1	Tom Rathman	1-0-0
1	Mike Sherrard	0-1-0
1	J.D. Smith	1-0-0
1		1-0-0
1	Aaron Thomas	
1	Ricky Watters	1-0-0
1	Cedrick Wilson	0-1-0
	Mike Wilson	1-0-0
280		159-113-8

49ERS 300-YARD PASSERS

412 – Colin Kaepernick vs. GB	9/8/13 (27 of 39)
303 – Alex Smith vs. Buf.	10/7/12 (18 of 24)
356 - Troy Smith vs. StL	11/15/10 (17 of 28)
309 – Alex Smith vs. Phi.	10/10/10 (25 of 39)
310 – Alex Smith at Sea.	12/6/09 (27 of 45)
303 – Shaun Hill at Dal.	44 (00 (00 (04 . (00)
321 – J.T. O'Sullivan at Sea.	
417 – Tim Rattay vs. Arz.	
344 – Jeff Garcia at Cin.	
337 – Jeff Garcia at SD	11/17/02 (25 of 43)
305 – Jeff Garcia at Car.	
332 – Jeff Garcia at Atl.	40/44/04 (07 .5.44)
335 – Jeff Garcia vs. Atl.	9/9/01 (26 of 40)
402 – Jeff Garcia vs. Chi.	
305 – Jeff Garcia vs. NO	12/10/00 (25 of 38)
323 – Jeff Garcia at SD	12/3/00 (18 of 32)
307 – Jeff Garcia at Car.	
336 – Jeff Garcia at GB	10/15/00 (07 -5 10)
336 – Jeff Garcia vs. Oak.	10/8/00 (28 of 41)
373 – Jeff Garcia at Atl.	1/3/00 (26 of 34)
303 – Jeff Garcia at Car.	
437 – Jeff Garcia at Cin.	
309 – Steve Young at NO	10/11/98 (21 of 40)
342 – Steve Young at Atl.	44 (4 5 (00 (04 . 5 40)
331 – Steve Young vs. Ind.	
329 – Steve Young at Buf.	10/4/98 (23 of 38)
387 – Steve Young vs. Atl.	0/07/00 (00 -4 00)
303 – Steve Young at Was,	9/14/98 (21 of 32)
363 – Steve Young vs. NYJ	2/2/22/22
336 – Steve Young vs. Atl.	0/04/07/47 -4 04)
393 – Steve Young vs. Car.	
316 – Steve Young at Atl.	12/24/95 (31 of 44)
425 – Steve Young vs. Min.	
336 – Steve Young at Car.	12/10/95 (31 of 45)
382 – Elvis Grbac at Mia.	11/20/95 (31 of 41)
327 – Elvis Grbac at Car.	11/F/0F (0C of 07)
305 – Elvis Grbac at Dal.	11/12/95 (20 of 30)
348 – Steve Young at Det.	9/25/95 (27 of 44)
331 – Steve Young vs. Atl.	9/10/95 (27 of 40)
350 – Steve Young vs. Den.	12/17/94 (20 of 29)
304 – Steve Young at SD	
325 – Steve Young vs. LA Rams	
355 – Steve Young at LA Rams	0/40/04/04 -4 00/
308 – Steve Young vs. LA Raiders	
354 – Steve Young at Det.	
462 – Steve Young at LA Rams	
311 – Steve Young at TB	11/14/93 (23 of 29)
342 – Steve Young vs. Phi.	
399 – Steve Young vs. Atl.	10/18/92 (18 of 28)
449 – Steve Young vs. Buf,	9/13/92 (26 of 37)
338 – Steve Young vs. Chi.	12/23/91 (21 of 32)
347 – Steve Bono vs. NO	12/1/91 (27 of 41)
306 – Steve Bono at LA Rams	11/25/91 (18 of 33)
348 – Steve Young vs. Atl.	10/12/01 (22 of 20)
348 – Steve Young vs. SD	9/8/91 (26 of 36)
411 – Joe Montana at GB	11/4/90 (25 of 40)

476 – Joe Montana at Atl.	10/14/90 (32 of 49)
318 – Joe Montana at Hou,	10/7/90 (20 of 28)
398 – Joe Montana vs. Atl.	
390 – Joe Montana vs. Was,	9/16/90 (29 of 44)
458 – Joe Montana at LA Rams	12/11/89 (30 of 42)
325 – Joe Montana vs. GB	11/19/89 (30 of 42)
302 – Joe Montana vs. NO	11/6/89 (22 of 31)
428 – Joe Montana at Phi.	9/24/89 (25 of 34)
302 – Joe Montana at Sea.	9/25/88 (20 of 29)
343 – Joe Montana vs. Atl.	9/18/88 (32 of 48)
308 – Joe Montana at GB	12/6/87 (26 of 35)
342 – Joe Montana vs. Cle,	
304 – Joe Montana at TB	11/22/87 (29 of 45)
334 – Joe Montana vs. StL Cardinals	10/18/87 (31 of 39)
316 – Joe Montana at Pit,	9/13/87 (34 of 49)
441 – Joe Montana at Was,	11/17/86 (33 of 60)
332 – Mike Moroski at NO	11/2/86 (23 of 40)
359 – Jeff Kemp vs. Min.	10/12/86 (23 of 42)
332 – Jeff Kemp vs NO	9/21/86 (29 of 44)
OFO I Mantage at TD	9/7/86 (32 of 46)
356 – Joe Montana at TB 322 – Joe Montana vs. Dal.	12/22/85 (24 of 34)
354 – Joe Montana et NO	12/22/85 (24 01 34) 12/15/85 (25 of 38)
328 – Joe Montana vs. LA Rams 306 – Joe Montana at LA Rams	
429 – Joe Montana at LA Harris 429 – Joe Montana at Atl.	,
004 1 14 1 0:	10/6/85 (37 of 57)
	11/4/84 (27 of 42)
365 – Joe Montana at LA Rams	10/28/84 (21 of 31)
353 – Joe Montana at Hou,	10/21/84 (25 of 35)
381 – Joe Montana vs. Was,	9/10/84 (24 of 40)
358 – Joe Montana at LA Rams	10/23/83 (25 of 39)
316 – Joe Montana vs. LA Rams	10/9/83 (28 of 42)
341 – Joe Montana at StL Cardinals	9/18/83 (20 of 32)
356 – Joe Montana vs. SD	12/11/82 (31 of 46)
305 – Joe Montana vs. LA Rams	12/2/82 (26 of 37)
334 – Joe Montana vs. NO	11/28/82 (27 of 42)
408 – Joe Montana at StL Cardinals	11/21/82 (26 of 39)
336 – Joe Montana at Den.	9/19/82 (26 of 37)
345 – Steve DeBerg at Atl.	9/28/80 (32 of 51)
345 – Steve DeBerg vs. Atl.	12/16/79 (29 of 54)
348 – Steve DeBerg vs. Chi. Bears	10/28/79 (26 of 41)
306 – Steve DeBerg vs. Sea.	10/7/79 (31 of 40)
321 – Steve DeBerg at Hou,	
316 – Tom Owen at Chi.	11/17/74 (15 of 26)
320 – Steve Spurrier vs. Min.	
315 – Steve Spurrier at GB	11/5/72 (19 of 37)
317 – John Brodie at Chi.	11/8/70 (21 of 28)
301 – John Brodie vs. GB	12/1/68 (24 of 39)
324 – George Mira at Atl.	12/10/67 (20 of 34)
328 – John Brodie vs. GB	12/10/61 (19 of 29)
322 – John Brodie vs. Chi.	11/19/61 (11 of 19)
316 – Y.A. Tittle at Det.	10/16/55 (15 of 31)
371 – Y.A. Tittle vs. Bal.	12/13/53 (29 of 44)
301 – Y.A. Tittle at LA Rams	11/8/53 (18 of 32)
304 – Y.A. Tittle vs. Chi.	11/1/53 (25 of 43)
341 – Y.A. Tittle at NYG	11/9/52 (16 of 29)

49ERS 100-YARD RUSHERS SINCE 1970

101 – Frank Gore vs. Arz.	10/13/13 (25 carries)
153 – Frank Gore at StL	9/26/13 (20 carries)
131 – Frank Gore vs. Sea.	10/18/12 (16 carries)
106 – Frank Gore vs. Buf.	10/7/12 (14 carries)
112 – Frank Gore at GB	9/9/12 (16 carries)
107 – Frank Gore at Was.	11/6/11 (19 carries)
134 – Frank Gore vs. Cle.	10/30/11 (31 carries)
141 – Frank Gore at Det.	10/16/11 (15 carries)
125 – Frank Gore vs. TB	10/9/11 (20 carries)
127 – Frank Gore at Phi.	10/2/11 (15 carries)
136 – Brian Westbrook at Arz.	11/29/10 (23 carries)
118 - Frank Gore vs. Den. (London)	
102 – Frank Gore at Car.	10/24/10 (19 carries)
149 – Frank Gore vs. Oak.	10/17/10 (25 carries)
112 – Frank Gore vs. NO	9/20/10 (20 carries)
107 – Frank Gore at StL	1/3/10 (23 carries)
107 – Frank Gore at Phi.	12/20/09 (16 carries)
167 – Frank Gore vs. Arz.	
	12/14/09 (25 carries)
104 – Frank Gore vs. Chi.	11/12/09 (25 carries)
207 – Frank Gore vs. Sea.	9/20/09 (16 carries)
106 - Frank Gore vs. StL	11/16/08 (18 carries)
101 – Frank Gore vs. Phi.	10/12/08 (19 carries)
130 – Frank Gore vs. Det.	9/21/08 (27 carries)
138 – Frank Gore vs. Cin.	12/15/07 (29 carries)
116 – Frank Gore at Arz.	11/25/07 (21 carries)
153 – Frank Gore at Den.	12/31/06 (31 carries)
130 – Frank Gore vs. GB	12/10/06 (18 carries)
144 – Frank Gore at Sea.	12/14/06 (29 carries)
134 – Frank Gore at StL	11/26/06 (21 carries)
	, ,
212 – Frank Gore vs. Sea.	11/19/06 (24 carries)
159 – Frank Gore at Det.	11/12/06 (22 carries)
111 – Frank Gore at Chi.	10/29/06 (12 carries)
104 F 0. In	•
134 – Frank Gore VS. Uak.	10/8/06 (2/ carries)
134 – Frank Gore vs. Oak.	10/8/06 (27 carries)
127 – Frank Gore vs. StL	9/17/06 (29 carries)
127 – Frank Gore vs. StL 108 – Frank Gore vs. Hou	9/17/06 (29 carries) 1/1/06 (25 carries)
127 – Frank Gore vs. StL 108 – Frank Gore vs. Hou 109 – Maurice Hicks at StL	9/17/06 (29 carries) 1/1/06 (25 carries) 12/24/05 (10 carries)
127 – Frank Gore vs. StL 108 – Frank Gore vs. Hou	9/17/06 (29 carries) 1/1/06 (25 carries)
127 – Frank Gore vs. StL 108 – Frank Gore vs. Hou 109 – Maurice Hicks at StL	9/17/06 (29 carries) 1/1/06 (25 carries) 12/24/05 (10 carries)
127 – Frank Gore vs. StL 108 – Frank Gore vs. Hou 109 – Maurice Hicks at StL 101 – Kevan Barlow vs. TB 103 – Kevan Barlow at NE	9/17/06 (29 carries) 1/1/06 (25 carries) 12/24/05 (10 carries) 10/30/05 (26 carries) 1/2/05 (25 carries)
127 – Frank Gore vs. StL 108 – Frank Gore vs. Hou 109 – Maurice Hicks at StL 101 – Kevan Barlow vs. TB 103 – Kevan Barlow at NE 139 – Maurice Hicks at Arz.	9/17/06 (29 carries) 1/1/06 (25 carries) 12/24/05 (10 carries) 10/30/05 (26 carries) 1/2/05 (25 carries) 12/12/04 (34 carries)
127 – Frank Gore vs. StL 108 – Frank Gore vs. Hou 109 – Maurice Hicks at StL 101 – Kevan Barlow vs. TB 103 – Kevan Barlow at NE 139 – Maurice Hicks at Arz. 114 – Kevan Barlow at NO	9/17/06 (29 carries) 1/1/06 (25 carries) 12/24/05 (10 carries) 10/30/05 (26 carries) 1/2/05 (25 carries) 12/12/04 (34 carries) 9/19/04 (20 carries)
127 – Frank Gore vs. StL 108 – Frank Gore vs. Hou 109 – Maurice Hicks at StL 101 – Kevan Barlow vs. TB 103 – Kevan Barlow at NE 139 – Maurice Hicks at Arz. 114 – Kevan Barlow at NO 154 – Kevan Barlow at Phi.	9/17/06 (29 carries) 1/1/06 (25 carries) 12/24/05 (10 carries) 10/30/05 (26 carries) 1/2/05 (25 carries) 12/12/04 (34 carries) 9/19/04 (20 carries) 12/21/03 (30 carries)
127 – Frank Gore vs. StL 108 – Frank Gore vs. Hou 109 – Maurice Hicks at StL 101 – Kevan Barlow vs. TB 103 – Kevan Barlow at NE 139 – Maurice Hicks at Arz. 114 – Kevan Barlow at NO 154 – Kevan Barlow at Phi. 154 – Kevan Barlow vs. Arz.	9/17/06 (29 carries) 1/1/06 (25 carries) 12/24/05 (10 carries) 10/30/05 (26 carries) 1/2/05 (25 carries) 12/12/04 (34 carries) 9/19/04 (20 carries) 12/21/03 (30 carries) 12/7/03 (18 carries)
127 – Frank Gore vs. StL 108 – Frank Gore vs. Hou 109 – Maurice Hicks at StL 101 – Kevan Barlow vs. TB 103 – Kevan Barlow at NE 139 – Maurice Hicks at Arz. 114 – Kevan Barlow at NO 154 – Kevan Barlow at Phi.	9/17/06 (29 carries) 1/1/06 (25 carries) 12/24/05 (10 carries) 10/30/05 (26 carries) 1/2/05 (25 carries) 12/12/04 (34 carries) 9/19/04 (20 carries) 12/21/03 (30 carries) 12/77/03 (18 carries) 10/19/03 (20 carries)
127 – Frank Gore vs. StL 108 – Frank Gore vs. Hou 109 – Maurice Hicks at StL 101 – Kevan Barlow vs. TB 103 – Kevan Barlow at NE 139 – Maurice Hicks at Arz. 114 – Kevan Barlow at NO 154 – Kevan Barlow at Phi. 154 – Kevan Barlow vs. Arz.	9/17/06 (29 carries) 1/1/06 (25 carries) 12/24/05 (10 carries) 10/30/05 (26 carries) 1/2/05 (25 carries) 12/12/04 (34 carries) 9/19/04 (20 carries) 12/21/03 (30 carries) 12/7/03 (18 carries)
127 – Frank Gore vs. StL 108 – Frank Gore vs. Hou 109 – Maurice Hicks at StL 101 – Kevan Barlow vs. TB 103 – Kevan Barlow at NE 139 – Maurice Hicks at Arz. 114 – Kevan Barlow at NO 154 – Kevan Barlow at Phi. 154 – Kevan Barlow vs. Arz. 117 – Garrison Hearst vs. TB 124 – Garrison Hearst vs. Sea.	9/17/06 (29 carries) 1/1/06 (25 carries) 12/24/05 (10 carries) 10/30/05 (26 carries) 1/2/05 (25 carries) 12/12/04 (34 carries) 9/19/04 (20 carries) 12/21/03 (30 carries) 12/7/03 (18 carries) 10/19/03 (20 carries) 12/1/02 (31 carries)
127 – Frank Gore vs. StL 108 – Frank Gore vs. Hou 109 – Maurice Hicks at StL 101 – Kevan Barlow vs. TB 103 – Kevan Barlow at NE 139 – Maurice Hicks at Arz. 114 – Kevan Barlow at NO 154 – Kevan Barlow at Phi. 154 – Kevan Barlow vs. Arz. 117 – Garrison Hearst vs. TB 124 – Garrison Hearst vs. Sea. 116 – Garrison Hearst vs. StL	9/17/06 (29 carries) 1/1/06 (25 carries) 1/2/24/05 (10 carries) 10/30/05 (26 carries) 1/2/05 (25 carries) 12/12/04 (34 carries) 9/19/04 (20 carries) 12/21/03 (30 carries) 12/7/03 (18 carries) 10/19/03 (20 carries) 12/1/02 (31 carries) 10/6/02 (13 carries)
127 – Frank Gore vs. StL 108 – Frank Gore vs. Hou 109 – Maurice Hicks at StL 101 – Kevan Barlow vs. TB 103 – Kevan Barlow at NE 139 – Maurice Hicks at Arz. 114 – Kevan Barlow at NO 154 – Kevan Barlow at Phi. 154 – Kevan Barlow vs. Arz. 117 – Garrison Hearst vs. TB 124 – Garrison Hearst vs. Sea. 116 – Garrison Hearst vs. StL 103 – Garrison Hearst vs. Mia.	9/17/06 (29 carries) 1/1/06 (25 carries) 1/1/06 (25 carries) 12/24/05 (10 carries) 10/30/05 (26 carries) 1/2/05 (25 carries) 12/12/04 (34 carries) 9/19/04 (20 carries) 12/21/03 (30 carries) 12/7/03 (18 carries) 10/19/03 (20 carries) 12/1/02 (31 carries) 10/6/02 (13 carries) 12/16/01 (26 carries)
127 - Frank Gore vs. StL 108 - Frank Gore vs. Hou 109 - Maurice Hicks at StL 101 - Kevan Barlow vs. TB 103 - Kevan Barlow at NE 139 - Maurice Hicks at Arz. 114 - Kevan Barlow at NO 154 - Kevan Barlow at Phi. 154 - Kevan Barlow vs. Arz. 117 - Garrison Hearst vs. TB 124 - Garrison Hearst vs. Sea. 116 - Garrison Hearst vs. StL 103 - Garrison Hearst vs. Mia. 124 - Garrison Hearst vs. Buf	9/17/06 (29 carries) 1/1/06 (25 carries) 1/1/06 (25 carries) 12/24/05 (10 carries) 10/30/05 (26 carries) 1/2/05 (25 carries) 12/12/04 (34 carries) 9/19/04 (20 carries) 12/21/03 (30 carries) 12/7/03 (18 carries) 10/19/03 (20 carries) 12/1/02 (31 carries) 10/6/02 (13 carries) 12/16/01 (26 carries) 12/2/01 (25 carries)
127 - Frank Gore vs. StL 108 - Frank Gore vs. Hou 109 - Maurice Hicks at StL 101 - Kevan Barlow vs. TB 103 - Kevan Barlow at NE 139 - Maurice Hicks at Arz. 114 - Kevan Barlow at NO 154 - Kevan Barlow at Phi. 154 - Kevan Barlow vs. Arz. 117 - Garrison Hearst vs. TB 124 - Garrison Hearst vs. StL 103 - Garrison Hearst vs. Mia. 124 - Garrison Hearst vs. Buf 106 - Garrison Hearst vs. Buf	9/17/06 (29 carries) 1/1/06 (25 carries) 1/1/06 (25 carries) 12/24/05 (10 carries) 10/30/05 (26 carries) 1/2/05 (25 carries) 12/12/04 (34 carries) 9/19/04 (20 carries) 12/21/03 (30 carries) 12/7/03 (18 carries) 10/19/03 (20 carries) 12/1/02 (31 carries) 10/6/02 (13 carries) 12/16/01 (26 carries) 12/2/01 (25 carries) 11/25/01 (12 carries)
127 – Frank Gore vs. StL 108 – Frank Gore vs. Hou 109 – Maurice Hicks at StL 101 – Kevan Barlow vs. TB 103 – Kevan Barlow at NE 139 – Maurice Hicks at Arz. 114 – Kevan Barlow at NO 154 – Kevan Barlow at Phi. 154 – Kevan Barlow vs. Arz. 117 – Garrison Hearst vs. TB 124 – Garrison Hearst vs. StL 103 – Garrison Hearst vs. StL 103 – Garrison Hearst vs. Buf 106 – Garrison Hearst vs. Buf 106 – Garrison Hearst vs. NO	9/17/06 (29 carries) 1/1/06 (25 carries) 1/1/06 (25 carries) 12/24/05 (10 carries) 10/30/05 (26 carries) 1/2/05 (25 carries) 12/12/04 (34 carries) 9/19/04 (20 carries) 12/21/03 (30 carries) 12/7/03 (18 carries) 10/19/03 (20 carries) 12/1/02 (31 carries) 10/6/02 (13 carries) 12/16/01 (26 carries) 12/2/01 (25 carries) 11/25/01 (12 carries) 11/11/01 (17 carries)
127 - Frank Gore vs. StL 108 - Frank Gore vs. Hou 109 - Maurice Hicks at StL 101 - Kevan Barlow vs. TB 103 - Kevan Barlow at NE 139 - Maurice Hicks at Arz. 114 - Kevan Barlow at NO 154 - Kevan Barlow at Phi. 154 - Kevan Barlow vs. Arz. 117 - Garrison Hearst vs. TB 124 - Garrison Hearst vs. StL 103 - Garrison Hearst vs. Mia. 124 - Garrison Hearst vs. Buf 106 - Garrison Hearst vs. Buf	9/17/06 (29 carries) 1/1/06 (25 carries) 1/1/06 (25 carries) 12/24/05 (10 carries) 10/30/05 (26 carries) 1/2/05 (25 carries) 12/12/04 (34 carries) 9/19/04 (20 carries) 12/21/03 (30 carries) 12/7/03 (18 carries) 10/19/03 (20 carries) 12/1/02 (31 carries) 10/6/02 (13 carries) 12/16/01 (26 carries) 12/2/01 (25 carries) 11/25/01 (12 carries)
127 - Frank Gore vs. StL 108 - Frank Gore vs. Hou 109 - Maurice Hicks at StL 101 - Kevan Barlow vs. TB 103 - Kevan Barlow at NE 139 - Maurice Hicks at Arz. 114 - Kevan Barlow at NO 154 - Kevan Barlow vs. Arz. 117 - Garrison Hearst vs. TB 124 - Garrison Hearst vs. StL 103 - Garrison Hearst vs. StL 103 - Garrison Hearst vs. Buf 106 - Garrison Hearst vs. Buf 106 - Garrison Hearst vs. NO 107 - Charlie Garner vs. KC	9/17/06 (29 carries) 1/1/06 (25 carries) 1/1/06 (25 carries) 12/24/05 (10 carries) 10/30/05 (26 carries) 1/2/05 (25 carries) 12/12/04 (34 carries) 9/19/04 (20 carries) 12/21/03 (30 carries) 12/7/03 (18 carries) 10/19/03 (20 carries) 12/1/02 (31 carries) 12/1/02 (13 carries) 12/16/01 (26 carries) 12/2/01 (25 carries) 11/25/01 (12 carries) 11/11/01 (17 carries) 11/11/00 (25 carries)
127 – Frank Gore vs. StL 108 – Frank Gore vs. Hou 109 – Maurice Hicks at StL 101 – Kevan Barlow vs. TB 103 – Kevan Barlow at NE 139 – Maurice Hicks at Arz. 114 – Kevan Barlow at NO 154 – Kevan Barlow at Phi. 154 – Kevan Barlow vs. Arz. 117 – Garrison Hearst vs. TB 124 – Garrison Hearst vs. StL 103 – Garrison Hearst vs. Mia. 124 – Garrison Hearst vs. Buf 106 – Garrison Hearst vs. Buf 106 – Garrison Hearst vs. NO 102 – Charlie Garner vs. KC 109 – Charlie Garner vs. Oak.	9/17/06 (29 carries) 1/1/06 (25 carries) 1/1/06 (25 carries) 12/24/05 (10 carries) 10/30/05 (26 carries) 1/2/05 (25 carries) 12/12/04 (34 carries) 9/19/04 (20 carries) 12/21/03 (30 carries) 12/7/03 (18 carries) 10/19/03 (20 carries) 12/1/02 (31 carries) 12/16/01 (31 carries) 12/16/01 (26 carries) 12/2/01 (25 carries) 11/25/01 (12 carries) 11/11/01 (17 carries) 11/11/00 (25 carries) 11/12/00 (25 carries) 10/8/00 (24 carries)
127 – Frank Gore vs. StL 108 – Frank Gore vs. Hou 109 – Maurice Hicks at StL 101 – Kevan Barlow vs. TB 103 – Kevan Barlow at NE 139 – Maurice Hicks at Arz. 114 – Kevan Barlow at NO 154 – Kevan Barlow at Phi. 154 – Kevan Barlow vs. Arz. 117 – Garrison Hearst vs. TB 124 – Garrison Hearst vs. StL 103 – Garrison Hearst vs. Mia. 124 – Garrison Hearst vs. Buf 106 – Garrison Hearst vs. Buf 106 – Garrison Hearst vs. NO 102 – Charlie Garner vs. KC 109 – Charlie Garner vs. Oak. 201 – Charlie Garner at Dal.	9/17/06 (29 carries) 1/1/06 (25 carries) 1/1/06 (25 carries) 12/24/05 (10 carries) 10/30/05 (26 carries) 1/2/05 (25 carries) 12/12/04 (34 carries) 9/19/04 (20 carries) 12/21/03 (30 carries) 12/7/03 (18 carries) 10/19/03 (20 carries) 12/1/02 (31 carries) 12/16/01 (36 carries) 12/2/01 (25 carries) 11/25/01 (12 carries) 11/11/01 (17 carries) 11/11/00 (25 carries) 11/12/00 (25 carries) 10/8/00 (24 carries) 9/24/00 (36 carries)
127 - Frank Gore vs. StL 108 - Frank Gore vs. Hou 109 - Maurice Hicks at StL 101 - Kevan Barlow vs. TB 103 - Kevan Barlow at NE 139 - Maurice Hicks at Arz. 114 - Kevan Barlow at NO 154 - Kevan Barlow at Phi. 154 - Kevan Barlow vs. Arz. 117 - Garrison Hearst vs. TB 124 - Garrison Hearst vs. StL 103 - Garrison Hearst vs. StL 103 - Garrison Hearst vs. Buf 106 - Garrison Hearst vs. Buf 106 - Garrison Hearst vs. NO 102 - Charlie Garner vs. KC 109 - Charlie Garner vs. Oak. 201 - Charlie Garner at Dal. 129 - Charlie Garner vs. Was	9/17/06 (29 carries) 1/1/06 (25 carries) 1/1/06 (25 carries) 12/24/05 (10 carries) 10/30/05 (26 carries) 1/2/05 (25 carries) 12/12/04 (34 carries) 9/19/04 (20 carries) 12/21/03 (30 carries) 12/7/03 (18 carries) 10/19/03 (20 carries) 12/1/02 (31 carries) 12/16/01 (26 carries) 12/26/01 (25 carries) 11/25/01 (12 carries) 11/11/01 (17 carries) 11/12/00 (25 carries) 11/12/00 (25 carries) 11/8/00 (24 carries) 9/24/00 (36 carries)
127 - Frank Gore vs. StL 108 - Frank Gore vs. Hou 109 - Maurice Hicks at StL 101 - Kevan Barlow vs. TB 103 - Kevan Barlow at NE 139 - Maurice Hicks at Arz. 114 - Kevan Barlow at NO 154 - Kevan Barlow vs. Arz. 117 - Garrison Hearst vs. TB 124 - Garrison Hearst vs. StL 103 - Garrison Hearst vs. StL 103 - Garrison Hearst vs. Mia. 124 - Garrison Hearst vs. Buf 106 - Garrison Hearst vs. NU 106 - Garrison Hearst vs. NO 107 - Charlie Garner vs. Oak. 201 - Charlie Garner at Dal. 129 - Charlie Garner vs. Was 107 - Charlie Garner vs. Atl.	9/17/06 (29 carries) 1/1/06 (25 carries) 1/1/06 (25 carries) 12/24/05 (10 carries) 10/30/05 (26 carries) 1/2/05 (25 carries) 12/12/04 (34 carries) 9/19/04 (20 carries) 12/21/03 (30 carries) 12/7/03 (18 carries) 10/19/03 (20 carries) 12/1/02 (31 carries) 12/16/01 (26 carries) 12/26/01 (25 carries) 11/25/01 (12 carries) 11/11/01 (17 carries) 11/12/00 (25 carries) 11/12/00 (25 carries) 11/12/00 (26 carries) 11/26/99 (16 carries) 12/26/99 (16 carries)
127 - Frank Gore vs. StL 108 - Frank Gore vs. Hou 109 - Maurice Hicks at StL 101 - Kevan Barlow vs. TB 103 - Kevan Barlow at NE 139 - Maurice Hicks at Arz. 114 - Kevan Barlow at NO 154 - Kevan Barlow at Phi. 154 - Kevan Barlow vs. Arz. 117 - Garrison Hearst vs. TB 124 - Garrison Hearst vs. Sea. 116 - Garrison Hearst vs. StL 103 - Garrison Hearst vs. Mia. 124 - Garrison Hearst vs. Buf 106 - Garrison Hearst vs. NO 102 - Charlie Garner vs. KC 109 - Charlie Garner vs. Oak. 201 - Charlie Garner at Dal. 129 - Charlie Garner vs. Atl. 166 - Charlie Garner vs. Pit	9/17/06 (29 carries) 1/1/06 (25 carries) 1/1/06 (25 carries) 12/24/05 (10 carries) 10/30/05 (26 carries) 1/2/05 (25 carries) 12/12/04 (34 carries) 9/19/04 (20 carries) 12/21/03 (30 carries) 12/7/03 (18 carries) 10/19/03 (20 carries) 12/1/02 (31 carries) 12/1/02 (31 carries) 12/16/01 (26 carries) 12/2/01 (25 carries) 11/25/01 (12 carries) 11/11/01 (17 carries) 11/12/00 (25 carries) 10/8/00 (24 carries) 9/24/00 (36 carries) 12/26/99 (16 carries) 12/12/99 (26 carries) 11/17/99 (20 carries)
127 - Frank Gore vs. StL 108 - Frank Gore vs. Hou 109 - Maurice Hicks at StL 101 - Kevan Barlow vs. TB 103 - Kevan Barlow at NE 139 - Maurice Hicks at Arz. 114 - Kevan Barlow at NO 154 - Kevan Barlow at Phi. 154 - Kevan Barlow vs. Arz. 117 - Garrison Hearst vs. TB 124 - Garrison Hearst vs. StL 103 - Garrison Hearst vs. StL 103 - Garrison Hearst vs. Buf 106 - Garrison Hearst vs. Buf 106 - Garrison Hearst vs. NO 102 - Charlie Garner vs. KC 109 - Charlie Garner vs. Oak. 201 - Charlie Garner at Dal. 129 - Charlie Garner vs. Was 107 - Charlie Garner vs. Pit 102 - Lawrence Phillips at Arz.	9/17/06 (29 carries) 1/1/06 (25 carries) 1/1/06 (25 carries) 12/24/05 (10 carries) 10/30/05 (26 carries) 1/2/05 (25 carries) 12/12/04 (34 carries) 9/19/04 (20 carries) 12/21/03 (30 carries) 12/7/03 (18 carries) 10/19/03 (20 carries) 12/1/02 (31 carries) 12/16/01 (26 carries) 12/26/01 (25 carries) 11/25/01 (12 carries) 11/11/01 (17 carries) 11/12/00 (25 carries) 11/12/00 (25 carries) 11/12/00 (26 carries) 11/26/99 (16 carries) 12/26/99 (16 carries)
127 - Frank Gore vs. StL 108 - Frank Gore vs. Hou 109 - Maurice Hicks at StL 101 - Kevan Barlow vs. TB 103 - Kevan Barlow at NE 139 - Maurice Hicks at Arz. 114 - Kevan Barlow at NO 154 - Kevan Barlow at Phi. 154 - Kevan Barlow vs. Arz. 117 - Garrison Hearst vs. TB 124 - Garrison Hearst vs. StL 103 - Garrison Hearst vs. StL 103 - Garrison Hearst vs. Buf 106 - Garrison Hearst vs. Buf 106 - Garrison Hearst vs. NO 102 - Charlie Garner vs. KC 109 - Charlie Garner vs. Oak. 201 - Charlie Garner at Dal. 129 - Charlie Garner vs. Was 107 - Charlie Garner vs. Pit 102 - Lawrence Phillips at Arz.	9/17/06 (29 carries) 1/1/06 (25 carries) 1/1/06 (25 carries) 12/24/05 (10 carries) 10/30/05 (26 carries) 1/2/05 (25 carries) 12/12/04 (34 carries) 9/19/04 (20 carries) 12/21/03 (30 carries) 12/7/03 (18 carries) 10/19/03 (20 carries) 12/1/02 (31 carries) 12/1/02 (31 carries) 12/16/01 (26 carries) 12/2/01 (25 carries) 11/25/01 (12 carries) 11/11/01 (17 carries) 11/12/00 (25 carries) 11/12/00 (25 carries) 10/8/00 (24 carries) 9/24/00 (36 carries) 12/26/99 (16 carries) 12/12/99 (26 carries) 11/7/99 (20 carries)
127 - Frank Gore vs. StL 108 - Frank Gore vs. Hou 109 - Maurice Hicks at StL 101 - Kevan Barlow vs. TB 103 - Kevan Barlow at NE 139 - Maurice Hicks at Arz. 114 - Kevan Barlow at NO 154 - Kevan Barlow at Phi. 154 - Kevan Barlow vs. Arz. 117 - Garrison Hearst vs. TB 124 - Garrison Hearst vs. StL 103 - Garrison Hearst vs. StL 103 - Garrison Hearst vs. Mia. 124 - Garrison Hearst vs. Buf 106 - Garrison Hearst vs. NO 102 - Charlie Garner vs. KC 109 - Charlie Garner vs. Oak. 201 - Charlie Garner vs. Was 107 - Charlie Garner vs. Att. 166 - Charlie Garner vs. Pit 102 - Lawrence Phillips at Arz. 107 - Garrison Hearst at NE	9/17/06 (29 carries) 1/1/06 (25 carries) 1/1/06 (25 carries) 12/24/05 (10 carries) 10/30/05 (26 carries) 1/2/05 (25 carries) 12/12/04 (34 carries) 9/19/04 (20 carries) 12/21/03 (30 carries) 12/7/03 (18 carries) 10/19/03 (20 carries) 12/1/02 (31 carries) 12/1/02 (31 carries) 12/16/01 (26 carries) 12/2/01 (25 carries) 11/25/01 (12 carries) 11/11/01 (17 carries) 11/12/00 (25 carries) 11/12/00 (26 carries) 10/8/00 (24 carries) 9/24/00 (36 carries) 12/26/99 (16 carries) 12/12/99 (26 carries) 11/7/99 (20 carries) 9/27/99 (9 carries)
127 - Frank Gore vs. StL 108 - Frank Gore vs. Hou 109 - Maurice Hicks at StL 101 - Kevan Barlow vs. TB 103 - Kevan Barlow at NE 139 - Maurice Hicks at Arz. 114 - Kevan Barlow at NO 154 - Kevan Barlow at Phi. 154 - Kevan Barlow vs. Arz. 117 - Garrison Hearst vs. TB 124 - Garrison Hearst vs. Sea. 116 - Garrison Hearst vs. StL 103 - Garrison Hearst vs. Mia. 124 - Garrison Hearst vs. Buf 106 - Garrison Hearst vs. NO 102 - Charlie Garner vs. KC 109 - Charlie Garner vs. Oak. 201 - Charlie Garner vs. Was 107 - Charlie Garner vs. Att. 166 - Charlie Garner vs. Pit 102 - Lawrence Phillips at Arz. 107 - Garrison Hearst at NE 198 - Garrison Hearst vs. Det.	9/17/06 (29 carries) 1/1/06 (25 carries) 1/1/06 (25 carries) 12/24/05 (10 carries) 10/30/05 (26 carries) 1/2/05 (25 carries) 12/12/04 (34 carries) 9/19/04 (20 carries) 12/21/03 (30 carries) 12/7/03 (18 carries) 10/19/03 (20 carries) 12/1/02 (31 carries) 12/1/02 (31 carries) 12/16/01 (26 carries) 12/2/01 (25 carries) 11/25/01 (12 carries) 11/11/01 (17 carries) 11/12/00 (25 carries) 11/12/00 (26 carries) 10/8/00 (24 carries) 9/24/00 (36 carries) 12/26/99 (16 carries) 12/12/99 (26 carries) 11/7/99 (20 carries) 9/27/99 (9 carries) 12/20/98 (27 carries) 12/14/98 (24 carries)
127 - Frank Gore vs. StL 108 - Frank Gore vs. Hou 109 - Maurice Hicks at StL 101 - Kevan Barlow vs. TB 103 - Kevan Barlow at NE 139 - Maurice Hicks at Arz. 114 - Kevan Barlow at NO 154 - Kevan Barlow at Phi. 154 - Kevan Barlow vs. Arz. 117 - Garrison Hearst vs. TB 124 - Garrison Hearst vs. Sea. 116 - Garrison Hearst vs. StL 103 - Garrison Hearst vs. Mia. 124 - Garrison Hearst vs. Mia. 124 - Garrison Hearst vs. NO 106 - Garrison Hearst vs. NO 107 - Charlie Garner vs. Cak. 201 - Charlie Garner vs. Was 107 - Charlie Garner vs. Att. 166 - Charlie Garner vs. Pit 102 - Lawrence Phillips at Arz. 107 - Garrison Hearst vs. Det. 139 - Garrison Hearst vs. Det. 139 - Garrison Hearst vs. Det.	9/17/06 (29 carries) 1/1/06 (25 carries) 1/1/06 (25 carries) 12/24/05 (10 carries) 10/30/05 (26 carries) 1/2/05 (25 carries) 12/12/04 (34 carries) 9/19/04 (20 carries) 12/21/03 (30 carries) 12/21/03 (18 carries) 10/19/03 (20 carries) 12/1/02 (31 carries) 10/6/02 (13 carries) 12/16/01 (26 carries) 11/25/01 (12 carries) 11/125/01 (12 carries) 11/11/01 (17 carries) 11/11/00 (25 carries) 11/12/00 (25 carries) 10/8/00 (24 carries) 9/24/00 (36 carries) 12/26/99 (16 carries) 12/12/99 (26 carries) 11/7/99 (20 carries) 9/27/99 (9 carries) 12/20/98 (27 carries) 12/14/98 (24 carries)
127 - Frank Gore vs. StL 108 - Frank Gore vs. Hou 109 - Maurice Hicks at StL 101 - Kevan Barlow vs. TB 103 - Kevan Barlow at NE 139 - Maurice Hicks at Arz. 114 - Kevan Barlow at NO 154 - Kevan Barlow at Phi. 154 - Kevan Barlow vs. Arz. 117 - Garrison Hearst vs. TB 124 - Garrison Hearst vs. Sea. 116 - Garrison Hearst vs. StL 103 - Garrison Hearst vs. Mia. 124 - Garrison Hearst vs. Buf 106 - Garrison Hearst vs. NO 102 - Charlie Garner vs. KC 109 - Charlie Garner vs. Oak. 201 - Charlie Garner vs. Was 107 - Charlie Garner vs. Att. 166 - Charlie Garner vs. Pit 102 - Lawrence Phillips at Arz. 107 - Garrison Hearst vs. Det. 139 - Garrison Hearst vs. Det. 139 - Garrison Hearst vs. NYG	9/17/06 (29 carries) 1/1/06 (25 carries) 1/1/06 (25 carries) 12/24/05 (10 carries) 10/30/05 (26 carries) 1/2/05 (25 carries) 12/12/04 (34 carries) 9/19/04 (20 carries) 12/21/03 (30 carries) 12/21/03 (18 carries) 10/19/03 (20 carries) 12/1/02 (31 carries) 10/6/02 (13 carries) 12/16/01 (26 carries) 11/25/01 (12 carries) 11/125/01 (12 carries) 11/11/00 (25 carries) 11/12/00 (25 carries) 10/8/00 (24 carries) 9/24/00 (36 carries) 12/26/99 (16 carries) 12/12/99 (26 carries) 11/17/99 (20 carries) 11/17/99 (20 carries) 12/20/98 (27 carries) 12/14/98 (24 carries) 12/6/98 (20 carries) 11/30/98 (20 carries)
127 - Frank Gore vs. StL 108 - Frank Gore vs. Hou 109 - Maurice Hicks at StL 101 - Kevan Barlow vs. TB 103 - Kevan Barlow at NE 139 - Maurice Hicks at Arz. 114 - Kevan Barlow at NO 154 - Kevan Barlow at Phi. 154 - Kevan Barlow vs. Arz. 117 - Garrison Hearst vs. TB 124 - Garrison Hearst vs. Sea. 116 - Garrison Hearst vs. StL 103 - Garrison Hearst vs. Mia. 124 - Garrison Hearst vs. Mia. 124 - Garrison Hearst vs. NO 106 - Garrison Hearst vs. NO 107 - Charlie Garner vs. KC 109 - Charlie Garner vs. Was 107 - Charlie Garner vs. Atl. 166 - Charlie Garner vs. Pit 102 - Lawrence Phillips at Arz. 107 - Garrison Hearst at NE 198 - Garrison Hearst vs. Det. 139 - Garrison Hearst vs. NYG 138 - Garrison Hearst vs. NYG 138 - Garrison Hearst vs. NYG	9/17/06 (29 carries) 1/1/06 (25 carries) 1/1/06 (25 carries) 12/24/05 (10 carries) 10/30/05 (26 carries) 1/2/05 (25 carries) 12/12/04 (34 carries) 9/19/04 (20 carries) 12/21/03 (30 carries) 12/21/03 (18 carries) 10/19/03 (20 carries) 11/19/03 (21 carries) 11/6/02 (13 carries) 12/16/01 (26 carries) 11/25/01 (12 carries) 11/125/01 (12 carries) 11/11/01 (17 carries) 11/11/00 (25 carries) 11/12/00 (25 carries) 10/8/00 (24 carries) 9/24/00 (36 carries) 12/26/99 (16 carries) 12/12/99 (26 carries) 11/7/99 (20 carries) 11/7/99 (20 carries) 12/20/98 (27 carries) 12/14/98 (24 carries) 11/30/98 (20 carries) 11/30/98 (20 carries) 9/14/98 (20 carries)
127 - Frank Gore vs. StL 108 - Frank Gore vs. Hou 109 - Maurice Hicks at StL 101 - Kevan Barlow vs. TB 103 - Kevan Barlow at NE 139 - Maurice Hicks at Arz. 114 - Kevan Barlow at NO 154 - Kevan Barlow at Phi. 154 - Kevan Barlow vs. Arz. 117 - Garrison Hearst vs. TB 124 - Garrison Hearst vs. Sea. 116 - Garrison Hearst vs. StL 103 - Garrison Hearst vs. Mia. 124 - Garrison Hearst vs. No 106 - Garrison Hearst vs. NO 107 - Charlie Garner vs. KC 109 - Charlie Garner vs. Was 107 - Charlie Garner vs. Att. 166 - Charlie Garner vs. Att. 166 - Charlie Garner vs. Pit 102 - Lawrence Phillips at Arz. 107 - Garrison Hearst vs. Det. 139 - Garrison Hearst vs. NYG 138 - Garrison Hearst vs. NYG 138 - Garrison Hearst vs. NYG 138 - Garrison Hearst vs. NYJ	9/17/06 (29 carries) 1/1/06 (25 carries) 1/1/06 (25 carries) 12/24/05 (10 carries) 10/30/05 (26 carries) 1/2/05 (25 carries) 12/12/04 (34 carries) 9/19/04 (20 carries) 12/21/03 (30 carries) 12/21/03 (18 carries) 10/19/03 (20 carries) 12/1/02 (31 carries) 10/6/02 (13 carries) 12/16/01 (26 carries) 11/25/01 (12 carries) 11/125/01 (12 carries) 11/11/00 (25 carries) 11/12/00 (25 carries) 10/8/00 (24 carries) 9/24/00 (36 carries) 12/26/99 (16 carries) 12/12/99 (26 carries) 11/17/99 (20 carries) 11/17/99 (20 carries) 12/20/98 (27 carries) 12/14/98 (24 carries) 12/6/98 (20 carries) 11/30/98 (20 carries)
127 - Frank Gore vs. StL 108 - Frank Gore vs. Hou 109 - Maurice Hicks at StL 101 - Kevan Barlow vs. TB 103 - Kevan Barlow at NE 139 - Maurice Hicks at Arz. 114 - Kevan Barlow at NO 154 - Kevan Barlow at Phi. 154 - Kevan Barlow vs. Arz. 117 - Garrison Hearst vs. TB 124 - Garrison Hearst vs. Sea. 116 - Garrison Hearst vs. StL 103 - Garrison Hearst vs. Mia. 124 - Garrison Hearst vs. Mia. 124 - Garrison Hearst vs. NO 106 - Garrison Hearst vs. NO 107 - Charlie Garner vs. KC 109 - Charlie Garner vs. Was 107 - Charlie Garner vs. Atl. 166 - Charlie Garner vs. Pit 102 - Lawrence Phillips at Arz. 107 - Garrison Hearst at NE 198 - Garrison Hearst vs. Det. 139 - Garrison Hearst vs. NYG 138 - Garrison Hearst vs. NYG 138 - Garrison Hearst vs. NYG	9/17/06 (29 carries) 1/1/06 (25 carries) 1/1/06 (25 carries) 12/24/05 (10 carries) 10/30/05 (26 carries) 1/2/05 (25 carries) 12/12/04 (34 carries) 9/19/04 (20 carries) 12/21/03 (30 carries) 12/21/03 (18 carries) 10/19/03 (20 carries) 11/19/03 (21 carries) 11/6/02 (13 carries) 12/16/01 (26 carries) 11/25/01 (12 carries) 11/125/01 (12 carries) 11/11/01 (17 carries) 11/11/00 (25 carries) 11/12/00 (25 carries) 10/8/00 (24 carries) 9/24/00 (36 carries) 12/26/99 (16 carries) 12/12/99 (26 carries) 11/7/99 (20 carries) 11/7/99 (20 carries) 12/20/98 (27 carries) 12/14/98 (24 carries) 11/30/98 (20 carries) 11/30/98 (20 carries) 9/14/98 (20 carries)
127 - Frank Gore vs. StL 108 - Frank Gore vs. Hou 109 - Maurice Hicks at StL 101 - Kevan Barlow vs. TB 103 - Kevan Barlow at NE 139 - Maurice Hicks at Arz. 114 - Kevan Barlow at NO 154 - Kevan Barlow at Phi. 154 - Kevan Barlow vs. Arz. 117 - Garrison Hearst vs. TB 124 - Garrison Hearst vs. Sea. 116 - Garrison Hearst vs. StL 103 - Garrison Hearst vs. Mia. 124 - Garrison Hearst vs. Mia. 124 - Garrison Hearst vs. NO 106 - Garrison Hearst vs. NO 107 - Charlie Garner vs. KC 109 - Charlie Garner vs. Was 107 - Charlie Garner vs. Was 107 - Charlie Garner vs. Atl. 166 - Charlie Garner vs. Pit 107 - Garrison Hearst at NE 198 - Garrison Hearst at NE 198 - Garrison Hearst vs. Det. 139 - Garrison Hearst vs. NYG 138 - Garrison Hearst vs. NYG 138 - Garrison Hearst vs. NYJ 104 - Garrison Hearst vs. Dal.	9/17/06 (29 carries) 1/1/06 (25 carries) 1/1/06 (25 carries) 12/24/05 (10 carries) 10/30/05 (26 carries) 1/2/05 (25 carries) 12/12/04 (34 carries) 9/19/04 (20 carries) 12/21/03 (30 carries) 12/21/03 (30 carries) 12/21/03 (30 carries) 12/1/02 (31 carries) 10/6/02 (13 carries) 11/16/01 (26 carries) 11/25/01 (12 carries) 11/125/01 (12 carries) 11/11/01 (17 carries) 11/11/00 (25 carries) 11/12/00 (24 carries) 12/26/99 (16 carries) 12/26/99 (16 carries) 12/12/99 (26 carries) 11/17/99 (20 carries) 12/20/98 (27 carries) 12/14/98 (24 carries) 12/6/98 (20 carries) 9/14/98 (20 carries) 9/14/98 (20 carries) 9/14/98 (20 carries) 9/14/98 (20 carries) 9/6/98 (20 carries) 9/6/98 (20 carries)
127 - Frank Gore vs. StL 108 - Frank Gore vs. Hou 109 - Maurice Hicks at StL 101 - Kevan Barlow vs. TB 103 - Kevan Barlow at NE 139 - Maurice Hicks at Arz. 114 - Kevan Barlow at NO 154 - Kevan Barlow at Phi. 154 - Kevan Barlow vs. Arz. 117 - Garrison Hearst vs. TB 124 - Garrison Hearst vs. Sea. 116 - Garrison Hearst vs. StL 103 - Garrison Hearst vs. Mia. 124 - Garrison Hearst vs. Mia. 124 - Garrison Hearst vs. NO 102 - Charlie Garner vs. KC 109 - Charlie Garner vs. Oak. 201 - Charlie Garner vs. Was 107 - Charlie Garner vs. Atl. 166 - Charlie Garner vs. Pit 102 - Lawrence Phillips at Arz. 107 - Garrison Hearst at NE 198 - Garrison Hearst vs. Det. 139 - Garrison Hearst vs. NYG 138 - Garrison Hearst at Was 187 - Garrison Hearst vs. NYJ 104 - Garrison Hearst vs. Dal. 105 - Garrison Hearst vs. Dal.	9/17/06 (29 carries) 1/1/06 (25 carries) 1/1/06 (25 carries) 12/24/05 (10 carries) 10/30/05 (26 carries) 1/2/05 (25 carries) 12/12/04 (34 carries) 9/19/04 (20 carries) 12/21/03 (30 carries) 12/21/03 (30 carries) 12/1/02 (31 carries) 10/19/03 (20 carries) 12/1/02 (31 carries) 11/16/01 (26 carries) 11/25/01 (12 carries) 11/125/01 (12 carries) 11/11/01 (17 carries) 11/11/00 (25 carries) 11/12/00 (26 carries) 12/26/99 (16 carries) 12/26/99 (16 carries) 12/12/99 (26 carries) 11/17/99 (20 carries) 12/20/98 (27 carries) 12/14/98 (24 carries) 12/14/98 (20 carries) 11/30/98 (20 carries) 9/14/98 (20 carries) 9/14/98 (20 carries) 9/14/98 (20 carries) 9/14/99 (20 carries) 11/2/97 (22 carries) 11/2/97 (22 carries)
127 - Frank Gore vs. StL 108 - Frank Gore vs. Hou 109 - Maurice Hicks at StL 101 - Kevan Barlow vs. TB 103 - Kevan Barlow at NE 139 - Maurice Hicks at Arz. 114 - Kevan Barlow at NO 154 - Kevan Barlow at Phi. 154 - Kevan Barlow vs. Arz. 117 - Garrison Hearst vs. TB 124 - Garrison Hearst vs. Sea. 116 - Garrison Hearst vs. StL 103 - Garrison Hearst vs. Mia. 124 - Garrison Hearst vs. Mia. 124 - Garrison Hearst vs. NO 106 - Garrison Hearst vs. NO 107 - Charlie Garner vs. KC 109 - Charlie Garner vs. Was 107 - Charlie Garner vs. Was 107 - Charlie Garner vs. Atl. 166 - Charlie Garner vs. Pit 107 - Garrison Hearst at NE 198 - Garrison Hearst at NE 198 - Garrison Hearst vs. Det. 139 - Garrison Hearst vs. NYG 138 - Garrison Hearst vs. NYG 138 - Garrison Hearst vs. NYJ 104 - Garrison Hearst vs. Dal.	9/17/06 (29 carries) 1/1/06 (25 carries) 1/1/06 (25 carries) 12/24/05 (10 carries) 10/30/05 (26 carries) 1/2/05 (25 carries) 12/12/04 (34 carries) 9/19/04 (20 carries) 12/21/03 (30 carries) 12/21/03 (30 carries) 12/21/03 (30 carries) 12/1/02 (31 carries) 10/6/02 (13 carries) 11/16/01 (26 carries) 11/25/01 (12 carries) 11/125/01 (12 carries) 11/11/01 (17 carries) 11/11/00 (25 carries) 11/12/00 (24 carries) 12/26/99 (16 carries) 12/26/99 (16 carries) 12/12/99 (26 carries) 11/17/99 (20 carries) 12/20/98 (27 carries) 12/14/98 (24 carries) 12/6/98 (20 carries) 9/14/98 (20 carries) 9/14/98 (20 carries) 9/14/98 (20 carries) 9/14/98 (20 carries) 9/6/98 (20 carries) 9/6/98 (20 carries)

105 – Terry Kirby at Atl.	12/2/96 (12 carries)
105 – Ricky Watters at NO	11/28/94 (26 carries)
103 – Ricky Watters vs. TB	10/23/94 (14 carries)
116 – Ricky Watters vs. NO	11/22/93 (16 carries)
135 – Ricky Watters at NO	9/26/93 (25 carries)
112 – Ricky Watters vs. Atl.	9/19/93 (19 carries)
134 – Amp Lee at Min.	12/13/92 (23 carries)
163 – Ricky Watters at LA Rams	11/22/92 (26 carries)
115 – Ricky Watters vs. NO	11/15/92 (21 carries)
104 – Ricky Watters at NE	10/11/92 (19 carries)
100 – Ricky Watters at NYG	9/6/92 (13 carries)
104 – Keith Henderson vs. Det.	10/20/91 (20 carries)
102 – Steve Young vs. NO	12/23/90 (8 carries)
124 – Dexter Carter at LA Rams	12/17/90 (13 carries)
105 – Roger Craig vs. Buf.	12/17/89 (25 carries)
109 - Roger Craig vs. Atl.	11/12/89 (17 carries)
131 - Roger Craig at Ind.	9/10/89 (24 carries)
115 - Roger Craig vs. NO	12/11/88 (22 carries)
103 – Roger Craig at Atl.	12/4/88 (23 carries)
162 - Roger Craig at Phx.	11/6/88 (22 carries)
190 - Roger Craig at LA Rams	10/16/88 (22 carries)
<u> 143 – Roger Craig vs. Den.</u>	10/9/88 (26 carries)
107 - Roger Craig at Sea.	9/25/88 (21 carries)
<u>110 – Roger Craig at NYG</u>	9/11/88 (18 carries)
104 – Roger Craig at LA Rams	11/1/87 (23 carries)
<u>107 – Joe Cribbs at NE</u>	12/14/86 (23 carries)
101 – Roger Craig vs. Atl.	11/23/86 (17 carries)
105 – Joe Cribbs vs. StL	11/9/86 (21 carries)
111 – Wendell Tyler vs. KC	11/17/85 (16 carries)
<u>117 – Roger Craig at Den.</u>	11/11/85 (22 carries)
107 – Wendell Tyler at Det.	10/20/85 (16 carries)
107 – Roger Craig vs. Atl.	9/15/85 (11 carries)
125 – Wendell Tyler at Min.	9/8/85 (21 carries)
117 – Wendell Tyler at NO	11/25/84 (15 carries)
108 – Wendell Tyler at Hou.	10/21/84 (23 carries)
101 Mandall Tular at NVC	10/8/84 (14 carries)
101 – Wendell Tyler at NYG	, , ,
113 – Wendell Tyler at Phi.	9/23/84 (21 carries)
113 – Wendell Tyler at Phi. 102 – Wendell Tyler vs. TB	9/23/84 (21 carries) 12/4/83 (16 carries)
113 – Wendell Tyler at Phi. 102 – Wendell Tyler vs. TB 108 – Wendell Tyler at StL	9/23/84 (21 carries) 12/4/83 (16 carries) 9/18/83 (18 carries)
113 – Wendell Tyler at Phi. 102 – Wendell Tyler vs. TB 108 – Wendell Tyler at StL 107 – Wendell Tyler at Min.	9/23/84 (21 carries) 12/4/83 (16 carries) 9/18/83 (18 carries) 9/8/83 (19 carries)
113 – Wendell Tyler at Phi. 102 – Wendell Tyler vs. TB 108 – Wendell Tyler at StL 107 – Wendell Tyler at Min. 125 – Lenvil Elliot vs. NO	9/23/84 (21 carries) 12/4/83 (16 carries) 9/18/83 (18 carries) 9/8/83 (19 carries) 12/7/80 (20 carries)
113 – Wendell Tyler at Phi. 102 – Wendell Tyler vs. TB 108 – Wendell Tyler at StL 107 – Wendell Tyler at Min. 125 – Lenvil Elliot vs. NO 147 – Paul Hofer at NO	9/23/84 (21 carries) 12/4/83 (16 carries) 9/18/83 (18 carries) 9/8/83 (19 carries) 12/7/80 (20 carries) 11/11/79 (17 carries)
113 – Wendell Tyler at Phi. 102 – Wendell Tyler vs. TB 108 – Wendell Tyler at StL 107 – Wendell Tyler at Min. 125 – Lenvil Elliot vs. NO 147 – Paul Hofer at NO 102 – Paul Hofer at Oak.	9/23/84 (21 carries) 12/4/83 (16 carries) 9/18/83 (18 carries) 9/8/83 (19 carries) 12/7/80 (20 carries) 11/11/79 (17 carries) 11/4/79 (12 carries)
113 – Wendell Tyler at Phi. 102 – Wendell Tyler vs. TB 108 – Wendell Tyler at StL 107 – Wendell Tyler at Min. 125 – Lenvil Elliot vs. NO 147 – Paul Hofer at NO 102 – Paul Hofer at Oak. 104 – Paul Hofer vs. LA Rams	9/23/84 (21 carries) 12/4/83 (16 carries) 9/18/83 (18 carries) 9/8/83 (19 carries) 12/7/80 (20 carries) 11/11/79 (17 carries) 11/4/79 (12 carries) 11/19/78 (20 carries)
113 – Wendell Tyler at Phi. 102 – Wendell Tyler vs. TB 108 – Wendell Tyler at StL 107 – Wendell Tyler at Min. 125 – Lenvil Elliot vs. NO 147 – Paul Hofer at NO 102 – Paul Hofer at Oak. 104 – Paul Hofer vs. LA Rams 108 – O.J. Simpson vs. Chi.	9/23/84 (21 carries) 12/4/83 (16 carries) 9/18/83 (18 carries) 9/8/83 (19 carries) 12/7/80 (20 carries) 11/11/79 (17 carries) 11/4/79 (12 carries) 11/19/78 (20 carries) 9/10/78 (27 carries)
113 – Wendell Tyler at Phi. 102 – Wendell Tyler vs. TB 108 – Wendell Tyler at StL 107 – Wendell Tyler at Min. 125 – Lenvil Elliot vs. NO 147 – Paul Hofer at NO 102 – Paul Hofer at Oak. 104 – Paul Hofer vs. LA Rams 108 – O.J. Simpson vs. Chi. 107 – Delvin Williams at Min.	9/23/84 (21 carries) 12/4/83 (16 carries) 9/18/83 (18 carries) 9/8/83 (19 carries) 12/7/80 (20 carries) 11/11/79 (17 carries) 11/4/79 (12 carries) 11/19/78 (20 carries) 9/10/78 (27 carries) 12/4/77 (27 carries)
113 – Wendell Tyler at Phi. 102 – Wendell Tyler vs. TB 108 – Wendell Tyler at StL 107 – Wendell Tyler at Min. 125 – Lenvil Elliot vs. NO 147 – Paul Hofer at NO 102 – Paul Hofer at Oak. 104 – Paul Hofer vs. LA Rams 108 – O.J. Simpson vs. Chi. 107 – Delvin Williams at Min. 190 – Wilbur Jackson vs. NO	9/23/84 (21 carries) 12/4/83 (16 carries) 9/18/83 (18 carries) 9/8/83 (19 carries) 12/7/80 (20 carries) 11/11/79 (17 carries) 11/4/79 (12 carries) 11/19/78 (20 carries) 9/10/78 (27 carries) 12/4/77 (27 carries) 11/27/77 (16 carries)
113 – Wendell Tyler at Phi. 102 – Wendell Tyler vs. TB 108 – Wendell Tyler at StL 107 – Wendell Tyler at Min. 125 – Lenvil Elliot vs. NO 147 – Paul Hofer at NO 102 – Paul Hofer at Oak. 104 – Paul Hofer vs. LA Rams 108 – O.J. Simpson vs. Chi. 107 – Delvin Williams at Min. 190 – Wilbur Jackson vs. NO 123 – Wilbur Jackson at NO	9/23/84 (21 carries) 12/4/83 (16 carries) 9/18/83 (18 carries) 9/8/83 (19 carries) 12/7/80 (20 carries) 11/11/79 (17 carries) 11/4/79 (12 carries) 11/19/78 (20 carries) 9/10/78 (27 carries) 12/4/77 (27 carries) 11/27/77 (16 carries) 11/13/77 (22 carries)
113 – Wendell Tyler at Phi. 102 – Wendell Tyler vs. TB 108 – Wendell Tyler at StL 107 – Wendell Tyler at Min. 125 – Lenvil Elliot vs. NO 147 – Paul Hofer at NO 102 – Paul Hofer at Oak. 104 – Paul Hofer vs. LA Rams 108 – O.J. Simpson vs. Chi. 107 – Delvin Williams at Min. 190 – Wilbur Jackson vs. NO 123 – Wilbur Jackson at NO 110 – Delvin Williams at NO	9/23/84 (21 carries) 12/4/83 (16 carries) 9/18/83 (18 carries) 9/8/83 (19 carries) 12/7/80 (20 carries) 11/11/79 (17 carries) 11/4/79 (12 carries) 11/19/78 (20 carries) 9/10/78 (27 carries) 12/4/77 (27 carries) 11/27/77 (16 carries) 11/13/77 (22 carries) 11/13/77 (25 carries)
113 – Wendell Tyler at Phi. 102 – Wendell Tyler vs. TB 108 – Wendell Tyler at StL 107 – Wendell Tyler at Min. 125 – Lenvil Elliot vs. NO 147 – Paul Hofer at NO 102 – Paul Hofer at Oak. 104 – Paul Hofer vs. LA Rams 108 – O.J. Simpson vs. Chi. 107 – Delvin Williams at Min. 190 – Wilbur Jackson vs. NO 123 – Wilbur Jackson at NO 110 – Delvin Williams at NO 106 – Delvin Williams vs. Det.	9/23/84 (21 carries) 12/4/83 (16 carries) 9/18/83 (18 carries) 9/8/83 (19 carries) 12/7/80 (20 carries) 11/11/79 (17 carries) 11/4/79 (12 carries) 11/19/78 (20 carries) 9/10/78 (27 carries) 12/4/77 (27 carries) 11/27/77 (16 carries) 11/13/77 (22 carries) 11/13/77 (25 carries) 10/23/77 (27 carries)
113 – Wendell Tyler at Phi. 102 – Wendell Tyler vs. TB 108 – Wendell Tyler at StL 107 – Wendell Tyler at Min. 125 – Lenvil Elliot vs. NO 147 – Paul Hofer at NO 102 – Paul Hofer at Oak. 104 – Paul Hofer vs. LA Rams 108 – O.J. Simpson vs. Chi. 107 – Delvin Williams at Min. 190 – Wilbur Jackson vs. NO 123 – Wilbur Jackson at NO 110 – Delvin Williams at NO 106 – Delvin Williams vs. Det. 104 – Delvin Williams at SD	9/23/84 (21 carries) 12/4/83 (16 carries) 9/18/83 (18 carries) 9/8/83 (19 carries) 12/7/80 (20 carries) 11/11/79 (17 carries) 11/4/79 (12 carries) 11/19/78 (20 carries) 9/10/78 (27 carries) 12/4/77 (27 carries) 11/27/77 (16 carries) 11/13/77 (22 carries) 11/13/77 (25 carries) 10/23/77 (27 carries) 12/5/76 (26 carries)
113 – Wendell Tyler at Phi. 102 – Wendell Tyler vs. TB 108 – Wendell Tyler at StL 107 – Wendell Tyler at Min. 125 – Lenvil Elliot vs. NO 147 – Paul Hofer at NO 102 – Paul Hofer at Oak. 104 – Paul Hofer vs. LA Rams 108 – O.J. Simpson vs. Chi. 107 – Delvin Williams at Min. 190 – Wilbur Jackson vs. NO 123 – Wilbur Jackson at NO 110 – Delvin Williams at NO 106 – Delvin Williams at NO 106 – Delvin Williams vs. Det. 104 – Delvin Williams at SD 156 – Wilbur Jackson vs. Min.	9/23/84 (21 carries) 12/4/83 (16 carries) 9/18/83 (18 carries) 9/8/83 (19 carries) 12/7/80 (20 carries) 11/11/79 (17 carries) 11/4/79 (12 carries) 11/19/78 (20 carries) 9/10/78 (27 carries) 12/4/77 (27 carries) 11/27/77 (16 carries) 11/13/77 (22 carries) 11/13/77 (25 carries) 10/23/77 (27 carries) 12/5/76 (26 carries) 11/29/76 (30 carries)
113 – Wendell Tyler at Phi. 102 – Wendell Tyler vs. TB 108 – Wendell Tyler at StL 107 – Wendell Tyler at Min. 125 – Lenvil Elliot vs. NO 147 – Paul Hofer at NO 102 – Paul Hofer at Oak. 104 – Paul Hofer vs. LA Rams 108 – O.J. Simpson vs. Chi. 107 – Delvin Williams at Min. 190 – Wilbur Jackson vs. NO 123 – Wilbur Jackson at NO 110 – Delvin Williams at NO 106 – Delvin Williams at SD 156 – Wilbur Jackson vs. Min. 153 – Delvin Williams vs. Min.	9/23/84 (21 carries) 12/4/83 (16 carries) 9/18/83 (18 carries) 9/8/83 (19 carries) 12/7/80 (20 carries) 11/11/79 (17 carries) 11/4/79 (12 carries) 11/19/78 (20 carries) 9/10/78 (27 carries) 12/4/77 (27 carries) 11/27/77 (16 carries) 11/13/77 (22 carries) 11/13/77 (25 carries) 10/23/77 (27 carries) 12/5/76 (26 carries) 11/29/76 (30 carries) 11/29/76 (20 carries)
113 – Wendell Tyler at Phi. 102 – Wendell Tyler vs. TB 108 – Wendell Tyler at StL 107 – Wendell Tyler at Min. 125 – Lenvil Elliot vs. NO 147 – Paul Hofer at NO 102 – Paul Hofer at Oak. 104 – Paul Hofer vs. LA Rams 108 – O.J. Simpson vs. Chi. 107 – Delvin Williams at Min. 190 – Wilbur Jackson vs. NO 123 – Wilbur Jackson at NO 110 – Delvin Williams at NO 106 – Delvin Williams at SD 156 – Wilbur Jackson vs. Min. 153 – Delvin Williams vs. Min. 180 – Delvin Williams vs. Min.	9/23/84 (21 carries) 12/4/83 (16 carries) 9/18/83 (18 carries) 9/8/83 (19 carries) 12/7/80 (20 carries) 11/11/79 (17 carries) 11/4/79 (12 carries) 11/19/78 (20 carries) 9/10/78 (27 carries) 12/4/77 (27 carries) 11/27/77 (16 carries) 11/13/77 (22 carries) 11/13/77 (25 carries) 11/23/77 (27 carries) 11/23/76 (26 carries) 11/29/76 (30 carries) 11/29/76 (20 carries) 11/79/76 (23 carries)
113 – Wendell Tyler at Phi. 102 – Wendell Tyler vs. TB 108 – Wendell Tyler at StL 107 – Wendell Tyler at Min. 125 – Lenvil Elliot vs. NO 147 – Paul Hofer at NO 102 – Paul Hofer at Oak. 104 – Paul Hofer vs. LA Rams 108 – O.J. Simpson vs. Chi. 107 – Delvin Williams at Min. 190 – Wilbur Jackson vs. NO 123 – Wilbur Jackson at NO 110 – Delvin Williams at NO 106 – Delvin Williams at SD 156 – Wilbur Jackson vs. Min. 153 – Delvin Williams vs. Min. 180 – Delvin Williams vs. Min. 180 – Delvin Williams vs. Was. 194 – Delvin Williams at St Cardinals	9/23/84 (21 carries) 12/4/83 (16 carries) 9/18/83 (18 carries) 9/8/83 (19 carries) 12/7/80 (20 carries) 11/11/79 (17 carries) 11/4/79 (12 carries) 11/19/78 (20 carries) 9/10/78 (27 carries) 12/4/77 (27 carries) 11/27/77 (16 carries) 11/13/77 (22 carries) 11/13/77 (25 carries) 12/5/76 (26 carries) 11/29/76 (30 carries) 11/29/76 (20 carries) 11/7/76 (23 carries) 11/7/76 (23 carries)
113 – Wendell Tyler at Phi. 102 – Wendell Tyler vs. TB 108 – Wendell Tyler at StL 107 – Wendell Tyler at Min. 125 – Lenvil Elliot vs. NO 147 – Paul Hofer at NO 102 – Paul Hofer at Oak. 104 – Paul Hofer vs. LA Rams 108 – O.J. Simpson vs. Chi. 107 – Delvin Williams at Min. 190 – Wilbur Jackson vs. NO 123 – Wilbur Jackson at NO 110 – Delvin Williams at NO 106 – Delvin Williams at SD 156 – Wilbur Jackson vs. Min. 153 – Delvin Williams vs. Min. 180 – Delvin Williams vs. Min. 180 – Delvin Williams vs. Was. 194 – Delvin Williams at GB	9/23/84 (21 carries) 12/4/83 (16 carries) 9/18/83 (18 carries) 9/18/83 (19 carries) 12/7/80 (20 carries) 11/11/79 (17 carries) 11/4/79 (12 carries) 11/19/78 (20 carries) 9/10/78 (27 carries) 12/4/77 (27 carries) 11/27/77 (16 carries) 11/13/77 (22 carries) 11/13/77 (25 carries) 12/5/76 (26 carries) 11/29/76 (30 carries) 11/29/76 (20 carries) 11/7/76 (23 carries) 10/31/76 (34 carries) 9/12/76 (25 carries)
113 – Wendell Tyler at Phi. 102 – Wendell Tyler vs. TB 108 – Wendell Tyler at StL 107 – Wendell Tyler at Min. 125 – Lenvil Elliot vs. NO 147 – Paul Hofer at NO 102 – Paul Hofer at Oak. 104 – Paul Hofer vs. LA Rams 108 – O.J. Simpson vs. Chi. 107 – Delvin Williams at Min. 190 – Wilbur Jackson vs. NO 123 – Wilbur Jackson at NO 110 – Delvin Williams at NO 106 – Delvin Williams at SD 156 – Wilbur Jackson vs. Min. 153 – Delvin Williams vs. Min. 150 – Delvin Williams vs. Min. 151 – Delvin Williams vs. Was. 194 – Delvin Williams at GB 104 – Delvin Williams at GB	9/23/84 (21 carries) 12/4/83 (16 carries) 9/18/83 (18 carries) 9/18/83 (19 carries) 12/7/80 (20 carries) 11/11/79 (17 carries) 11/4/79 (12 carries) 11/19/78 (20 carries) 9/10/78 (27 carries) 12/4/77 (27 carries) 11/27/77 (16 carries) 11/13/77 (22 carries) 11/13/77 (25 carries) 11/23/76 (26 carries) 11/29/76 (30 carries) 11/29/76 (20 carries) 11/7/76 (23 carries) 11/7/76 (24 carries) 11/7/76 (25 carries) 11/7/76 (27 carries) 11/7/76 (27 carries) 11/7/76 (27 carries) 11/7/76 (27 carries) 11/7/76 (27 carries) 11/7/76 (27 carries) 11/7/76 (27 carries) 11/7/76 (27 carries) 11/7/76 (27 carries) 11/7/76 (27 carries) 11/7/76 (27 carries)
113 – Wendell Tyler at Phi. 102 – Wendell Tyler vs. TB 108 – Wendell Tyler at StL 107 – Wendell Tyler at Min. 125 – Lenvil Elliot vs. NO 147 – Paul Hofer at NO 102 – Paul Hofer at Oak. 104 – Paul Hofer vs. LA Rams 108 – O.J. Simpson vs. Chi. 107 – Delvin Williams at Min. 190 – Wilbur Jackson vs. NO 123 – Wilbur Jackson at NO 110 – Delvin Williams at NO 106 – Delvin Williams at SD 156 – Wilbur Jackson vs. Min. 153 – Delvin Williams vs. Min. 150 – Delvin Williams vs. Min. 151 – Delvin Williams vs. Was. 194 – Delvin Williams at GB 104 – Delvin Williams at GB 105 – Delvin Williams at Atl. 106 – Delvin Williams at Atl. 106 – Delvin Williams at Atl.	9/23/84 (21 carries) 12/4/83 (16 carries) 9/18/83 (18 carries) 9/18/83 (19 carries) 12/7/80 (20 carries) 11/11/79 (17 carries) 11/4/79 (12 carries) 11/19/78 (20 carries) 9/10/78 (27 carries) 12/4/77 (27 carries) 11/27/77 (16 carries) 11/13/77 (22 carries) 11/13/77 (25 carries) 10/23/77 (27 carries) 11/29/76 (26 carries) 11/29/76 (20 carries) 11/29/76 (20 carries) 11/29/76 (20 carries) 11/7/76 (23 carries) 11/7/76 (25 carries) 11/14/75 (10 carries) 11/16/75 (12 carries)
113 – Wendell Tyler at Phi. 102 – Wendell Tyler vs. TB 108 – Wendell Tyler at StL 107 – Wendell Tyler at Min. 125 – Lenvil Elliot vs. NO 147 – Paul Hofer at NO 102 – Paul Hofer at Oak. 104 – Paul Hofer vs. LA Rams 108 – O.J. Simpson vs. Chi. 107 – Delvin Williams at Min. 190 – Wilbur Jackson vs. NO 123 – Wilbur Jackson at NO 110 – Delvin Williams at NO 106 – Delvin Williams at SD 156 – Wilbur Jackson vs. Min. 153 – Delvin Williams vs. Min. 153 – Delvin Williams vs. Min. 150 – Delvin Williams vs. Was. 194 – Delvin Williams at SB 105 – Delvin Williams at GB 106 – Delvin Williams at GB 107 – Delvin Williams at CB 108 – Delvin Williams at CB 109 – Delvin Williams at CB 109 – Delvin Williams at CB 1000 – Delvin Williams at CB 1010 – Delvin Williams at CB 1010 – Delvin Williams at CB	9/23/84 (21 carries) 12/4/83 (16 carries) 9/18/83 (18 carries) 9/18/83 (19 carries) 12/7/80 (20 carries) 11/11/79 (17 carries) 11/4/79 (12 carries) 11/19/78 (20 carries) 9/10/78 (27 carries) 12/4/77 (27 carries) 11/27/77 (16 carries) 11/13/77 (22 carries) 11/13/77 (25 carries) 10/23/77 (27 carries) 11/29/76 (26 carries) 11/29/76 (20 carries) 11/29/76 (20 carries) 11/29/76 (30 carries) 11/29/76 (30 carries) 11/29/76 (25 carries) 11/29/76 (25 carries) 11/16/75 (10 carries) 11/16/75 (12 carries)
113 – Wendell Tyler at Phi. 102 – Wendell Tyler vs. TB 108 – Wendell Tyler at StL 107 – Wendell Tyler at Min. 125 – Lenvil Elliot vs. NO 147 – Paul Hofer at NO 102 – Paul Hofer at Oak. 104 – Paul Hofer vs. LA Rams 108 – O.J. Simpson vs. Chi. 107 – Delvin Williams at Min. 190 – Wilbur Jackson vs. NO 123 – Wilbur Jackson at NO 110 – Delvin Williams at NO 106 – Delvin Williams at SD 156 – Wilbur Jackson vs. Min. 153 – Delvin Williams vs. Min. 153 – Delvin Williams vs. Min. 150 – Delvin Williams vs. Was. 194 – Delvin Williams at SB 104 – Delvin Williams at GB 104 – Delvin Williams at Atl. 106 – Delvin Williams vs. Chi. 129 – Ken Willard at NYJ 125 – Vic Washington at NYJ	9/23/84 (21 carries) 12/4/83 (16 carries) 9/18/83 (18 carries) 9/18/83 (19 carries) 12/7/80 (20 carries) 11/11/79 (17 carries) 11/4/79 (12 carries) 11/19/78 (20 carries) 9/10/78 (27 carries) 12/4/77 (27 carries) 11/27/77 (16 carries) 11/13/77 (22 carries) 11/13/77 (25 carries) 10/23/77 (27 carries) 11/29/76 (26 carries) 11/29/76 (20 carries) 11/29/76 (20 carries) 11/7/76 (23 carries) 11/7/76 (25 carries) 11/7/76 (27 carries) 11/14/75 (10 carries) 11/16/75 (12 carries) 11/28/71 (15 carries) 11/28/71 (15 carries)
113 – Wendell Tyler at Phi. 102 – Wendell Tyler vs. TB 108 – Wendell Tyler at StL 107 – Wendell Tyler at Min. 125 – Lenvil Elliot vs. NO 147 – Paul Hofer at NO 102 – Paul Hofer at Oak. 104 – Paul Hofer vs. LA Rams 108 – O.J. Simpson vs. Chi. 107 – Delvin Williams at Min. 190 – Wilbur Jackson vs. NO 123 – Wilbur Jackson at NO 110 – Delvin Williams at NO 110 – Delvin Williams at SD 156 – Wilbur Jackson vs. Min. 153 – Delvin Williams vs. Min. 153 – Delvin Williams vs. Min. 180 – Delvin Williams vs. Was. 194 – Delvin Williams at GB 104 – Delvin Williams at GB 104 – Delvin Williams at Atl. 106 – Delvin Williams vs. Chi. 129 – Ken Willard at NYJ 125 – Vic Washington at NYJ 106 – Larry Schreiber vs. Atl.	9/23/84 (21 carries) 12/4/83 (16 carries) 9/18/83 (18 carries) 9/18/83 (19 carries) 12/7/80 (20 carries) 11/11/79 (17 carries) 11/4/79 (12 carries) 11/19/78 (20 carries) 9/10/78 (27 carries) 12/4/77 (27 carries) 11/27/77 (16 carries) 11/3/77 (22 carries) 11/13/77 (25 carries) 11/23/76 (26 carries) 11/29/76 (20 carries) 11/29/76 (20 carries) 11/29/76 (20 carries) 11/7/76 (23 carries) 11/7/76 (25 carries) 11/14/75 (10 carries) 11/16/75 (12 carries) 11/28/71 (15 carries) 11/28/71 (15 carries) 11/28/71 (27 carries)
113 – Wendell Tyler at Phi. 102 – Wendell Tyler vs. TB 108 – Wendell Tyler at StL 107 – Wendell Tyler at Min. 125 – Lenvil Elliot vs. NO 147 – Paul Hofer at NO 102 – Paul Hofer at Oak. 104 – Paul Hofer vs. LA Rams 108 – O.J. Simpson vs. Chi. 107 – Delvin Williams at Min. 190 – Wilbur Jackson vs. NO 123 – Wilbur Jackson at NO 110 – Delvin Williams at NO 106 – Delvin Williams at SD 156 – Wilbur Jackson vs. Min. 153 – Delvin Williams vs. Min. 153 – Delvin Williams vs. Min. 180 – Delvin Williams vs. Was. 194 – Delvin Williams at GB 104 – Delvin Williams at GB 104 – Delvin Williams at Att. 106 – Delvin Williams vs. Chi. 129 – Ken Willard at NYJ 106 – Larry Schreiber vs. Att. 117 – Ken Willard vs. Phi.	9/23/84 (21 carries) 12/4/83 (16 carries) 9/18/83 (18 carries) 9/8/83 (19 carries) 12/7/80 (20 carries) 11/11/79 (17 carries) 11/4/79 (12 carries) 11/19/78 (20 carries) 9/10/78 (27 carries) 12/4/77 (27 carries) 11/27/77 (16 carries) 11/3/77 (22 carries) 11/3/77 (25 carries) 11/23/76 (26 carries) 11/29/76 (20 carries) 11/29/76 (20 carries) 11/29/76 (20 carries) 11/7/76 (23 carries) 11/7/76 (25 carries) 11/16/75 (12 carries) 11/16/75 (12 carries) 11/28/71 (15 carries) 11/28/71 (27 carries) 11/28/71 (27 carries) 11/28/71 (27 carries) 11/24/74 (20 carries) 12/24/74 (20 carries)
113 – Wendell Tyler at Phi. 102 – Wendell Tyler vs. TB 108 – Wendell Tyler at StL 107 – Wendell Tyler at Min. 125 – Lenvil Elliot vs. NO 147 – Paul Hofer at NO 102 – Paul Hofer at Oak. 104 – Paul Hofer vs. LA Rams 108 – O.J. Simpson vs. Chi. 107 – Delvin Williams at Min. 190 – Wilbur Jackson vs. NO 123 – Wilbur Jackson at NO 110 – Delvin Williams at NO 110 – Delvin Williams at SD 156 – Wilbur Jackson vs. Min. 153 – Delvin Williams vs. Min. 153 – Delvin Williams vs. Min. 180 – Delvin Williams vs. Was. 194 – Delvin Williams at GB 104 – Delvin Williams at GB 104 – Delvin Williams at Atl. 106 – Delvin Williams vs. Chi. 129 – Ken Willard at NYJ 125 – Vic Washington at NYJ 106 – Larry Schreiber vs. Atl.	9/23/84 (21 carries) 12/4/83 (16 carries) 9/18/83 (18 carries) 9/18/83 (19 carries) 12/7/80 (20 carries) 11/11/79 (17 carries) 11/4/79 (12 carries) 11/19/78 (20 carries) 9/10/78 (27 carries) 12/4/77 (27 carries) 11/27/77 (16 carries) 11/3/77 (22 carries) 11/13/77 (25 carries) 11/23/76 (26 carries) 11/29/76 (20 carries) 11/29/76 (20 carries) 11/29/76 (20 carries) 11/7/76 (23 carries) 11/7/76 (25 carries) 11/14/75 (10 carries) 11/16/75 (12 carries) 11/28/71 (15 carries) 11/28/71 (15 carries) 11/28/71 (27 carries)

49ERS 100-YARD RECEIVERS SINCE 1970

190 Vernen Devie ve Ara	10/12/12 (9 actobas)
180 – Vernon Davis vs. Arz. 208 – Anguan Boldin vs. GB	10/13/13 (8 catches)
172 – Michael Crabtree vs. Arz.	9/8/13 (13 catches) 12/30/12 (8 catches)
107 – Michael Crabtree at NE	12/16/12 (7 catches)
101 – Michael Crabtree at NL	12/2/12 (7 catches)
113 – Michael Crabtree vs. Buf.	10/7/12 (6 catches)
106 – Vernon Davis vs. Buf.	10/7/12 (5 catches)
118 – Vernon Davis at StL	1/1/12 (8 catches)
120 – Michael Crabtree vs. Arz.	11/20/11 (5 catches)
114 – Vernon Davis at Cin.	9/25/11 (8 catches)
122 – Michael Crabtree at StL	12/26/10 (6 catches)
106 – Joshua Morgan at SD	12/16/10 (7 catches)
126 – Vernon Davis at GB	12/5/10 (4 catches)
105 – Michael Crabtree vs. Phi.	10/10/10 (9 catches)
104 – Vernon Davis vs. Phi.	10/10/10 (5 catches)
102 – Frank Gore at KC	9/26/10 (9 catches)
111 – Vernon Davis at Sea.	12/6/09 (6 catches)
108 – Vernon Davis at GB	11/22/09 (6 catches)
102 – Vernon Davis vs. Ten.	11/8/09 (10 catches)
125 – Isaac Bruce at Dal.	11/23/08 (8 catches)
120 – Arnaz Battle at NO	9/28/08 (7 catches)
153 – Isaac Bruce at Sea.	9/14/08 (4 catches)
131 – Antonio Bryant vs. StL	9/17/06 (4 catches)
114 – Antonio Bryant at Arz.	9/10/06 (4 catches)
119 – Brandon Lloyd vs. Sea.	11/20//05 (7 catches)
102 – Brandon Lloyd at Arz.	10/2/05 (7 catches)
142 – Brandon Lloyd vs. Dal.	9/25/05 (4 catches)
101 – Cedrick Wilson vs. Car. 162 – Eric Johnson vs. Arz.	11/14/04 (5 catches) 10/10/04 (13 catches)
113 – Eric Johnson vs. Atz.	10/3/04 (10 catches)
112 – Curtis Conway at NO	9/19/04 (8 catches)
127 – Terrell Owens at Cin.	12/14/03 (8 catches)
155 – Terrell Owens vs. Pit.	11/17/03 (8 catches)
152 – Terrell Owens vs. TB	10/19/03 (6 catches)
112 – Terrell Owens vs. Chi.	9/7/03 (7 catches)
123 – Terrell Owens at Dal.	12/8/02 (12 catches)
166 – Terrell Owens vs. Phi.	11/25/02 (13 catches)
171 – Terrell Owens at SD	11/17/02 (7 catches)
191 – Terrell Owens at Oak.	11/3/02 (12 catches)
132 – Terrell Owens vs. Arz.	10/27/02 (8 catches)
<u>116 – Terrell Owens at NO</u>	1/6/02 (2 catches)
103 – Terrell Owens at Ind.	11/25/01 (6 catches)
100 – Terrell Owens vs. NO	11/11/01 (8 catches)
125 – Terrell Owens vs. Det.	11/4/01 (9 catches)
105 – Garrison Hearst at Chi.	10/28/01 (4 catches)
183 – Terrell Owens at Atl.	10/14/01 (9 catches)
118 – Terrell Owens vs. Car.	10/7/01 (8 catches)
283 – Terrell Owens vs. Chi.	12/17/00 (20 catches)
129 – Terrell Owens vs. NO	12/10/00 (6 catches)
115 – Terrell Owens vs. StL 112 – Charlie Garner at Car.	10/29/00 (8 catches)
176 – Terrell Owens vs. Oak.	10/22/00 (7 catches)
108 – Terrell Owens at StL	10/8/00 (12 catches) 9/17/00 (6 catches)
143 – Jerry Rice at Atl.	1/3/00 (6 catches)
130 – J.J. Stokes at Atl.	1/3/00 (5 catches)
157 – Jerry Rice at Cin.	12/5/99 (9 catches)
145 – Terrell Owens at Cin.	12/5/99 (9 catches)
120 – Terrell Owens vs. StL	11/21/99 (6 catches)
115 – Jerry Rice at NE	12/20/98 (5 catches)
140 – Terrell Owens vs. NYG	11/30/98 (5 catches)
103 – Garrison Hearst vs. NO	11/22/98 (4 catches)
169 – Jerry Rice at Atl.	11/15/98 (10 catches)

100 T 0	40/05/00 (F t.l)
120 – Terrell Owens at StL.	10/25/98 (5 catches)
110 – J.J. Stokes vs. Ind.	10/18/98 (9 catches)
162 – Jerry Rice vs. Atl.	9/27/98 (8 catches)
105 – Garrison Hearst vs. Atl.	9/27/98 (4 catches)
111 – J.J. Stokes vs. NYJ	9/6/98 (7 catches)
129 – Jerry Rice vs. Car.	12/8/96 (10 catches)
110 – Terrell Owens vs. Car.	12/8/96 (5 catches)
116 – Ted Popson vs. Cin.	10/20/96 (8 catches)
108 – Jerry Rice at StL	10/6/96 (7 catches)
127 – Jerry Rice at Car.	9/22/96 (10 catches)
153 – Jerry Rice at Atl.	12/24/95 (12 catches)
106 – J.J. Stokes at Atl.	12/24/95 (5 catches)
289 – Jerry Rice vs. Min.	12/18/95 (14 catches)
121 – Jerry Rice at Car.	12/10/95 (6 catches)
149 – Jerry Rice at Mia.	11/20/95 (8 catches)
161 – Jerry Rice at Dal.	11/12/95 (5 catches)
111 – Jerry Rice vs. Car.	11/5/95 (8 catches)
108 – Jerry Rice vs. NO	10/29/95 (8 catches)
181 – Jerry Rice at Det.	9/25/95 (11 catches)
167 – Jerry Rice vs. Atl.	9/10/95 (11 catches)
121 – Jerry Rice vs. Den.	12/17/94 (9 catches)
106 – Rickey Watters vs. Den.	12/17/94 (4 catches)
144 – Jerry Rice at SD	12/11/94 (12 catches)
165 – Jerry Rice vs. LA Rams	11/20/94 (16 catches)
147 – Jerry Rice at LA Rams	9/18/94 (11 catches)
103 – John Taylor at LA Rams	9/18/94 (7 catches)
169 – Jerry Rice vs. LA Raiders	9/5/94 (7 catches)
132 – Jerry Rice at Det.	12/19/93 (4 catches)
115 – John Taylor at Det.	12/19/93 (4 catches)
105 – Jerry Rice at Atl.	12/11/93 (6 catches)
150 – John Taylor at LA Rams	11/14/93 (8 catches)
155 – Jerry Rice vs. Phx.	10/24/93 (9 catches)
118 – Jerry Rice vs. TB	12/19/92 (7 catches)
133 – Jerry Rice vs. Phi.	11/29/92 (8 catches)
183 – Jerry Rice vs. Atl.	10/18/92 (7 catches)
159 – Mike Sherrard vs. Buf.	9/13/92 (6 catches)
112 – John Taylor vs. Buf.	9/13/92 (5 catches)
125 – Jerry Rice vs. Chi.	12/23/91 (5 catches)
113 – John Taylor at Sea.	12/8/91 (7 catches)
154 – Jerry Rice vs. NO	12/1/91 (9 catches)
121 – John Taylor at LA Rams	11/25/91 (6 catches)
127 – John Taylor at Atl.	11/3/91 (2 catches)
138 – Jerry Rice vs. Atl.	10/13/91 (7 catches)
150 – Jerry Rice vs. SD	9/8/91 (9 catches)
118 – Jerry Rice at Min.	12/30/90 (9 catches)
104 – Jerry Rice at LA Rams	12/17/90 (5 catches)
101 – Jerry Rice at Cin.	12/9/90 (8 catches)
147 – Jerry Rice at Dal.	11/11/90 (12 catches)
107 James Diag at CD	11/4/90 (6 catches)
132 – John Taylor at Hou.	10/7/90 (4 catches)
00F L D' All	10/24/90 (13 catches)
225 – Jerry Rice at Ati. 171 – Jerry Rice vs. Atl.	9/23/90 (8 catches)
125 – Brent Jones vs. Atl.	9/23/90 (5 catches)
160 – John Taylor vs. Was.	9/16/90 (8 catches)
101 James Diagree Chi	12/24/89 (4 catches)
286 – John Taylor at LA Rams	12/11/89 (11 catches)
400 Liber Teadler of All	12/3/89 (5 catches)
162 – John Taylor at Att. 117 – Jerry Rice vs. NYG	11/27/89 (7 catches)
106 – Jerry Rice vs. GB	11/19/89 (9 catches)
112 – Jerry Rice vs. NE	10/22/89 (6 catches)
103 – Tom Rathman vs. NE	10/22/89 (11 catches)
149 – Jerry Rice at NO	10/8/89 (7 catches)
170 - JOHY MICE ALINU	TOTOTOS (T CARCITES)

49ERS 100-YARD RECEIVERS SINCE 1970 (CONT.)

136 – John Taylor at Phi.	9/24/89 (6 catches)
164 – Jerry Rice at Phi.	9/24/89 (6 catches)
122 – Jerry Rice at TB	9/17/89 (8 catches)
163 – Jerry Rice at Ind.	9/10/89 (6 catches)
171 – Jerry Rice at SD	11/27/88 (6 catches)
105 – Jerry Rice vs. Was.	11/21/88 (3 catches)
163 – Jerry Rice at Sea.	9/25/88 (6 catches)
163 – Jerry Rice vs. Atl.	0/10/00 (0 aatabaa)
109 – Jerry Rice at NYG	9/11/88 (4 catches)
126 – Jerry Rice vs. Cle.	11/29/87 (7 catches)
103 – Jerry Rice at TB	11/22/87 7 catches)
108 – Jerry Rice vs. NO	11/15/87 (4 catches)
104 – Mike Wilson at Cin.	9/20/87 (7 catches)
106 – Jerry Rice at Pit.	0/40/07 (0)
204 – Jerry Rice at Was.	11/17/86 (12 catches)
156 – Jerry Rice vs. StL	
144 – Jerry Rice vs. Min.	
172 – Jerry Rice vs. Ind.	
120 – Jerry Rice vs. NO	9/21/86 (7 catches)
100 – Dwight Clark vs. NO	9/21/86 (7 catches)
157 – Jerry Rice at LA Rams	9/14/86 (6 catches)
100 – Dwight Clark at TB	9/7/86 (7 catches)
111 - Jerry Rice vs. Dal.	12/22/85 (7 catches)
241 – Jerry Rice vs. LA Rams	12/9/85 (10 catches)
132 - Roger Craig at LA Rams	10/27/85 (6 catches)
167 – Roger Craig at Atl.	10/6/85 (12 catches)
125 – Renaldo Nehemiah vs. Min.	12/8/84 (6 catches)
105 – Freddie Solomon at Cle.	11/11/84 (5 catches)
124 - Dwight Clark vs. Cin.	
127 – Dwight Clark at Hou.	10/21/84 (5 catches)
105 - Dwight Clark vs. Was.	9/10/84 (5 catches)
103 – Freddie Solomon vs. Atl.	9/25/83 (6 catches)
121 – Freddie Solomon at StL	9/18/83 (3 catches)
104 – Dwight Clark at KC	12/26/82 (4 catches)
101 - Dwight Clark vs. Atl.	12/19/82 (8 catches)
135 - Dwight Clark vs. SD	12/11/82 (12 catches)
102 – Jeff Moore at LA Rams	12/2/82 (8 catches)
103 - Dwight Clark at StL	11/21/82 (6 catches)
127 – Dwight Clark at Den.	9/19/82 (9 catches)
109 – Freddie Solomon at Den.	9/19/82 (4 catches)

106 - Dwight Clark vs. LA Raiders	9/12/82 (6 catches)
124 – Freddie Solomon at LA Rams	11/22/81 (5 catches)
128 – Dwight Clark vs. Atl.	11/8/81 (7 catches)
109 – Dwight Clark vs. LA Rams	10/25/81 (8 catches)
135 – Dwight Clark vs. Dal.	10/11/81 (4 catches)
113 – Freddie Solomon vs. Chi.	9/13/81 (5 catches)
155 – Dwight Clark vs. NO	12/7/80 (6 catches)
104 – Freddie Solomon at GB	11/9/80 (5 catches)
148 – Dwight Clark at Dal.	10/12/80 (8 catches)
132 – Freddie Solomon vs. Atl.	9/28/80 (5 catches)
135 – Paul Hofer vs. StL	9/14/80 (9 catches)
114 - Paul Hofer at NO	9/7/80 (7 catches)
130 – Paul Hofer at Atl.	12/16/79 (9 catches)
104 – Paul Hofer at NYG	10/14/79 (9 catches)
144 - Freddie Solomon vs. NO	9/23/79 (8 catches)
107 – Freddie Solomon at Min.	9/2/79 (4 catches)
110 – Freddie Solomon at Hou.	9/17/78 (3 catches)
130 - Gene Washington vs. Dal.	12/12/77 (5 catches)
112 – Gene Washington vs. Det.	10/23/77 (4 catches)
104 – Willie McGee at Sea.	9/26/76 (5 catches)
101 - Gene Washington at Phi.	11/30/75 (6 catches)
144 - Gene Washington at LA Rams	11/9/75 (5 catches)
121 - Gene Washington at Dal.	11/10/74 (7 catches)
133 – Ted Kwalick at Det.	11/4/73 (8 catches)
101 - Dan Abramowicz vs. NO	10/21/73 (4 catches)
118 - Gene Washington vs. Min.	10/14/73 (8 catches)
119 – Gene Washington vs. Min.	12/16/72 (4 catches)
114 - Gene Washington at Chi.	11/18/72 (4 catches)
164 - Gene Washington at GB	11/5/72 (6 catches)
102 – Ted Kwalick vs. NO	10/22/72 (2 catches)
126 – Ted Kwalick vs. NYG	10/15/72 (6 catches)
140 - Gene Washington vs. SD	9/17/72 (8 catches)
160 – Gene Washington vs. NE	10/31/71 (5 catches)
112 - Gene Washington at Phi.	10/3/71 (3 catches)
131 - Gene Washington at NO	12/13/70 (5 catches)
115 – Gene Washington vs. Atl.	12/6/70 (3 catches)
119 – Gene Washington at Chi.	11/8/70 (5 catches)
126 – Gene Washington vs. NO	10/18/70 (4 catches)
145 – Gene Washington at LA Rams	10/11/70 (7 catches)

ALL-TIME RETURNS FOR TOUCHDOWNS

	TIME INTERCEPTION			DATE 12/11/66	
DATE 10/6/13	PLAYER Brock, Tramaine	<u>YARDS</u> 18	OPPONENT vs. Hou.	11/24/66	
11/25/12	Whitner, Donte	42	vs. nou. at NO	10/16/66	
11/25/12	Brooks, Ahmad	50	at NO	11/22/59	
10/9/11	Rogers, Carlos	31	vs. TB	11/30/58	
1/2/11	Brown, Tarell	62	vs. Arz.	10/27/57 12/8/56	
12/12/10	Goldson, Dashon	39	vs. Sea.	10/16/55	
10/24/10	McDonald, Ray	31	at Car.	10/17/54	
10/4/09	Willis, Patrick	23	vs. StL	9/26/54	
9/14/08 12/31/06	Willis, Patrick Harris, Walt	86 28	at Sea. at Den.	12/6/53	
1/1/06	Adams, Mike	40	vs. Hou.	10/12/52	
11/27/05	Spencer, Shawntae	61	at Ten.	10/14/51	
9/25/05	Parrish, Tony	34	vs. Dal.	11/5/50	
9/7/03	Plummer, Ahmed	68	vs. Chi.		AII
10/6/02	Webster, Jason	37	vs. StL		ALL
11/25/01	Bronson, Zack	48	at Ind.	DATE 10/07/10	
10/28/01 12/3/00	Bronson, Zack	97 46	at Chi. at SD	10/27/13 9/30/12	ì
11/19/00	Montgomery, Monty Webster, Jason	70	vs. Atl.	10/4/09	i
10/17/99	Walker, Darnell	27	vs. Car.	10/4/09	i
9/19/99	Shulters, Lance	64	at NO	11/25/07	Ė
1/3/98	Norton, Ken Jr.	23	vs. Min.	10/8/06	(
12/15/97	Hanks, Merton	55	vs. Den.	10/2/05	
9/29/96	Pope, Marquez	55	vs. Atl.	10/2/05	9
11/26/95	Davis, Eric	86	vs. StL	11/28/04	9
10/22/95	Norton, Ken Jr.	35	at StL	10/31/04	(
10/22/95 9/10/95	Norton, Ken Jr. McDonald, Tim	21 13	at StL vs. Atl.	10/26/03 10/28/01	1
9/3/95	McDonald, Tim	52	at NO	10/24/99	,
1/15/95	Davis, Eric	44	vs. Dal.	10/17/99	ì
12/11/94	Sanders, Deion	90	at SD	10/10/99	1
11/6/94	McDonald, Tim	73	at Was.	12/15/97	(
10/16/94	Sanders, Deion	93	at Atl.	11/10/97	ŀ
9/25/94	Sanders, Deion	74	vs. NO	11/17/96	[
11/22/93 10/31/93	Hanks, Merton	67 31	vs. NO vs. LA Rams	12/24/95	l \
10/3/93	McGruder, Michael Davis, Eric	41	vs. LA Railis vs. Min.	12/3/95 11/12/95	١
9/6/92	Johnson, John	56	at NYG	10/16/94	i
1/12/91	Carter, Michael	61	vs. Was.*	11/14/93	j
1/6/90	Lott, Ronnie	58	vs. Min.*	10/17/93	[
1/9/88	Fuller, Jeff	48	vs. Min.*	11/1/92	9
11/9/86	Holmoe, Tom	78	vs. StL Cardinals	12/22/91	(
10/26/86	Nixon, Tory Lott, Ronnie	88	at GB	11/12/89	ŀ
10/26/86 10/5/86	McKyer, Tim	55 21	at GB vs. Ind.	12/27/87 12/1/85	-
9/28/86	Holmoe, Tom	66*	at Mia.	10/20/85	i
10/13/85	Williamson, Carlton	43	vs. Chi.	9/22/85	i
12/2/84	McLemore, Dana	54	at Atl.	12/2/84	
11/25/84	Shell, Todd	53	at NO	10/23/83	E
12/19/83	Wright, Eric	48	vs. Dal.	10/4/81	ŀ
10/16/83	Hicks, Dwight	62	at NO	10/3/76	E
9/18/83 9/18/83	Collier, Tim Hicks, Dwight	32 40	at StL Cardinals at StL Cardinals	11/16/75 10/26/75	ŀ
9/8/83	Wright, Eric	60	at SiL Gardinais at Min.	12/15/74	[
12/26/82	Lott, Ronnie	83	at KC	12/2/73	i
1/3/82	Lott, Ronnie	20	vs. NYG*	11/23/72	Ì
11/22/81	Lott, Ronnie	25	at LA Rams	12/26/71	ŀ
10/11/81	Lott, Ronnie	41	vs. Dal.	10/31/71	E
10/4/81	Hicks, Dwight	32	at Was.	10/24/71	ŀ
9/27/81	Lott, Ronnie	26	vs. NO	10/19/69	L
10/1/78	Leonard, Anthony	30 37	vs. Cin. vs. NO	10/27/68 10/15/67	1
10/19/75 12/15/74	Allen, Nate Wilcox, Dave	3 <i>1</i> 21	vs. NO vs. NO	12/11/66	,
11/23/72	Vanderbundt, Skip	21	at Dal.	10/9/66	ŀ
10/29/72	Vanderbundt, Skip	37	at Atl.	11/28/65	i
10/1/72	Simpson, Mike	32	at NO	11/14/65	i
12/20/70	Johnson, Jimmy	36	at Oak.	11/14/65	١
9/27/70	Phillips, Mel	35	vs. Cle.	10/24/65	(
10/26/69	Woitt, Johnny	57	at Bal.	9/19/65	ŀ
11/24/68 11/24/68	Belk, Bill Alexander, Kermit	6 66	at Pit. at Pit.	10/14/62 10/18/59	\
9/15/68	Hindman, Stan	25	at Bal. Colts	10/16/39	1
* Postsoson	imaman, otan	20	מנ שמו. טטונס	I	

<u>DATE</u>	<u>PLAYER</u>	<u>YARDS</u>	<u>OPPONENT</u>
12/11/66	Randolph, Alvin	94	vs. Chi.
11/24/66	Dowdle, Mike	27	at Det.
10/16/66	Johnson, Jimmy	35	at Atl.
11/22/59	Mertens, Jerry	30	at Bal. Colts
11/30/58	Hazeltine, Matt	13	at Bal. Colts
10/27/57	Herchman, Bill	54	vs. Chi.
12/8/56	Moegle, Dick	32	vs. GB
10/16/55	Berry, Rex	44	at Det.
10/17/54	Brown, Hardy	41	at Chi.
9/26/54	Berry, Rex	34	vs. Was.
12/6/53	Berry, Rex	29	vs. GB
10/12/52	Burke, Don	35	at Det.
10/14/51	Cason, Jim	65	at Pit.
11/5/50	Livingston, Howie	35	at LA Rams

	ALL TIME ELIMBLE	DETIIDNS EO	D TDC
DATE	ALL-TIME FUMBLE		
DATE	PLAYER Claude Dem	YARDS	OPPONENT
10/27/13	Skuta, Dan	47 51	at Jax.
9/30/12 10/4/09	Rogers, Carlos McDonald, Ray	11	at NYJ vs. StL
10/4/09	McKillop, Scott	end zone	vs. StL
11/25/07	Banta–Cain, Tully	end zone	at Arz.
10/8/06	Oliver, Melvin	12	vs. Oak.
10/2/05	Johnson, Derrick	78	at Arz. (Mex. City)
10/2/05	Smith, Derek	end zone	at Arz. (Mex. City)
11/28/04	Smith, Derek	46	vs. Mia.
10/31/04	Carpenter, Dwaine	80	at Chi.
10/26/03	Harris, Kwame	1	at Arz.
10/28/01	Peterson, Julian	26	at Chi.
10/24/99	Walker, Darnell	71	at Min.
10/17/99	McMillan, Mark	41	vs. Car.
10/10/99	Young, Bryant	end zone	at StL
12/15/97	Greene, Kevin	40	vs. Den.
11/10/97	Hanks, Merton	38	at Phi.
11/17/96 12/24/95	Doleman, Chris	end zone end zone	vs. Bal. at Atl.
12/24/95	Rice, Jerry Woodall, Lee	96	vs. Buffalo
11/12/95	Hanks, Merton	38	at Dal.
10/16/94	McDonald, Tim	49	at Atl.
11/14/93	Tamm, Ralph	1	at TB
10/17/93	Davis, Eric	47	at Dal.
11/1/92	Sherrard, Mike	38	at Phx. Cardinals
12/22/91	Griffin, Don	99	vs. Chi.
11/12/89	Haley, Charles	3	vs. Atl.
12/27/87	Taylor, John	26	vs. LA Rams
12/1/85	Turner, Keena	65	at Was.
10/20/85	McIntyre, Guy	end zone	at Det.
9/22/85	McColl, Milt	28	at LA Raiders
12/2/84	Johnson, Gary	33	at Atl.
10/23/83 10/4/81	Board, Dwaine Hicks, Dwight	end zone 80	at LA Rams at Was.
10/4/01	Elam, Cleveland	31	vs. NYJ
11/16/75	Hart, Tommy	10	vs. Chi.
10/26/75	McGill, Ralph	14	at NE
12/15/74	Belk, Bill	19	vs. NO
12/2/73	Hall, Windlan	66	vs. Phi.
11/23/72	Vanderbundt, Skip	73	at Dal.
12/26/71	Hoskins, Bob	end zone	vs. Was.*
10/31/71	Blue, Forrest	25	vs. NE
10/24/71	Hart, Tommy	63	at StL Cardinals
10/19/69	Lakes, Roland	2	vs. Atl.
10/27/68	Witcher, Dick	12	at Det.
10/15/67	Windsor, Bob	2	at Phi.
12/11/66 10/9/66	Alexander, Kermit	14 22	vs. Chi.
11/28/65	Hazeltine, Matt Kopay, Dave	end zone	vs. GB at Min.
11/26/65	Miller, Clark	75	at Det.
11/14/65	Wilcox, Dave	8	at Det.
10/24/65	Chapple, Jack	8	vs. Min.
9/19/65	Krueger, Charlie	6	vs. Chi.
10/14/62	Woodson, Abe	37	at Chi.
10/18/59	Hazeltine, Matt	40	at Det.

ALL-TIME BLOCKED FIELD GOALS RETURNED FOR TDS

(1970-Present)				
DATE	<u>PLAYER</u>	YARDS	<u>OPPONENT</u>	
9/27/09	Clements, Nate	59	at Min.	
10/19/08	Clements, Nate	74	at NYG	
10/12/08	Strickland, Donald	41	vs. Phi.	
10/15/89	Jackson, Johnnie	62	at Dal.	
9/26/71	Taylor, Bruce	58	at NO	
12/13/70	Taylor, Bruce	92	at NO	

	ALL-TIME PUNT R	ETURNS FOR	TDS
DATE	PLAYER	YARDS	<u>OPPONENT</u>
9/11/11	Ginn Jr., Ted	55	vs. Sea.
12/26/10	Ginn Jr., Ted	78	at StL
9/11/05	Amey, Otis	75	vs. StL
10/10/04	Battle, Arnaz	71	vs. Arz.
12/1/02	Williams, Jimmy	89	vs. Sea.
12/27/98	McQuarters, R.W.	72	vs. StL
11/11/97	Levy, Chuck	73	at Phi.
12/19/95	Carter, Dexter	78	vs. Min.
10/3/93	Carter, Dexter	72	vs. Min.
11/9/92	Hanks, Merton	48	at Atl.
11/21/88	Taylor, John	95	vs. Was.
10/2/88	Taylor, John	77	vs. Det.
12/14/87	McLemore, Dana	83	vs. Chi.
11/23/86	Griffin, Don	76	vs. Atl.
10/8/84	McLemore, Dana	79	at NYG
12/19/83	McLemore, Dana	56	vs. Dal.
1/2/83	McLemore, Dana	93	vs. LA Rams
12/7/80	Solomon, Freddie	57	vs. NO
10/26/80	Solomon, Freddie	53	vs. TB
10/17/76	Leonard, Anthony	60	vs. NO
9/26/76	McGill, Ralph	50	at Sea.
11/24/74	Moore, Manfred	88	vs. Atl.
12/11/66	Alexander, Kermit	44	vs. Chi.
11/15/64	Alexander, Kermit	70	vs. GB
10/21/62	Woodson, Abe	85	at GB
11/5/61	Woodson, Abe	80	vs. Det.
12/16/56	Arenas, Joe	67	at Bal. Colts
10/19/52	McElhenny, Hugh	94	at Chi.
19.26/52	O'Donahue, Pat	23	vs. Dal.
10/28/51	Nomellini, Leo	20	vs. LA Rams
* - Postseason			

	ALL-TIME KICKOFF	RETURNS FO	R TDS
DATE	PLAYER	YARDS	OPPONENT
9/11/11	Ginn Jr., Ted	102	vs. Sea.
11/10/08	Rossum, Allen	104	at Arz.
11/2/03	Wilson, Cedrick	95	vs. StL
1/11/98	Levy, Chuck	95	vs. GB*
11/16/97	Kirby, Terry	101	vs. Car.
11/6/94	Carter, Dexter	96	at Was.
12/1/91	Carter, Dexter	98	vs. NO
12/20/87	Cribbs, Joe	92	vs. Atl.
12/1/85	Monroe, Carl	95	at Was.
11/22/81	Lawrence, Amos	92	at LA Rams
11/2/80	Owens, James	101	at Det.
11/18/79	Owens, James	85	vs. Den.
11/19/78	Williams, Dave	89	vs. LA Rams
12/4/77	Williams, Dave	80	at Min.
12/23/72	Washington, Vic	97	vs. Dal.*
10/29/72	Washington, Vic	98	at Atl.
11/17/63	Woodson, Abe	99	at NYG
9/29/63	Woodson, Abe	95	at Min.
9/15/63	Woodson, Abe	103	vs. Min.
10/1/61	Woodson, Abe	98	at Det.
12/18/60	Lyles, Lenny	97	vs. Bal. Colts
11/22/59	Woodson, Abe	105	at LA Rams
11/4/56	Arenas, Joe	90	vs. Det.

ALL-TIME BLOCKED PUNTS RETURNED FOR TDS

(1970-Present)

DATE	<u>PLAYER</u>	YARDS	<u>OPPONENT</u>
10/3/10	Taylor Mays	0	at Atl.
9/25/77	Mike Baldassin	0	vs. Mia.
9/21/75	Dave Washington	15	at Min.
12/15/73	Windlan Hall	0	vs. Pit.

ALL-TIME 1,000/3,000 YARD SEASONS

	RUSHING			RECEIVING			PASSING	
YARDS	<u>PLAYER</u>	YEAR	<u>YARDS</u>	<u>PLAYER</u>	YEAR	YARDS	<u>PLAYER</u>	YEAR
1,695	Frank Gore	2006	*1,848	Jerry Rice	1995	4,278	Jeff Garcia	2000
1,570	Garrison Hearst	1998	1,570	Jerry Rice	1986	4,170	Steve Young	1998
1,502	Roger Craig	1988	1,503	Jerry Rice	1993	4,023	Steve Young	1993
1,262	Wendell Tyler	1984	1,502	Jerry Rice	1990	3,969	Steve Young	1994
1,229	Charlie Garner	1999	1,499	Jerry Rice	1994	3,944	Joe Montana	1990
1,214	Frank Gore	2012	1,483	Jerry Rice	1989	3,910	Joe Montana	1983
1,211	Frank Gore	2011	1,451	Terrell Owens	2000	3,653	Joe Montana	1985
1,206	Garrison Hearst	2001	1,412	Terrell Owens	2001	3,652	Steve DeBerg	1979
1,203	Delvin Williams	1976	1,344	Dave Parks	1965	3,630	Joe Montana	1984
1,142	Charlie Garner	2000	1,306	Jerry Rice	1988	3,565	Joe Montana	1981
1,120	Frank Gore	2009	1,300	Terrell Owens	2002	3,538	Jeff Garcia	2001
1,102	Frank Gore	2007	1,254	Jerry Rice	1996	3,521	Joe Montana	1989
1,054	Roger Craig	1989	1,206	Jerry Rice	1991	3,465	Steve Young	1992
1,050	Roger Craig	1985	1,201	Jerry Rice	1992	3,344	Jeff Garcia	2002
1,049	Joe Perry	1954	1,157	Jerry Rice	1998	3,200	Steve Young	1995
1,036	Frank Gore	2008	1,105	Michael Crabtree	2012	3,150	Alex Smith	2011
1,036	J.D. Smith	1959	1,105	Dwight Clark	1981	3,112	John Brodie	1965
1,024	Kevan Barlow	2003	1,102	Terrell Owens	2003	3,054	Joe Montana	1987
1,019	Garrison Hearst	1997	1,100	Gene Washington	1970	3,029	Steve Young	1997
1,018	Joe Perry	1953	1,097	Terrell Owens	1998	3,020	John Brodie	1968
1,013	Ricky Watters	1992	1,078	Jerry Rice	1987			
			1,077	John Taylor	1989			
			1,032	R.C. Owens	1961			
			1,016	Roger Craig	1985			
			1,011	John Taylor	1991			

	RUSH	ING (B	ASED	ON YA	RDS]	
YEAR	PLAYER	ATT	YDS	AVG	LG	TD	RANK
1946	Standlee, Norm	134	683	5.1		2	
1947	Strzykalski, John	143	906	6.3	50	5	
1948	Strzykalski, John	141	915	6.5		4	
1949	Perry, Joe	115	783	6.8	59	8	
1950	Perry, Joe	124	647	5.2	78t	5	5
1951	Perry, Joe	136	677	5.0	58t	3	5
1952	Perry, Joe	158	725	4.6	78t	8	3
1953	Perry, Joe	192	1,018	5.3	51t	10	1
1954 1955	Perry, Joe Perry, Joe	<u>173</u> 156	1,049 701	6.1 4.5	58 42	<u>8</u> 2	<u>1</u> 5
1956	McElhenny, Hugh	185	916	5.0	86t	8	3
1957	McElhenny, Hugh	102	478	4.7	61	1	15
1958	Perry, Joe	125	758	6.1	73t	4	3
1959	Smith, J.D.	207	1,036	5.0	73t	10	2
1960	Smith, J.D.	174	780	4.5	41	5	5
1961	Smith, J.D.	167	823	4.9	33	8	<u>5</u>
1962	Smith, J.D.	258	907	3.5	28	6	6
1963	Smith, J.D.	162	560	3.5	<u>52t</u>	5	13
1964	Kopay, Dave	75	271	3.6	18	0	32
1965	Willard, Ken	189	778	4.1	32	5	<u>4</u> 5
<u>1966</u> 1967	Willard, Ken Willard, Ken	191 169	763 510	4.0 3.0	49 20	<u>5</u> 5	<u> </u>
1968	Willard, Ken	227	967	4.3	69t	7	2
1969	Willard, Ken	171	557	3.3	18	7	13
1970	Willard, Ken	236	789	3.3	20	7	9/6
1971	Willard, Ken	216	855	4.0	49	4	15/9
1972	Washington, Vic	141	468	3.3	33	3	42/20
1973	Washington, Vic	151	534	3.5	25	8	32/15
1974	Jackson, Wilbur	174	705	4.1	64	0	17/8
1975	Williams, Delvin	117	631	5.4	52	3	21/13
1976	Williams, Delvin	248	1,203	4.9	80t	7	3/2
1977	Williams, Delvin	268	931	3.5	40	7	10/5
1978	Simpson, O.J.	161	593	3.7	34	1	39/19
1979	Hofer, Paul	123 171	615 720	5.0 4.2	47 47	<u>7</u> 5	33/17 23/12
1980 1981	Cooper, Earl Patton, Ricky	152	543	3.6	28	4	35/16
1982	Moore, Jeff	85	281	3.3	19	4	37/16
1983	Tyler, Wendell	176	856	4.9	39	4	19/10
1984	Tyler, Wendell	246	1,262	5.1	40	7	5/5
1985	Craig, Roger	214	1,050	4.9	62t	9	13/8
1986	Craig, Roger	204	830	4.1	25	7	13/8
1987	Craig, Roger	215	815	3.8	25	3	8/5
1988	Craig, Roger	310	1,502	4.8	46t	9	3/2
1989	Craig, Roger	271	1,054	3.9	27	6	10/5
1990	Carter, Dexter	114	460	4.0	74t	1	39/19
1991 1992	Henderson, Keith Watters, Ricky	137	561 1,013	4.1 4.9	25 43	<u>2</u> 9	30/11 13/8
1993	Watters, Ricky	206 208	950	4.9	39	10	12/8
1994	Watters, Ricky	239	877	3.7	23	6	15/8
1995	Loville, Derek	218	723	3.3	27	10	24/13
1996	Kirby, Terry	134	559	4.2	31	3	33/15
1997	Hearst, Garrison	234	1,019	4.4	51	4	15/7
1998	Hearst, Garrison	310	1,570	5.1	96t	7	3/2
1999	Garner, Charlie	241	1,229	5.1	53	4	8/5
2000	Garner, Charlie	258	1,142	4.4	42	7	16/7
2001	Hearst, Garrison	252	1,206	4.8	<u>43t</u>	4	10/5
2002	Hearst, Garrison	215	972	4.5	40	8	21/9
2003	Barlow, Kevan	201	1,024	5.1	78t	<u>6</u>	17t/6t
2004 2005	Barlow, Kevan Gore, Frank	244 127	822 608	3.4 4.8	60 72t	7 3	26/12 32/14
2005	Gore, Frank	312	1,695	5.4	72	8	3/1
2007	Gore, Frank	260	1,102	4.2	43t	5	13/5
2008	Gore, Frank	240	1,036	4.3	41t	6	13t/9
2009	Gore, Frank	229	1,120	4.9	80t	10	11t/5
2010	Gore, Frank	203	853	4.2	64	3	21/8
2011	Gore, Frank	282	1,211	4.3	55	8	6/3
2012	Gore, Frank	258	1,214	4.7	37	8	10/5
2013	Gore, Frank	175	748	4.3	34t	7	N/A

	P/	\SSI\	IG (BA	SED (ON RAT	ING)			
YEAR			СМР	РСТ	YDS	TD	INT	RTG	RANK
1946	Albert, Frank	197	104	52.9	1,404	14	14	_	
<u>1947</u>	Albert, Frank	242	128	52.9	1,692	18	15		
<u>1948</u> 1949	Albert, Frank Albert, Frank	264 260	154 129	58.3 49.6	1,990 1,862	29 27	10 16		
1950	Albert, Frank	306	155	50.7	1,767	14	23	52.6	8
1951	Albert, Frank	166	90	50.7	1,116	5	10	60.2	8
<u>1952</u>	Tittle, Y.A.	208	106	51.0	1,407	11	12	66.4	5
1953 1054	Tittle, Y.A.	259	149	57.5	2,121	20	16	84.0	3
<u>1954</u> 1955	Tittle, Y.A. Tittle, Y.A.	295 287	170 147	57.6 51.2	2,205 2,185	<u>9</u> 17	9 28	78.4 56.5	<u>7</u> 4
1956	Tittle, Y.A.	218	124	56.9	1,641	7	12	68.5	7
1957	Tittle, Y.A.	279	176	63.1	2,157	13	15	79.6	6
<u>1958</u>	Tittle, Y.A.	208	120	57.7	1,467	9	15	59.1	3
<u>1959</u>	Tittle, Y.A.	199	102	51.3	1,331	10	15	58.2	4
<u>1960</u> 1961	Brodie, John Brodie, John	207 283	103 155	49.8 54.8	1,111 2,588	<u>6</u> 14	<u>9</u> 12	57.8 84.5	5 4
1962	Brodie, John	304	175	57.6	2,272	18	16	78.1	6
1963	McHan, Lamar	195	83	42.3	1,243	8	11	54.3	15
1964	Brodie, John	392	193	49.2	2,498	14	16	64.3	12
<u>1965</u>	Brodie, John	391	242	61.9	3,112	30	16	95.2	3
<u>1966</u>	Brodie, John	427	232	54.3	2,810	<u>16</u>	22	65.5	8
1967 1968	Brodie, John Brodie, John	349 404	168 234	48.1 57.0	2,013 3,020	11 22	16 21	57.5 77.9	11
1969	Brodie, John	347	194	57.9 55.9	2,405	16	15	74.9	<u>3</u>
1970	Brodie, John	378	223	59.0	2,941	24	10	93.9	1/1
1971	Brodie, John	387	208	53.7	2,642	18	24	64.7	12/6
1972	Spurrier, Steve	269	147	54.6	1,983	18	16	76.2	8/5
<u>1973</u>	Spurrier, Steve	157	83	52.9	882	4_	7_	59.2	21/13
<u>1974</u> 1975	Owen, Tom Snead, Norm	184 189	88 108	47.8 57.1	1,327 1,337	<u>10</u> 9	<u>15</u> 10	54.8 77.2	25/11 11/5
1976	Plunkett, Jim	243	126	51.9	1,592	13	16	62.8	17/8
1977	Plunkett, Jim	248	128	51.6	1,693	9	14	62.1	17/8
1978	DeBerg, Steve	302	137	45.4	1,570	8	22	39.8	28/17
<u>1979</u>	DeBerg, Steve	578	347	60.0	3,652	17	21	70.3	13/5
1980	Montana, Joe	273	176	64.5	1,795	15	9	87.8	5/4
1981 1982	Montana, Joe Montana, Joe	488 346	311 213	63.7 61.6	3,565 2,613	<u>19</u> 17	<u>12</u> 11	88.2 87.9	4/1 5/3
1983	Montana, Joe	515	332	64.5	3,910	26	12	94.6	5/3
1984	Montana, Joe	432	279	64.6	3,630	28	10	102.9	2/1
1985	Montana, Joe	494	303	61.3	3,653	27	13	91.3	3/1
<u>1986</u>	Montana, Joe	307	<u> 191</u>	62.2	2,236	8	9	80.7	9/2
1987	Montana, Joe	398	266	66.8	3,054	31 18	13 10	102.1	1/1
1988 1989	Montana, Joe Montana, Joe	397 386	238 271	70.2	2,981 3,521	26	<u>10</u> 8	87.9 112.4	6/3 1/1
1990	Montana, Joe	520	321	61.7	3,944	26	16	89.0	7/3
1991	Young, Steve	279	180	64.5	2,517	17	8	101.8	1/1
1992	Young, Steve	402	268	66.7	3,465	25	7	107.0	1/1
1993	Young, Steve	462	314	68.0	4,023	29	16	101.5	1/1
1994 1995	Young, Steve Young, Steve	461 447	324 299	70.3 66.0	3,969	35 20	<u>10</u> 11	112.8 02.3	<u>1/1</u> 5/4
1995 1996	Young, Steve	316	<u>299</u> 214	66.9 67.7	3,200 2,410	20 14	6	92.3 97.2	<u>5/4</u> 1/1
1997	Young, Steve	356	241	67.7	3,029	19	6	104.7	1/1
1998	Young, Steve	517	322	62.3	4,170	36	12	101.1	3/2
<u>1999</u>	Garcia, Jeff	375	225	60.0	2,544	11	11	77.9	17/10
2000	Garcia, Jeff	561	355	63.3	4,287	31	10	97.6	5/4
2001	Garcia, Jeff	504 528	316 328	62.7 62.1	3,538 3,344	32 21	12 10	94.8 85.6	3/2
2002 2003	Garcia, Jeff Garcia, Jeff	392	225	57.4	2,704	<u></u>	13	80.1	11t/4 15/8
2004	Rattay, Tim	325	198	60.9	2,169	10	10	78.1	20/10
2005	Smith, Alex	165	84	50.9	875	1	11	40.8	N/A
2006	Smith, Alex	442	257	58.1	2,890	16	16	74.8	22/11
2007	Smith, Alex	193	94	48.7	914	2	4	57.2	N/A
2008 2009	Hill, Shaun Smith, Alex	288 372	181 225	62.8 60.5	2,046 2,350	<u>13</u> 18	<u>8</u> 12	87.5 81.5	12/7 19/9
2009 2010	Smith, Alex	342	204	59.6	2,370	14	10	82.1	21/9
2011	Smith, Alex	445	273	61.3	3,144	17	5	90.7	9/7
2012	Smith, Alex	218	153	70.2	1,737	13	5	104.1	N/A
<u>2013</u>	Kaepernick, C.	251	141	56.2	1,802	11	7	81.8	N/A

	RECEIVING	(BAS	ED ON C	CATCHE	S)				PUNTIN	G (BAS	SED ON GR	ROSS AV	G.)	
YEAR	PLAYER	NO	YDS	AVG	LG	TD	RANK	YEAR	PLAYER	NO	AVG	LG	BLCK	RANK
<u>1946</u>	Beals, Alyn	40	586	14.7		10		1946	Albert, Frank	54	41.0	73	0	
1947	Beals, Alyn	47	655	13.9	54	10		<u>1947</u>	Albert, Frank	40	44.0	69	11	
1948	Beals, Alyn	46	591	12.8		14		<u>1948</u>	Albert, Frank	35	44.8	82	0	
1949 1950	Beals, Alyn Loyd, Alex	44 32	678 402	15.4 12.6	38	12 0		1949	Albert, Frank	31	48.2	72	0	
1951	Soltau, Gordy	<u>52</u>	826	14.0	<u>36</u> 48t	7	2	1950	Lillywhite, Verl	26	39.1	57	1	11
1952	Soltau, Gordy	55	774	14.1	49t	7	4	<u>1951</u>	Albert, Frank	34	44.3	66	0	2
1953	Wilson, Billy	51	840	16.5	61t	10	6	1952	Albert, Frank	68	42.6 40.6	70 55	0	5
1954	Wilson, Billy	60	830	13.8	43	5	1	1953 1954	Powers, Jim Brown, Hardy	42 10	38.4	<u>55</u> 58	0	<u>8</u> 11
1955	Wilson, Billy	53	831	15.7	72t	7	2	1955	Luna, Bob	63	40.6	63	3	8
1956	Wilson, Billy	60	889	14.8	77t	5	1	1956	Jessup, Bill	14	40.0	63	0	16
1957	Wilson, Billy	52	757	14.6	40	6	1	1957	Barnes, Larry	19	47.1	86	0	13
<u>1958</u>	Conner, Clyde	49	512	10.4	26	5	<u>5</u>	1958	Atkins, Bill	25	39.3	51	0	11
1959	Wilson, Billy	44	540	12.3	<u>57t</u>	4	6	1959	Davis, Tommy	59	45.7	71	0	3
1960	Conner, Clyde	38	531	14.0	65t	2		1960	Davis, Tommy	62	44.1	74	0	3
1961	Owens, R.C.	<u>55</u>	1,032	18.8	54	5	7	1961	Davis, Tommy	50	45.4	67	0	3
1962 1963	Casey, Bernie Casev, Bernie	<u>53</u> 47	819 762	15.5 16.2	48t 68t	<u>6</u> 7	<u>11</u> 14	1962	Davis, Tommy	48	45.6	82	0	1
1964	Casey, Bernie	58	808	13.9	63t	4	6	1963	Davis, Tommy	73	45.4	64	2	4
1965	Parks, Dave	80	1,344	16.8	53t	12	1	1964	Davis, Tommy	79	45.6	68	0	4
1966	Parks, Dave	66	974	14.8	65t	5	3	1965	Davis, Tommy	54	45.8	65	0	2
1967	Witcher, Dick	46	705	15.3	63t	3	17	1966	Davis, Tommy	63	41.4	60	0	6
1968	McNeil, Clifton	71	994	14.0	65t	7	1	1967	Spurrier, Steve	73	37.6	61	1	12
1969	Washington, Gene	51	711	13.9	52	3	10	1968	Spurrier, Steve	68	39.0	54	0	12
	Cunningham, Doug, RB	51	484	9.5	58	0	11	<u>1969</u>	Davis, Tommy	23	41.5	55	0	17
<u>1970</u>	Washington, Gene	53	1,100	20.8	79t	12	4/3	<u>1970</u>	Spurrier, Steve	75	38.4	<u>58</u>	0	14/11
1971	Kwalick, Ted	52	664	12.8	42t	5	4/2	<u>1971</u>	McCann, Jim	49	38.7	54	1 1	25/12
1972	Washington, Gene	46	978	20.0	62t	12	13/7	1972	McCann, Jim	64	39.7	63	0	21/10
1973	Kwalick, Ted	47	729	15.5	48	5	10/6	<u>1973</u> 1974	Wittum, Tom Wittum, Tom	79 68	43.7 41.2	62 67	1	4/1 4/2
1974	Schreiber, Larry, RB	30 44	217 735	7.2 16.7	16 68t	1 9	60/36 31/10	1974	Wittum, Tom	67	41.2	64	3	3/2
<u>1975</u> 1976	Washington, Gene Washington, Gene	33	457	13.8	55t	<u>9</u>	52/25	1976	Wittum, Tom	89	40.8	64	3	3/2
1970	Jackson, Wilbur, RB	33	324	9.8	32	1	53/27	1977	Wittum, Tom	77	36.4	54	3	26/13
1977	Washington, Gene	32	638	19.9	47t	5	52/22	1978	Connell, Mike	96	37.3	59	1	21/10
1978	Solomon, Freddie	31	458	14.8	58	2	83/42	1979	Melville, Dan	71	37.0	53	1	25/14
1979	Hofer, Paul, RB	58	662	11.4	44	2	17/7	1980	Miller, Jim	77	40.9	65	0	10/5
1980	Cooper, Earl, RB	83	567	6.8	66t	4	2/1	1981	Miller, Jim	93	41.5	65	0	15/6
1981	Clark, Dwight	85	1,105	13.0	78t	4	2/1	1982	Miller, Jim	44	38.1	80	1	25/13
1982	Clark, Dwight	60	913	15.2	51	5	1/1	1983	Orosz, Tom	65	39.3	61	1	25/11
1983	Clark, Dwight	70	840	12.0	<u>46t</u>	8	11/5	<u>1984</u>	Runager, Max	56	41.8	59	11	17/17
1984	Craig, Roger, RB	71	675	9.5	64t	3	11/6	<u>1985</u>	Runager, Max	86	39.8	57	1	26/13
1985	Craig, Roger, RB	92 86	1,016	11.0 18.3	73 66t	<u>6</u> 15	1/1 2/1	1986	Runager, Max	83	41.6	62	2	10/6
1986 1987	Rice, Jerry Craig, Roger, RB	66	1,570 492	7.5	35t	<u>1</u>	3/2	1987	Runager, Max	55	39.2	<u>56</u>	1	22/11
1988	Craig, Roger, RB	76	534	7.0	22	1	7/5	1988	Helton, Barry	78	39.3	53	1	21/11
1989	Rice, Jerry	82	1,483	18.1	68t	17	5/4	1989 1990	Helton, Barry	55	40.5 36.8	<u>56</u> 56	<u> </u>	12/8
1990	Rice, Jerry	100	1,502	15.0	64t	13	1/1	1990	Helton, Barry Prokop, Joe	69 40	38.5	<u>56</u>	0	28/1 27/13
1991	Rice, Jerry	80	1,206	15.1	73t	14	5/3	1991	Wilmsmeyer, Klaus	49	39.1	<u>56</u>	0	26/14
1992	Rice, Jerry	84	1,201	14.3	80t	10	5/3	1992	Wilmsmeyer, Klaus	49	40.9	61	0	23/11
1993	Rice, Jerry	98	1,503	15.3	80t	15	2/2	1994	Wilmsmeyer, Klaus	54	41.4	60	0	14t/7t
1994	Rice, Jerry	112	1,499	13.4	69t	13	2/1	1995	Thompson, Tommy	57	40.6	65	0	25/13t
1995	Rice, Jerry	+122	*1,848	15.1	81t	15	2/2	1996	Thompson, Tommy	73	44.1	65	2	10/4
1996	Rice, Jerry	108	1,254	11.6	39	8	1/1	1997	Thompson, Tommy	78	40.8	55	1	30/15
1997	Owens, Terrell	60	936	15.6	56t		32t/13t	1998	Roby, Reggie	60	41.9	66	0	22/9
1998	Rice, Jerry	82 67	1,157	14.1	75t	<u>9</u>	7t/3t	1999	Stanley, Chad	69	39.7	70	2	26/11
1999 2000	Rice, Jerry Owens, Terrell	<u>67</u> 97	830 1,451	12.4 15.0	62 69t	<u>5</u> 13	31t/19 5/2	2000	Stanley, Chad	69	39.5	56	1	27/12
2000	Owens, Terrell	93	1,451	15.0	60t	16	9/4	2001	Baker, Jason	69	40.8	64	0	23/13
2002	Owens, Terrell	100	1,300	13.0	76t	13	4t/2	2002	Baker, Jason	42	40.2	51	0	25t/13
2003	Owens, Terrell	80	1,102	13.8	75t	9	12/7	2003	LaFleur, Bill	68	38.7	56	1	29t/16
2004	Johnson, Eric, TE	82	825	10.1	25	2	35/14	2004	Lee, Andy	96	41.6	81	0	20/10
2005	Lloyd, Brandon	48	733	15.3	89t	5	44/20	2005	Lee, Andy	107	41.6	<u>58</u>	1	<u>25/12</u>
2006	Gore, Frank, RB	61	485	8.0	39		40t/21t	2006	Lee, Andy	81	44.8	66	0	7/6
2007	Gore, Frank, RB	53	436	8.2	23t		54t/27t	2007	Lee, Andy	105	47.3	74	0	2/1
2008	Bruce, Isaac	61	835	13.7	63	7		2008	Lee, Andy	66	47.8	82	1	4/3
2009	Davis, Vernon, TE	<u>78</u>	965	12.4	73t		19t/10	2009	Lee, Andy	99	47.6	64	0	2/2
2010	Davis, Vernon, TE	<u>56</u>	914	16.3	66t			2010 2011	Lee, Andy Lee, Andy	91 78	46.2 50.9	64 68	<u>0</u> 1	4/2 1/1
2011	Crabtree, Michael	73	1 105	12.1	52t		24t/15t	2011	Lee, Andy	67	48.1	66	0	4/2
2012 2013	Crabtree, Michael Boldin, Anguan	<u>85</u> 47	1,105 630	13.0 13.4	49t 43	<u>9</u> 3	14/9 N/A		Lee, Andy	54	48.7	62	0	N/A
	Dolulli, Aliquali		030	13.4	40	<u> </u>	N/A	1 -010	-so, raidy	J-7	-TU.1	UL.		14/74

+ Team Record * NFL R
San Francisco 49ers * NFL Record

	SCORI	NG (BA	SED ON	POINTS	5)	
YEAR	PLAYER	TD	PAT	FG	POINTS	RANK
1946	Beals, Alyn	10	1	0	61	
<u>1947</u> 1948	Beals, Alyn Beals, Alyn	10 14	0	0	60 84	
1949	Beals, Alyn	12	1	0	73	
<u>1950</u>	Soltau, Gordy	1	26	4	44	22
<u>1951</u> 1952	Soltau, Gordy Soltau, Gordy	<u>7</u> 7	30 34	6	90 94	<u>5</u>
1953	Soltau, Gordy	6	48	10	114	
1954	Soltau, Gordy	2	31	11	76	4
1955	Soltau, Gordy	<u>1</u> 7	27	<u>3</u> 0	42 42	24
1956	Wilson, Billy Soltau, Gordy	1	0 26	13	<u>42</u> 71	<u>24</u> 6
1957	Soltau, Gordy	0	33	9	60	9
1958	Soltau, Gordy	0	29	8	53	20
1959 1960	Davis, Tommy Davis, Tommy	0 0	31 21	12 12	67 67	<u>9</u> 9
1961	Davis, Tommy	0	44	12	80	8
1962	Davis, Tommy	0	36	10	66	<u>16</u>
1963	Davis, Tommy	0	24	10	54	21
<u>1964</u> <u>1965</u>	Davis, Tommy Davis, Tommy	0 0	30 52	<u>8</u> 17	54 103	24 4
1966	Davis, Tommy	0	38	16	86	12
1967	Davis, Tommy	0	33	14	75	10
1968	Davis, Tommy	0	26	9	53	19
1969 1970	Willard, Ken Gossett, Bruce	<u>10</u> 0	<u>0</u> 39	<u>0</u> 21	60 102	21 6/4
1971	Gossett, Bruce	0	32	23	101	5/3
1972	Gossett, Bruce	0	41	18	95	13/7
1973	Gossett, Bruce	0	26	26	104	7/4
<u>1974</u> <u>1975</u>	Gossett, Bruce Mike–Mayer, Steve	0 0	25 27	<u>11</u> 14	<u>58</u> 69	25/8 22/9
1975	Mike-Mayer, Steve	0	26	16	<u></u>	25/9
1977	Williams, Delvin	9	0	0	54	14/10
1978	Wersching, Ray	0	24	15	69	22/9
<u>1979</u> <u>1980</u>	Wersching, Ray Wersching, Ray	0 0	32 33	20 15	92 78	12/5 18/10
1981	Wersching, Ray	0	30	17	81	22/13
1982	Wersching, Ray	0	23	12	59	9/4
1983	Wersching, Ray	0	<u>51</u>	25	126	3/3
<u>1984</u> <u>1985</u>	Wersching, Ray Wersching, Ray	0 0	<u>56</u> 52	25 13	<u>131</u> 91	<u>1/1</u> 21/11
1986	Wersching, Ray	0	41	25	116	3/3
1987	Rice, Jerry	23	0	0	138	1/1
1988	Cofer, Mike	0	40	27	121	2/1
<u>1989</u> 1990	Cofer, Mike Cofer, Mike	<u> </u>	49 39	29 24	<u>136</u> 111	1/1 4/3
1991	Cofer, Mike	0	49	14	91	17/8
1992	Cofer, Mike	0	53	18	107	8/4
1993	Cofer, Mike	0	<u>59</u>	16	107	11t/6
<u>1994</u> 1995	Brien, Doug Rice, Jerry	<u> </u>	60 1(2PT)	<u>15</u> 0	105 104	11t/4 19/10
1996	Wilkins, Jeff	0	40	30	130	4/2
1997	Anderson, Gary	0	38	29	125	3/2
1998	Richey, Wade	0	49	18	103	14/6
1999 2000	Richey, Wade Richey, Wade	0 0	30 43	21 15	93 88	21/8 28/13
2001	Cortez, Jose	0	47	18	101	16/8
2002	Owens, Terrell	14	0	0	84	8t/3*
2003	Peterson, Todd	0	22	12	<u>58</u>	30/14
2004 2005	Peterson, Todd Nedney, Joe	<u> </u>	<u>23</u> 19	18 26	<u>77</u> 97	42/18 22t/8t
2005	Nedney, Joe	0	29	29	116	7t/4t
2007	Nedney, Joe	0	22	17	73	35/17
2008	Nedney, Joe	0	34	29	121	15/9
2009 2010	Nedney, Joe Nedney, Joe	<u> </u>	33 17	<u>17</u> 11	84 50	28t/14 65t/31t
2010	Akers, David	0	34	44	166	1/1
2012	Akers, David	0	44	29	131	9/5
2013	Dawson, Phil	0	29	14	71	N/A

	FIELD	GOAL P	ERCE	NTAGE		
YEAR	PLAYER	ATT M		PCT	LONG	RANK
<u>1946</u> 1947	Vetrano, Joe Vetrano, Joe	<u>7</u> 8	4	.571 .500	26 30	
1948	Vetrano, Joe	8	5	.625	47	
1949	Vetrano, Joe	4	3	.750	28	
<u>1950</u>	Soltau, Gordy	<u>8</u> 18	<u>4</u> 6	.500	26 42	DNQ
1951 1952	Soltau, Gordy Soltau, Gordy	12	<u> </u>	<u>.333</u> .500	31	9 5
1953	Soltau, Gordy	15	10	.667	39	2
1954	Soltau, Gordy	18	11_	.611	37	3
1955 1056	Soltau, Gordy	12	3 13	.250	28	11 3
1956 1957	Soltau, Gordy Soltau, Gordy	20 15	9	.650 .600	40 37	<u> </u>
1958	Soltau, Gordy	21	8	.381	39	9
1959	Davis, Tommy	26	12	.462	43	9 5
1960	Davis, Tommy	32	19 12	.594	40	7
1961 1962	Davis, Tommy Davis, Tommy	22 23	10	<u>.545</u> .435	46 42	6 15
1963	Davis, Tommy	31	10	.323	46	22
1964	Davis, Tommy	25	8	.320	*53	19
<u>1965</u>	Davis, Tommy	27	17	.630	*53	<u>5t</u>
<u>1966</u> 1967	Davis, Tommy Davis, Tommy	31 33	<u>16</u> 14	.516 .424	46 50	15t 23
1968	Davis, Tommy	<u>33</u>	9	.563	38	14
1969	Davis, Tommy	10	3	.300	48	DNQ
	Gavric, Momcilo	11	3	.273	32	DNQ
1970	Gossett, Bruce	31	21	.611	48	5/3
1971 1972	Gossett, Bruce Gossett, Bruce	36 29	23 18	<u>.639</u> .621	48 50	9/ <u>5</u> 15/6
1973	Gossett, Bruce	33	26	.788	54	1**/1
1974	Gossett, Bruce	24	11	.458	46	22/11
1975	Mike-Mayer, Steve	28	14	.500	54	22t/11
1976 1977	Mike–Mayer, Steve Wersching, Ray	<u>28</u> 17	<u>16</u> 10	.571 .588	45 50	16t/9 15/5
1978	Wersching, Ray	23	15	.652	45	12/6
1979	Wersching, Ray	24	20	.833	45	2/1
1980	Wersching, Ray	19	15	.789	47	2/1
1981 1982	Wersching, Ray Wersching, Ray	<u>23</u> 17	17 12	<u>.739</u> .706	45 45	5/4 15/8
1983	Wersching, Ray	30	25	.833	52	5t/1t
1984	Wersching, Ray	35	25	.714	53	17/11
1985	Wersching, Ray	21	13	.619	45	22/11
1986 1987	Wersching, Ray	<u>35</u> 17	25 13	.714 .764	50 45	11t/5t 12/6
1988	Wersching, Ray Cofer, Mike	38	27	.764 .711	52	17/10
1989	Cofer, Mike	36	29	.806	47	4/2
1990	Cofer, Mike	36	24	.666	*56	26t/11t
1991	Cofer, Mike	28	14	.500	50	28/14
1992 1993	Cofer, Mike Cofer, Mike	27 26	<u>18</u> 16	<u>.666</u> .615	46 46	21/11 26/12
1994	Brien, Doug	20	15	.750	48	20/12
1995	Wilkins, Jeff	13	12	.923	40	DNQ
1996	Wilkins, Jeff	34	30	.882	49	4/3
1997 1009	Anderson, Gary Richey, Wade	<u>36</u> 27	<u>29</u> 18	<u>.806</u> .667	51 46	11/7 27t/13t
1998 1999	Richey, Wade	23	21	.913	52	1**/1
2000	Richey, Wade	22	15	.681	47	28/14
2001	Cortez, Jose	25	18	.720	52	21/12
2002	Cortez, Jose	24	18	.750	45	26/13t
2003 2004	Peterson, Todd Peterson, Todd	15 22	12 18	<u>.800</u> .818	48 51	<u>DNQ</u> 15t/6t
2004	Nedney, Joe	28	26	.929	56	3/2
2006	Nedney, Joe	35	29	.829	51	16/9
2007	Nedney, Joe	19	17	.895	50	5/1
2008 2009	Nedney, Joe Nedney, Joe	33 21	29 17	<u>.878</u> .810	<u>53</u> 51	12/7 21/9
2010	Reed, Jeff	10	9	.900	47	NA
2011	Akers, David	52	44	.846	55	14/7
2012	Akers, David	42	29	.690	63*	30/14
2013 * LONGE	Dawson, Phil	17	** / [40]	.824	55	N/A
LUNGES	ST FIELD GOAL IN NFL TI	TAI YEAK:	LEADI	EN BASEU L	IN FIELD G	IUAL PUI UI

* LONGEST FIELD GOAL IN NFL THAT YEAR; ** LEADER BASED ON FIELD GOAL PCT OF KICKERS WITH 15-OR-MORE MADE; DNQ - DID NOT QUALIFY FOR THE LEAGUE MINIMUM

/EAR 1946	KICKOFF RET	URI	NS (RASEI	ο ον Δν	/FRAGI	FΊ			PU
		NO	YDS	AVG	LG	TD	RANK	YEAR	PLAYER
340	Eshmont, Len	10	264	26.4		0	*	1946	Casanega,
1947	Eshmont, Len	9	177	19.7		0	*	1947	Vetrano, Jo
1948	Hall, Forrest	13	369	28.4		0	3	<u>1948</u>	Cason, Jim
949	Perry, Joe	14	337	24.1		0	5	1949	Cason, Jim
950	Cathcart, Sam	14	329	23.9	62	0	20	1950	Cathcart, S
951	Arenas, Joe	21	542	25.8	49	0	8	1951	Arenas, Jo
952	McElhenny, Hugh	18	396	22.0	40	0	<u>16</u>	1952	McElhenny
953 954	Arenas, Joe Arenas, Joe	16 16	551 362	34.4 22.6	82 41	0	1 11	1953 1954	McElhenny Arenas, Jo
95 <u>4</u> 955	Arenas, Joe	24	594	24.8	42	0	7	1955	Arenas, Jo
956	Arenas, Joe	27	801	29.7	96t	<u>U</u>	2	1956	Arenas, Jo
957	Arenas, Joe	24	657	27.4	64	0	2	1957	Arenas, Jo
958	Smith, J.D.	15	356	23.7	39	0	8	1958	McElhenny
959	Lyles, Lenny	25	565	22.6	46	0	10	1959	Woodson,
960	Lyles, Lenny	17	526	30.9	97t	1	2	1960	Woodson, A
961	Woodson, Abe	27	782	29.0	98t	1	3	1961	Woodson, A
962	Woodson, Abe	37	1,157	31.3	79	0	1	<u> 1962</u>	Woodson, A
963	Woodson, Abe	29	935	32.2	103t	3	1	<u>1963</u>	Woodson, A
964	Woodson, Abe	32	880	27.5	70	0	4	1964	Alexander,
965	Alexander, Kermit	32	741	23.2	<u>46</u>	0	<u>20</u>	<u>1965</u>	Alexander,
966	Alexander, Kermit	37	984	26.6	56	0	7	1966	Alexander,
967	Cunningham, Doug		826	26.6	94	0	5	<u>1967</u>	Cunningha
968	Alexander, Kermit	20	360	18.0	35	0	<u>24</u>	1968	Alexander,
969 070	Smith, Noland	14	310	22.1	60	0	16	1969 1070	Smith, Nota
<u>970</u> 971	Smith, Noland Washington, Vic	14 33	315 858	22.5 26.0	60 74	0	16 12/8	1970 1971	Taylor, Bru Taylor, Bru
972	Washington, Vic	27	771	28.6	98t	<u>U</u>	4/3	1971	McGill, Ral
973	Washington, Vic	24	549	22.9	38	0	26/10	1973	Taylor, Bru
974	Holmes, Mike	25	612	24.5	57	0	15/6	1974	McGill, Ral
975	Moore, Manfred	26	650	25.0	52	0	10/5	1975	McGill, Ral
976	Leonard, Anthony	26	553	21.3	39	0	29/13	1976	Leonard, A
977	Hofer, Paul	36	871	24.2	48	0	12/7	1977	Leonard, A
978	Williams, Dave	34	745	21.9	89t	1	23/8	1978	Steptoe, Ja
979	Owens, James	41	1,002	24.4	85t	1	5/3	<u>1979</u>	Solomon, F
980	Owens, James	31	726	23.4	101t	1_	4/3	<u>1980</u>	Solomon, F
981	Lawrence, Amos	17	437	25.7	92t	1_	3/2	1981	Solomon, F
982	McLemore, Dana	16	353	22.1	45	0	18/9	1982	McLemore
983	McLemore, Dana	30	576	19.2	39	0	30/14	1983	McLemore
984	Monroe, Carl	27	<u>561</u>	20.8	44 05+	0	19/9	1984	McLemore
985 086	Monroe, Carl	28	717	25.6	95t	1	<u>4/3</u>	1985 1086	McLemore
986 987	Crawford, Derrick	15 17	280 358	18.7 21.1	34 50	0	*	1986 1987	Griffin, Dor
987 988	Rodgers, Del DuBose, Doug	32	608	<u> 21.1</u> 19.0	<u>50</u> 44	<u>U</u>	27/11	1987 1988	McLemore Taylor, Joh
989	Flagler, Terrence	32	643	20.1	41	0	18/11	1989	Taylor, Joh
990	Carter, Dexter	41	783	19.1	35	0	21/11	1990	Taylor, Joh
991	Carter, Dexter	37	839	22.7	98t	1	5/3	1991	Taylor, Joh
992	Logan, Marc	22	478	21.7	82	0	9/6	1992	Grant, Alar
993	Carter, Dexter	25	494	19.8	60	0	18/11	1993	Carter, Dex
994	Carter, Dexter	48	1,105	23.0	96t	1	15/11	1994	Carter, Dex
995	Carter, Dexter	23	522	22.7	46	0	*	1995	Carter, Dex
1996	Carter, Dexter	41	909	22.2	71	0	21/10	1996	Carter, Dex
997	Levy, Chuck	36	793	22.0	59	0	22/12	1997	Uwaezuok
1998	Levy, Chuck	22	383	17.4	30	0	*	1998	McQuarter
999	McQuarters, R.W.	26	568	21.8	37	0	*	1999	McQuarter
2000	Williams, Kevin	30	536	17.9	33	0	*	2000	Williams, k
2001	Sutherland, Vinny	50	1,140	22.8	<u>65</u>	0_	19/11	2001	Sutherland
2002	Williams, Jimmy	35	765	21.9	50	0	<u>29/18</u>	2002	Williams, J
2003	Wilson, Cedrick	37	836	22.6	95t	1	16/10	2003	Williams, J
	Hicks, Maurice	31 34	623 689	20.1	35 40	<u>0</u>	33/19 36/18	2004 2005	Battle, Arn
2004 2005	Hicks, Maurice Hicks, Maurice	57	1,428	20.3 25.1	64	<u> </u>	36/18 12/4	2005	Marshall, F Williams, E
2005		63	1,420	23.8	55	0	20/9	2006	Lewis, Mic
2005 2006	HICKS MAILTING	UU		26.8	104t	1	6/3	2007	
2005 2006 2007	Hicks, Maurice Rossum, Allen		1 250						DOSSIIII A
2005 2006 2007 2008	Rossum, Allen	47	<u>1,259</u> 414				*		Rossum, A Battle, Arn
2005 2006 2007 2008 2009	Rossum, Allen Robinson, Michael	47 18	414	23.0	40	0	*	2009	Battle, Arn
2005 2006 2007 2008 2009 2010	Rossum, Allen Robinson, Michael Ginn Jr., Ted	47	414 992	23.0 21.1	40 61		33/17 3/2		Battle, Arn Ginn Jr., Te
2005 2006 2007 2008	Rossum, Allen Robinson, Michael	47 18 47 29	414	23.0	40	0	33/17	2009 2010	Battle, Arn

INT RETURNS (BASED ON AVERAGE) NO **YDS AVG** LG TD RANK , Ken 13.8 18 248 0 loe 12 137 11.4 0 22 309 <u>14.0</u> 0 21 351 0 <u> 16.7</u> 16 185 11.6 10 21 272 13.0 51 0 6 ıy, Hugh 20 284 14.2 94t 5 ıy, Hugh 15 104 6.9 25 7 23 23 6 117 5.1 0 21 55 2.6 0 <u>17</u> 19 117 6.2 67t 8 25 13 80 3.2 26 0 3.9 ıy, Hugh 24 93 18 0 <u>16</u> Abe 15 143 9.5 65 0 6 Abe 174 48 13 <u> 13.4</u> 0 1 Abe 16 172 10.8 80t 4 Abe 19 179 9.4 85t 4 <u>13</u> <u>Abe</u> 13 95 7.3 13 0 8 7 , Kermit 21 189 9.0 70t 35 262 7.5 40 ; Kermit 44t <u>r, Kermit</u> 30 198 6.6 4 6 27 57 3 249 9.2 0 <u>am, Doug</u> , Kermit 24 87 3.6 26 0 16 land 10 46 4.6 18 0 <u> 19</u> 516 12.0 2/1 43 76 0 uce 34 235 6.9 38 0 15/6 uce llph 22 219 10.0 33 0 4/3 15 61 0 1/1 uce 207 <u> 13.8</u> 20 47 20/13 llph 161 8.3 31 34 ılph 290 9.4 0 18/9 Anthony 35 293 8.4 60t 20/9 22 7.0 <u>Anthony</u> 154 19 0 <u>30/13</u> lack 11 129 11.7 28 0 23 23/9 <u>Freddie</u> 142 6.2 14 0 <u>Freddie</u> 27 298 11.0 57t 3/2 25/13 Freddie 29 173 6.0 19 0 22.3 93t <u>e, Dana</u> 156 e, Dana 31 331 10.7 56t 6/2 e, Dana 45 521 11.6 79t 4/2 e, Dana 38 258 6.8 22 0 21/9 38 377 9.9 76t 5/2 21 265 12.6 83t 2/2 <u>e, Dana</u> 44 556 12.6 95t 1/1 37 hn 36 417 11.6 0 5/4 26 212 8.2 30 0 13/8 hn <u>hn</u> <u>31</u> 267 8.6 24 0 9/5 29 249 8.6 46 0 12/6 ın exter 34 411 12.1 72t 5/2 38 26 0 14/11 <u>xter</u> 321 <u>8.4</u> 9 164 18.2 78t xter 36 317 8.8 52 18/9 xter 0 ke, Iheanyi 11.0 36 34 373 0 <u>11/6</u> rs, R.W. 47 406 8.6 72t 19/10 rs, R.W. 18 90 5.0 32 220 8.5 25 <u>Kevin</u> 26 0 21 147 7.0 19 0 d, Vinny **Jimmy** 20 336 16.8 89t 1 1/1 <u>Jimmy</u> 35 240 6.9 20 0 26/11, 71t 31 266 8.6 15/6 naz Rasheed 17 87 5.1 13 25 28/15 **Brandon** 22 147 6.7 0 44 336 7.6 51 0 18/9 <u>chael</u> Allen 15 223 14.9 45 0 <u> 28/13</u> naz 21 61 2.9 18 0 <u>ed</u> 24 321 13.4 78t 3/2 4/3 **Ted** 38 466 12.3 55t 11/3 32 326 10.2 38 0 aMichael 58 11.6 18 N/A 0

* Insufficient returns to qualify for NFL rankings

^{*} Insufficient returns to qualify for NFL rankings

INTERCEPTIONS

							INIER
YEAR	PLAYER	NO	YDS	AVG	LG	TD	RANK
<u>1946</u>	Casanega, Ken	8	146	18.3	68	0	
1947	Eshmont, Len	6	72	12.0		0	
1948	Carr, Eddie	7	144	20.6	56	1_	
<u>1949</u>	Cason, Jim	9	152	19.9		0	
1950	Powers, Jim	5	42	8.4	26	0	27
1951	Wagner, Lowell	9	115	12.8	40	0	8
1952	Wagner, Lowell	6	69	11.5	30	0	12
1953	Berry, Rex	7	142	20.3	29	1	8
1954	Berry, Rex	3	69	23.0	34t	1	32
1955	Moegle, Dick	6	50	8.3	37	0	14
1956	Moegle, Dick	6	75	12.5	31t	1	12
1957	Moegle, Dick	8	107	13.4	40	0	6
1958	Ridlon, Jim	4	10	2.5	3	0	23
1959	Baker, Dave	5	75	15.0	29	0	10
1960	Baker, Dave	10	96	9.6	28	0	1
1961	Baker, Dave	6	123	20.5	10	0	11
1962	Woodson, Abe	2	31	15.5	31	0	58
1963	Alexander, Kermit	5	72	17.4	38	0	18
1964	Alexander, Kermit	5	65	13.0	24	0	9
1965	Johnson, Jimmy	6	47	7.8	26	0	10
1966	Alexander, Kermit	4	73	18.3	55	0	25
1967	Alexander, Kermit	5	72	14.4	48	0	
1968	Alexander, Kermit	9	155	17.2	66t	1	2
1969	Alexander, Kermit	5	39	7.8	22	0	14
1970	Taylor, Bruce	3	70	23.3	70	0	48/24
1971	Taylor, Bruce	3	68	22.7	49	0	65/33
1972	Johnson, Jimmy	4	18	4.5	15	0	43/17
1973	Taylor, Bruce	6	30	5.0	22	0	10/5
1974	McGill, Ralph	5	71	14.2	45	0	19/9
1975	Taylor, Bruce	3	29	9.7	15	0	75/36
1976	Rhodes, Bruce	3	42	14.0	30	0	
1977	Washington, Dave	2	68	34.0	50	0	93/37
1978	Crist, Chuck	6	59	26.5	32	0	11/10
1979	Hicks, Dwight	5	57	11.4	29	0	28/12
1980	Hicks, Dwight	4	73	18.3	44	0	41/19
	Churchman, Ricky	4	7	1.8	7	0	41/19
1981	Hicks, Dwight	9	239	26.6	72	1	3/2
1982	Hicks, Dwight	3	5	1.7	3	0	22/8
1983	Wright, Eric	7	164	23.4	60t	2	6/4
1984	Turner, Keena	4	51	12.8	21	0	40/17
	Lott. Ronnie	4	26	6.5	15	0	48/21
1985	Lott, Ronnie	6	68	11.3	25	0	16/7

YEAR	PLAYER	NO	YDS	AVG	LG	TD	RANK
1986	Lott, Ronnie	10	134	13.4	57t	1_	1/1
1987	Lott, Ronnie	5	62	12.4	34	0	11/7
	Griffin, Don	5	1	0.2	1_	0	14/9
1988	McKyer, Tim	7	11	1.6	7	0	5/6
1989	Lott, Ronnie	5	34	6.8	28	0	16/9
1990	Waymer, Dave	7	64	9.1	24	0	4/4
1991	Waymer, Dave	4	77	19.3	42	0	23/13
1992	Griffin, Don	5	4	0.8	2	0	15/5
1993	McGruder, Michael	5	89	17.8	37	1_	14t/6t
1994	Hanks, Merton	7	93	13.3	38	0	4t/4t
1995	Drakeford, Tyronne	5	54	10.8	37	0	16t/10t
	Hanks, Merton	5	31	6.2	23	0	16t/10t
1996	Pope, Marquez	6	98	16.3	55t	1	4t/2t
1997	Hanks, Merton	6	103	17.2	55t	1	5t/3t
1998	Walker, Darnell	4	78	19.5	36	0	_
	Hanks, Merton	4	37	9.3	37	0	_
	Bronson, Zack	4	34	8.5	28	0	_
	McDonald, Tim	4	22	5.5	18	0	_
1999	Schulters, Lance	6	127	21.2	64t	1	6t/3t
2000	Bronson, Zack	3	75	25.0	43	0	
	Montgomery, Monty	/ 3	68	22.7	46t	1	
2001	Bronson, Zack	7	165	23.6	97t	2	7t/4t
	Plummer, Ahmed	7	45	6.4	24	0	7t/4t
2002	Parrish, Tony	7	204	29.1	60	0	3t/2t
2003	Parrish, Tony	9	202	22.4	49	0	1t/1t
2004	Parrish, Tony	4	64	16.0	26	0	21t/10t
2005	Spencer, Shawntae	4	85	21.3	61t	1	19t/9t
	Adams, Mike	4	36	9.0	40t	1	19t/9t
2006	Harris, Walt	8	84	10.5	42	1	3t/1t
2007	Nate Clements	4	74	18.5	62	0	23t/11t
	Walt Harris	4	42	10.5	23	0	23t/11t
2008	Walt Harris	3	25	8.3	24	0	30t/13t
	Takeo Spikes	3	14	4.7	13	0	30t/13t
2009	Goldson, Dashon	4	39	9.8	34	0	23t/14t
2010	Clements, Nate	3	46	15.3	39	0	30/21t
	Spikes, Takeo	3	9	3.0	6	0	30/21t
	Spencer, Shawntae		0	0.0	0	0	30/21t
2011	Goldson, Dashon	6	53	8.8	21	0	4t/2t
	Rogers, Carlos	6	106	17.7	31t	1	4t/2t
2012	Goldson, Dashon	3	21	7.0	20	0	29t/17t
2013	Brock, Tramaine	4	82	20.5	41	1	N/A
	Reid, Eric	3	<u>54</u>	18.0	53	0	N/A
							

QUARTERBACK SACK LEADERS (SINCE 1971)

YEAR	PLAYER	SACKS	YARDAGE
1971	Hardman, Cedrick	18.0	– NA –
1972	Hart, Tommy	17.0	- NA -
1973	Hardman, Cedrick	9.0	– NA –
1974	Hardman, Cedrick	9.0	– NA –
1975	Hardman, Cedrick	15.0	- NA -
1976	Hart, Tommy	16.0	– NA –
1977	Elam, Cleveland	17.5	– NA –
1978	Hardman, Cedrick	10.5	– NA –
1979	Board, Dwaine	7.0	52.0
1980	Stuckey, Jim	8.5	49.5
1981	Dean, Fred	12.0	106.5
1982	Dean, Fred	3.5	28.5
1983	Dean, Fred	17.5	151.5
1984	Board, Dwaine	10.0	82.0
1985	Board, Dwaine	11.5	95.5
1986	Haley, Charles	12.0	109.0
1987	Haley, Charles	6.0	42.0
1988	Haley, Charles	11.5	77.0
1989	Haley, Charles	10.5	88.5
	Holt, Pierce	10.5	85.5
1990	Haley, Charles	16.0	107
1991	Roberts, Larry	7.0	50.0
	Haley, Charles	7.0	49.0

YEAR PLAYER SACKS 1992 Harris, Tim 17.0 1993 Stubblefield, Dana 10.5 1994 Stubblefield, Dana 8.5 1995 Jackson, Rickey 9.5 1996 Barker, Roy 12.5 1997 Stubblefield, Dana 15.0 1998 Doleman, Chris 15.0 1999 Young, Bryant 11.0 2000 Young, Bryant 9.5	YARDAGE 116.0 61.5 53.5
1993 Stubblefield, Dana 10.5 1994 Stubblefield, Dana 8.5 1995 Jackson, Rickey 9.5 1996 Barker, Roy 12.5 1997 Stubblefield, Dana 15.0 1998 Doleman, Chris 15.0 1999 Young, Bryant 11.0 2000 Young, Bryant 9.5	61.5
1994 Stubblefield, Dana 8.5 1995 Jackson, Rickey 9.5 1996 Barker, Roy 12.5 1997 Stubblefield, Dana 15.0 1998 Doleman, Chris 15.0 1999 Young, Bryant 11.0 2000 Young, Bryant 9.5	
1995 Jackson, Rickey 9.5 1996 Barker, Roy 12.5 1997 Stubblefield, Dana 15.0 1998 Doleman, Chris 15.0 1999 Young, Bryant 11.0 2000 Young, Bryant 9.5	53.5
1996 Barker, Roy 12.5 1997 Stubblefield, Dana 15.0 1998 Doleman, Chris 15.0 1999 Young, Bryant 11.0 2000 Young, Bryant 9.5	00.0
1997 Stubblefield, Dana 15.0 1998 Doleman, Chris 15.0 1999 Young, Bryant 11.0 2000 Young, Bryant 9.5	49.0
1998 Doleman, Chris 15.0 1999 Young, Bryant 11.0 2000 Young, Bryant 9.5	74.5
<u>1999 Young, Bryant 11.0</u> <u>2000 Young, Bryant 9.5</u>	99.0
2000 Young, Bryant 9.5	81.5
	81.0
	77.5
<u>2001 Carter, Andre</u> 6.5	57.5
2002 Carter, Andre 12.5	84.0
2003 Peterson, Julian 7.0	64.0
2004 Engleberger, John 6.0	40.5
2005 Young, Bryant 8.0	50.0
2006 Moore, Brandon 6.5	56.0
2007 Young, Bryant 6.5	31.0
2008 Haralson, Parys 8.0	45.0
2009 Lawson, Manny 6.5	38.0
2010 Smith, Justin 8.5	<u>51.5</u>
2011 Smith, Aldon 14.0	104.5
2012 Smith, Aldon 19.5	144.5
2013 Brooks, Ahmad 6.5	144.3

	ALL-PURPOSE YARDS (SINCE 1950)												
	DI.		Rush		Rec	Off		ınt Ret		ick Ret		Def	Tot
<u>Year</u> 1950	Player Perry, Joe	No 124	<u>Yds</u> 647	<u>No</u> 13	Yds 69	Yds 716	No 0	Yds 0	No 12	Yds 223	<u>Yds</u> 0	Yds 0	Yds 939
1951	Perry, Joe	136	677	18	167	844	0	0	12	32	0	0	<u>939</u> 876
1952	McElhenny, Hugh	98	684	26	367	1,051	20	284	20	284	680	0	1,731
1953	McElhenny, Hugh	112	503	30	474	977	15	104	15	368	472	0	1,449
1954	Perry, Joe	173	1,049	26	203	1,252	0	0	0	0	0	0	1,252
1955	Wilson, Billy	0	0	53	831	831	0	0	0	0	0	0	831
1956	McElHenny, Hugh	185	916	16	193	1,109	15	38	13	300	338	0	1,447
1957	McElhenny, Hugh	102	478	37	458	936	0	0	0	0	0	0	936
<u>1958</u> 1959	Perry, Joe Smith, J.D.	125 207	758 1,036	23 13	218 133	976 1,169	0	<u> </u>	0	0	0	0	976 1,169
1960	Smith, J.D.	<u>207</u> 174	780	36	181	961	0	0	0	0	0	0	961
1961	Smith, J.D.	167	823	28	343	1,166	0	0	0	0	0	0	1,166
1962	Woodson, Abe	0	0	0	0	0	19	179	37	1,157	1,336	0	1,336
1963	Woodson, Abe	0	0	0	0	0	13	95	29	935	1,030	0	1,030
1964	Woodson, Abe	0	0	0	0	0	22	133	32	880	1,013	0	1,013
1965	Parks, Dave	0	0	80	1,344	1,344	0	0	0	0	0	0	1,344
1966	Alexander, Kermit	0	0	0	0	0	30	198	37	984	1,182	0	1,182
1967	Cunningham, Doug	0	0	0	0	1 100	27	249	31	826	1,075	0	1,075
1968	Willard, Ken Cunningham, Doug	227	967	<u>36</u>	232	1,199	0	0	0	0	0	0	1,199
1969 1970	Washington, Gene	147 0	541 0	51 53	484 1,100	1,025 1,100	0	0	0	0	0	<u>0</u> 0	1,025 1,100
1970 1971	Washington, Vic	191	811	36	317	1,100	0	0	33	858	858	0	1,100
1972	Washington, Vic	141	468	43	393	861	0	0	27	771	771	0	1,632
1973	McGill, Ralph	0	0	0	0	0	22	186	17	374	560	0	560
1974	Jackson, Wilbur	174	705	23	190	895	0	0	0	0	0	0	895
1975	Williams, Delvin	117	631	34	370	1,001	0	0	0	0	0	0	1,001
1976	Williams, Delvin	248	1,203	27	283	1,486	0	0	0	0	0	0	1,486
1977	Williams, Delvin	268	931	20	179	1,110	0	0	0	0	0	0	1,110
1978	Williams, Dave	0	0	0	0	1.077	0	0	34	745	745	0	745
<u>1979</u> 1980	Hofer, Paul Cooper, Earl	123 171	615 720	58 83	662 567	1,277 1,287	0	0	0	0	0	<u>0</u> 0	1,277 1,287
1981	Clark, Dwight	3	32	<u>85</u>	1,105	1,207	0	0	0	0	0	0	1,137
1982	Clark, Dwight	0	0	60	913	913	0	0	0	0	0	0	913
1983	Craig, Roger	176	725	48	427	1,152	0	0	0	0	0	0	1,152
1984	Tyler, Wendell	246	1,262	28	230	1,492	0	0	0	0	0	0	1,492
1985	Craig, Roger	214	1,050	92	1,016	2,066	0	0	0	0	0	0	2,066
1986	Rice, Jerry	10	72	86	1,570	1,642	0	0	0	0	0	0	1,642
1987	Craig, Roger	215	815	66	492	1,307	0	0	0	0	0	0	1,307
1988	Craig, Roger	310	1,502	76	534	2,036	0	0	0	0	0	0	2,036
1989 1990	Taylor, John Rice, Jerry	1 2	<u>6</u> 0	60 100	1,077 1,502	1,083 1,502	<u>36</u> 0	417 0	0	<u>51</u> 0	468 0	<u>0</u> 0	1,551 1,502
1991	Rice, Jerry	1	2	80	1,206	1,208	0	0	0	0	0	0	1,208
1992	Watters, Ricky	206	1,013	43	405	1,418	0	0	0	0	0	0	1,418
1993	Rice, Jerry	3	69	98	1,503	1,572	0	0	0	0	0	0	1,572
1994	Watters, Ricky	239	877	66	719	1,596	0	0	0	0	0	0	1,596
1995	Rice, Jerry	5	36	122	1,848	1,884	0	0	0	0	0	0	1,884
1996	Rice, Jerry	11_	77	108	1,254	1,331	0	0	0	0	0	0	1,331
1997	Hearst, Garrison	234	1,019	21	194	1,213	0	0	0	0	0	0	1,213
1998	Hearst, Garrison	310	1,570	39	535	2,105	0	0	0	0	0	0	2,105
1999	Garner, Charlie Garner, Charlie	241 258	1,229	<u>56</u>	535 647	1,764 1,789	0	0	0	0	0	0	1,764
2000 2001	Hearst, Garrison	258	1,142 1,206	68 41	647 347	1,789	0	0	0	0	0	0 0	1,789 1,553
2002	Owens, Terrell	<u>232</u> 7	79	100	1,300	1,379	0	0	0	0	0	0	1,379
2003	Barlow, Kevan	201	1,024	35	307	1,331	0	0	0	0	0	0	1,331
2004	Barlow, Kevan	244	822	35	212	1,034	0	0	0	0	0	0	1,034
2005	Hicks, Maurice	59	308	3	12	320	0	0	34	689	689	0	1,009
2006	Gore, Frank	312	1,695	61	485	2,180	0	0	0	0	0	0	2,180
2007	Gore, Frank	260	1,102	53	436	1,538	0	0	0	0	0	0	1,538
2008	Rossum, Allen	1	1 100	1	4	5	15	223	47	1,259	1,482	0	1,487
2009	Gore, Frank	229	1,120	<u>52</u>	406	1,526	0	0	0	000	1 212	0_	1,526
2010 2011	Ginn Jr., Ted Gore, Frank	2 282	11 1,211	12 17	163 114	174 1,325	24 0	321 0	47 0	992 0	1,313 0	0 0	1,487 1,325
2012	Gore, Frank	258	1,211	28	234	1,325 1,448	0	0	0	0	0	0	1,448
2013	Gore, Frank	175	748	12	125	873	0	0	0	0	0		873
2010	and i i will	170	170	12	120	0.0			<u> </u>		00		010

BEST PERFORMANCES VS. 49ERS

SCORING

Points

36 Gale Sayers, at Chi. (12/12/65)

Touchdowns

6 Gale Sayers, at Chi. (12/12/65)

PATs

- 8 Rafael Septien, at Dal. (10/12/80)
- 8 Paige Cothren, vs. LA Rams (10/5/58)

PAT Attempts

- 8 Rafael Septien, at Dal. (10/12/80)
- 8 Paige Cothren, vs. LA Rams (10/5/58)

Field Goals

- Neil Rackers, at Arz. in Mexico City (10/2/05)
- Morten Andersen, at Atl. (9/3/00)
 Chris Jacke, at GB (10/14/96)
 Morten Andersen, at NO (10/25/87)
 Lou Michaels, at Bal. (9/25/66)

Field Goal Attempts

7 Morten Andersen, at NO (10/25/87)

Long Field Goal

- 59 Morten Andersen, at Atl. (12/24/95)
- 56 Al Del Greco, at Hou. (10/27/96)
- 55 John Kasay, at Car. (10/24/10)
- 54 Josh Brown, at StL (1/3/10) Jan Stenerud, vs. KC (12/6/71)

RUSHING

Attempts

- 35 Clinton Portis, vs. Was. (12/18/04) Marcel Shipp, at Arz. (10/26/03)
- 32 Calvin Hill, at Dal. (11/10/74) Steven Jackson, at StL Rams (12/21/08)

Yards

- 192 Erric Pegram, vs. Atl. (9/19/93), 27 att.
- 181 Willie Galimore, vs. Chi. (9/16/62), 22 att.
- 175 Barry Sanders, vs. Det. (12/23/96), 28 att.
- 174 Rudi Johnson, at Cin. (12/14/03), 21 att.
- 174 Leroy Kelly, vs. Cle. (11/3/68), 27 att.

Touchdowns

4 LaDainian Tomlinson, vs. SD (10/15/06) Gale Sayers, at Chi. (12/12/65) Rick Casares, vs. Chi. (10/28/56)

Long

84t Chester Taylor, vs. Min. (12/9/07)

PASSING

Attempts

- 65 Tom Brady, at NE (12/16/12)
- 61 Brett Favre, at GB (10/14/96)
- 60 Richard Todd, at NYJ (9/21/80)
- 58 Glenn Foley, vs. NYJ (9/6/98) Jay Schroeder, at Was. (12/1/85)

Completions

- 42 Richard Todd, at NYJ (9/21/80)
- 36 Tom Brady, at NE (12/16/12)
- 35 Dieter Brock, at LA Rams (10/27/85)

Yards

- 484 Kurt Warner, at Arz. (11/25/07)
- 471 Brad Johnson, vs. Was. (12/26/99)
- 460 Don Meredith, vs. Dal. (11/10/63)
- 447 Richard Todd, at NYJ (9/21/80)
- 444 Dan Fouts vs. SD (12/11/82)

Touchdowns

5 Donovan McNabb, at Phi. (9/18/05) Kurt Warner, at StL (10/10/99) Vince Ferragamo, at LA Rams (10/23/83) Dan Fouts, vs. SD (12/11/82)

Interceptions

- 7 Steve DeBerg, at TB (9/7/86)
- 6 Steve Grogan, vs. NE (11/30/80)

Lone

96t Tobin Rote to Billy Grimes, vs. GB (12/10/50)

Times Sacked

10 Phil Simms, vs. NYG (11/23/80) James Harris, at LA Rams (10/11/76) Bill Munson, vs. LA Rams (12/6/64)

RECEIVING

Receptions

- 17 Clark Gaines, at NYJ (9/21/80)
- 12 Reggie Wayne, at Ind. (11/1/09) Tim Hightower, at Ari. (9/13/09) Cris Carter, vs. Min. (12/18/95) Michael Irvin, at Dal. (10/17/93)

Yards

- 220 Don Beebe, at GB (10/14/96)
- 214 Harlon Hill, vs. Chi. (10/31/54)
- 213 Terrell Owens, at Dal. (11/23/08)
- 210 Roddy White, vs. Atl. (10/11/09)
- 202 Paul Flatley, vs. Min. (10/24/65)

Touchdowns

4 Isaac Bruce, at StL (10/10/99) Ahmad Rashad, at Min. (9/2/79) Harlon Hill, vs. Chi. (10/31/54)

Long

96t Billy Grimes, vs. GB (12/10/50)

INTERCEPTIONS

Interceptions

3 Bill Simpson, vs. LA Rams (11/20/77) Gene Howard, at LA Rams (11/21/71) Roy Winston, vs. Min. (10/25/64) Donald Doll, at Det. (10/8/50)

Yards

- 107 Aaron Martin, at LA Rams (10/18/64)
- 101 Tom Pridemore, at Atl. (9/20/81)

Long

101t Tom Pridemore, at Atl. (9/20/81)

SACKS

Sacks

- 4.5 Kevin Greene, vs. LA Rams (12/18/88)
- 3.0 13 players

PUNTING

Punts

12 Wilbur Summers, vs. Det. (10/23/77) Rusty Jackson, vs. LA Rams (11/21/76)

Average

58.5 Reggie Roby, at Mia. (9/28/86) (min. 4 pts) **Long**

90 Don Chandler, at GB (10/10/65)

PUNT RETURNS

RETURNS

Returns

- 8 Rolland Lawrence, vs. Atl. (10/9/77)
- Nate Burleson, at Sea. (12/6/09)
 Alvin Pearman, at Jac. (12/18/05)
 J.T. Smith, at Phx. (11/6/88)
 Robbie Martin, vs. Ind. (10/5/86)
 LeRoy Irvin, vs. LA Rams (10/25/81)
 Roland Lawrence, vs. Atl. (10/23/76)

Yards

184 Larry Watkins, at Det. (10/6/63)

Long

90t Larry Watkins, at Det. (10/6/63)

KICKOFF RETURNS

Returns

9 Ahmad Merritt, vs. Chi. (9/7/03) Eric Metcalf, vs. Atl. (9/29/96)

Yards

222 Leon Washington, vs. Sea. (12/12/10)

208 Ron Smith, at Chi. (11/19/72)

Long

109 Mel Gray, vs. NO (9/21/86)

49ERS SINGLE-SEASON TEAM RECORDS

SCORING

Most Points Scored

505 (1994, 16 games)

479 (1998, 16 games) 475 (1984, 16 games)

Highest Average

31.6 (1994, 16 games)

31.0 (1953, 12 games)

30.6 (1987, 15 games)

Fewest Points Scored

198 (1963, 14 games) 208 (1960, 12 games)

213 (1950, 12 games)

209 (1982, 9 games)

Lowest Average

13.7 (2007, 16 games) 13.7 (1978, 16 games)

14.1 (1963, 14 games)

TOUCHDOWNS

Most Scored

66 (1994, 16 games)

61 (1998, 16 games)

(1993, 16 games)

59 (1987, 16 games)

Fewest Scored

21 (1960, 12 games)

23 (2005, 16 games)

Most Allowed

54 (2004, 16 games)

54 (1979, 16 games)

53 (1999, 16 games)

Fewest Allowed

23 (2011, 16 games)

23 (1971, 14 games)

24 (1984, 16 games)

24 (1982, 9 games)

24 (1951, 12 games)

Most by Rushing

24 (1979, 16 games)

(1955, 12 games)

23 (1956, 12 games)

Most by Passing

36 (1999, 16 games)

29 (1980, 16 games)

28 (2005, 16 games)

KICKING

Most Field Goals Made

44 (2011, 16 games)

30 (1996, 16 games)

29 (2012, 16 games)

(2008, 16 games)

(2006, 16 games)

(1997, 6 games)

(1989, 16 games)

Most PATs Made

60 (1994, 16 games)

59 (1993, 16 games)

56 (1984, 16 games)

RUSHING

Most Attempts

585 (1978, 16 games)

576 (1976, 14 games)

564 (1977, 14 games)

Most Yards Gained

2,544 (1998, 16 games) 2,523 (1988, 16 games)

2,498 (1954, 12 games)

Highest Average

5.7 (1954, 12 games)

5.2 (1998, 16 games)

5.1 (2012, 16 games)

Most Touchdowns

28 (1954, 12 games)

27 (1961, 14 games)

(1993, 16 games)

26 (1953, 12 games)

PASSING

Most Attempts

644 (1995, 16 games)

602 (1979, 16 games)

597 (1980, 16 games)

583 (2000, 16 games)

583 (1990, 16 games)

Most Completions

432 (1995, 16 games)

366 (2000, 16 games)

363 (1980, 16 games)

361 (1979, 16 games)

360 (1990, 16 games)

Highest Completion Pct.

70.3 (1994, 16 games) 70.2 (1989, 16 games)

67.6 (1993, 16 games) 67.1 (1995, 16 games)

66.5 (1992, 16 games)

Most Yards Gained (Gross)

4,779 (1995, 16 games)

4,584 (1989, 16 games)

4,510 (1998, 16 games)

4,480 (1993, 16 games) 4,400 (2000, 16 games)

Most Touchdowns

44 (1987, 16 games)

41 (1998, 16 games)

37 (1994, 16 games)

35 (1965, 14 games) 35 (1989, 16 games)

Highest Avg. Gain Per Att.

9.49 (1989, 16 games)

8.84 (1961, 14 games)

8.55 (1993, 16 games)

TOTAL NET YARDS

Most Yards Gained

6,800 (1998, 16 games)

6,435 (1993, 16 games)

6,366 (1984, 16 games) 6,268 (1989, 16 games)

6,195 (1992, 16 games)

FIRST DOWNS

Most First Downs

381 (1998, 16 games)

372 (1993, 16 games)

362 (1994, 16 games)

357 (1987, 15 games) 356 (1984, 16 games)

Most by Rushing

141 (2002, 16 games)

141 (1988, 16 games)

138 (1984, 16 games)

Most by Passing

231 (1995, 16 games)

223 (1998, 16 games)

213 (1986, 16 games)

Most by Penalty

34 (1978, 16 games)

31 (2011, 16 games)

30 (1994, 16 games)

FUMBLES

Most Opp. Fumbles Recovered

27 (1978, 16 games)

22 (1959, 12 games)

21 (1981, 16 games) 21 (1950, 12 games)

INTERCEPTIONS

Most Thrown

36 (1978, 16 games)

29 (1958, 12 games)

28 (1974, 14 games)

28 (1955, 12 games)

Most Intercepted

39 (1986, 16 games)

33 (1951, 12 games) 27 (1981, 16 games)

PENALTIES

Most Penalties

134 (2000, 16 games) 133 (1998, 16 games)

120 (1999, 16 games)

Most Yards Penalized

1,156 (1998, 16 games) 1,135 (2000, 16 games)

1,045 (1999, 16 games)

QUARTERBACK SACKS

Most Sacks Recorded

61 (1976, 14 games) 60 (1985, 16 games)

57 (1983, 16 games)

54 (1997, 16 games) Most Sacks Allowed

55 (2008, 16 games)

55 (2007, 16 games)

53 (1998, 16 games) **Fewest Sacks Allowed**

20 (1982, 9 games) 22 (2002, 16 games)

24 (1991, 16 games)

Best Season, Win Percentage

.938 - 1984

Best Season, Win Total

Won 15, Lost 1 - 1984

Worst Season, Win Percentage

.125 - 1978, 1979, 2002

Longest Winning Streak

15 – 11/27/89 to 11/18/90

Longest Winning Streak at Home

19 - 12/23/96 to 10/3/99

Longest Losing Streak at Home

7 - 10/28/62 to 9/22/63 **Longest Winning Streak on Road**

18 – 11/27/88 to 12/30/90 **Longest Losing Streak on Road**

18 – 12/4/77 to 12/16/79

Longest Losing Streak

9 – 10/8/78 to 12/3/78 **Most Consecutive Wins to Start Season**

Most Consecutive Wins to End Season

9 - 1984Most Consecutive Losses to Start

Season

7 - 1979Most Consecutive Losses to End

Season

5 - 1963

Total Shutouts by 49ers

29 - Last at NYJ (9/30/12) Most Shutouts in a Season

3 - 2001Most Consecutive Games Scored

Points

420 - 10/16/77 to 9/19/04

from 35-7 deficit in 2nd qtr.)

Largest Comeback Victory 38-35 (OT) victory vs. New Orleans at Candlestick Park, December 7, 1980 (came back

49ERS SINGLE-GAME TEAM RECORDS

SCORING

Most Points Scored

- 56 vs. Atl. (10/18/92)
- 55 at Det. (12/19/93)
- 52 vs. Chi. (12/23/91)
- 52 vs. Chi. (12/19/65)
- 51 vs. Min. (12/8/84)

Most Points Allowed

- 61 at Chi. (12/12/65)
- 59 at Dal. (10/12/80)
- 52 at Was. (10/23/05)

Most Points by Both Teams

- 83 49ers 41, Vikings 42 (at SF), 10/24/65
- 81 49ers 20, Bears 61 (at Chi.), 12/12/65
- 81 49ers 38, Saints 43 (at NO), 11/23/69

Most Points Scored in 1st Quarter

- 27 vs. GB (12/7/58)
- 21 (Several times) Last: vs. Min. (12/18/95)

Most Points Allowed in 1st Quarter

24 at Chi. (10/29/06)

Most Points Scored in 2nd Quarter

- 28 at Min. (9/8/83)
- 28 vs. LA Rams (10/28/51)
- 24 (Several times) Last: vs. Atl. (12/4/94)

Most Points Allowed in 2nd Quarter

- 28 at Min. (9/29/63)
- 27 at NYG (10/14/79)

Most Points Scored in 1st Half

- 42 vs. Atl. (10/18/92)
- 41 at Min. (9/8/83)
- 38 vs. LA Rams (10/28/51)

Most Points Allowed in 1st Half

- 41 at Chi. (10/29/06)
- 38 at Dal. (10/12/80)

Most Points Scored in 3rd Quarter

- 21 vs. Arz. (1/2/11)
- 21 at NO (9/4/88)
- 21 at StL (9/18/83)
- 21 vs. Hou. (12/13/81)
- 21 vs. NO (10/21/73)

Most Points Allowed in 3rd Quarter

- 24 vs. StL (10/6/74)
- 21 (Several times) Last: at Ten. (11/27/05)

Most Points Scored in 4th Quarter

- 28 vs. Chi. (12/22/91)
- 28 at Phi. (9/24/89)
- 28 at LA Rams (10/23/83)

Most Points Allowed in 4th Quarter

- 28 at StL (12/30/02)
- 24 at NE (12/16/12)
- 23 vs. Phi. (10/12/08)

Most Points Scored in 2nd Half

- 35 vs. Atl. (9/15/85)
- 31 at LA Rams (10/23/83)
- 30 vs. NO (10/21/73)

Most Points Allowed in 2nd Half

- 36 at NO (11/23/69)
- 35 at Jac. (9/12/99)

Most Decisive Victory

49 49ers 49 at Lions 0, 10/1/61

Most Decisive Loss

45 Cowboys 59 vs. 49ers 14, 10/12/80

TOUCHDOWNS

Most Scored

- 8 vs. Atl. (10/18/92)
- 7 vs. Arz. (12/7/03)
- 7 at Det. (12/19/93)
- 7 vs. Chi. (12/23/91)
- 7 vs. LA Rams (12/27/87)
- 7 at Atl. (10/29/72)
- 7 at Det. (10/1/61)
- 7 vs. Dal. Texans (10/26/52)

Most Allowed

- 9 at Chi. (12/12/65)
- 8 at Dal. (10/12/80)
 - at LA Rams (11/9/58)

Most Scored by Rushing

6 at Det. (10/1/61)

Most Allowed by Rushing

5 at Chi. (12/12/65)

Most Scored by Passing

6 at Atl. (10/14/90)

Most Allowed by Passing

5 (Five times) Last: at Phi. (9/18/05)

KICKING

Most Field Goals Made

- 6 vs. Atl. (9/29/96)
- 6 at NO (10/16/83)

Most Field Goals Allowed

6 vs. Arz. (10/2/05), Mex. City

NET YARDS

Most Yards Gained

- 621 vs. Buf. (10/7/12) (311 rush, 310 pass)
- 598 vs. Buf. (9/13/92) (159 rush, 439 pass)
- 597 vs. Bal. (12/13/53) (252 rush, 345 pass)
- 590 vs. Atl. (10/18/92) (191 rush, 399 pass)

Most Yards Allowed

- 584 at Chi. (12/12/65) (183 rush, 401 pass)
- 583 at Phi. (9/18/05) (140 rush, 443 pass)
- 577 vs. LA Rams (11/9/58) (324 rush, 253 pass)

Fewest Yards Gained

- 61 at Det. (10/6/63) (71 rush, -10 pass)
- 81 vs. GB (12/10/60) (71 rush, 10 pass)
- 88 vs. LA Rams (11/21/76) (70 rush, 18 pass)

Fewest Yards Allowed

- 44 vs. Atl. (10/23/76) (83 rush, -39 pass)
- 61 at Det. (10/6/63) (71 rush, -10 pass)
- 65 at Det. (10/12/52) (40 rush, 25 pass)

FIRST DOWNS

Most First Downs

- 36 vs. Ind. (10/18/98)
- 33 vs. Hou. (11/8/87)
- 32 vs. LA Rams (11/20/94)

Most First Downs Allowed

- 32 at NE (12/16/12)
- 32 at StL (9/17/00)

Fewest First Downs

- 3 vs. Bal. (11/22/59)
- 5 at Bal. (10/13/63)

Fewest First Downs Allowed

- 2 vs. N0 (10/21/73)
- 4 at Det. (10/12/52)
- 5 at Bal. (10/13/63)

Most by Rushing

- 21 vs. Det. (12/14/98)
- 20 at Min. (10/15/61)

Fewest by Rushing

- 0 at Min. (12/14/69)
- 0 at Bal. (10/13/63)

Most Allowed by Rushing

19 at GB (10/11/59)

Fewest Allowed by Rushing

0 (8x) Last: at StL (9/26/13)

Most by Passing

- 24 at Cin. (12/5/99)
- 24 at Atl. (10/14/90)

Most Allowed by Passing

- 25 at NYJ (9/21/80)
- 23 vs. Dal. (11/10/63)

Fewest by Passing

1 (6x) Last: vs. TB (10/30/05)

Fewest Allowed by Passing

- 0 vs. NO (10/21/73)
- 0 vs. LA Rams (10/10/71)

U VO. LA HAIIIO

Most by Penalty

8 at NO (10/11/98) Most Allowed by Penalty

8 vs. 0ak. (10/8/00)

RUSHING

.

- Most Attempts
 - 59 at Min. (12/4/77)
 - 56 vs. Det. (10/25/63)
 - 56 at GB (Milw.) (10/10/54)

56 vs. Bal. (10/29/50)

Most Attempts Allowed

59 at Dal. (10/12/80) Fewest Attempts

- 10 at GB (11/22/09) **Most Yards Gained**
- 328 vs. Det. (12/14/98)
- 324 at Min. (10/15/61)

317 vs. Min. (11/29/76) **Most Yards Allowed**

324 at LA Rams (11/9/58)

- Fewest Yards Gained 5 vs. Hou. (12/7/75)
- 12 at Min. (12/14/69) Fewest Yards Allowed
 - 7 at NO (10/1/72)
 - 9 vs. StL (11/2/03)

49ERS SINGLE-GAME TEAM RECORDS

PASSING

Most Attempts

63 vs. Phi. (11/25/02)

60 at Was. (12/17/86)

57 vs. Arz. (10/10/04)

57 at Atl. (10/6/85)

Most Attempts Allowed

65 at NE (12/16/12)

61 at GB (10/14/96)

60 at NYJ (9/21/80)

58 vs. NYJ (9/6/98)

58 at Mia. (9/28/86)

58 at Was. (12/1/85)

Fewest Attempts

8 vs. NO (11/27/77)

8 vs. Min. (11/29/76)

12 at Atl. (11/6/77)

12 at GB (9/12/76)

Fewest Attempts Allowed

4 vs. NO (10/15/78)

6 at NYG (10/16/77)

7 at NO (11/13/77)

Most Completions

38 vs. Arz. (10/10/04)

37 at Atl. (10/6/85)

36 at Dal. (12/8/02)

36 vs. Phi. (11/25/02)

36 vs. Chi. (12/17/00)

Most Completions Allowed

42 at NYJ (11/21/80)

36 at NE (12/16/12)

35 at Arz. (11/25/07)

35 at LA Rams (10/27/85)

35 at Mia. (9/28/86)

Fewest Completions

1 at Chi. (11/13/05)

3 vs. Min. (11/29/76)

4 vs. Pit. (9/19/77)

Fewest Completions Allowed

2 vs. NO (10/15/78)

2 at NYG (10/16/77)

2 vs. LA Rams (10/10/71)

Most Yards Gained (gross)

488 at LA Rams (11/29/93)

476 at Atl. (10/14/90)

458 at LA Rams (12/11/89)

Most Yards Allowed (gross)

486 at Arz. (11/25/07)

471 vs. Was. (12/26/99)

460 vs. Dal. (11/10/63)

Fewest Yards Gained (gross)

28 at Chi. (11/13/05)

32 vs. Min. (11/29/76)

34 vs. GB (12/10/60)

Fewest Yards Allowed (gross)

13 vs. Chi. (9/16/62)

13 vs. LA Rams (10/10/71)

17 vs. NO (10/21/73)

31 vs. N0 (10/15/78)

PENALTIES

Most Penalties

22 at Buf. (10/4/98)

16 at Atl. (1/3/00)

15 at Det. (10/16/11)

15 vs. Car. (12/8/96)

15 at Was. (11/17/86)

Most Penalties by Opponent

22 at Buf. (10/4/98)

Fewest Penalties

0 (Three times) Last: at NO (1/6/02)

Fewest Penalties by Opponent

0 (Five times) Last: at Bal. (10/26/69)

Most Yards Penalized

178 at Buf. (10/4/98)

177 at LA Rams (9/18/94)

168 at StL (10/24/71)

Most Yards Opponent Penalized

165 at Min. (10/13/66)

136 at LA Rams (10/8/78)

133 vs. Cin. (10/1/78)

Fewest Yards Penalized

0 (Three times) Last: at NO (1/6/02)

Fewest Yards Opponent Penalized

0 (Five times) Last: at Bal. (10/26/69)

FUMBLES

Most Committed

10 vs. Det. (12/17/78)

Most Lost

6 at Min. (10/15/61)

6 at Cle. (11/12/50)

Most Committed by Opponent

8 vs. Min. (10/24/65)

8 at NYG (12/1/57)

Most Lost by Opponent

6 at NYG (12/1/57)

INTERCEPTIONS

Most Intercepted

7 at TB (9/7/86)

6 vs. NO (9/14/97)

6 vs. NE (11/30/80)

6 at Chi. (10/17/54)

6 vs. LA Rams (10/28/51)

Most Thrown

7 at LA Rams (10/18/64)

6 vs. Bal. (12/5/59)

6 at Det. (11/4/73)

Most Interception Yards

171 vs. StL (11/26/95)

163 at GB (10/26/86)

Most Interception Yards By Opponent

314 at LA Rams (10/18/64)

147 vs. Was. (12/18/04)

TURNOVERS

Most Forced by Defense

9 at Oak. (12/20/70), 4 FRs, 5 INTs

8 vs. NO (9/14/97), 2 FRs, 6 INTs

8 vs. Cin. (10/1/78), 3 FRs, 5 INTs

Most Committed

10 at Dal. (10/12/80), 5 FRs, 5 INTs

9 at Cle. (11/12/50), 6 FRs, 3 INTs

PUNTS

Most Punts

11 vs. LA Rams (11/21/76)

11 at Chi. (10/17/54)

Most Punts by Opponent

12 vs. Det. (10/23/77)

12 vs. LA Rams (11/21/76)

Fewest Punts

0 (Eight times) Last at Det. (12/19/93)

Fewest Punts by Opponent

0 (Several times) Last: at NO (10/20/02)

PUNT RETURNS

Most Punt Returns

9 vs. NO (10/17/76)

9 at Atl. (10/29/72)

8 (Four times) Last: vs. StL (11/21/82)

Most Punt Returns by Opponent

9 at Det. (10/6/63)

9 vs. Atl. (10/9/77)

Most Punt Return Yards

144 vs. Phi. (9/27/59)

141 vs. NO (10/17/76)

133 at Hou. (11/15/70)

Most Punt Return Yards by Opponent 231 at Det. (10/6/63)

166 vs. LA Rams (10/25/81)

KICKOFF RETURNS

Most Kickoff Returns

15 KICKUII KELUI II

10 vs. SD (10/15/06)

9 (Five times): Last vs. Phi. (10/12/08) Most Kickoff Returns by Opponent

10 vs. Atl. (9/29/96)

9 (Six times) Last vs. Chi. (9/7/03)

Most Kickoff Return Yards

iost Rickon Return

256 at Det. (11/14/54)

248 at Det. (9/23/62) Most Kickoff Return Yards by Opponent

260 at Dal. (11/11/65)

233 vs. NO (9/21/86)

SACKS

Most Sacks Made

10 vs. NYG (11/23/80)

10 at LA Rams (10/11/76)

10 vs. LA Rams (12/6/64)

Most Sacks Allowed

9 at Bal. (11/24/11) 9 at GB (11/1/98)

9 vs. LA Rams (12/18/88)

San Francisco 49ers Farewell Candlestick

ALL-TIME TEAM HIGHS AND LOWS

	/0EDC 1116	NI C	CATEGORY		(AEDC LOWG	
50	49ERS HIG		CATEGORY		49ERS LOWS	•
56	vs. Atl.	10/18/92	POINTS	0	(13x) last vs. TB	11/21/10
8	vs. Atl.	10/18/92	TOUCHDOWNS	0	last vs. Car.	11/10/13
6	at Det.	10/1/61	RUSHING TOUCHDOWNS	0	last at NO	11/17/13
6	at Atl.	10/14/90	PASSING TOUCHDOWNS	0	last vs. Car.	11/10/13
6_	last vs. Arz.	11/20/11	FIELD GOALS ATTEMPTED	0	last at Jax.	10/27/13
6	last vs. Atl.	9/29/96	FIELD GOALS MADE	0	last at Jax.	10/27/13
36	vs. Ind.	10/18/98	TOTAL FIRST DOWNS	3	vs. Bal.	11/22/59
21	vs. Det.	12/14/98	RUSHING FIRST DOWNS	0	last at Min.	12/14/69
24	(2x) last at Cin.	12/5/99	PASSING FIRST DOWNS	1	(6x) last vs. TB	10/30/05
621	vs. Buf.	10/7/12	TOTAL NET YARDS	61	at Det.	10/6/63
59	at Min.	12/4/77	RUSHING ATTEMPTS	10	at GB	11/22/09
328	vs. Det.	12/14/98	NET RUSHING YARDS	5	vs. Hou.	12/7/75
475	at LA Rams	11/29/93	NET YARDS PASSING	10	at Det.	10/6/63
10	(3x) last vs. NYG	11/23/80	QB SACKS ALLOWED	0	last at Jax.	10/27/13
488	at LA Rams	11/29/93	GROSS YARDS PASSING	28	at Chi.	<u>11/13/05</u>
63	vs. Phi.	11/25/02	PASS ATTEMPTS	10	at Det.	10/6/63
38	vs. Arz.	10/10/04	PASS COMPLETIONS	1	at Chi.	11/13/05
7	at LA Rams	10/18/64	INTERCEPTIONS THROWN	0	last at Jax.	10/27/13
9	at Oak.	12/20/70	TOTAL TAKEAWAYS	0	last vs. Ind.	9/22/13
10	at Det.	12/17/78	FUMBLES BY	0	last at Ten.	10/20/13
6	at Min.	10/15/61	FUMBLES LOST	0	last at NO	11/17/13
11	(2x) last vs. LA Rams	11/21/76	PUNTS	0	(8x) last at Det.	12/19/93
61.0	at Cle.	9/13/93	PUNTING AVERAGE	0	(8x) last at Det.	12/19/93
22	at Buf.	10/4/98	PENALTIES	0	(3x) last at NO	1/6/02
178	at Buf.	10/4/98	YARDS PENALIZED	0	(3x) last at NO	1/6/02
	ODDONENTIC I	HOLIC	CATECORY	0.1	DONENT'S LOW	_
01	OPPONENT'S H		CATEGORY		PPONENT'S LOWS	_
61	at Chi.	12/12/65	POINTS	0	(29x) last at NYJ	9/30/12
9	at Chi. at Chi.	12/12/65 12/12/65	POINTS TOUCHDOWNS	0 0	(29x) last at NYJ (90x) last vs. Hou.	9/30/12 10/6/13
9 5	at Chi. at Chi. at Chi.	12/12/65 12/12/65 12/12/65	POINTS TOUCHDOWNS RUSHING TOUCHDOWNS	0 0 0	(29x) last at NYJ (90x) last vs. Hou. last at Jax.	9/30/12 10/6/13 10/27/13
9 5 5	at Chi. at Chi. at Chi. (6x) last at Phi.	12/12/65 12/12/65 12/12/65 9/18/05	POINTS TOUCHDOWNS RUSHING TOUCHDOWNS PASSING TOUCHDOWNS	0 0 0	(29x) last at NYJ (90x) last vs. Hou. last at Jax. last vs. Car.	9/30/12 10/6/13 10/27/13 11/10/13
9 5 5 7	at Chi. at Chi. at Chi. (6x) last at Phi. vs. NO	12/12/65 12/12/65 12/12/65 9/18/05 10/25/87	POINTS TOUCHDOWNS RUSHING TOUCHDOWNS PASSING TOUCHDOWNS FIELD GOALS ATTEMPTED	0 0 0 0	(29x) last at NYJ (90x) last vs. Hou. last at Jax. last vs. Car. last vs. Arz.	9/30/12 10/6/13 10/27/13 11/10/13 10/13/13
9 5 5 7 6	at Chi. at Chi. at Chi. (6x) last at Phi. vs. NO at Arz.	12/12/65 12/12/65 12/12/65 9/18/05 10/25/87 10/2/05	POINTS TOUCHDOWNS RUSHING TOUCHDOWNS PASSING TOUCHDOWNS FIELD GOALS ATTEMPTED FIELD GOALS MADE	0 0 0 0 0	(29x) last at NYJ (90x) last vs. Hou. last at Jax. last vs. Car. last vs. Arz.	9/30/12 10/6/13 10/27/13 11/10/13 10/13/13
9 5 5 7 6 32	at Chi. at Chi. at Chi. (6x) last at Phi. vs. NO at Arz. at StL	12/12/65 12/12/65 12/12/65 9/18/05 10/25/87 10/2/05 9/17/00	POINTS TOUCHDOWNS RUSHING TOUCHDOWNS PASSING TOUCHDOWNS FIELD GOALS ATTEMPTED FIELD GOALS MADE TOTAL FIRST DOWNS	0 0 0 0 0 0	(29x) last at NYJ (90x) last vs. Hou. last at Jax. last vs. Car. last vs. Arz. last vs. Arz. vs. NO	9/30/12 10/6/13 10/27/13 11/10/13 10/13/13 10/13/13 10/21/73
9 5 5 7 6 32 19	at Chi. at Chi. at Chi. (6x) last at Phi. vs. NO at Arz. at StL at GB	12/12/65 12/12/65 12/12/65 9/18/05 10/25/87 10/2/05 9/17/00 10/11/59	POINTS TOUCHDOWNS RUSHING TOUCHDOWNS PASSING TOUCHDOWNS FIELD GOALS ATTEMPTED FIELD GOALS MADE TOTAL FIRST DOWNS RUSHING FIRST DOWNS	0 0 0 0 0 0 2	(29x) last at NYJ (90x) last vs. Hou. last at Jax. last vs. Car. last vs. Arz. last vs. Arz. vs. NO (8x) last at StL	9/30/12 10/6/13 10/27/13 11/10/13 10/13/13 10/13/13 10/21/73 9/26/13
9 5 5 7 6 32 19 25	at Chi. at Chi. at Chi. (6x) last at Phi. vs. NO at Arz. at StL at GB at NYJ	12/12/65 12/12/65 12/12/65 9/18/05 10/25/87 10/2/05 9/17/00 10/11/59 9/21/80	POINTS TOUCHDOWNS RUSHING TOUCHDOWNS PASSING TOUCHDOWNS FIELD GOALS ATTEMPTED FIELD GOALS MADE TOTAL FIRST DOWNS RUSHING FIRST DOWNS PASSING FIRST DOWNS	0 0 0 0 0 0 2 0	(29x) last at NYJ (90x) last vs. Hou. last at Jax. last vs. Car. last vs. Arz. last vs. Arz. vs. NO (8x) last at StL (2x) last vs. NO	9/30/12 10/6/13 10/27/13 11/10/13 10/13/13 10/13/13 10/21/73 9/26/13 10/21/73
9 5 5 7 6 32 19 25 584	at Chi. at Chi. at Chi. (6x) last at Phi. vs. NO at Arz. at StL at GB at NYJ at Chi.	12/12/65 12/12/65 12/12/65 9/18/05 10/25/87 10/2/05 9/17/00 10/11/59 9/21/80 12/12/65	POINTS TOUCHDOWNS RUSHING TOUCHDOWNS PASSING TOUCHDOWNS FIELD GOALS ATTEMPTED FIELD GOALS MADE TOTAL FIRST DOWNS RUSHING FIRST DOWNS PASSING FIRST DOWNS TOTAL NET YARDS	0 0 0 0 0 0 2 0 0 0	(29x) last at NYJ (90x) last vs. Hou. last at Jax. last vs. Car. last vs. Arz. last vs. Arz. vs. NO (8x) last at StL (2x) last vs. NO vs. Atl.	9/30/12 10/6/13 10/27/13 11/10/13 10/13/13 10/13/13 10/21/73 9/26/13 10/21/73 10/23/76
9 5 5 7 6 32 19 25 584	at Chi. at Chi. at Chi. (6x) last at Phi. vs. NO at Arz. at StL at GB at NYJ at Chi. vs. Chi.	12/12/65 12/12/65 12/12/65 9/18/05 10/25/87 10/2/05 9/17/00 10/11/59 9/21/80 12/12/65 9/24/50	POINTS TOUCHDOWNS RUSHING TOUCHDOWNS PASSING TOUCHDOWNS FIELD GOALS ATTEMPTED FIELD GOALS MADE TOTAL FIRST DOWNS RUSHING FIRST DOWNS PASSING FIRST DOWNS TOTAL NET YARDS RUSHING ATTEMPTS	0 0 0 0 0 0 2 0 0 0 44	(29x) last at NYJ (90x) last vs. Hou. last at Jax. last vs. Car. last vs. Arz. last vs. Arz. vs. NO (8x) last at StL (2x) last vs. NO vs. Atl. vs. StL	9/30/12 10/6/13 10/27/13 11/10/13 10/13/13 10/13/13 10/21/73 9/26/13 10/21/73 10/23/76 11/2/03
9 5 5 7 6 32 19 25 584 62 324	at Chi. at Chi. at Chi. (6x) last at Phi. vs. NO at Arz. at StL at GB at NYJ at Chi. vs. Chi. at LA Rams	12/12/65 12/12/65 12/12/65 9/18/05 10/25/87 10/2/05 9/17/00 10/11/59 9/21/80 12/12/65 9/24/50 11/9/58	POINTS TOUCHDOWNS RUSHING TOUCHDOWNS PASSING TOUCHDOWNS FIELD GOALS ATTEMPTED FIELD GOALS MADE TOTAL FIRST DOWNS RUSHING FIRST DOWNS PASSING FIRST DOWNS TOTAL NET YARDS RUSHING ATTEMPTS NET RUSHING YARDS	0 0 0 0 0 0 2 0 0 44 8 7	(29x) last at NYJ (90x) last vs. Hou. last at Jax. last vs. Car. last vs. Arz. last vs. Arz. vs. NO (8x) last at StL (2x) last vs. NO vs. Atl. vs. StL (2x) last at Arz.	9/30/12 10/6/13 10/27/13 11/10/13 10/13/13 10/13/13 10/21/73 9/26/13 10/21/73 10/23/76 11/2/03 10/29/12
9 5 5 7 6 32 19 25 584 62 324 456	at Chi. at Chi. at Chi. (6x) last at Phi. vs. NO at Arz. at StL at GB at NYJ at Chi. vs. Chi. at LA Rams at Arz.	12/12/65 12/12/65 12/12/65 9/18/05 10/25/87 10/2/05 9/17/00 10/11/59 9/21/80 12/12/65 9/24/50 11/9/58 11/25/07	POINTS TOUCHDOWNS RUSHING TOUCHDOWNS PASSING TOUCHDOWNS FIELD GOALS ATTEMPTED FIELD GOALS MADE TOTAL FIRST DOWNS RUSHING FIRST DOWNS PASSING FIRST DOWNS TOTAL NET YARDS RUSHING ATTEMPTS NET RUSHING YARDS NET YARDS PASSING	0 0 0 0 0 2 0 0 44 8 7 -39	(29x) last at NYJ (90x) last vs. Hou. last at Jax. last vs. Car. last vs. Arz. last vs. Arz. vs. NO (8x) last at StL (2x) last vs. NO vs. Atl. vs. StL (2x) last at Arz. vs. Atl.	9/30/12 10/6/13 10/27/13 11/10/13 10/13/13 10/13/13 10/21/73 9/26/13 10/21/73 10/23/76 11/2/03 10/29/12 10/23/76
9 5 5 7 6 32 19 25 584 62 324 456 9	at Chi. at Chi. at Chi. (6x) last at Phi. vs. NO at Arz. at StL at GB at NYJ at Chi. vs. Chi. at LA Rams at Arz. (2x) last at GB	12/12/65 12/12/65 12/12/65 9/18/05 10/25/87 10/25/87 10/2/05 9/17/00 10/11/59 9/21/80 12/12/65 9/24/50 11/9/58 11/25/07 11/1/98	POINTS TOUCHDOWNS RUSHING TOUCHDOWNS PASSING TOUCHDOWNS FIELD GOALS ATTEMPTED FIELD GOALS MADE TOTAL FIRST DOWNS RUSHING FIRST DOWNS PASSING FIRST DOWNS TOTAL NET YARDS RUSHING ATTEMPTS NET RUSHING YARDS NET YARDS PASSING QB SACKS ALLOWED	0 0 0 0 0 0 2 0 0 44 8 7 -39	(29x) last at NYJ (90x) last vs. Hou. last at Jax. last vs. Car. last vs. Arz. last vs. Arz. vs. NO (8x) last at StL (2x) last vs. NO vs. Atl. vs. StL (2x) last at Arz. vs. Atl. last at Jax.	9/30/12 10/6/13 10/27/13 11/10/13 10/13/13 10/13/13 10/21/73 9/26/13 10/21/73 10/23/76 11/2/03 10/29/12 10/23/76 10/27/13
9 5 5 7 6 32 19 25 584 62 324 456 9 486	at Chi. at Chi. at Chi. (6x) last at Phi. vs. NO at Arz. at StL at GB at NYJ at Chi. vs. Chi. at LA Rams at Arz. (2x) last at GB at Arz.	12/12/65 12/12/65 12/12/65 9/18/05 10/25/87 10/2/05 9/17/00 10/11/59 9/21/80 12/12/65 9/24/50 11/9/58 11/25/07 11/1/98 11/25/07	POINTS TOUCHDOWNS RUSHING TOUCHDOWNS PASSING TOUCHDOWNS FIELD GOALS ATTEMPTED FIELD GOALS MADE TOTAL FIRST DOWNS RUSHING FIRST DOWNS PASSING FIRST DOWNS TOTAL NET YARDS RUSHING ATTEMPTS NET RUSHING YARDS NET YARDS PASSING QB SACKS ALLOWED GROSS YARDS PASSING	0 0 0 0 0 0 2 0 0 44 8 7 -39 0	(29x) last at NYJ (90x) last vs. Hou. last at Jax. last vs. Car. last vs. Arz. last vs. Arz. vs. NO (8x) last at StL (2x) last vs. NO vs. Atl. vs. StL (2x) last at Arz. vs. Atl. last at Jax. (2x) last vs. LA Rams	9/30/12 10/6/13 10/27/13 11/10/13 10/13/13 10/13/13 10/21/73 9/26/13 10/21/73 10/23/76 11/2/03 10/29/12 10/23/76 10/27/13 10/10/71
9 5 5 7 6 32 19 25 584 62 324 456 9 486 65	at Chi. at Chi. at Chi. (6x) last at Phi. vs. NO at Arz. at StL at GB at NYJ at Chi. vs. Chi. at LA Rams at Arz. (2x) last at GB at Arz. at Arz. at RI	12/12/65 12/12/65 12/12/65 9/18/05 10/25/87 10/2/05 9/17/00 10/11/59 9/21/80 12/12/65 9/24/50 11/9/58 11/25/07 11/1/98 11/25/07 12/16/12	POINTS TOUCHDOWNS RUSHING TOUCHDOWNS PASSING TOUCHDOWNS FIELD GOALS ATTEMPTED FIELD GOALS MADE TOTAL FIRST DOWNS RUSHING FIRST DOWNS PASSING FIRST DOWNS TOTAL NET YARDS RUSHING ATTEMPTS NET RUSHING YARDS NET YARDS PASSING QB SACKS ALLOWED GROSS YARDS PASSING PASS ATTEMPTS	0 0 0 0 0 0 2 0 0 44 8 7 -39 0 13	(29x) last at NYJ (90x) last vs. Hou. last at Jax. last vs. Car. last vs. Arz. last vs. Arz. vs. NO (8x) last at StL (2x) last vs. NO vs. Atl. vs. StL (2x) last at Arz. vs. Atl. last at Jax. (2x) last vs. LA Rams vs. NO	9/30/12 10/6/13 10/27/13 11/10/13 10/13/13 10/13/13 10/21/73 9/26/13 10/23/76 11/2/03 10/29/12 10/23/76 10/27/13 10/10/71 10/15/78
9 5 5 7 6 32 19 25 584 62 324 456 9 486 65 42	at Chi. at Chi. at Chi. (6x) last at Phi. vs. NO at Arz. at StL at GB at NYJ at Chi. vs. Chi. at LA Rams at Arz. (2x) last at GB at Arz. at NE vs. NYJ	12/12/65 12/12/65 12/12/65 9/18/05 10/25/87 10/2/05 9/17/00 10/11/59 9/21/80 12/12/65 9/24/50 11/9/58 11/25/07 11/1/98 11/25/07 12/16/12 9/21/80	POINTS TOUCHDOWNS RUSHING TOUCHDOWNS PASSING TOUCHDOWNS FIELD GOALS ATTEMPTED FIELD GOALS MADE TOTAL FIRST DOWNS RUSHING FIRST DOWNS PASSING FIRST DOWNS TOTAL NET YARDS RUSHING ATTEMPTS NET RUSHING YARDS NET YARDS PASSING QB SACKS ALLOWED GROSS YARDS PASSING PASS ATTEMPTS PASS COMPLETIONS	0 0 0 0 0 0 2 0 0 44 8 7 -39 0 13	(29x) last at NYJ (90x) last vs. Hou. last at Jax. last vs. Car. last vs. Arz. vs. NO (8x) last at StL (2x) last vs. NO vs. Atl. vs. StL (2x) last at Arz. vs. Atl. last at Jax. (2x) last vs. LA Rams vs. NO (3x) vs. NO	9/30/12 10/6/13 10/27/13 11/10/13 10/13/13 10/13/13 10/21/73 9/26/13 10/23/76 11/2/03 10/29/12 10/23/76 10/27/13 10/10/71 10/15/78
9 5 5 7 6 32 19 25 584 62 324 456 9 486 65 42 7	at Chi. at Chi. at Chi. (6x) last at Phi. vs. NO at Arz. at StL at GB at NYJ at Chi. vs. Chi. at LA Rams at Arz. (2x) last at GB at NFZ at NE vs. NYJ at TB	12/12/65 12/12/65 12/12/65 9/18/05 10/25/87 10/25/87 10/2/05 9/17/00 10/11/59 9/21/80 12/12/65 9/24/50 11/9/58 11/25/07 11/1/98 11/25/07 12/16/12 9/21/80 9/7/86	POINTS TOUCHDOWNS RUSHING TOUCHDOWNS PASSING TOUCHDOWNS FIELD GOALS ATTEMPTED FIELD GOALS MADE TOTAL FIRST DOWNS RUSHING FIRST DOWNS PASSING FIRST DOWNS TOTAL NET YARDS RUSHING ATTEMPTS NET RUSHING YARDS NET YARDS PASSING QB SACKS ALLOWED GROSS YARDS PASSING PASS ATTEMPTS PASS COMPLETIONS INTERCEPTIONS THROWN	0 0 0 0 0 2 0 2 0 0 44 8 7 -39 0 13 4 2	(29x) last at NYJ (90x) last vs. Hou. last at Jax. last vs. Car. last vs. Arz. last vs. Arz. vs. NO (8x) last at StL (2x) last vs. NO vs. Atl. vs. StL (2x) last at Arz. vs. Atl. last at Jax. (2x) last vs. LA Rams vs. NO (3x) vs. NO last at Jax.	9/30/12 10/6/13 10/27/13 11/10/13 10/13/13 10/13/13 10/21/73 9/26/13 10/21/73 10/23/76 11/2/03 10/29/12 10/23/76 10/27/13 10/15/78 10/15/78 10/27/13
9 5 5 7 6 32 19 25 584 62 324 456 9 486 65 42 7 10	at Chi. at Chi. at Chi. at Chi. (6x) last at Phi. vs. NO at Arz. at StL at GB at NYJ at Chi. vs. Chi. at LA Rams at Arz. (2x) last at GB at Arz. at NE vs. NYJ at TB at Dal.	12/12/65 12/12/65 12/12/65 9/18/05 10/25/87 10/25/87 10/25/5 9/17/00 10/11/59 9/21/80 12/12/65 9/24/50 11/9/58 11/25/07 11/1/98 11/25/07 12/16/12 9/21/80 9/7/86 10/12/80	POINTS TOUCHDOWNS RUSHING TOUCHDOWNS PASSING TOUCHDOWNS FIELD GOALS ATTEMPTED FIELD GOALS MADE TOTAL FIRST DOWNS RUSHING FIRST DOWNS PASSING FIRST DOWNS TOTAL NET YARDS RUSHING ATTEMPTS NET RUSHING YARDS NET YARDS PASSING QB SACKS ALLOWED GROSS YARDS PASSING PASS ATTEMPTS PASS COMPLETIONS INTERCEPTIONS THROWN TOTAL TAKEAWAYS	0 0 0 0 0 0 2 0 0 44 8 7 -39 0 13 4 2 0	(29x) last at NYJ (90x) last vs. Hou. last at Jax. last vs. Car. last vs. Arz. last vs. Arz. vs. NO (8x) last at StL (2x) last vs. NO vs. Atl. vs. StL (2x) last at Arz. vs. Atl. last at Jax. (2x) last vs. LA Rams vs. NO (3x) vs. NO last at Jax. last vs. Hou.	9/30/12 10/6/13 10/27/13 11/10/13 10/13/13 10/13/13 10/21/73 9/26/13 10/21/73 10/23/76 11/2/03 10/29/12 10/23/76 10/27/13 10/10/71 10/15/78 10/27/13 10/27/13
9 5 5 7 6 32 19 25 584 62 324 456 9 486 65 42 7 10 8	at Chi. at Chi. at Chi. (6x) last at Phi. vs. NO at Arz. at StL at GB at NYJ at Chi. vs. Chi. at LA Rams at Arz. (2x) last at GB at Arz. at NE vs. NYJ at TB at Dal. vs. Min.	12/12/65 12/12/65 12/12/65 9/18/05 10/25/87 10/2/05 9/17/00 10/11/59 9/21/80 12/12/65 9/24/50 11/9/58 11/25/07 11/1/98 11/25/07 12/16/12 9/21/80 9/7/86 10/12/80 10/24/65	POINTS TOUCHDOWNS RUSHING TOUCHDOWNS PASSING TOUCHDOWNS FIELD GOALS ATTEMPTED FIELD GOALS MADE TOTAL FIRST DOWNS RUSHING FIRST DOWNS PASSING FIRST DOWNS TOTAL NET YARDS RUSHING ATTEMPTS NET RUSHING YARDS NET YARDS PASSING QB SACKS ALLOWED GROSS YARDS PASSING PASS ATTEMPTS PASS COMPLETIONS INTERCEPTIONS THROWN TOTAL TAKEAWAYS FUMBLES BY	0 0 0 0 0 0 2 0 0 44 8 7 -39 0 13 4 2 0 0	(29x) last at NYJ (90x) last vs. Hou. last at Jax. last vs. Car. last vs. Arz. vs. NO (8x) last at StL (2x) last vs. NO vs. Atl. vs. StL (2x) last at Arz. vs. Atl. last at Jax. (2x) last vs. LA Rams vs. NO (3x) vs. NO last at Jax. last vs. Hou. last vs. Ind.	9/30/12 10/6/13 10/27/13 11/10/13 10/13/13 10/13/13 10/21/73 9/26/13 10/23/76 11/2/03 10/29/12 10/23/76 10/27/13 10/10/71 10/15/78 10/15/78 10/27/13 10/6/13 9/22/13
9 5 5 7 6 32 19 25 584 62 324 456 9 486 65 42 7 10 8 5	at Chi. at Chi. at Chi. (6x) last at Phi. vs. NO at Arz. at StL at GB at NYJ at Chi. vs. Chi. at LA Rams at Arz. (2x) last at GB at Arz. at NE vs. NYJ at TB at Dal. vs. Arz.	12/12/65 12/12/65 12/12/65 9/18/05 10/25/87 10/2/05 9/17/00 10/11/59 9/21/80 12/12/65 9/24/50 11/9/58 11/25/07 11/1/98 11/25/07 12/16/12 9/21/80 9/7/86 10/12/80 10/24/65 12/14/09	POINTS TOUCHDOWNS RUSHING TOUCHDOWNS PASSING TOUCHDOWNS FIELD GOALS ATTEMPTED FIELD GOALS MADE TOTAL FIRST DOWNS RUSHING FIRST DOWNS PASSING FIRST DOWNS TOTAL NET YARDS RUSHING ATTEMPTS NET RUSHING YARDS NET YARDS PASSING QB SACKS ALLOWED GROSS YARDS PASSING PASS ATTEMPTS PASS COMPLETIONS INTERCEPTIONS THROWN TOTAL TAKEAWAYS FUMBLES BY FUMBLES LOST	0 0 0 0 0 0 2 0 0 44 8 7 -39 0 13 4 2 0 0	(29x) last at NYJ (90x) last vs. Hou. last at Jax. last vs. Car. last vs. Arz. vs. NO (8x) last at StL (2x) last vs. NO vs. Atl. vs. StL (2x) last at Arz. vs. Atl. last at Jax. (2x) last vs. LA Rams vs. NO (3x) vs. NO last at Jax. last vs. Hou. last vs. Ind.	9/30/12 10/6/13 10/27/13 11/10/13 10/13/13 10/13/13 10/21/73 9/26/13 10/23/76 11/2/03 10/29/12 10/23/76 10/27/13 10/10/71 10/15/78 10/15/78 10/27/13 10/6/13 9/22/13
9 5 5 7 6 32 19 25 584 62 324 456 9 486 65 42 7 10 8 5 12	at Chi. at Chi. at Chi. (6x) last at Phi. vs. NO at Arz. at StL at GB at NYJ at Chi. vs. Chi. at LA Rams at Arz. (2x) last at GB at Arz. at NE vs. NYJ at TB at Dal. vs. Arz. (2x) last vs. Det.	12/12/65 12/12/65 12/12/65 9/18/05 10/25/87 10/2/05 9/17/00 10/11/59 9/21/80 12/12/65 9/24/50 11/9/58 11/25/07 11/1/98 11/25/07 12/16/12 9/21/80 9/7/86 10/12/80 10/24/65 12/14/09 10/23/77	POINTS TOUCHDOWNS RUSHING TOUCHDOWNS PASSING TOUCHDOWNS FIELD GOALS ATTEMPTED FIELD GOALS MADE TOTAL FIRST DOWNS RUSHING FIRST DOWNS PASSING FIRST DOWNS TOTAL NET YARDS RUSHING ATTEMPTS NET RUSHING YARDS NET YARDS PASSING QB SACKS ALLOWED GROSS YARDS PASSING PASS ATTEMPTS PASS COMPLETIONS INTERCEPTIONS THROWN TOTAL TAKEAWAYS FUMBLES BY FUMBLES LOST PUNTS	0 0 0 0 0 0 2 0 0 44 8 7 -39 0 13 4 2 0 0	(29x) last at NYJ (90x) last vs. Hou. last at Jax. last vs. Car. last vs. Arz. vs. NO (8x) last at StL (2x) last vs. NO vs. Atl. vs. StL (2x) last at Arz. vs. Atl. last at Jax. (2x) last vs. LA Rams vs. NO (3x) vs. NO last at Jax. last vs. Hou. last vs. Ind. last vs. Ind. (2x) last at NO	9/30/12 10/6/13 10/27/13 11/10/13 10/13/13 10/13/13 10/21/73 9/26/13 10/23/76 11/2/03 10/29/12 10/23/76 10/27/13 10/10/71 10/15/78 10/15/78 10/27/13 10/6/13 9/22/13 10/20/02
9 5 5 7 6 32 19 25 584 62 324 456 9 486 65 42 7 10 8 5 12 62.0	at Chi. at Chi. at Chi. (6x) last at Phi. vs. NO at Arz. at StL at GB at NYJ at Chi. vs. Chi. at LA Rams at Arz. (2x) last at GB at NE vs. NYJ at TB at Dal. vs. Arz. (2x) last vs. Det. at GB	12/12/65 12/12/65 12/12/65 9/18/05 10/25/87 10/2/05 9/17/00 10/11/59 9/21/80 12/12/65 9/24/50 11/9/58 11/25/07 11/1/98 11/25/07 12/16/12 9/21/80 9/7/86 10/12/80 10/24/65 12/14/09 10/23/77 10/21/62	POINTS TOUCHDOWNS RUSHING TOUCHDOWNS PASSING TOUCHDOWNS FIELD GOALS ATTEMPTED FIELD GOALS MADE TOTAL FIRST DOWNS RUSHING FIRST DOWNS PASSING FIRST DOWNS TOTAL NET YARDS RUSHING ATTEMPTS NET RUSHING YARDS NET YARDS PASSING QB SACKS ALLOWED GROSS YARDS PASSING PASS ATTEMPTS PASS COMPLETIONS INTERCEPTIONS THROWN TOTAL TAKEAWAYS FUMBLES BY FUMBLES LOST PUNTS PUNTING AVERAGE	0 0 0 0 0 0 2 0 0 44 8 7 -39 0 13 4 2 0 0 0	(29x) last at NYJ (90x) last vs. Hou. last at Jax. last vs. Car. last vs. Arz. last vs. Arz. vs. NO (8x) last at StL (2x) last vs. NO vs. Atl. vs. StL (2x) last at Arz. vs. Atl. last at Jax. (2x) last vs. LA Rams vs. NO (3x) vs. NO last at Jax. last vs. Hou. last vs. Ind. last vs. Ind. (2x) last at NO at Bal.	9/30/12 10/6/13 10/27/13 11/10/13 10/13/13 10/13/13 10/21/73 9/26/13 10/21/73 10/23/76 11/2/03 10/29/12 10/23/76 10/27/13 10/15/78 10/15/78 10/27/13 10/6/13 9/22/13 9/22/13 10/20/02 10/1/67
9 5 5 7 6 32 19 25 584 62 324 456 9 486 65 42 7 10 8 5 12 62.0 17	at Chi. at Chi. at Chi. (6x) last at Phi. vs. NO at Arz. at StL at GB at NYJ at Chi. vs. Chi. at LA Rams at Arz. (2x) last at GB at NE vs. NYJ at TB at Dal. vs. Min. vs. Arz. (2x) last vs. Det. at GB at Atl.	12/12/65 12/12/65 12/12/65 9/18/05 10/25/87 10/25/87 10/25/5 9/17/00 10/11/59 9/21/80 12/12/65 9/24/50 11/9/58 11/25/07 11/1/98 11/25/07 12/16/12 9/21/80 9/7/86 10/12/80 10/24/65 12/14/09 10/23/77 10/21/62 11/5/78	POINTS TOUCHDOWNS RUSHING TOUCHDOWNS PASSING TOUCHDOWNS FIELD GOALS ATTEMPTED FIELD GOALS MADE TOTAL FIRST DOWNS RUSHING FIRST DOWNS PASSING FIRST DOWNS TOTAL NET YARDS RUSHING ATTEMPTS NET RUSHING YARDS NET YARDS PASSING QB SACKS ALLOWED GROSS YARDS PASSING PASS ATTEMPTS PASS COMPLETIONS INTERCEPTIONS THROWN TOTAL TAKEAWAYS FUMBLES BY FUMBLES LOST PUNTS PUNTING AVERAGE PENALTIES	0 0 0 0 0 0 2 0 0 44 8 7 -39 0 13 4 2 0 0 0	(29x) last at NYJ (90x) last vs. Hou. last at Jax. last vs. Car. last vs. Arz. last vs. Arz. vs. NO (8x) last at StL (2x) last vs. NO vs. Atl. vs. StL (2x) last at Arz. vs. Atl. last at Jax. (2x) last vs. LA Rams vs. NO (3x) vs. NO last at Jax. last vs. Hou. last vs. Ind. (2x) last at NO at Bal. (5x) last at Bal.	9/30/12 10/6/13 10/27/13 11/10/13 10/13/13 10/13/13 10/21/73 9/26/13 10/21/73 10/23/76 11/2/03 10/29/12 10/23/76 10/27/13 10/15/78 10/15/78 10/27/13 10/6/13 9/22/13 9/22/13 10/20/02 10/1/67 10/26/69
9 5 5 7 6 32 19 25 584 62 324 456 9 486 65 42 7 10 8 5 12 62.0	at Chi. at Chi. at Chi. (6x) last at Phi. vs. NO at Arz. at StL at GB at NYJ at Chi. vs. Chi. at LA Rams at Arz. (2x) last at GB at NE vs. NYJ at TB at Dal. vs. Arz. (2x) last vs. Det. at GB	12/12/65 12/12/65 12/12/65 9/18/05 10/25/87 10/2/05 9/17/00 10/11/59 9/21/80 12/12/65 9/24/50 11/9/58 11/25/07 11/1/98 11/25/07 12/16/12 9/21/80 9/7/86 10/12/80 10/24/65 12/14/09 10/23/77 10/21/62	POINTS TOUCHDOWNS RUSHING TOUCHDOWNS PASSING TOUCHDOWNS FIELD GOALS ATTEMPTED FIELD GOALS MADE TOTAL FIRST DOWNS RUSHING FIRST DOWNS PASSING FIRST DOWNS TOTAL NET YARDS RUSHING ATTEMPTS NET RUSHING YARDS NET YARDS PASSING QB SACKS ALLOWED GROSS YARDS PASSING PASS ATTEMPTS PASS COMPLETIONS INTERCEPTIONS THROWN TOTAL TAKEAWAYS FUMBLES BY FUMBLES LOST PUNTS PUNTING AVERAGE	0 0 0 0 0 0 2 0 0 44 8 7 -39 0 13 4 2 0 0 0	(29x) last at NYJ (90x) last vs. Hou. last at Jax. last vs. Car. last vs. Arz. last vs. Arz. vs. NO (8x) last at StL (2x) last vs. NO vs. Atl. vs. StL (2x) last at Arz. vs. Atl. last at Jax. (2x) last vs. LA Rams vs. NO (3x) vs. NO last at Jax. last vs. Hou. last vs. Ind. last vs. Ind. (2x) last at NO at Bal.	9/30/12 10/6/13 10/27/13 11/10/13 10/13/13 10/13/13 10/21/73 9/26/13 10/21/73 10/23/76 11/2/03 10/29/12 10/23/76 10/27/13 10/15/78 10/15/78 10/27/13 10/6/13 9/22/13 9/22/13 10/20/02 10/1/67

San Francisco 49ers Farewell Candlestick

Front Office Feature Stories

Jed York - "The Hail Mary in Santa Clara" - ESPN.com - 10/3/13

Jed York - "Jed York the secret behind 49ers return to greatness" - CBSSports.com - 7/26/13

Coach Feature Stories

Jim Harbaugh – "Disciples of Ditka cultivate respect as coaches" – San Francisco Chronicle – 11/10/13

Jim Harbaugh – "Harbaugh in full military mode in London" – Sacramento Bee – 10/22/13

Jim Harbaugh – "NFL coach teaches faith, football to Peruvian kids" – Catholic News Agency – 6/27/13

Jim Tomsula – "49ers' Tomsula back to where it all began" – San Francisco Chronicle – 10/23/13

Jim Tomsula – "49ers assistant Tomsula has a world of experience" – Sacramento Bee – 5/12/13

Player Feature Stories

McLeod Bethel-Thompson – "49ers' backup QB has special link to London" – Sacramento Bee – 10/24/13

McLeod Bethel-Thompson – "49ers' vagabond comes home to a new playbook" – San Francisco Chronicle – 10/17/13

Anquan Boldin – "49ers' Boldin passionate about charity work" – San Jose Mercury News – 11/8/13

Anguan Boldin – "Immune to the Haters" – MMQB.com – 8/23/13

Anquan Boldin – "Boldin is all business when playing football" – San Francisco Chronicle – 7/30/13

Alex Boone - "The All-22 All-Stars: Alex Boone Stands Tall" - Grantland.com - 9/5/13

NaVorro Bowman - "Don't overlook NaVorro Bowman" - ESPN.com - 10/3/13

Tramaine Brock – "Tramaine Brock's improbable rise is a divine story" – San Francisco Chronicle – 10/20/13

Phil Dawson – "A kicker for all conditions: 49ers' Dawson has weathered it all" – San Francisco Chronicle – 8/7/13

Anthony Dixon – "Gore is older, wiser, still an elite back in 9th season" – San Francisco Chronicle – 10/22/13

Glenn Dorsey – "Has Dorsey shed the bust label?" – NationalFootballPost.com – 11/12/13

Frank Gore – "Dixon a father figure for brothers" – CSNBayArea.com – 8/23/13

Frank Gore – "49ers' Frank Gore hungrier than ever" – San Jose Mercury News – 7/30/13

Frank Gore – "Remarkably resilient Gore getting better with age in San Francisco" – Sl.com – 1/16/13

Mike lupati – "All-Pro lupati aims to get even better" – CSNBayArea.com – 8/13/13

Colin Kaepernick – "Hard work keeps Kaepernick ahead of the game" – San Francisco Chronicle – 9/12/13

Colin Kaepernick – "Breaking the Mold" – SportsOnEarth.com – 9/3/13

Colin Kaepernick – "49ers' Kaepernick is an uplifting presence" – Sacramento Bee – 7/28/13

Colin Kaepernick - "Colin Kaepernick 'Universally Respected" - 49ers.com - 7/25/13

Colin Kaepernick – "Colin Kaepernick Does Not Care What You Think About His Tattoos" – MMQB.com – 7/23/13

Marcus Lattimore – "RG3 inspires Marcus Lattimore's 'miracle" – Yahoo! Sports – 7/23/13

Corey Lemonier – "49ers' Lemonier proves to be fast learner" – San Francisco Chronicle – 10/12/13

Kevin McDermott - "McDermott Most Anonymous 49er - As He Likes It" - 49ers.com - 11/1/13

Ray McDonald – "McDonald Enjoys Mentorship Role" – 49ers.com – 5/23/13

Bruce Miller – "49ers fullback Bruce Miller takes over as Frank Gore's leading man" – San Jose Mercury News – 11/7/13

Lawrence Okoye – "49ers' Okoye absorbs American football" – Sacramento Bee – 10/24/13

Lawrence Okoye – "Football nerd' Okoye looks ahead to '14 training camp" – CSNBayArea.com – 10/23/13

Quinton Patton - "Patton's passion wins over coach" - San Francisco Chronicle - 8/15/13

Eric Reid – "Niners rookie safety Eric Reid isn't panicking after unceremonious 1-2 start" – FOXSports.com – 9/26/13

Eric Reid – "49ers' rookie Reid, grade-A student and dad, readies for first NFL start" – Sacramento Bee – 9/8/13

Eric Reid – "49ers rookie Eric Reid's mother also has football skills" – San Francisco Chronicle – 5/11/13

Aldon Smith – "49ers: Aldon Smith keeps growing" – San Jose Mercury News – 9/3/13 **Aldon Smith** – "Aldon Smith Builds on Experience" - 49ers.com – 5/22/13

Justin Smith – "49ers' Justin Smith is never one to coast" – San Francisco Chronicle – 9/25/13

Joe Staley – "The Joe Staley Experiment" – 49ers.com – 4/23/13

Michael Wilhoite - "Parents boost 49ers linebacker Michael Wilhoite" - San Francisco Chronicle -8/13/13

Eric Wright – "Eric Wright Returns to Football Roots" – 49ers.com – 11/5/13

Eric Wright – "49ers Eric Wright ready to start a new phase of his life" – SFGate.com – 11/5/13

CEO Jed York Feature Story

The Hail Mary in Santa Clara

By Seth Wickersham, ESPN.com

Sitting at his desk at the 49ers' Silicon Valley headquarters, the din of a nearby construction project almost 20 years in the making reverberating into his second-floor office, Jed York holds two cuff links and begins to cry. He catches himself, though, his eyes red and glassy. He always catches himself. York -- by title the 49ers CEO, by inheritance the owner, by his own characterization the steward -- isn't a crier. He's an almost crier, and he seems to almost cry when talking about two things, usually when they intersect: his family and his stadium.

His family is both iconic and controversial in the Bay Area, a mixed legacy that enriches and burdens him. York is 33, and though he was born into one of America's richest families, the DeBartolos, he has scars. He feels deeply the pain of public humiliation for which he bears no fault but aches to fix. He carries himself with a self-awareness that is rare for an owner. He gives away tickets to games at NinersFanContest. During league meetings, while many owners enlist a flack to carry their ballot to a box, York always delivers his personally. He gives his employees the best rooms at hotels, even if it means he stays in one with two twin beds. He is grateful for his job because he's seen how fast it can all slip away.

His stadium is under construction, a skeletal shell just 14 feet away from the 49ers' offices. It is already famous in the stadium world for what it will be: state of the art, green and wired, of Silicon Valley as much as it is in Silicon Valley. Levi's Stadium is its official name, but locals call it the House That Jed Built, a 68,500-seat miracle that will open next fall.

A miracle. It's strange to ascribe that term to a \$1.3 billion building. But it fits. This particular stadium is being constructed in a region surrounded by cash-strapped counties, in a state that hasn't built a pro football venue in almost 50 years. It will open a year ahead of schedule. It will not only host the 2015 Super Bowl but house a Super Bowl contender, only four years after the 49ers were as irrelevant as the hopes for a new stadium were dismal. But beyond all that, the sharp clap of steel on steel emanating into York's office represents a wrong that he has spent years trying to right. The toll of that battle bubbles up in seemingly innocuous moments, such as when he opens a little box, colored 49ers scarlet, and tells the story of two cuff links.

Gold and weathered and shaped like footballs, engraved with a silhouette of a miner and the words 49ers Football, the cuff links once belonged to a woman named Josephine Morabito, whose family founded the team. In 1977 she gave them to Eddie DeBartolo -- "Uncle Eddie" to York, "Mr. D" to his players, the oldest son of Edward Sr., the late billionaire inventor of the modern mall -- after he purchased the team. Not really a cuff link guy, DeBartolo wore them only once, on Jan. 10, 1982, the day Dwight Clark made The Catch to send the Niners to their first Super Bowl. That was the beginning of the rise before DeBartolo's fall.

York skips forward to this past January, when he sat with Uncle Eddie in an Atlanta hotel the night before the NFC championship against the Falcons. DeBartolo gave the cuff links to York with a note that read, "It's your time to get what's yours."

As York speaks, holding the cuff links in his palm like dice, the pain he has spent years internalizing surfaces. His eyes dampen, and his mind drifts off. His office is both loud and quiet. Then he catches himself and puts the old gold back into the scarlet box.

Inside a baton rouge bar, a man slid a piece of paper across the table into the hands of Eddie DeBartolo Jr. It was March 1997. For years, DeBartolo had been courting former Louisiana Gov. Edwin Edwards, a longtime friend of his father's, hoping that Edwards could help him secure a state gambling license to open a riverboat casino. But Edwards had demanded a price, and the price kept rising. He wanted Super Bowl tickets and part ownership in the casino, and then, at the bar, he reached into his pocket and passed DeBartolo a note with the final charge: "\$400,000."

"This has to be taken care of by next week," Edwards said, "or there is going to be a serious problem with your license."

DeBartolo was scared, a rarity for a power broker so vain and combustible and generous. But Eddie and his sister, Denise DeBartolo York, had just begun to manage their deceased father's vast fortune of real estate, racetracks and the ultimate prize, the 49ers. DeBartolo had also launched his own real estate company, and he badly needed a successful development. His first project -- replacing the "pigsty" that he called Candlestick Park with a new\$400 million stadium and an adjoining mall -- was off to a rocky start.

DeBartolo had spent years lobbying San Francisco politicians and unions and environmentalists to secure a ballot measure to allow public funds for a new stadium to be built next to the old one. The vote was three months away, and polls showed him losing. DeBartolo was campaigning around town at all hours, visiting bars and union halls. His desperation seemed to cloud his judgment. He'd already given Edwards Super Bowl tickets and caved on the ownership stake, and though his advisers had warned him to stop dealing with a crooked former politician, he panicked at the bar.

"I'll take care of it," DeBartolo said. One week later, he handed Edwards a briefcase full of crisp \$100 bills, totaling \$400,000. That decision has haunted the DeBartolo family and the 49ers franchise ever since.

Three months later, in June 1997, Jed York, then a high school sophomore, woke up in his parents' Youngstown, Ohio, home to the news that his Uncle Eddie had won -- barely -- the measure for a new stadium. The oldest of Denise and John York's four kids, Jed didn't know much about stadiums, but he'd always been a favorite of both his grandfather and uncle. He had inherited some of their most defining traits: the elder Eddie's guts, the younger Eddie's temper. Uncle Eddie was his godfather, and they sort of look alike. Black hair, heavy eyebrows over warm eyes.

Jed always felt comfortable hanging with the big boys. At age 7, he would fly on his grandfather's private plane to 49ers games, playing gin with the adults on board, the hands sometimes eclipsing \$1,000. Even from a young age, Jed always wondered, What can I do to carry on the family legacy?

By the end of 1997, that question took on new significance when DeBartolo's payoff came to light. Turns out the feds had been wiretapping Edwards for months. The former governor was convicted on 17 counts of racketeering, and DeBartolo was charged with fraud. He pleaded guilty to failing to report a bribe, paid a \$1 million fine, ceded control of the 49ers to Denise and accepted a one-year suspension from the NFL. Any chance of a new stadium went down with him. "Louisiana killed it and hung it on a vine," says Carmen Policy, the former 49ers president.

But Louisiana did more than kill a stadium. It crushed the DeBartolo family and damaged the relationship between Eddie and Denise, igniting years of tension. It also changed Jed York's future in ways that as a teenager he couldn't have foreseen. In 2000 DeBartolo surprised everyone by declining to return to the 49ers following his suspension. There was just too much baggage. He and Denise divided the family assets: Eddie took the real estate holdings and relocated to Tampa; the Yorks got the 49ers.

The team was a train wreck, on and off the field. An iconic franchise had fallen from perennial Super Bowl contender to single-digit win totals, plagued by constant salary cap woes. The Yorks decided to start running the business prudently, an affront to Mr. D's tradition of lavishness. During home games at the eroding Candlestick Park, fans chanted "Fire the owner!" DeBartolo and John York traded barbs in the media. At one point, a few 49ers staffers removed some pictures of the former owner from the facility, whitewashing the past as dysfunction defined the present.

The only thing the two sides of the family agreed on was that the team desperately needed a new stadium. John York spent years trying to revive his brother-in-law's plan, but the area near Candlestick had neither the space nor the infrastructure for a new stadium and mall, and the city didn't have the money for fixes. In 2006 John York announced that the team was turning its attention to an empty lot in Santa Clara, 38 miles south of San Francisco. "We started over," he says.

The idea that the 49ers could leave the city infuriated fans. It also painted the owners into a corner: They had to make it work in Santa Clara, and they had to do so with little public support and no promises of public money; the construction costs would have to be privately financed as the U.S. economy was heading into the Great Recession. Still, John York cobbled together enough signatures and local support to get a ballot measure permitting the team to build a Santa Clara stadium, to be completed by 2015. The vote was scheduled for June 2010, and John York knew, as he says now, that to have a prayer of winning, the team needed "a fresh face."

So he handed the franchise over to his 29-year-old son.

"There's no template for this," Jed York says on an August morning, walking within the shell of the stadium.

Around him, 1,200 workers are busting their asses. York is wearing a hard hat and a yellow construction jacket over a black suit and scarlet tie. He talks about every nut and bolt of the stadium like a marketer would: energetic, polished, always on. He seems too young to be building a stadium, but he's been deeply involved in the franchise for almost 10 years. It's his team now. He's in control.

He reminded everyone of that recently when he stepped out in front of the situation regarding Aldon Smith, the star linebacker arrested for his second DUI in two years. Moments after a late-September loss to the Colts, Smith made a brief statement, apologizing and pledging to enter rehab. York then stood at Smith's locker to answer questions for him, taking the bullets so that Smith -- and coach Jim Harbaugh and GM Trent Baalke -- didn't have to. "I will take any shots that anybody wants to write about the organization," York told the media. "You can direct them to me, and I will support Aldon as long as he's willing to work at this and fight to get better." Players appreciate the little things York does, like attending the opening of Vernon Davis' art gallery and publicly backing Kyle Williams after his disastrous fumbles in the 2011 NFC title game.

York now realizes that he's spent his entire life preparing for this job. He graduated from Notre Dame -- just like his grandfather and uncle -- in 2003 and worked for two years in New York as a financial analyst. Then, in 2005, he shifted to the Niners and spent the next four years embedded in every facet of the organization. His parents gave him one responsibility: to learn, for York had known since his freshman year in college that one day he would take over.

And that's precisely what many San Francisco fans were afraid of. When York did assume control in 2009, he was viewed not as a savior but as the latest in a series of trust-fund debacles. Jed somehow needed to cast himself as a break from the past, even as he relied on his family for guidance. "His role was to perform well," John York says. "We stayed in the background."

Really, Jed's role was to sell the new stadium. Facing stiff winds, he consulted one of the few people who could relate: Uncle Eddie. "Treat it like a campaign," he told his nephew. York took the advice and dusted off his uncle's playbook. He spoke with voters at restaurants, bars and coffee shops, just as DeBartolo had in the 1990s. In one bar in the Castro, a patron asked DeBartolo, "How do you feel about gays?"

"Eh, you know," DeBartolo said. "I feel fine about them."

"Would you give me a kiss?"

"Well, it depends where you want to be kissed. But I'll do anything for a vote!"

York went even further than his uncle had, going door to door in Santa Clara. Four nights a week for a year, he entered strangers' houses, sometimes bearing coffee and cookies, where voters waited, armed with questions. Most residents were concerned about one particular topic: traffic. But others asked about York's first major decision, hiring Mike Singletary as head coach, a move that looked worse after each 49ers loss. Still others would just try to get under his skin by saying: "Your parents don't know how to run

a football team. You shouldn't run one either." One night, a voter got straight to the point, asking, "Are you really serious about building a stadium in Santa Clara?"

York replied: "I'm in your living room on a Friday night at 11 o'clock. I'm serious."

Some of his co-workers knew why he was so determined. York would say only vague things like, "My family didn't have a fun time from 1998 to 2000." But to those around him, the pain came through in brief flashes, his eyes glassing up when conversation turned to his parents or his uncle before he'd catch himself. They knew that he was really waging two campaigns -- one for the stadium, another for forgiveness -- and that in his mind they were intertwined.

York also has a personal goal: to get Uncle Eddie, who's won more Super Bowls than any other owner, inducted into the Pro Football Hall of Fame. The first step was to reintroduce him to fans. In 2009, at his first home game after taking over, York honored DeBartolo at halftime. It was the first time the 49ers had celebrated their former owner in more than a decade. Jerry Rice introduced him, and DeBartolo fought back tears as the crowd erupted, filled by a rush that had once sustained him. Then he returned to Tampa, back in the shadows, an exiled ghost, to advise from afar.

Meanwhile, York continued working coaches' hours, sleeping at the office. And his block-by-block canvassing gradually shifted public opinion. On June 8, 2010, ballot Measure J passed with 58.2 percent of the vote. York had the land. Now all he needed was a better football team.

And \$1.3 billion.

It was always an exercise in faith, this stadium. Though the reality that it's being built has long settled in, when York stands at the highest deck -- the Green Roof, as they call it -- he still seems in awe of the simple fact that it exists. Dude, we built a stadium! He peers over the ledge to a mass of dirt that next year will be the field. "It's going to be the coolest area in sports," he says.

And not only because of the amenities. The team is pretty good too. Strange to think that only a few years ago the 49ers were, as York says, "the worst team in football." The losing under Singletary galled him. In Uncle Eddie's style, York would explode after losses, punching holes in walls. After the 49ers dropped the 2010 opener against the Seahawks, York stalked into the San Francisco locker room and pounded a chair against a wall until it broke. "I knew at that point that we didn't have the right coach," he says. "And I was very upset."

He consulted his uncle, who'd burned through three coaches before hiring Bill Walsh. "If it isn't working, make the decision," DeBartolo told him. York fired Singletary in December that year and began an overhaul of the team's structure. York had a long conversation with Bill Belichick, who along with Patriots owners Robert and Jonathan Kraft had become an informal mentor. Belichick told York that before hiring a coach, he should answer a simple question: "What kind of football do you want to watch?"

York wanted a quarterback-driven team and a quarterback whisperer as coach, owing not only to necessity in today's NFL but to 49ers history. But mostly, he wanted a smart franchise. So York promoted the team's salary cap manager and analytics specialist, Paraag Marathe, to COO. He handed the GM job to Baalke, an unknown 49ers personnel director whose judgment he implicitly trusted. York told Baalke that he didn't want to be one of those owners who pick players but that he needed to play a central role in finding the right coach.

Together, York and Baalke targeted Harbaugh, the Stanford coach who'd emerged as a favorite for jobs with the Dolphins, Broncos and the University of Michigan. The 49ers interviewed him first, for five hours. DeBartolo called Harbaugh on behalf of his nephew, just to remind him of what happened the last time the 49ers hired a coach from Stanford.

At the interview, York made a curious decision: Rather than refusing to let Harbaugh leave unsigned, he intentionally allowed him to leave unsigned. York knew that Harbaugh's wife, Sarah, had just given birth.

"Give him some space," York insisted. That night, amid rumors that the Dolphins were sending a private plane for Harbaugh, York told his staff, "If it's meant to be, it's meant to be." The next morning, as York says now, "Jim chose us as much as we chose him."

One year later, Baalke would win executive of the year and Harbaugh would claim coach of the year as the 49ers reached the 2011 NFC title game. And they did it with Alex Smith, whom the team did not consider to be a franchise quarterback. The Niners brass had been grooming an unknown passer they thought could take the team even further. In the 2011 draft, Baalke and Harbaugh had traded up to pick No. 36 for Nevada's Colin Kaepernick -- a decision that was based in part on a proprietary study about college passers compiled by 49ers assistant coach Geep Chryst and Marathe. Many observers thought the mobile quarterback would go late in the second or early in the third. But he turned out to be more than a coup: He validated a belief system that dates all the way back to Walsh and Uncle Eddie.

The 49ers believe that draft picks are essentially coin flips, no matter the talent level of the players or the evaluators. So they simply play the odds by accumulating picks: The 49ers had an NFL-high 13 before this year's draft and will have 11 in 2014. The numbers allow Baalke to take risks, just as the 49ers did in the 1980s when they traded second- and fourth-round picks for Steve Young even though they already had a Hall of Fame quarterback in Joe Montana. So Baalke bundled the 45th, 108th and 141st selections to move up and snag Kaepernick, who as he says now "was the guy we wanted."

The 49ers were building something special, even if nobody except insiders could see it. York had sold the stadium to Santa Clara on faith. He had met with sponsors and season-ticket holders and completed the hundreds of tedious but crucial tasks for a new stadium by asking people to believe in him. Now York had to persuade one more crucial group of people to take a leap of faith with him: the bankers.

York knew the money men would play hardball. He was sitting in a New York skyscraper in the summer of 2011, having finished a pitch to a major bank. Seated next to him was his new team president, Gideon Yu, then 40, the former CFO of Facebook and YouTube whom York had hired with a clear mission: Persuade banks to loan \$1.3 billion to the franchise and an agency that would manage the stadium.

It was ballsy that York and Yu were even pitching banks in 2011. After joining the team, Yu -- tall and skinny, a fast talker and an even faster thinker -- had produced a stadium state-of-the-union report, detailing the reasons the project could meet York's 2015 deadline. Even with \$200 million from the NFL in startup money, York had to raise nearly \$1 billion over the next two years, more than twice what most owners borrow for new stadiums. But after he discussed with Yu the combination of low interest rates on loans, good projections on ticket sales and how Silicon Valley's young millionaires would buy expensive suites, he asked his team president, "Why can't we just do it now?"

By that, York meant accelerating the stadium opening to 2014. Yu felt it was a huge risk. To meet construction deadlines, they'd have to raise \$850 million in about a month. Yu reminded York that banks usually entertain such requests only once, and they would need to see how the loan would be repaid. But the 49ers were still working on sponsorships and had yet to sell any seat licenses. And if they couldn't sell hundreds of millions of dollars' worth of those licenses, the family might have to sell the team -- or, per league rules, the NFL could seize it and sell it -- to repay the loan. "That would be the consequence of a bad decision," Yu says now.

The public humiliation from losing the family's prized possession would be worse than Louisiana. But as York puts it, "If you believe in something, you're willing to take the risk." He and Yu set up 50 meetings in Manhattan with executives of the world's biggest banks and spent weeks working 18-hour days to prepare.

They were nervous, and they knew that the banks would try to exploit their desperation. In one of the first meetings, they got an offer to finance the entire \$850 million -- with a catch: The bank wanted to include naming rights, which were valued at more than \$200 million. York immediately said no. Yu sat next to him, astonished. York's entire life was riding on this deal, but after years of asking people to show faith in him, he showed confidence in himself and moved on to the next bank. The decision confirmed to Yu what

he had suspected when he left Mark Zuckerberg to join the 49ers: that his current boss was as wired to "take on the world" as his former one was.

Then it happened: A bank said yes to partially funding the stadium -- without getting naming rights. And then others began to follow. Emerging from one meeting in a 49th-floor conference room, York ran toward Yu and hugged him so hard that they fell over in the hallway.

A few weeks later, York took the call bearing the loan that put them over the top. This time, he actually did cry. "You just say, 'Wow,'" York says. "Nobody thought we could do this. We were literally the only people in the world who thought this could happen, and it did."

Several months later, in April 2012, York stood in front of a crane and a large crowd. He wore a three-piece suit, like his grandfather would have. When it was his turn at the podium, the crowd cheered louder than for anyone else. Leaning into the mic, he looked to his parents, seated in front. "I don't think anyone knows what you've been through to get this stadium built," he said. His eyes soon welled up, and he looked down, burying whatever was about to surface. Minutes later, York dug a gold shovel into dirt. Confetti fell. Everybody hugged

One person was missing.

"He's the only one in the family who could do it," Eddie DeBartolo says. He's talking about Jed and the stadium, but he could be talking about the redemption of the team and family. DeBartolo is sitting in a TV room in his Tampa mansion; behind him is a showcase with his five Lombardi trophies glinting under spotlights. He's a young-looking 66, with about eight gray hairs. He's proud and remorseful. He says Louisiana was a "blessing in disguise," because it forced him to look clearly at himself and his life. He rebuilt the family's real estate business, and his net worth is now \$2.6 billion.

But as Policy, his friend of five decades, says, "I think he's bored stiff."

DeBartolo says he's had chances to buy another NFL team. Roger Goodell wrote him a letter making it clear that he is permitted to do so. But the travel, the stress, the losing, the caring for players as if they were his kids, the learning curve required to operate a modern team, the residual stains from Louisiana -- DeBartolo doesn't have the energy anymore. "It takes too much out of you," he says. "It's tough enough just, you know, existing."

He stays connected through Jed. He has told his nephew that his battles with Walsh weren't healthy and reminds York not to fire a once-in-a-generation coach just because they get on each other's nerves. And when York spent big on his coaches during last season's Super Bowl -- extra rooms, day care, even their own personal concierge -- it was very Eddie of him. "I see a lot of myself in Jed," DeBartolo says

But Mr. D's identity is as an owner. And he can neither redeem himself through his nephew nor buy what he wants most: enshrinement into the Hall of Fame. Thanks largely to York's efforts, DeBartolo was a finalist last year. But the Louisiana shadow follows him, and his plan to outrun it has been to stay out of the spotlight. He rarely attends games, but he had so much fun at the NFC championship last season that he tore his meniscus. He just hopes that silence and time bring forgiveness.

His home is filled with trophies and pictures from his 49ers years. But there are no mementos from his 1997 stadium push. The pain of losing the stadium blends with the humiliation of losing his reputation, one casualty of many. He knows that if not for Louisiana he would have gotten that stadium, which might have cemented his legacy as the greatest owner in the history of sports.

Instead, in a storage room five minutes from his house, a crate contains a cardboard model of his old plans, white and gray. But the model, like the dream, is broken, incomplete. Earlier this summer, DeBartolo told one of his assistants to throw it away. "What am I going to do with it," DeBartolo says now, "build a stadium?"

For some reason, she never did discard the model.

Jed York's hurt is private, but it's also there for the world to see, if you look closely. He is proud of the new stadium. He carries himself a little bigger, as if the din of construction fills him like church bells. Back in his office, he describes the 49ers museum that will highlight the main entrance. York reverts into marketing mode, talking about all the bells and whistles, like framed Montana jerseys and interactive exhibits for kids. Then he mentions the statue that will be erected out front, a familiar face welcoming all. Suddenly, the pain and pride bubble up again, if only for a second, before he stuffs it back down.

The statue will be of Uncle Eddie.

CEO Jed York Feature Story

Jed York the secret behind 49ers return to greatness

By Jason La Canfora, CBSSports.com

Imagine you are Jed York at 28 years old -- with a youthful face belying even those years -- and have been entrusted with one of the more storied franchises in the NFL, though one that has fallen on decidedly hard times.

The 49ers had suffered through a family tussle for control of the team, with a roster in disarray, cycling through coaches and saddled with one of the most out-of-date stadiums in the NFL.

You have inherited all of this under the massive shadow cast by your uncle, the beloved Eddie DeBartolo, once the boy genius of the league who began creating the 49ers empire as a 30-year old himself in 1977. And you take over at a time when your father, John York, was being questioned loudly for his stewardship of the club. The old guard of the NFL is skeptical you will be able to navigate much of this -- by appearances at least, you are overmatched. The future of the franchise seems bleak, the inter-familial dynamics are awkward and complicated at best and should you attain even a modicum of success advancing the cause of the San Francisco 49ers, well, that alone would be an accomplishment.

Now let's fast forward five short years, to the present. You suffered through some uncomfortable missteps -- the turbulent Mike Singletary era, for instance -- but followed your gut and stuck to your plan. You went on to assemble what some would call the strongest front office in the NFL, hiring a first-time general manager in Trent Baalke and nabbing a big-fish head coach Jim Harbaugh, who was widely sought after in the pro and college ranks. With that tandem you came one play from winning a Super Bowl last February in New Orleans, and, during Super Bowl week, managed to further reconnect the York and DeBartolo families, while also mending fissures with some 49ers greats from their dynasty days.

Your office now sits next a glistening state-of-the-art stadium that is set to open in 2014, overcoming steep odds to do so considering the state of the Bay Area economy and the extreme environmental hurdles California presents. Oh, and that facility (Levi's Stadium -- you also are primarily responsible for securing those lucrative naming rights as the point-person on that project from Day One) will host one of the NFL's all-time crown jewels, Super Bowl 50.

You are a father now with a young family, and you are hardly satisfied, still eager for that first ring of your own, and deflecting all attention and accolades to those who work under you. But make no mistake, the rebirth of the 49ers is a decidedly Jed York creation, and given the dynamic manner in which he has led this ascent, there is every reason to believe that York's ultimate vision for a franchise that once again wins multiple Super Bowls will one day come true.

"It's really all Jed," said Paraag Marathe, the 49ers COO and someone who works very closely with York. "He deserves a ton of credit. Everything we've achieved, this is all his vision. He's just got the 'It' factor. He just sort of always has a great pulse on what's coming next, and the other thing is he doesn't get flustered. He's always calm despite how bad things might get.

"His compass is always pointing North. It's always pointed in the right direction, man. I'm not sure where he gets it from, but he's so wise beyond his years. You really feel like sometimes you are working with someone who has the maturity and knowledge of a 50-year old."

York has clearly come into his own.

This vision of his -- a term you hear used by those throughout this organization -- has included shunning groupthink, being cunningly aggressive, taking some chances, and addressing issues head-on. Where in the past it might be unusual for players much his elder to be working for him, it's no longer even worth noting. When York, who chooses his times to address the full team quite judiciously, commanded the attention of the players on the flight back to San Francisco following their heartbreaking loss to Baltimore

in the Super Bowl, telling them how proud he was of them, how inspired he was by them and how certain he was that they would back in the title game again in a year, he did so emboldened by the fact that all 53 men believed in the young owner.

"That was one of the moments," said long snapper Brian Jennings, the longest-tenured 49er entering his 15th year with the club, "where for him as the leader of the organization he was taking those steps. It doesn't have to be publicly and it doesn't have to be regularly, but you could just see he was understanding the weight that his voice does carry. When ownership speaks it does carry weight for him to make certain comments at certain times. And for sure this organization is moving in the correct direction. Jed has this set up to thrive for years to come."

Jennings can remember York as a teenager, literally, having been here since 2000. "They were kids when I got here," Jennings said, who saw first-hand the crumbling of San Francisco's dynasty and lived through the worst of times. He speaks of York's accomplishments with part astonishment, the rare long-snapper who shares something of a personal relationship with an NFL owner. "We converse on a personal level that I really appreciate."

Jennings saw the transition from the end of the DeBartolo era -- where spending lavishly and bestowing every creature-comfort imaginable upon the players was the norm -- to the more stoic, much more fiscally-restraining period when John York took over. Things were far less whimsical, a quiet pragmatism replacing magnetism in the owner's box. And the 49ers became also-rans.

From 2003-2010, a span of eight seasons, a franchise that won five Super Bowls from 1981-1994 failed to finish above .500, with a combined record of 46-82.

"In hindsight, you can see we really weren't built to have success in some of those years," Jennings said. "And there's a lot that goes into that. It's not all simple solutions."

Animosity brewed between some of DeBartolo's Golden Boys and the new breed of ownership. There were complaints about not nearly enough money being spent, an inability to connect with the Yorks, who seemed disengaged to some. The old guard felt alienated; new stars and free agents no longer strove to be a 49er. This is the cauldron that Jed York stepped into when he assumed the team's presidency in 2008.

"You have no idea how bad it was," one former high-ranking official said. "Jed saved the day, because if things stayed the way they were, I think they would have crashed and burned. Jed was a Godsend. He listens to new ideas, he's open-minded, he's current. He was able to get the team to spend more money. He's not a vindictive guy."

With their lack of success for that period of time, the York's were ripe for criticism. However, as others are quick to point out, give John York (married to Eddie DeBartolo's sister, Denise) credit for having the gumption and great sense to give his son such power at such a young age and at such a critical time in the team's history. And, lest we forget, it's not as if Jed isn't close to his parents. They have been sounding boards and provided a foundation upon which he has helped steer the team to greater prosperity on the field and off. Some of these spoils must be shared as well.

"It should be pointed out that Dr. York did some good things, too," said Baalke, entering his ninth year with the team. "Jed just brought a passion and a vision; he brought an understanding to the organization that has energized it."

The turnaround began with the assembling of this front office.

Following Mike Singletary's meltdown as head coach in 2010 (with Jim Tomsula finishing the season in that role on an interim basis), York out-maneuvered the Dolphins and several top college programs to secure Harbaugh, already in the Bay Area at Stanford. After interviewing a bevy of more experienced previous general managers, Baalke was promoted to hat position and Marathe, already with a big role in

business, ticketing and stadium affairs, was by then serving as the team's chief contract negotiator as well.

It wasn't particularly conventional, but was fitting a bold streak that Marathe describes as a "carefully aggressive strategy."

"Think about it," Marathe says, "bringing in coach Harbaugh, having the resolve to hire Trent as the GM when Trent at that time in league circles was a relative unknown, but knowing Trent had the chops to be a really good GM. Shoot man, giving me a chance and putting me in charge of contracts without a ton of experience seven or eight years ago, even down to securing the naming rights [to Levi's Stadium]."

Baalke said: "Any time you're dealing with the acquisition of talent -- and I don't care at what level -- there is risk involved, there is unknown involved, and what is your risk-tolerance? Obviously, Jed's is very high."

The 49ers' tremendous success in the draft (punctuated by landing quarterback Colin Kaepernick in the second round in 2011), their willingness to be proactive in getting key players signed to long-term extensions, and their ascent to the NFC Championship Game in 2011 and the Super Bowl in 2012 are well documented, with a roster comprised to maintain competitiveness into the future.

Jed York, who was not with the team today while tending to business in New York, also became the more gregarious, lively, outgoing conduit of ownership, opening a dialogue with fans on Twitter and elsewhere with personal touches like using a black-and-white picture of him as a child next to Bill Walsh and DeBartolo as his avatar for a spell. He was working behind the scenes to repair the 49ers brand with their legion of great former players and to restore relations between the Yorks and DeBartolos, with fissures dating back to when Eddie DeBartolo's legal problems eventually led to him ceding control of the team to Denise in 2000.

When the 49ers established their Hall of Fame two years ago, Jed made Eddie D the first person inducted and reunited the families at a big gala in downtown San Francisco. Jed York has been eagerly involved in a media campaign to get DeBartolo into the Pro Football Hall of Fame, making the rounds at radio row during Super Bowls (unless, of course, his team happened to be playing in it). During long road trips, with multiple games on the East coast, the 49ers have spent the week between games training in Youngstown, Ohio, where the DeBartolo family was based.

DeBartolo was the 49ers' honorary captain at the last two NFC Championship Games, and photographers captured the sheer emotion in the post-game celebration this year as DeBartolo handed the trophy to the Yorks, Jed's uncle, mother and father in harmony as the 49ers headed back to the Super Bowl for the first time since 1994. Jennings, who actually played on DeBartolo's last team as owner, with Steve Mariucci as head coach and Walsh still running the draft, was particularly touched.

"For the Jed/Eddie relationship, and whatever that is, I think it strengthens us as an organization on a national scale, on a large scale," Jennings said. "That's something I for one am so happy to see ... I think it makes us stronger when Eddie is involved -- to whatever appropriate extent Jed sees fit -- and the legendary players, to whatever extent they can be involved, it definitely makes us stronger.

"I agree, it did seem to be an awkward situation for a period of time, and it seems to be that Jed had said, Wait, at the very least we want to make peace in a way that strengthens us.' And I think he's pulled that off miraculously."

Mariucci, the last coach prior to Harbaugh to take the 49ers to the playoffs and still a fixture in this community, put it this way: "Jed is doing a remarkable job of bringing the organization back to where it should be."

As one former 49er player pointed out, things aren't entirely back in order, noting that DeBartolo's connection with Jed has brought some former stars back into the fold, but "there is still some fence-

mending that needs to be done," he said. "Jerry [Rice] still doesn't come around. There is still some distance with some of the older guys."

But there were plenty of former old 49ers in New Orleans last year as they prepared for the Super Bowl, and few would be surprised to see even more in New York next February with San Francisco a legit favorite to land another world championship. And if that day comes, this sixth Lombardi will belong to Jed York more than anyone else, though the man himself would never contemplate it on that level.

Head Coach Jim Harbaugh Feature Story

Disciples of Ditka cultivate respect as coaches

By Eric Branch, San Francisco Chronicle

As an NFL coach, Mike Ditka was known more as a motivator than innovator.

His no-nonsense, straightforward style echoed his Hall-of-Fame career as a rugged tight end, which earned him the nickname "Iron Mike."

Now, 14 years after he coached his final game, Ditka's legendary passion could help explain why 16 percent of the NFL's head coaches are his former Bears players: San Francisco's Jim Harbaugh, Carolina's Ron Rivera, Minnesota's Leslie Frazier, St. Louis' Jeff Fisher and New Orleans' Sean Payton, who played for Chicago during the 1987 NFL strike.

In advance of the 49ers' meeting against the Panthers on Sunday, a game that will pit two ex-Bears teammates, Harbaugh was asked to account for Ditka's extensive coaching tree. He began by mentioning Ditka's own fiery coach with the Bears, who doubles as one of the NFL's founding fathers.

"If I had to pinpoint one thing, I would say the legendary George Halas," Harbaugh said to the North Carolina media. "We all came to know the legendary George Halas through the qualities of Mike Ditka."

In other words, those ex-Bears have coaching bloodlines that date to the creation of the NFL. Halas, a charter member of the NFL Hall of Fame in 1963, had a 40-year coaching career that began with the 1920 Decatur Staleys, who became the Bears, who are one of the two original NFL franchises still in existence.

Given that history, perhaps it's not surprising that Harbaugh and Rivera, a former linebacker, lead bruising teams that would make the early-1940s-era Bears, the original "Monsters of the Midway," proud.

Entering Sunday's meeting, the 49ers (6-2) and Panthers (5-3) have positioned themselves for the playoffs thanks to some tried-and-true ingredients: a punishing run game and suffocating defense.

In an increasingly pass-happy league, both teams' reliance on the run is almost archaic: San Francisco, which leads the NFL in rushing, and Carolina, which ranks eighth, are two of three teams in the league with more rushing attempts than passes.

Meanwhile, their defenses both rank among the NFL's top four in points allowed led by the type of runstuffing linebackers, such as Dick Butkus and Mike Singletary, who have dotted the Bears' history. The 49ers boast All-Pros in Patrick Willis and NaVorro Bowman, while the Panthers are headlined by Luke Kuechly, the 2012 Defensive Rookie of the Year.

Former Bears wide receiver Tom Waddle, who played with Harbaugh and Rivera, says it's no accident two Ditka disciples lead sock-you-in-the-mouth teams. But Waddle stressed his former teammates are also savvy and forward thinking. Halas and Ditka, after all, didn't have new-age quarterbacks such as the 49ers' Colin Kaepernick or Carolina's Cam Newton running the read option.

"They certainly both have those old-school kind of teams," said Waddle, who co-hosts a sports radio show in Chicago. "And they're both talented and smart enough to adapt the talent on their rosters to the style they would play.

"If they found themselves with a group of players to where the passing game would be more effective, they could transition to that. But as their rosters are currently constituted, it lends itself to playing an older brand of football. And you're definitely seeing that."

Waddle also sees teams that play with a passion tied to their relationship with their head coaches.

In his two-plus seasons with the 49ers, Harbaugh has never criticized a player to the media, and his coaching style, while demanding, is heavy on positive reinforcement. As for Rivera, in his third season in Carolina, Panthers defensive end Kevin Hardy said his coach's honesty and candor have won over the locker room.

"People and players respect that," Hardy said to the North Carolina media. "That's how you get people to play for you."

To Waddle, that sounds familiar. Despite his hot temper, Ditka, he says, earned his players' respect with transparency and loyalty.

"I think what you have in Jim and Ron are two guys who have the respect and admiration of their rosters," Waddle said. "I always felt the essence of Mike Ditka was his belief in the two most important commodities between a coach and players, loyalty and honesty.

"In a sport that's so vicious, so physical, as long as you have loyalty and honesty, there's a mutual respect. Even though tough decisions have to be made, I think the tone is set by the head coach. And I think both use some of what they learned in playing for Mike Ditka in their own style."

Head Coach Jim Harbaugh Feature Story

Harbaugh in full military mode in London

By Matt Barrows, Sacramento Bee

When Mike Singletary vowed that his struggling 49ers would have their "finest hour" in London three years ago, he didn't realize he was quoting the greatest Briton in the past 100 years, and on British soil no less.

Singletary's successor won't make the same oversight.

Hanging above the desk of 49ers coach Jim Harbaugh in Santa Clara is a framed black-and-white photograph of Winston Churchill flashing his signature "V" for victory sign at the end of World War II.

Harbaugh sips coffee from a mug featuring Churchill's likeness. Harbaugh's bookshelf is full of Churchill biographies, including William Manchester's three-part "The Last Lion" series. And when Harbaugh wants to inspire a team or punctuate a moment, he borrows from the former British prime minister and famous orator.

In fact, Harbaugh quoted Churchill in the team huddle after practice Friday, hours before the 49ers set off on a two-week trip that includes this Sunday's game against the Jacksonville Jaguars in London: "History will be kind to us because we intend to write it," he told his players.

Did any of them pick up on the reference?

"There were nods," Harbaugh said with a laugh. "(Linebacker Nate) Stupar nodded."

The 49ers will practice this week at a country club in Watford, north of London. The players, and especially the coaches, won't have much time to tour the city.

But Harbaugh said one of his goals is to see the underground cabinet war rooms on Downing Street, where Churchill and his staff ran Britain's World War II efforts during the Blitz. After all, he'd like to pay homage to his favorite historical figure.

"The perseverance. The titanium in the spine. The iron will. The character," he said. "If our leaders in D.C. had half that character, it would be a different world right now."

Harbaugh's knowledge – and his quotations – extend beyond Churchill. He is a military history buff with books on the Civil War and 20th-century conflicts atop the stack on his bedside table.

Family members say his love of history began in Mrs. Hiller's fifth-grade class at St. Francis of Assisi in Ann Arbor, Mich.

"You know how there's always one teacher who sparks your interest, really opens your eyes?" his father, Jack, said. "For Jim, that was Mrs. Hiller."

Harbaugh's interest grew deeper when he realized his two coaching idols – Michigan's Bo Schembechler and especially Ohio State's Woody Hayes – were history nuts.

Hayes was fascinated by Gen. George S. Patton and was friends with President Richard Nixon. He taught military history at Ohio State.

"He had a deep, abiding respect and appreciation for the military," Harbaugh said. "And therefore I, through Woody Hayes, have come to have the same deep, abiding respect and appreciation for the military and its correlation with the game of football."

That correlation can be a delicate one. A number of players and coaches have been chided in recent years for referring to themselves as soldiers and linking themselves to the military.

For Harbaugh, however, it's not mere lip service. He has brought in four-star generals and servicemen to speak to the team, and before the 49ers played the Redskins last season, they visited Arlington National Cemetery.

Col. Jim Minnick, a friend since the eighth grade, has spoken to Harbaugh's teams on several occasions. Minnick, in fact, was on hand as the 49ers went through their final walkthrough in a hotel ballroom before they faced the Chiefs in the preseason. Afterward, Minnick told Harbaugh he liked the "ROCK" the 49ers performed.

"Rock? What rock?" Harbaugh asked Minnick.

"Rehearsal of Combat Knowledge," Minnick replied.

Harbaugh and the 49ers have since referred to the team's final preparation as a ROCK instead of a walkthrough.

"There's a lot of parallels there, in my opinion," Harbaugh said. "And the military, the American military, they've been doing it for 400 and something years. They've been doing it a lot longer than we've been doing football. So we definitely can learn a lot from them."

Head Coach Jim Harbaugh Feature Story

NFL coach teaches faith, football to Peruvian kids

By Staff, Catholic News Agency

Jim Harbaugh, coach of the San Francisco 49ers, recently completed a one-week mission trip to Piura, Peru, where he taught poor children about their Catholic faith and American football.

This is the fifth consecutive year that Harbaugh – whose team made it to the 2013 Super Bowl before losing to the Baltimore Ravens, coached by Harbaugh's older brother – has volunteered at the Peruvian parish of Santísimo Sacramento, which means Most Holy Sacrament.

The parish's pastor is Fr. Joseph William Uhen, an Oklahoma native serving in the Archdiocese of Piura. Harbaugh has been volunteering with Fr. Uhen since his time coaching at Stanford University.

This year, Harbaugh lead a group of Californian missionaries who helped build houses, visit the poor, the elderly and those jailed at the Río Seco prison, and successfully teach football to kids in a country dominated overwhelmingly by soccer.

"Jim's not a big vacation guy, but he's never going to miss this trip to Peru," said John Feuerborn, the coach's brother-in-law, who accompanied him on the recent trip. "It's a different side of him people don't see."

Harbaugh has been a supporter of the Family to Family Program, created by Fr. Uhen to help some 1400 Peruvian families receive monthly support from their "Padrinos," or Sponsor Families. Each month, the Padrinos donate \$25 to give their Peruvian families the food they need.

"A relationship of faith, hope, and prayer is established and occasional letters and photos are interchanged," Fr. Uhen explained.

"This charity provides more than bodily nourishment, it provides hope and affirmation that they are indeed loved and worthy of being cared for," he said.

According to Harbaugh, his trips to Piura are some of "the best experiences of my life."

"My experience in Piura is a great spiritual time for me," he said. "I feel God's presence with the people of Piura...the children, the farmers, and the sick."

"Teaching American football to the kids gave me overwhelming joy and happiness, and Father Joe's sermons move me each and every Mass and give me inspiration to live life abundantly and that things are possible through our Lord and Savior Jesus Christ."

The Archbishop of Piura, Jose Antonio Eguren, presided at a Mass on Super Bowl Sunday this year for players and coaches of the 49ers in New Orleans.

"At the end of the very emotional Mass, just a few hours before the Super Bowl game, Jim told the players and his assistants: 'if you really want to have a life changing experience, go to Piura, visit the Archdiocese and the parish of Santísimo Sacramento," Archbishop Eguren told CNA.

Defensive Line Coach Jim Tomsula Feature Story

49ers' Tomsula back to where it all began

By Eric Branch, San Francisco Chronicle

Before 49ers defensive line coach Jim Tomsula was one of the NFL's most respected assistants, he was an entrance-mat salesman working on straight commission who wasn't being paid a penny to do what he loved: coach at Division II Catawba College in Salisbury, N.C., as an assistant.

It wasn't the best of times for Tomsula, then a 29-year-old husband and father of two young daughters, and matters only figured get worse. The entrance-mat company was about to go under so he began calling Kmarts, where he hoped to land contracts buffing their floors after closing time.

Instead, someone called Tomsula. And his career in professional football was improbably launched.

The call came from Lionel Taylor, a former NFL wide receiver who was the head coach of the England Monarchs in NFL Europe. Taylor's question: Did Tomsula want to coach his defensive line in London? Tomsula's response: Get the heck out of here.

"I really thought he was messing around with me," Tomsula said. "I really thought it was some type of gag ... Well, it turns out he wasn't messing around."

This week, Tomsula, 45, is back in the country where it all started in 1998, preparing for the 49ers' meeting on Sunday against the Jaguars at Wembley Stadium in London. Taylor's call launched Tomsula's nine-year career in NFL Europe. After one season in London, he went to Edinburgh, Scotland (Scottish Claymores), Berlin (the Thunder) and finished in Dusseldorf, Germany, where, at 38, he became the league's youngest head coach when he led the Rhein Fire in 2006.

He's now the 49ers' longest-tenured assistant, the only coach on staff to work for Mike Nolan, Mike Singletary and Jim Harbaugh. On Wednesday, Harbaugh said his decision to keep Tomsula around was a no-brainer when he arrived in 2011.

"It was a very easy decision after speaking with him," Harbaugh said. "He's had a special gift of presence, personality, of teaching ability and that came shining through. I remember that first meeting. And that's one position I've just never had to worry about since I've been here as the head coach."

Tomsula may have received his big break in 1998, but that didn't translate into big bucks.

He and his wife, Julie, didn't have \$200 in their bank account when they moved the family to Croydon, in south London, and took up residence in a hotel room with a king bed and a pull-out couch for their daughters.

"You'd put a towel on the floor," Tomsula said. "Then you get the cheeses and the bread and put it on the things. And then you sit around and have a picnic in the room. Honest to God, that's the way it was."

Tomsula, who constantly credits Julie for her unwavering support, didn't mind the paycheck-to-paycheck existence. He was so passionate about coaching he would have worked for free, which he'd recently proved at Catawba.

Fifteen years later, Tomsula's zeal for his job apparently hasn't waned. Last week, he was posed with a significant challenge when rookie nose tackle Quinton Dial, who had been sidelined since undergoing toe surgery in January, was promoted to the 53-man roster. Then, after just three NFL practices, the fifthround pick debuted in 31-17 win over the Titans on Sunday and played seven snaps.

The race to get the rookie ready required intense instruction. And Tomsula was thrilled.

"It makes my blood pump," he said. "I mean, I love it. I love it. That's what you do, you know? You're coaching."

Not surprisingly, Tomsula was similarly stoked to begin tutoring one of the biggest projects in recent NFL history: defensive lineman Lawrence Okoye.

Okoye, the British record holder in the discus, had never played football until this spring, but his eyepopping size and athleticism inspired interest from several teams willing to sign the neophyte. Why the 49ers?

"Jim was the complete, 100 percent, the reason I chose to come here," said Okoye, who is on injured reserve and won't play this season. "He instilled so much faith in me and he's proven over the last few months that he's committed to making me better. When I saw him, I met him, he made that clear to me in a way that other coaches and other personnel people hadn't. And I'm 100 percent committed to Jim and I'm going to make sure that I prove him right."

The self-deprecating Tomsula deflects such praise. He's famously fond of referring to himself as "Jim Nobody From Nowhere."

But Tomsula and his family, which now includes a son, have been everywhere: from the Vatican, to the Mediterranean, to the Super Bowl.

It all started with that phone call from out of nowhere. Tomsula still doesn't know who offered his name to Taylor, who has kept the matter a secret. Left to guess, Tomsula has an idea who was working on his behalf.

"I'm a good Catholic kid," Tomsula said. "To me, God takes care of everything. I don't give anyone religion lessons, but, personally, yeah, that's the deal, man."

Defensive Line Coach Jim Tomsula Feature Story

49ers assistant Tomsula has a world of experience

By Matt Barrows, Sacramento Bee

Jim Tomsula has searched for NFL prospects in Belarus. He's held clinics on American football in Zurich, Paris and Rome. He's helped run kicking camps in Cancun.

Which is why British former Olympian Lawrence Okoye, who hadn't played a snap of football until Friday, figured San Francisco was the ideal spot for launching an NFL career.

"His background coaching guys in NFL Europe (who had) minimal experience in the game was a big contributing factor to my decision," Okoye said of Tomsula, the 49ers' defensive-line coach. "It made me realize that if these other guys can do it, there's no reason why I can't do it."

The comfort level is mutual.

Tomsula not only coached in NFL Europe from 1998 to 2006, he spent his offseasons as a quasi football missionary. He taught the sport to young men who had never buckled on a football helmet while globetrotting in search of athletes who could be converted into American football players.

Sometimes the prospects came to him.

Ten years ago, Tomsula coached a clinic in Germany at which one of the standouts was a 13-year-old boy named Bjoern Werner. Last month, the Colts drafted Werner, who played defensive end at Florida State, 24th overall.

Rugby players, obviously, had skills suited for football. Track and field athletes were good targets, too. British track star Dwain Chambers, for example, had a short stint at wideout with the Hamburg Sea Devils of NFL Europe before the league folded in 2007.

Other leads were more vague and required more detective work.

One summer, Tomsula headed to a town in Belarus because the league received a tip there was a promising athlete there.

"We had no idea what the guy looked like," he said. "The only thing we knew was that he had a tattoo on the inside of his lower lip."

Tomsula said the experience taught him how to evaluate athletes with no football experience.

He said he remembered scouting a big rugby player from Southampton, England, named Tom Tovo. The first thing Tomsula noticed was that Tovo turned his head when he tackled. Observing from the sideline, Tomsula turned to the man next to him and said Tovo was afraid of contact.

No, he was told. That's how rugby players are told to tackle.

"So I got taught how to look at these guys," he said. "You have to know their background, their culture."

Tomsula wants to tamp down the expectations on Okoye, a former rugby player and discus thrower whom the 49ers signed after the draft. On Friday morning, Tomsula moved aside some of the desks in the 49ers' defensive meeting room and showed Okoye how he should line up when the team took the field later that day.

It was the first time the 21-year-old had been taught a proper football stance.

Still, Tomsula admits none of the prospects he discovered or coached overseas were quite like the 6-foot-6, 308-pound Okoye.

Two other defensive linemen, second-round pick Tank Carradine and fifth-round pick Quinton Dial, are sitting out the 49ers' rookie minicamp, which ends today. As a result, Okoye has received most of the snaps at right defensive end, and by the end of Friday's practice, he was huffing and puffing like, well, someone who had never gone through a football practice.

But he still had enough to finish with a flourish.

The 49ers ended Friday's session with the rare "box-jump drill," in which the players first leaped, from a standing position, onto a 21/2-foot-tall box, and in the same motion sprung again – rear end first – onto a large mat.

It was like watching a line of 300-pound men do a series of cannonballs into a pool. The star of the drill was Okoye, who soared to seemingly impossible heights for a man his size before crashing onto the mat and returning to the back of the line to get ready to do it again.

As Tomsula recalled the drill, a smile spread across his face.

"Did you see how high he got?" he said. "That's what I'm talking about.

"He's got all the right stuff."

QB McLeod Bethel-Thompson Feature Story

49ers' backup QB has special link to London

By Matt Barrows, Sacramento Bee

McLeod Bethel-Thompson knows the stories about the gold medal his grandfather keeps in an old leather case in his closet and takes out only when someone asks to see it.

Wilbur "Moose" Thompson won it on a drizzly afternoon 65 years ago when he squatted low, sprang forward and heaved a 16-pound metal ball farther than anyone else in the shot put that day.

It's where Thompson, now 93 and living in Long Beach, made his throw that has special interest to Bethel-Thompson, the son of his daughter Patricia.

He did it at the 1948 London Olympics at the former Wembley Stadium. That facility, the site of five European Cup soccer finals and the 1966 World Cup final, was torn down in 2003 and replaced in 2007 by the new Wembley, a 90,000-seat stadium where Bethel-Thompson and the 49ers will play the Jacksonville Jaguars on Sunday.

It will be his second visit this season. Bethel-Thompson, who played at Sacramento State, was the Vikings' third-string quarterback last month when they beat the Steelers at Wembley. He has the same role with the 49ers.

"The last time I was there, I thought about what he's endured and overcome in his life," Bethel-Thompson said of his grandfather. "I'll think about him for sure, pray for him."

Sunday's game, and the run-up to it, will be filled with NFL-style pomp and circumstance.

There will be a rally featuring a member of NFL royalty, Joe Montana, on Saturday at Trafalgar Square. More than 80,000 flag-waving fans will fill Wembley, the largest crowd many 49ers players have had for a game. About 2 million Britons watched last month's game on television, and more could tune in Sunday considering the 49ers are the third-most-popular NFL team here behind the Patriots and Dolphins.

It will be a pageant of plenty in stark contrast to the 1948 Olympics.

The previous two Games had been canceled by World War II and the world, Europe in particular, still was struggling after the six-year conflict. In a phone interview, Thompson, who is dealing with congestive heart failure, recalled that London had been bombed just a few years earlier.

"They were still rationing food," he said. "And they were still cleaning up the bomb damage."

Those Olympics came to be known as the Austerity Games.

Thompson spent three years in the Army before he began training for the Games while working a parttime job as a laborer at the Hollywood Bowl and studying part time at USC. He had his first child in 1947.

There was no Olympic Village when he and the American team arrived in England. The athletes slept on cots in an old air force barracks. Food was rationed, but in the spirit of the Olympics, everything was shared, even among competitors. Bottles of Burgundy brought by the French were passed from athlete to athlete.

On the morning of the competition, Thompson's pre-Games meal consisted of a small watercress sandwich. He said he lost weight while in London and estimated he was about 175 pounds on the day of his 56-foot, 2-inch toss, which broke the Olympic record by 3 feet.

In contrast, the man who won the shot put in the most recent Olympics, Poland's Tomasz Majewski, weighs 313 pounds and had a throw of 71-10.

When Thompson returned to the United States, there were no parades and only a few interviews. He tucked the gold medal away and went about his life.

He doesn't begrudge today's athletes the attention they receive compared to 1948. It was a different time, he said.

But Sunday's game gives his grandson a chance to redirect the NFL's klieg lights onto a long-forgotten event and a seldom-discussed gold medal.

After the Olympics, Thompson earned an engineering degree and raised a family, and Bethel-Thompson said the gold medal never defined his grandfather.

Still, it's nice to brag about your grandpa every now and then.

"He's a proud man, but a humble man," Bethel-Thompson said. "He'd never bring attention to himself. There aren't a lot of people around who remember those Olympics."

QB McLeod Bethel-Thompson Feature Story

49ers' vagabond comes home to a new playbook

By Scott Ostler, San Francisco Chronicle

McLeod Bethel-Thompson. With that name and with his neatly trimmed beard and college education, the 49ers' newest quarterback could pass for some type of aristocrat. But in his chosen world of football, he is a drifter, a gypsy, king of the road. He might as well be named Scruffy Muldoon.

He has made more stops than the midnight Greyhound to Yuma, and who knows? The 49ers might be his last stop - in a good way or in a bad way.

Bethel-Thompson is the new third-string quarterback, inheriting the title from John Skelton, who held it for one week. How do you lose that job in one week? Forget to pick up your socks? In some ways, this is a terrible job. No security, no glory (this column doesn't count), constant pressure, no reasonable expectation to even suit up on game day, and you're one whimsical front-office decision away from the AFL, the CFL or the AFL-CIO.

So why can't Bethel-Thompson stop smiling? Maybe because two bus stops ago, he was the third-string quarterback for the Sacramento Mountain Lions, and four stops ago, he was quarterbacking the San Jose SaberCats for \$296 per week, plus coupons for free Chacho's tacos.

"You just kind of cherish the game," Bethel-Thompson said Wednesday. "You love it even more (because of the hardship), it makes you work twice as hard.

"It's been a great journey. It's been an awesome journey. It's been an unexpected and kind of unlikely journey. But I enjoy that and I embrace that and I'm working my butt off every day to make it continue, and try to go to the mountaintop."

Bethel-Thompson's football pedigree would seem to work against his chance of success, but working in his favor is that he hasn't had to adjust to a fall from stardom, unless stardom is leading Balboa High to back-to-back Turkey Bowls, 2004 and '05. After a less-than-fulfilling college career at UCLA and Sacramento State, he still had "the juice," as he calls it, for football.

His dad, a former rock-and-roll roadie, understood.

"Chase your dream," Mac says his dad told him. "We'll help you any way we can for six months. Then you need to get serious and do something."

Just as the six-month mom-and-pop scholarship was ending, the 49ers signed Bethel-Thompson and brought him to training camp. When camp broke, it looked like he would be on the practice squad, but the 49ers got another QB off waivers and Bethel-Thompson was gone, headed to the UFL, but with enough taste of the big time to have football qualify as an addictive drug.

He got some action with the Vikings. He played well in the preseason. He was on the active roster for two real games, one in last season's playoffs and one two weeks ago, in London.

Ah, but then our high-plains drifter made a classic mistake: He signed a lease on an apartment in Minnesota and bought some furniture. Talk about lobbing a fat pitch in the wheelhouse of the football gods. The ink wasn't dry on the lease when the Vikings signed Tampa Bay castoff Josh Freeman, and showed Bethel-Thompson the door.

The 49ers remembered him fondly from his brief stop in 2011, and called him.

Now he lives at the Marriott around the corner from 49ers headquarters and arrives for work every morning at 6, along with Colin Kaepernick and the Dew Crew. Gotta soak up a new playbook, Bethel-Thompson's seventh since high school.

"Sometimes you're thinking about 10 different things you learned three years ago," he said, "sometimes it's easy, because you have learned a couple of offenses. You're going to use the pieces that help you, and try to forget the pieces that don't."

He has a history degree, plans to use it someday to work with kids in the inner city, remembering buddies at Balboa who sometimes didn't have a place to sleep. But he's a quarterback now - for the next 10 minutes or 10 years.

He gives passing thought to the chances he didn't get and the times he got overlooked, but mostly he thinks about the people who helped him and the breaks he was given, and talking about those, Bethel-Thompson sounds like an actor giving an acceptance speech for an Academy Award, rather than someone hopping freights in the football world.

"I've been many places, and there's been different scenarios, and many reasons why I left or didn't leave," Bethel-Thompson said. "I just somehow found a way, and the hard work has never stopped, and that will never stop, and I just love to play the game and will play the game wherever I get a chance to ...

"It's been a wild ride, yeah."

McLeod Bethel-Thompson's journey

Balboa High, graduated 2006

UCLA, redshirt one season, share starting QB duties one season, lost starting opportunity after head-coaching change

Sacramento State, three seasons, two of them mostly as back-up, graduated 2011, undrafted by NFL

San Jose SaberCats, 2011

San Francisco 49ers, 2011 training camp

Sacramento Mountain Lions of UFL, 2011 season

Miami Dolphins, practice squad, 2011

Minnesota Vikings, signed Jan. 2012, active two games, waived Oct. 9

San Francisco 49ers, current.

WR Anguan Boldin Feature Story

49ers' Boldin passionate about charity work

By Dan Brown, San Jose Mercury News

Anquan Boldin grew up poor, something he learned only later in life.

"I didn't realize I was poor because everybody else around me was in the same situation," he said.

Now that he's making \$6 million a year, the 49ers receiver has a belated understanding of what it means to struggle financially. He sees the hardship firsthand whenever he returns to the neighborhoods littered with boarded-up windows in his hometown of Pahokee, Fla., where the median household income is just over \$20,000.

When Boldin goes back, he does so as the conquering hero: the Pahokee High kid who went on to win the Super Bowl and earn NFL riches.

Which is why he goes back.

"I try to make sure that I show my face around town," Boldin said. "People can get a sense that even if you make it out, you can still reach back and help others.

"That's my main focus. I'm not in this position just to live a life of luxury. I think I've been placed here to help others. That's my sole purpose."

Boldin, in his 11th season, has had the same priority at each of his NFL stops: to receive (he leads the 49ers with 38 catches for 551 yards) and to give (his charitable foundation, Q81, is in its 10th year).

He has already introduced himself to the Bay Area on the field. This Monday, Boldin will launch his first major fundraising event in San Jose by hosting a celebrity server dinner and silent auction at Morton's The Steakhouse. (Details at q81.org).

Over the years, Boldin also has provided college scholarships, taken kids on holiday shopping sprees and served Thanksgiving meals for thousands of families. He's flown to Ethiopia to study the drought problems and to Senegal to champion the rights of poor mining families.

Next up, Boldin said, is probably a trip to West Africa to work with a women's microfinance group.

"There was a lot that I lacked growing up," Boldin said. "And I hate to see others not have."

Because of so many phony baloney charity efforts among athletes, it's easy to get cynical. Write a check, show up at bowl-a-thon, and all of a sudden you're a heck of a guy.

Andrew Blejwas, who works with Oxfam America, remembers being on a street in Ethiopia when he got a call about Boldin and NFL pal Larry Fitzgerald being interested in traveling to the country to see how they could help.

He hung up the phone and thought: Yeah, right.

"You have your doubts about whether they are committed," Blejwas recalled.

It was soon obvious that this was no publicity stunt. They arrived well-read on the dire conditions in Africa and jumped right in by building fences for a community garden.

"You have to understand: Men in that community don't do that kind of work. It's extremely rare," Blejwas said. "And the women were beside themselves seeing them do the work.

"The community was super excited about it. They were happy and singing songs for them, and it was a pretty moving experience. And the husbands in the community started working on that project shortly thereafter."

Boldin, never known for his sound bites, prefers to have real conversations. In Ethiopia, he said, he spoke with a farmer who walked three hours to work and three hours back just to make 98 cents a day. It was the only way he could keep his six kids in school.

"It blew my mind just to hear the stories," Boldin said. "And at that point, you want to give everything that you have.

"As Americans, we couldn't even fathom the conditions that they were living in. It was crazy."

During his visit last March to Sabodala, a village in Eastern Senegal, Boldin saw the way the rural communities were being devastated by large-scale gold-mining operations. The land was rich -- but farmers were often forced off at a moment's notice while being offered scant compensation.

"These companies go in, they mine the land -- and they make billions of dollars doing so," Boldin said. "And once they leave the land, it's no longer of use. It's been stripped. So the locals can't go back and continue to farm and sustain their way of life."

On the spot, Boldin promised the people he would take their stories back to the United States. And then he did. When Boldin returned home, the three-time Pro Bowl selection used his star power to score meetings with influential lawmakers.

"We (at Oxfam America) don't get meetings with the senators and the representatives, ever. We get meetings with their staff," Blejwas said. "But going with Anquan, we got the meetings -- in their offices. And I think that's how he got things changed.

Among the meetings was a sit-down with Congressman Chris Smith (R-New Jersey), the chairman of the House International Relations Africa, Global Human Rights and International Operations Subcommittee.

Smith asked Boldin if he would be willing to testify at a hearing. Boldin said to name the time.

So on July 18, Boldin stepped inside an office building on Capitol Hill to deliver a speech called "Is There an African Resource Curse?"

"As a direct result of his visit, legislation got rewritten to include people from Senegal. It's fantastic," Blejwas said. "That's not an easy thing to do, and I think what he is probably beginning to realize, if he hasn't already, is that he has guite a bit of power."

"We got the audience for two reasons. One, because he's a known name. But that doesn't get you anything unless you're widely respected. And every single person that we met with, every senator and every congressman, knew Anguan's character."

Because Boldin is famously tight-lipped during his day job -- he jokes that even his mom can't get a good quote out of him -- his off-field work remains unknown in his new Bay Area home.

But those back in Pahokee are hardly surprised. Joe Marx, his high school football coach, anointed Boldin as his quarterback largely because of his leadership skills. He first coached him on the basketball team and saw the way other players gravitated toward the no-nonsense point guard.

Now, Marx watches Boldin come back every year to deliver a few more assists.

"He does a charity basketball game where he just lets everybody in for free. And of course he spends the whole two hours before the game signing autographs and taking pictures with kids," Marx said.

"Then he has a golf outing where he raises money for the community -- and spends all the time with the kids.

"People see him. That's really important to him, I know it is. He's not a real verbal guy. He's never going to toot his own horn at those kinds of things. But he'll never forget Pahokee and he'll never leave those people behind."

Boldin may have grown up not knowing he was poor. But he seems well aware of what it means to live a rich life.

WR Anguan Boldin Feature Story

Immune to the Haters

By Jim Trotter, MMQB.com

Reading the comments beneath a story is often a journey through Trollville, where faceless residents send rivers of shocking vitriol flowing through the streets. Still, there are occasions when the remarks are more insightful than infuriating. One such instance occurred in 2009, when the Palm Beach Post wrote about Pahokee High School's new football field being named after Anquan Boldin, the local boy who became a star in the NFL.

"This decision was FITTING and PROPER for one of our own," the comment began. "Mr. Boldin has and still is representing Pahokee High School and the City of Pahokee with superlative standards. The Anquan Boldin Q81 Foundation annually gives to the youth in Pahokee, Pahokee High School and the City of Pahokee. We are proud of you Anquan, you make us feel good. There can be only one, you are the right one. A GREAT DECISION PAHOKEE!!"

The respect for Boldin isn't limited to his hometown. It can also be found throughout the NFL, where Boldin is considered a man's man and a pro's pro. It's not just what he does, like returning to the field just three games after being knocked unconscious and having reconstructive facial surgery from a helmet-to-helmet hit in 2008. It's also how he does his job, with a steady professionalism that sets the standard for everyone else—a point that's particularly significant to the 49ers, who sent a sixth-round pick to Baltimore to acquire Boldin in an offseason trade.

San Francisco, which has played in back-to-back NFC Championship Games and advanced to the Super Bowl last season, is seasoned at every position but wideout. With Michael Crabtree and Mario Manningham out with injuries, Boldin's 137 career starts are 84 more than the combined total for the 11 other healthy receivers on the roster. None in that group has started more than 17 games.

The role of mentor is one that Boldin neither seeks nor runs from. He won't impose himself on others, but he will divulge everything he has learned over the past 10 seasons—the first seven with Arizona before being traded to Baltimore—if a teammate is interested.

"Q has been so good with the younger guys, trying to teach them how to be professionals," says fourth-year receiver Kyle Williams. "He's not just teaching them what to learn, but how to learn it, how to learn concepts and how you can see certain things in coverages. I think his whole mentality, his whole approach to this game is something we all can learn something from. He's so serious about it. He doesn't play around. I mean, he'll joke around. It's not like he's a hard guy to be around or anything. But it's all business with him. That's something to be admired and a standard for young guys who are looking for someone to model their game after or their mentality after. There may not be another guy that you want a group of young guys to learn from."

Talk may get someone's attention, but production is what holds it. Boldin's achievements include most receptions in a rookie season (101), most receiving yards in the first game of a career (217) and most receptions in a player's first 26 games (157). He's the fastest in NFL history to pull down 400 career receptions (67 games), as well as the fastest to 500 (80 games) and 600 (98 games).

What he lacks in speed he makes up for with quickness, toughness, vise-lock hands and a MENSA football IQ. Last February in Super Bowl XLVII he had a game-high six catches for 104 yards and a touchdown, helping the Ravens outlast the 49ers, 34-31. If a big play needed to be made, he made it. On consecutive possessions late in the second half—after San Francisco had cut a 28-6 deficit to five and two points, respectively—he picked up 30 yards on 3rd-and-3 to help set up a field goal, then 15 yards on 3rd-and-1 to position Baltimore for another field goal.

The beauty of Boldin's game is that even when he appears to be covered, he's not. "He's so strong that he knows how to get the ball in traffic," says cornerback Nnamdi Asomugha, who has known Boldin since

they attended the same football camp in high school. "He's like one of those basketball players who, even if he's double-teamed in the post, knows how to fight and position himself to hold onto the ball. You can't sleep on him."

Yet Boldin's value cannot be measured solely in statistics. He brings toughness and tenacity to the offense and the locker room. The next time he shies away from a block will be the first. The next time he pulls a verbal punch will be the only time. For instance:

- After striving to win a championship for 10 years, including a Super Bowl loss with Arizona, which was better, the reality or the fantasy of winning a title? "The reality—and then some. I don't care what anybody says, unless you win a championship you don't feel complete as a player."
- After getting a ring, is the hunger still there? "For me it doesn't change. That's the reason why I didn't go to the ring ceremony at the White House. If you take time to celebrate, you kind of lose that edge, lose that hunger."
- On being a mentor: "The guys that are successful in this league, they take heed. The guys that don't, they fall by the wayside."
- How does he like to be coached? "I've never liked for a coach to tell me, 'You've got it.' I want to be pushed and challenged every day."

In San Francisco, Boldin will be challenged by offensive coordinator Greg Roman, who has one of the game's most creative minds. How will Boldin fit into the 49ers' scheme? Will he run the same type of layered routes that he did in Baltimore? Roman isn't one to get too specific about how a player will be used.

"We're always going to look at the player and what the player does well and adapt the offense to the player," Roman says. "He's a pretty easy guy to adapt to. He's so smart and he's a strong, physical guy who can make the plays short, make the plays deep. If you put it near him he's probably going to make a play. He has great ball skills. He has such a strong will to get it done."

Boldin is proud of his accomplishments on the field, but he takes greater pride in what he has done to help kids in his hometown. That's why each offseason he returns to Pahokee for a weekend fundraiser known as Q-fest. His foundation, Q81 Foundation, has partnered with Florida Crystals Corp. to fund a summer program that gives high school students a chance to catch up academically through computer-based credit recovery courses.

"Anquan has made countless plays on the field, but the man he is off the field is what makes him so special," says former Cardinals teammate Larry Fitzgerald. "Q continues to inspire the children from that area, and that's much bigger then any touchdown he will ever catch—and he has caught a lot of them in the biggest of moments. He just won't turn his back on [the kids]."

"I love football, but one day that ends," Boldin says. "My foundation is something that will carry on when I'm done, and others will benefit from that. It has a lasting effect. I care about my name. I care about how it's carried, how it comes out of other people's mouth. And I believe if you're going to put your name on something, you have to be involved."

That type of attitude is not only why Boldin is so valuable to a team and a community, but also why he has the respect of everyone, from the NFL to Trollville.

WR Anguan Boldin Feature Story

Boldin is all business when playing football

By Eric Branch, SFChronicle.com

Before Anquan Boldin spoke with the media for the first time in training camp, it was logical for some reporters to wonder: Will the recently acquired 49ers wide receiver actually, you know, speak? Consider the responses from Boldin's colleagues when queried about the new guy's personality. Said running back Frank Gore, who has trained with Boldin in their native Florida: "He's not a talkative person."

And linebacker NaVorro Bowman: "He's quiet. He comes to work, does his job and goes home." For his part, ever-energetic rookie wideout Quinton Patton did get Boldin to say a word. Sort of: "At first, I came out here smiling and was trying to talk to Anquan. He just kept a straight face and was like 'Sup.' " Given such a buildup, it was a bit surprising when the all-business Boldin flashed a wide smile Friday when asked about his reputation for not being Mr. Sunshine.

Nothing personal, he said: Even his mom, Brenda Banks, has commented on his less-than-radiant ways.

"Yeah, I've heard that before," he said. "I've heard that from a lot of people. That I can seem unwelcoming, or not warm at times. I guess that's just who I am. Not that I'm a mean person or whatever. But if I'm playing football, I'm focused on doing that. I don't see the need to chit-chat. If you catch me in the right position, I will talk to you, but out here, for me, it's business."

Of course, Boldin's intense focus helps explain how a wideout with average height (6-foot-1) and below-average speed (he ran a 4.71-second 40-yard dash at the 2003 combine) has had such a decorated career. A three-time Pro Bowler, Boldin is the fastest player in NFL history to collect his 400th, 500th and 600th career receptions.

New 49ers wideout Anguan Boldin, stretching at training camp in Santa Clara, is serious on the field.

At 32, he had 22 catches, 380 yards and four touchdowns last year in the Ravens' four-game romp to the Super Bowl title, capping the run with six catches for 104 yards against the 49ers. Less than two months later, the 49ers acquired him for a sixth-round pick, a move that appeared quite prescient after Michael Crabtree tore his Achilles in May.

On the field, Boldin is now the No. 1 wideout. Off the field, he fits in well on a team where many of the biggest stars - linebacker Patrick Willis and defensive tackle Justin Smith among them - are not big talkers. This week, both Gore and Bowman said Boldin's no-nonsense approach reminded them of their own. Not surprisingly, Jim Harbaugh, who bleeds pigskin, appreciates his personality.

"He's very serious about winning," Harbaugh said. "I admire that about him. He's not always the friendliest guy to sit down next to in a meeting or at lunch and have a conversation with, unless it's about football." Boldin may be quiet, but he's not unapproachable. Before reporting to his first training camp last week, Patton called the 10-year veteran to talk about "life and football." Given Boldin's reputation for aloofness, the rookie's outreach might surprise some. But Boldin's reserved personality shouldn't be confused for an unwillingness to help others.

He's taken mission trips to Senegal and Ethiopia, respectively, the last two offseasons and is actively involved in his foundation, which provides after-school programs and scholarships for underprivileged children.

"I really didn't know him as a guy," offensive coordinator Greg Roman said. "So, just seeing what a high, high character guy he is allows you to connect all the dots and say, 'OK, here's why this guy has been so good for so long.' "

On the field, it appears Boldin has established a strong rapport with quarterback Colin Kaepernick. During the first practices of training camp, the duo has combined for several eye-opening connections. On Friday, Kaepernick rifled a back-shoulder throw to Boldin, who reeled it in despite tight coverage. Moments later, Boldin streaked across the middle and caught a 30-yard laser from Kaepernick between two defenders.

Still, Boldin says he's just at the beginning stages of his on-field relationship with Kaepernick. Not surprisingly, the wideout said the ideal partnership with a quarterback is one that requires few words.

"You want to be to the point where you don't really have to communicate, verbally," Boldin said. "You can just look at each other and tell what the other guy is thinking. I think the more time we spend together, the more reps that we have, we'll get there."

Rookie injured: Patton wore a soft cast on his left hand that covered his index and middle fingers Saturday during the first padded practice of training camp. He wore a noncontact jersey and did not catch passes during team drills.

G Alex Boone Feature Story

The All-22 All-Stars: Alex Boone Stands Tall

By Robert Mays, Grantland.com

The phone rang just after 3 a.m. Amy Boone didn't know who was calling, but she knew why.

A few hours earlier, her son Alex had called from California. It was Super Bowl Sunday 2009, and the former Ohio State tackle was at a party near where he was training for the NFL combine. The night was old enough on the West Coast, and in her son's voice, Amy could hear the gathering rage that sometimes came with his nights of heavy drinking. His sentences were sharp. His words were curt. He was starting to "sizzle."

Amy asked to speak with Alex's agent, a younger man about whom she'd had her reservations. Her son didn't need another friend. He needed someone to tell him "no." She asked that he take Alex home, while he might still be able to control her 6-foot-8, 330-pound son.

When the phone rang the second time, it was the Orange County Sheriff. Boone had gotten so drunk that he started jumping on the hoods of cars and trying to pull a tow truck by its cable. When confronted by police, he fled, and after finding him hiding under a porch, officers had to use a Taser — twice — to subdue Boone. After she got the call, Amy sunk to the floor. "All I could think," she says, "was that his career was over."

The NFL draft came and went without Boone hearing his name, and as each round passed, he looked across the room at the woman who had to answer those 3 a.m. calls too often. "A lot of times in life, you want to say, 'It's not my fault," Boone says. "At that moment, I had to look at myself. There was nobody else to look at."

In February, Alex left his mother with another Super Bowl memory. But this time, she was sitting on the 40-yard line at the Superdome, her son jogging onto the field as part of the best offensive line in football. Since that night in 2009, Boone has gone from an undrafted free agent to the practice squad to one of the best guards in the NFL starting in the biggest sporting event of the year. "We say it all the time," Amy says. "We can't cover it up. It's who he is. It's what happened. And it's OK. It's all on the way up now. We look back on it and say 'I wish that hadn't happened,' but if it hadn't, god knows where he'd be."

In the Boone house, no one ever had to be alone. When Amy got married at 19, she bought the house next door to her parents in Lakewood, Ohio. Amy was one of four siblings, and whether it was a Tuesday night gathering for grandma's famous cheeseburgers or a big Sunday breakfast, there was always someone around. Alex was a crowd-pleaser. At the age when most children learn that cruelty can be funny, Amy says, her son's humor remained self-referential.

What was missing from those family gatherings — and the rest of Boone's life — was his father, who'd divorced Amy when Alex was 6 years old. He lived in California, was mostly a stranger to Boone and his older brother. Boone was raised by his grandfather. "He was the kind of grandpa they could talk about things with," Amy says. "He was like their dad. He was their dad, for all intents and purposes."

Boone was 14 when his grandfather died. He served as the crossbearer at his funeral. As he walked toward the altar, Amy glanced down the aisle at her son. "The devastation on his face ..." she says. Abandoned by one father and robbed of another, Boone struggled to reconcile his newfound anger. "When he died, that's when I started going off the wall," he says. It's also when he started drinking.

There's a story that Amy tells now. It happened years later. Alex was home from college, and drunk. He and Amy were on the front porch, and it was the only time she could remember him being angry with her. When his grandfather died, Alex had been home while his mother and brother visited the hospital. "He's telling me that he can't forgive me for not having allowed him to be there," Amy says. That's when it came

— the sizzle. All rationality was gone. Boone walked inside and toward his room, but not before leaving an imprint of his fist in the plaster wall.

Football was a different type of outlet. Not only did Boone like the game he'd been playing since he was 6, he was good at it. By his senior year, Boone had become the best player in the state of Ohio, typically considered one of the nation's best collections of talent. His name was mentioned alongside players like Eugene Monroe, who'd go on to be the no. 8 overall pick in the 2009 draft, as the best offensive tackle in the country. When it was time to choose a university, Boone elected to stay close to home and enroll at Ohio State.

"It was everything I expected it to be," Boone, who started as a freshman, says, "and more. I didn't take the first year very seriously. I drank a lot. Everybody knows that. I just really wanted to party. I thought playing football was fun, but I loved the fact that since I was a football player, I could party and get away with it. So I tried to do it as much as I could." And he could get away with it.

The first major incident came that spring when he was arrested on suspicion of DUI after hitting a car near campus. He pleaded guilty. It had become clear to Boone and those around him that he was losing his grip. Head coach Jim Tressel warned him that one more incident would be his last. Following that night, Boone went the next several months without a drink.

"It just never worked, though," Boone says of trying to stay sober. "I was such an addict. I always had to take it to the extreme. 'I'm feeling good now. But I want to feel even better.' So I'd just keep going and going and going."

Boone had his moments for the next three years — altercations at parties, mostly — but he says that his coaches' support was enough for him to slow down. As a senior, he finished the season on the All–Big Ten first team, but Boone's college career never lived up to his potential. He arrived in Columbus as one of the best offensive linemen in the country, and he left a late-round prospect.

The NFL combine was less than a month after Boone's arrest in Orange County, and no team wanted to talk about much else. It was Tennessee or Dallas — he can't remember — but there was one assistant who laid into him hardest. I don't even know why you're here.

And they didn't just know about that night. "They knew things that I thought [only] two people in the world ever knew," Boone says.

Nothing surprised Boone about the draft. He knew what was coming. The phone did eventually ring, but not until all seven rounds had passed. It was the 49ers, who were willing to bring Boone in as a free agent. Boone's family members sat, shocked. It wasn't until his uncle Keith, a police commander, walked back in that everything started to come into perspective. Amy recalls: "[Keith] looked at me and said, 'He's lucky that he has a job,' and I thought, That's right. He has a job."

He wasn't there 10 minutes before it started. On Boone's first day at the 49ers facility, he turned a corner, and there was Mike Singletary — known hardass and San Francisco head coach. Singletary pulled Boone into his office. "He called me and said, 'Mom, you're never going to believe what just happened," Amy says. "He told me he was going to break me like a wild horse."

Singletary laughs when asked about the line now. "I just wanted to be honest and let him know that I'd be watching him," Singletary says. "Everything he told me, I wanted to make sure he did that. The first time he didn't follow through, I was going to have to get rid of him."

And so that's how his first training camp went, with the head coach tearing into an undrafted rookie whenever possible. "At the time, I couldn't stand it," Boone says. "All the time: 'You're not good enough. I don't even know why we kept you.' I just thought, This guy is just fucking driving me nuts. Looking back, it's probably the best thing that's ever happened to me." This summer, during a conversation with a few of

the players who'd been with San Francisco since before Jim Harbaugh, Boone was reminded that without Singletary, he wouldn't be here.

"He opened my eyes to what this league really is," Boone says. "Here I thought I was going to come in, and it was going to be college with lots of money. It really wasn't. It was, 'We're going to work hard every day.' He kind of got me back to my roots. My whole family is blue-collar. Everyone's either a cop, a teacher, or a nurse. He brought me back."

Boone found his next mentor closer to home. When his first season, which Boone spent on the practice squad, ended, he came back to Lakewood and reached out to recently retired NFL lineman and Ohio State product LeCharles Bentley, who was looking to start a program to train young offensive linemen.

The key when they started, Bentley says, was patience. "To sell him on the idea that I could wave a magic wand and turn him into a Pro Bowler overnight would be complete bullshit on my part," he says. "And I do my best not to sell guys bullshit."

Together, they mapped out the next three years of Boone's life. There were football goals, but the overall plan was more granular. Boone's bedtimes were already planned. Bentley didn't just outline what Boone would eat, but when he would eat it. The days of grandma's cheeseburgers and mom's cinnamon buns were over, replaced with green goop that Amy describes as "algae."

The goals were modest at first. Boone had to start by making the team, which he did in 2010. The next year, it was about actually getting to play, which Boone did, as the team's third tackle.

Following the 2011 season, Mike Solari, San Francisco's offensive line coach, told Boone that the plan was to move him to guard for the 2012 season. The change meant that Boone would get a chance to compete for a starting job, but it also meant reshaping his entire approach to the offensive line.

For some, the move from tackle to guard might mean little more than sliding a few feet down the line of scrimmage, but for Boone, it meant changing everything. It started with his body. Typically, guards are shorter, stockier players who are built to play in small areas. At 6-foot-8, Boone is one of the tallest guards in football, and Bentley's task was turning that length from a detriment into an advantage.

One change was in trying to make Boone's biceps larger, in order to lessen the distance from his long arms being fully extended to compressed. "Now, I've created a pillow between you and your shoulder," Bentley says. "When you sit down on a bull rush, you're not worrying about your arms completely collapsing." They watched film, Bentley says, of players "better than [Boone]." That meant guards in today's league, but it also meant tape of players like Larry Allen and Randall McDaniel.

The currency for tackles is space, and creating as much of it as possible off the snap. "Against Osi Umenyiora, you want to get back," Boone says. "You want to see what he's doing first." At guard, the prize is leverage. "When you go against Vince Wilfork, you don't want to give him three feet to get going," Boone says. "You'd rather cut that space down. Don't let him get his engine running."

"The hard thing initially for tackles moving to guard is that all of a sudden, things happen so much quicker," Solari says. "They have a tendency to overset, and in that limited space, the defensive tackle has his hands on you."

On the first day of training camp that summer, Boone lined up across from defensive tackle Ray McDonald, and from the moment McDonald hit him with a bull rush, he knew that this is where he'd always belonged. He won the right guard job before the third preseason game, joining an offensive line that features three first-round picks.

As the season progressed, though, it became apparent that Boone wasn't the weak link on an otherwise great line. His play mirrored his Pro Bowl counterparts, and by season's end, he'd had one of the better

years for any guard in football, especially as a run blocker. "The way he attacks and the way he plays the game is just beautiful to watch if you love line play," Solari says.

He wants to be the best. And although the list is shrinking, Bentley still isn't selling bullshit. "I think he's burgeoning as the best guard in the league, but I told him this — [Ravens guard] Marshal Yanda is better than you," Bentley says. "I think Marshal Yanda is better than you, and until you dethrone him, he's the king."

June 29, 2009. That's the date Boone says he took his last drink. When he talks about getting sober, the humiliation of draft day comes up. But like his reasons for drinking the way he did, sobriety was about more than that. This summer, Boone spoke to his father for the first time in years, and it was a conversation that confirmed everything he'd thought growing up. "When I got sober, everyone was like, 'You've got to be better than this. You've got to be better than this,'" Boone says. "I said, 'Fuck that. I want to be better than him.' I wanted him to look back one day and be sorry that he never knew me."

It started with spite, but what keeps him going is purer. "When you're young and immature, it's, 'Let's go play football. We'll go play football, party after, and who gives a shit about anything else," Boone says. "Now, this is my job. I have a wife. I have a kid. I have another kid on the way. I want to make them proud."

LB NaVorro Bowman Feature Story

Don't overlook NaVorro Bowman

By Jeffri Chadiha, ESPN.com

As bad as life has been for the San Francisco 49ers lately -- with mounting injuries, an absent superstar and a disappointing 2-2 start -- they have had some positive news. The most noteworthy is the play of inside linebacker NaVorro Bowman. He has been overshadowed at times and overlooked far too often because of San Francisco's star power on defense. But as the 49ers work through their issues, he's quickly changing the debate about who the best linebacker in football really is.

Bowman's exceptional teammate, Patrick Willis, has held that title over the last few years, but Bowman has made a strong case to be considered even better. The fourth-year veteran leads the 49ers in tackles (34). He ranked second in the NFL in that category last year (with 148) and had 143 stops in 2011. Most important, Bowman has been leading the 49ers' defense when they've most needed somebody to embrace that role this season.

The people who watched the 49ers' 35-11 win over St. Louis last Thursday understand this. With Willis sidelined by a groin injury, nose tackle Ian Williams on injured reserve and Pro Bowl outside linebacker Aldon Smith just starting an indefinite stay in a rehabilitation facility, Bowman went off. It wasn't merely that he produced serious numbers (six tackles, two sacks, one forced fumble). It was that everything he did seemed timely, as if he knew exactly when to give his team a jolt of energy.

Bowman later said that somebody "had to step up" and that he "was just playing [his] game," but that's also how he operates. No fanfare. No fuss. Just fantastic production at a position where he has quietly become one of the game's rising stars. "My big word has been 'maintain,' " Bowman said during a recent interview that will air in an "E:60" story later this month. "I don't want to get complacent. I don't have any stats or statistics I'm trying to reach. I just want to win, and if I go out there and give it my all every single game, I'm going to have a good game."

It's not hard to see why Bowman is now only starting to earn some acclaim. Despite being voted first-team All-Pro in each of the last two seasons -- and earning his first Pro Bowl nomination last year -- he has been one component in a defense that hasn't lacked for big names. Willis has been a Pro Bowl player since he entered the league in 2007. Justin Smith is one of the best defensive tackles in football. Aldon Smith has produced 38 sacks in 35 career games. Bowman, on the other hand, has been a bit like the girl next door: The more people notice him, the better he looks.

Bowman didn't become a starter until 2011, and even then his elevation on the depth chart seemed like a gamble to outsiders. The 49ers had veteran Takeo Spikes playing alongside Willis the previous season, and Bowman was only an unheralded second-year player. Bowman was a young kid looking to make a name for himself. It didn't hurt that his pride had been wounded after he became a third-round selection. As Bowman said, "I thought of myself as a good linebacker when I came out. But the NFL didn't."

It took one opportunity for Bowman -- while filling in for an injured Spikes against Arizona in the 2010 season finale -- to see how far he could go. "I wanted to find out if I could play at this level," said Bowman, who is listed at 6 feet and 242 pounds. "Because I kept hearing I was short, wasn't tall enough, wasn't big enough. I wanted to know if I could play at this level. I went out and had eight tackles. And that's all I needed. Every day after that I knew I could play. All I had to do was put the work in and I was going to be all right."

Bowman has been more than fine. He won league-wide praise when he became a starter in 2011, after the 49ers decided against re-signing Spikes. His biggest fans saw him as an eerie clone of Willis, an instinctive tackling machine who had a knack for the big play and a freakish quickness that served him well during his days as an AAU basketball teammate of NBA star Kevin Durant. Those same people should see even more in Bowman today. After all, it was his defensive effort in that NFC title game that put the 49ers in position for their first Super Bowl berth in 19 years.

The Falcons, trailing by four, were down to their last scoring chance of that contest, a fourth-and-4 from the 49ers' 10-yard line with 1:13 remaining. When they came to the line of scrimmage, Bowman sensed a deviation in the Falcons' tendencies. Instead of finding Pro Bowl tight end Tony Gonzalez across from him in the slot, Pro Bowl wide receiver Roddy White had taken Gonzalez's place. It should have been a mismatch. Bowman turned it into a pass deflection that became the defining play of his career.

Said Bowman: "I knew something was about to happen. A linebacker on a receiver? It had to be something that they were trying to do with me right there. So I just broke down, got ready and did what I do. Nothing crazy was going through my mind. I just wasn't going to let him score or catch the ball."

One team source later said the Falcons considered Bowman to be the 49ers defender they most had to fear on that afternoon. It was a surprising statement then but one that makes plenty of sense today. The 49ers may be battered and bruised and bombarded with all sorts of questions about whether they can hang with this year's other championship contenders. But one thing they don't have to worry about is Bowman. His place in the game is already set for years to come.

CB Tramaine Brock Feature Story

Tramaine Brock's improbable rise is a divine story

By Eric Branch, San Francisco Chronicle

As a single mother of three children, Marsha Brock relied on multiple jobs and a strong faith to support her family in Long Beach, Miss.

In fact, when her youngest child, Tramaine, had friends spend the weekend, his buddies hung out on one condition: They would occupy a pew at Forrest Heights Missionary Baptist Church in nearby Gulfport on Sunday morning.

"I told them 'Don't think y'all are going to be over here eating up all my food, playing around and then leaving without going to church," Brock said, laughing. "'I made it clear: 'If y'all are going to spend the weekend, you will be sitting in church on Sunday.""

Years later, Tramaine currently spends his Sunday mornings preparing to serve as the 49ers starting nickel cornerback, a rather improbable occupation considering his background.

Brock landed with the 49ers in 2010 as an undrafted free agent who had just completed a three-college odyssey that ended at Belhaven (Miss.) College. Formerly known as Belhaven College for Young Ladies, the NAIA school has fewer than 4,000 students and its football team faces the likes of Kentucky Christian on an off-campus community field.

The 49ers were the only team that offered Brock a contract – he was given a near-laughable \$500 signing bonus – and he spent his first three NFL seasons in relative anonymity, carving out a role as a key contributor on special teams.

In 2013, however, Brock, 25, has elevated from bit player to big contributor for a defense that ranks sixth in the NFL in passing yards allowed and is tied for seventh in interceptions. Two weeks ago, Brock officially wrested the No. 3 cornerback job from former All-Pro Nnamdi Asomugha, 32, with a two-interception, one-touchdown performance in a win against the Texans that earned him NFC Defensive Player of the Week honors.

Entering Sunday's game at Tennessee, Brock's two picks rank second on the team and quarterbacks have a middling 70.3 passer rating when throwing in his direction, according to Pro Football Focus.

So how did Brock get from Nowheresville to a national stage?

Perhaps not surprisingly given his upbringing, Brock doesn't dismiss the possibility of divine intervention. After mentioning he prayed before his big game against the Texans, he noted it was a pre-kickoff ritual.

"Oh, yeah," he said, smiling. "My momma raised me in church."

Marsha Brock also raised Tramaine, Kenny, 28, and Phyllis, 26, by herself after she divorced Felix Gardner (who has not remained involved in Tramaine's life) when her youngest son was in elementary school. Kenny, a pharmacy technician, and Phyllis, who works with the disabled, still live in Long Beach.

For several years, Marsha had two jobs – she also worked with the disabled and was a housekeeper at a casino — which allowed her to realize a dream and buy a home. She said she was eventually prompted by God to drop her custodial job so she could attend more of her children's activities, which included Tramaine's high school football games.

"Having just that one paycheck wasn't always easy – there were tough times," Marsha said. "But I'm the parent God gave them. And I wanted to be the very best parent I could be."

As a child, Tramaine informed his mother he'd star in the NFL, and his dream didn't appear far-fetched shortly after high school. He earned first-team All-American honors as a sophomore at Mississippi Gulf Coast, a perennial junior college power, and selected Minnesota over offers from schools such as South Carolina and Louisville.

At Minnesota, he played safety and ranked third on the team in tackles in 2008, but became academically ineligible following the season. Brock planned to regain his eligibility and play as a senior, but says he sensed the coaching staff had other plans.

"Once I got suspended, I think they just didn't want to deal with me any more after that," he said.

His academic issues led him to Belhaven in Jackson, Miss., where some of his former junior college teammates were playing and his then-girlfriend was attending Jackson State.

With his transfer, Brock moved from college football's big time to its backwoods. Belhaven's practice field is about 20 yards shorter than regulation and the team walks to games at nearby H.T. Newell Field. In Brock's senior season, they bused to all road games, which included treks to Montgomery, W.V., (750 miles) and Jackson, Tenn. (450 miles).

Brock said the step down in class wasn't an issue since he wasn't far removed his junior-college days, which featured similarly spartan facilities. Indeed, any concerns Blazers coach Joe Thrasher had about the Division I transfer adjusting to small-college ball quickly evaporated.

"If I had just one word to describe Tramaine it would be humble," Thrasher said. "He came here to a small NAIA school from Minnesota. You expect him to have a chip on his shoulder and he never did. Talk about being driven, he'd say 'Coach, the NFL is the goal and I'm going to do it.'

"I cannot adequately articulate how he embraced his one year here. He wanted to work every single day, was coachable and made his teammates better. He saw this as an opportunity and he made the most of it."

After leaving Belhaven, Brock received scant interest after the 2010 NFL draft. Two teams offered him a tryout, but his lone contract offer came from the 49ers. Brock's signing bonus was close to \$250 after taxes.

"It was nothing at all," Brock said. "I couldn't buy a pair of Jordans with it. But I didn't really look at that at the time. I was just happy to be here and to get a chance."

Given that opportunity, Brock became the first undrafted rookie to make the 49ers' opening-day roster in five seasons, and he did so thanks to a blend of athleticism and attitude. Niners general manager Trent Baalke believes a key to Brock's unlikely success is based partly on his swagger.

"He's a very, very confident young man and the NFL stage, even coming from Belhaven, wasn't too big for him," Baalke said. "He acted like he belonged early on his career, but he was always very respectful. These small-school guys that come in not only have to prove they belong physically, they also prove they belong from a confidence standpoint. With T Brock, you knew early on that wasn't going to be a problem."

Three years later, Brock, in the midst of his breakout season, is careful to keep his confidence properly corralled. Before the Texans' game two weeks ago, he prayed in the locker room for humility. Then, on the game's third play, he returned an interception 18 yards for a touchdown to set the tone in a 34-3 win.

In Long Beach, Miss., Marsha Brock, who was watching the game with a host of family and friends, was part of a shake-the-floorboards family room celebration.

Did she ever doubt Tramaine would star on such a big stage? Marsha laughed.

She's always had faith.

K Phil Dawson Feature Story

A kicker for all conditions: 49ers' Dawson has weathered it all

By Eric Branch, San Francisco Chronicle

According to Weather.com, here's Thursday's forecast for San Francisco, where the 49ers will host Denver in their preseason opener: high of 58, low of 54, 10 percent chance of rain and winds blowing from the west at 8 to 13 miles per hour.

But Phil Dawson already knew that.

The 49ers placekicker is a weather-web-site wonk after spending the first 14 seasons of his career kicking in Cleveland's inclement weather. Given the nature of his job, and his previous place of employment, he's well-versed on late-game pressure and barometric pressure.

Does he have a favorite weather app? Dawson smiled. Trust just one source? Please. Dawson, 38, routinely mines data from weather.com, AccuWeather.com and WeatherBug.com.

"I'm pretty psycho, I've got to admit," he said. "It's a borderline problem."

Dawson's history in wind, sleet and horizontal-blowing snow became relevant when he signed with the 49ers in March. Dawson's new home stadium, Candlestick Park, is known for its swirling winds that mess with field-goal attempts, and kickers' heads.

But Dawson has been there. Endured that. He's played 204 of his 215 career games outdoors, with 108 coming at the Browns stadium, which is perched on the shores of blustery Lake Erie.

Dawson has played 12 percent of his career games in Cleveland in December. The average forecast for the city in the final month of the year: High of 30.9 degrees with 12-mile-per-hour winds and .38 inches of snow fall (that's from climate-zone.com, Phil).

In Cleveland's 8-0 win against Buffalo on Dec. 16, 2007, Dawson drilled both of his field-goal attempts, from 35 and 49 yards. Big deal? The game was played in what the Associated Press termed "blizzard-like conditions better suited for the Iditarod sled-dog race." With winds gusting up to 40 miles per hour, Dawson aimed comically left and sliced his 49-yarder over the goal post.

Despite consistently weathering less-than-ideal conditions, Dawson ranks ninth in NFL history in field-goal percentage (84.0) and third in percentage from 50-plus yards (70.6). Seventeen months removed from his 40th birthday, he's improving with age: He ranked second in the NFL in field-goal percentage (93.5) in 2012 en route to his first Pro Bowl and has drilled 14 of 15 attempts from 50-plus yards since 2011.

The 49ers believe they've upgraded after six-time Pro Bowler David Akers, 38, who was cut in March, endured his worst season in 2012. Dawson has missed 14 attempts (93 of 107) since 2009, one more than Akers missed in last year's final 14 regular-season games.

Given his sustained success, Dawson is optimistic he can handle the inevitable surprises during the 49ers' final season at The Stick.

"I think those experiences can only help, but they're no guarantee," Dawson said. "So I've still got to put the work in. I've got to wear out Weather.com like I always do trying to figure out hourly forecasts and wind directions. Has it rained that week? Is the field going to be soft? Is it going to be firm? All that kind of stuff. I've got to do my homework."

Dawson did some advance Stick scouting in the offseason, visiting the stadium several times to get more acquainted after only playing two career games in San Francisco. In 2003, Dawson missed his only

attempt, a 48-yarder, at Candlestick. In 2011, he made his only kick, a 52-yarder. Not surprisingly, Dawson recalls that he kicked in ideal conditions during his previous visits to the stadium.

"The weather's been perfect," Dawson said. "I'm still holding out hope that I'm bringing that with me. Lord knows I've played in rough stuff elsewhere."

Dawson has also endured rough seasons, from a team perspective. He's appeared in just one postseason game and the 49ers' recent success was alluring when he weighed his free-agent options.

Now, the weather wonk who has kicked in all elements is eager to experience playoff conditions for the first time since 2003.

"I'm more looking forward now to kicks that are more team-centered, rather than personal accomplishments," Dawson said. "It's been communicated to me that's why I'm here."

RB Anthony Dixon Feature Story

Dixon a father figure for brothers

By Casey Pratt, CSNBayArea.com

Stories about athletes going from homeless to the pros are few and far between. However, in the Dixon household, it has become a common occurrence.

San Francisco 49ers running back Anthony Dixon helped pave the way.

When he was a kid growing up in Terry, Miss., he had to help raise his three brothers, because his mom, Velma, was forced to work three jobs after a divorce left her with no child support.

Anthony, 25, the oldest brother, was a father figure for his younger brothers, Antwon, 24, Rashun, 22, and Deshun, 21. He apparently did a great job.

Currently, Rashun is an outfielder with the Stockton Ports in the Oakland Athletics organization, Deshun is an outfielder in the Tampa Bay Rays organization, and Antwon played football at Midwestern State University.

With a tough upbringing now behind them, the Dixons find the challenges presented on the field of play simple to conquer.

Based on how bumpy the road was for the brothers, it's amazing that two of them play professional ball so close to each other — especially when considering the fact they play different sports.

"Oh man, it's the best," Anthony said of playing so close to his brother Rashun. "Every time he has a game close by I attend and try to be one of his loudest and biggest supporters in the stands. I know how tough it is to be out there on the road by himself and out there trying to make something of himself."

Rashun stays in Northern California in the baseball offseason and gets to see almost all of his older brother's games with the 49ers in person. They encourage each other, but it's the way they competed and pushed one another that kept them going during the hard times.

That hasn't changed. When asked, each of the Northern California based brothers claimed to be the best athlete in the family. Technically, it's still possible that Rashun could end up playing football to prove it. He has eligibility remaining at Mississippi State if he wants to put the pads back on. It's up to Rashun, because there's no chance Anthony is stepping in a batter's box any time soon.

"Rashun was a good football player," the elder Dixon said. "I feel like he could come out here and dominate. If he ever wanted to put the baseball bat down, I definitely feel he could make the transition."

From homeless to sports heroes. The Dixon bros. are a true example of the American Dream. Their story proves that almost anything is possible if you put your mind to it.

"It was a struggle, but it made us stronger," Anthony Dixon said. "We are definitely stronger for it today."

DL Glenn Dorsey Feature Story

Has Glenn Dorsey shed the bust label?

By Jeff Fedotin, NationalFootballPost.com

After being considered the best defensive player in the 2008 NFL Draft and someone who would anchor the Chiefs defense for years, Glenn Dorsey was deemed a disappointment by many.

The Chiefs did not re-sign their former fifth overall pick, who recorded just four sacks in five years with Kansas City.

But the 49ers snapped him up as a free agent during the offseason, and he seems to finally have found a nice fit.

"I've got all day to talk about Glenn Dorsey," beamed 49ers defensive line coach Jim Tomsula during a conversation with NFP. "Glenn is doing just a tremendous job."

Dorsey's "tremendous" play is all the more impressive, considering the adjustments he's had to make during his six year-career, which now finds him at nose tackle.

Drafted by the Chiefs in the Herm Edwards regime as a penetrating defensive tackle for the Tampa-2, 4-3 defense in the mold of Tommie Harris or Warren Sapp, Dorsey was then moved to defensive end in 2009 when Todd Haley and then Romeo Crennel installed the 3-4 defense used by the Patriots.

During his rookie season, Dorsey had just one sack despite starting 16 games as the three-technique tackle, lining up on the guard's outside shoulder. After moving to defensive end in a 3-4 — where, granted, sacks are not the best measurable to evaluate a defensive lineman — he collected just three more over the next four seasons while never really becoming a run stuffer either.

After nose tackle Ian Williams broke his ankle in Week 2, Dorsey became San Francisco's starting NT, a new role where he goes against the center.

"(It's) drastically different than what he was doing," Tomsula said. "This is a new schematic, new techniques and a position change for him."

At the listed figure of 6-1, 297, Dorsey seems small for the nose tackle position, which is typified by players like 300-pound behemoths, Casey Hampton and Vince Wilfork.

But for their scheme, the 49ers want defensive linemen who can move, and Dorsey, who has started six games for San Francisco, has the requisite lower body strength and can play with excellent bend and leverage.

"We play the nose guard position differently," Tomsula said. "The only fat guy I want in there is me."

Williams is just 6-1 and 307 pounds. Now with the Colts, Ricky Jean Francois, a LSU product like Dorsey, played some nose last year despite being 6-3 and 297 pounds.

Dorsey's success as an undersized nose — where he already has matched his career-high of two sacks — begs the question why Kansas City didn't use him as such instead of as a 3-4 defensive end where his role was to clog traffic rather than penetrate and wreak havoc up the field.

When pressed, Tomsula shrewdly sidestepped that hornet's nest of a question, instead answering respectfully.

"I thought Glenn played at a high level for the Kansas City Chiefs. I thought he did a nice job within the scheme," Tomsula said. "He did exactly what they asked him to do."

Although using Dorsey at nose instead of Kelly Gregg, Amon Gordon or Ron Edwards potentially could have elevated a Kansas City team that amassed just 23 wins from 2009 to 2012, the point is now moot.

Kansas City has found a very good one in 6-3, 346-pound Dontari Poe, who has 4.5 sacks in his second year.

With San Francisco, Dorsey has accelerated his transition to nose because of his work ethic, which Tomsula lauded.

When Tomsula picked up Dorsey at the airport for his free agent visit, they drove to the 49ers facility, passionately talked technique and walked the field, going over football schemes until about 3 a.m.

"He has just worked tirelessly," Tomsula said. "(He's) just a guy who's really excited about football."

In addition to Dorsey's athleticism and enthusiasm, he is bolstered by a scrappy, blue-collar but talented line, including Justin Smith, Ray McDonald, Demarcus Dobbs and Tony Jerod-Eddie, on one of the NFL's best defenses.

"I have the best coaching job in football," Tomsula said.

As part of his job, Tomusla has enjoyed working with Dorsey and overseeing the transition of a 28-year-old who may be on the cusp of fulfilling his potential.

"There's so much room to continue to grow," Tomsula said.

RB Frank Gore Feature Story

Gore is older, wiser, still an elite back in 9th season

By Ron Kroichick, San Francisco Chronicle

Frank Gore wore a gray, hooded 49ers sweatshirt and a weary look on his face. He slowly walked through the locker room one day last week, moving with the deliberate gait of an old, creaky man.

Don't be fooled.

The 49ers take a four-game winning streak into Sunday's matchup with Jacksonville in London, fueled in part by their ageless and relentless running back. Gore reached an impressive milestone Oct. 13 against Arizona, surpassing 2,000 carries for his career.

He keeps getting the ball because he keeps cranking out yardage. Gore leads the NFL with 487 yards rushing over the past five weeks, a testament to his staying power at age 30. He also leads the league this season in runs of 20 yards or longer, with seven.

At least one former 49ers running back noticed.

"Frank doesn't play like he's hungry - he plays like he's starving," Roger Craig said in a phone interview. "He runs with a lot of tenacity and resilience."

Those traits are pushing Gore into an elite neighborhood. He stands No. 32 on the all-time list with 9,386 yards rushing; he needs only 22 more to pass Hall of Famer Earl Campbell.

Among active running backs, only Steven Jackson has gained more yards and carried the ball more times than Gore.

Craig spent 11 years in the NFL and had 1,991 carries (Gore also passed him on the all-time list Oct. 13), so he knows something about longevity at the position. Craig still lives in the Bay Area, follows the 49ers and closely watches the way Gore burrows through the slimmest of openings.

That running style helps explain how he's avoided catastrophic injuries throughout his pro career.

"He's not a big target, so you don't get a good clean shot on him," Craig said. "He stays low and his shoulders are always squared. Any time a running back keeps his shoulders squared, he protects himself and doesn't take really vicious hits.

"Frank is smart, he's patient and he knows how to use his blocks. A lot of running backs don't set up their blocks - they just run through the hole. Frank has a knack for setting up his blocks, and he's patient enough to hit the hole at full speed while staying really low."

Craig, in some ways, connects the generations of NFL running backs. He broke into the league with the 49ers in 1983, at a time when Walter Payton had established himself as the game's premier player at the position.

Payton also established one way for running backs to weather the weekly punishment: Hit force with force, as Craig put it.

That was the advice Payton gave Craig when they played together in the Pro Bowl after the 1985 season. More than two decades later, Craig passed along the same advice to Gore soon after he joined the 49ers.

Gore listened. Even now, after all these years, he initiates contact as often as he absorbs it.

"Those two guys really have one thing in common - they attack the defense," said 49ers running backs coach Tom Rathman, who blocked for Craig and now coaches Gore. "Both guys take the game to the defense instead of letting the game come to them. You've got longevity if you do it that way."

Gore has discovered another, uncommon ingredient to longevity: boxing. He incorporated that into his offseason training program two or three years ago, working out at Undisputed Boxing Gym in San Carlos and also at a gym in his hometown of Miami.

No, he doesn't take punches to the head. Gore works with mitts and bags and does a variety of drills. Rathman thinks it's helped Gore with his endurance, footwork and reactions.

"It's a different kind of conditioning - constantly moving, having your hands up, moving for three minutes and then resting for 30 seconds," Gore said. "Sometimes, between (football) plays, you see a lot of guys huffing and puffing. And I'm just breathing slowly. Boxing helps me with my breathing."

Gore has evolved in other ways, too. As recently as 2009, when Rathman rejoined the 49ers for his second stint as an assistant coach, Gore hated skipping even a single play - not only in games but also in practice.

His work ethic and sense of duty were admirable, but they weren't the wisest ways to extend his career.

Now 30, Gore understands the value of occasional rest. He's smarter than he was at 22 or 23, and he knows the 49ers have other capable running backs in Kendall Hunter and Anthony Dixon.

So Gore no longer demands or expects to shoulder the burden alone. He no longers views taking a play off as a sign of weakness.

"If he gets tired, he'll pull himself out of the game for a play or two," Craig said. "He's more mature now and understands he can't run every play. That's what I like about him - he listens. He's not beating himself up as much as he did early in his career."

Gore and Craig trade text messages occasionally, and Gore also talks to Hall of Famer Marshall Faulk, now an NFL Network analyst. Faulk had 2,836 carries in his 12-year career, putting him No. 15 on the all-time list.

Ever so steadily, Gore is climbing that list. He should soon pass Ahman Green and Earnest Byner. If he continues at his current pace of 18 carries per game, Gore also will pass Terry Allen, Shaun Alexander and Campbell by season's end.

It's nice company for a running back whose bruising, blue-collar style seldom attracts national headlines. But 2,000-plus carries speaks loudly about Gore's durability, production and perseverance.

"I didn't know I had that many," he said, smiling. "That's a lot, man."

RB Frank Gore Feature Story

49ers' Frank Gore hungrier than ever

By Cam Inman, San Jose Mercury News

Frank Gore got mad at the television last week at the 49ers' team hotel. Replays of Super Bowl XLVII appeared, and Gore's anger returned over a lost Lombardi Trophy.

The next day, after his first practice of training camp, Gore adamantly staked his claim for 2013.

"I respect all my guys here. I'm glad they push me," Gore began. "But I'm being real: I train like I still want to be 'The Man.' I really do.

"I'm not ready to pass the baton yet."

Overshadowed amidst the emergence of quarterback Colin Kaepernick's, Gore isn't about to minimize his impact on another Super Bowl run. Nor is he giving up the copyright to run behind an elite offensive line.

"That's what makes him great," right tackle Anthony Davis said. "If you look at him on the field, he looks like a rookie. Coaches have to pull him out of drills. He's trying to impress himself."

Eight years after arriving as a third-round gamble with surgically repaired knees, Gore's passion for football burns like an eternal flame inside his 5-foot-9 cauldron.

His constant search for validation could stop easily at the 49ers' record book, where he holds all major rushing records: 8,839 yards, 1,911 carries and 51 touchdowns.

But Gore knows how 30-year-old tailbacks are discriminately viewed, and he just hit that so-called age barrier May 14.

"People like to say what happens at 30," Hall of Fame running back Marshall Faulk said. "He'll find out. It has nothing to do with skills. It's the nature of the position.

"A boxer can take only so many punches, a tire has only so much tread. It's about being prepared for it."

Outside of conditioning in the 49ers offseason program — an undisclosed injury kept him out of team drills — Gore also worked out in his native south Florida with personal trainers, including Pete Bommarito and Terek Maddox.

"You look at it and you get angry, especially when you feel like you were the better team," Gore said. "As long as we keep that bitter taste in our mouth and keep working, hopefully we get back and win it this time."

Gore nearly won it for the 49ers last time, only to see the Ravens escape with a 34-31 win.

His 33-yard run out of the pistol formation put the 49ers at the Ravens' 7-yard line with 2:31 remaining. It was his final carry of the season. The only man between him and a Super Bowl-winning, legacy-defining touchdown was linebacker Dannell Ellerbe, who ran Gore out of bounds.

Gore (19 carries, 110 yards, one touchdown) initially thought he could have cut back to score. But upon watching replays later, he's convinced Ellerbe took a perfect angle. Four plays — and three incompletions — later, the 49ers got no closer than the 5-yard line.

"Yeah, I wish I could have scored it," Gore said. "But it's not just that. There are some plays on the goal line, like the last play. I wish I would have read the defense better, then stepped back inside (to block) and help Kap get a better throw."

Hurried up the middle, Kaepernick's fourth-down pass fell incomplete to Michael Crabtree, sealing the 49ers' first Super Bowl loss in six trips.

Blocking is what's separated Gore from most tailbacks. Last season, he smothered Bears linebacker Lance Briggs on a goal-line, blitz pick-up. But the block — the play — most admired by running backs coach Tom Rathman came two weeks later, when Gore threw a cut block that sprung Kaepernick for a 50-yard run in St. Louis.

As Gore returns for a ninth season, it's worth noting Rathman played in nine (1986-93 49ers, 1994 Raiders) before his body told him to retire. (Gore's contract runs through 2014.)

"He's still got some youth left in him," Rathman said of Gore. "Look at him when he runs. He still has the same moves as he's always had. He's a tremendous football player with great passion and desire to be one of the best."

Faulk, who played until he was 32, is also proud of Gore's mindset. But Faulk expects Gore's workload to diminish, in part from the offense's use of read-option plays.

"It took him time to adjust to that (last season)," Faulk said. "Frank is like me — old school, where you line up and want to know if you're getting the ball."

Gore's main understudies, Kendall Hunter and LaMichael James, provided relief last season while Gore raced for 1,214 yards and eight touchdowns, the second-highest marks of his career.

The proverbial baton, however, remains firmly in Gore's grasp. Hunter is coming off an Achilles tear. James is learning the pro game after debuting just last December. And Marcus Lattimore, this year's third-round draft gamble, may not play until next season because of his surgically repaired knees.

"Everyone wants (Gore) to be the man," receiver Kyle Williams said. "No one is going to take that from him."

Eight years ago, Gore reported to camp as Kevan Barlow's understudy, a scenario that came to Gore's mind last season when Kaepernick waited behind Alex Smith.

"Even though Alex was the man, he wanted to play," Gore said of Kaepernick. "He reminded me of my rookie year. It's never wrong to think you're better than the guy. He always wanted to play.

"I remember telling him the week of the (Oct. 7) Buffalo game: 'Just keep working. You'll get your shot.' It eventually happened, and he took advantage of it."

So has Gore.

RB Frank Gore Feature Story

Remarkably resilient Gore getting better with age in San Francisco By Jim Trotter, Sl.com

For obvious reasons, we spent much of the season marveling at the freakish recuperative powers of Vikings running back Adrian Peterson, who made a serious run at the single-season rushing record despite being less than a year removed from major reconstructive knee surgery. If there were a lifetime award for playing at a high level after overcoming or playing through significant injuries, however, San Francisco running back Frank Gore might win hands down.

He tore the anterior cruciate ligament in his left knee during spring ball following a solid freshman season at the University of Miami, but was back on the practice field late that fall. The next year he tore the ACL in his right knee, but returned to run for more than 1,000 yards the following season. Since entering the NFL in 2005 as a third-round choice, he has suffered abdominal strains, ankle and shoulder sprains, a hip pointer, a broken hand and bruised ribs, among other things. Yet he has missed an average of just under 1.5 games a season the last seven years.

His resiliency is largely due to genetics and toughness, but there is an ample dose of passion in the recipe. It might not be as public as a Ray Lewis pre-game dance or speech, but it's obvious behind the closed doors of the locker room, where the soft-spoken 5-foot-9, 217-pound veteran has been known to cry at his locker after losses, or on the practice field, where during training camp in 2007 coaches had to hide his helmet because he kept sneaking onto to the practice field despite having a broken hand.

Gore was so upset with what his coaches had done that his emotions fluctuated between anger and disappointment. Never mind that he was the franchise back who had just signed a \$28 million extension. His love for the game is deeper than a Langston Hughes poem.

"He was legitimately upset, down on himself, teary-eyed, mad that he's not out here practicing with us," quarterback Alex Smith said at the time.

His passion has not dissipated five seasons later. If anything it's increased, because the 49ers can advance to their first Super Bowl since the 1994 season with a win Sunday in Atlanta. They were in the same position a year ago, but lost in overtime to the visiting Giants. For Gore, the defeat hurt more than any injury he had ever experienced. If the redness in his eyes last January didn't say so, the smile on his face last Saturday after beating the Packers did.

Making that moment sweeter Saturday was Gore's ability to play through injuries. Neither he nor the team would discuss his ailment, but doctors hovered around him in the locker room and led him away for examination shortly after the media were allowed in. He returned later and said he was fine, but with Gore you never know, because he's always there when the 49ers need him.

"It's truly remarkable," says Broncos great Terrell Davis, whose career was cut short by a knee injury. "Guys typically don't come back to be the same player after that type of knee injury, and you definitely don't see many bounce back and have the type of career that Frank is having. When he had his second injury, I'm sure people wrote him off and said his career is over, or maybe he'd be just an average back at the next level. Now he's one of the top three backs in this league."

Gore turned 29 last May, which is typically the age when running backs start slowing down. But this season he ran for 1,214 yards and eight touchdowns, the rushing total the second-most in his career, and the touchdowns tying for second-most. His 8,231 yards rushing over the last seven seasons trail only Peterson (8,849) and Steven Jackson (8,416). To him, age truly is just a number. Against the Packers last week he got stronger as the game progressed, gaining 73 of his 119 yards in the final one-plus quarters.

"I've known Frank since we were little kids in Miami," says Lions linebacker Stephen Tulloch. "We played against each other in Little League, high school and college. I have more respect for him now than ever. To tear his ACL in two different legs, to lose his mother to [kidney disease], to face the injuries he's faced as a pro -- he just stays so positive and works so hard. We train together in the offseason, and he goes twice a day. He's just what you'd expect from an All-Pro."

Gore is one of the game's most complete backs, a threat as a runner and a receiver and unflinching as a protector. His football IQ is among the highest on the team, which is a testament to not only him but also position coach Tom Rathman, who got him to see the game as a quarterback does. That was invaluable, because it allowed Gore to recognize the stress points in the defense and to see where the holes and crevices would be before the snap. Not that he needed the advantage.

His vision and balance already make him a monster to bring down. He also runs low behind his pads and has the power and burst to break tackles or slip through small openings. His breakaway speed isn't what it was early in his career, and he has had to learn to be more patient with his reads after the 49ers began using more option-like zone reads with Colin Kaepernick at quarterback instead of Smith. But when it's time to deliver, he's always there.

Part of it stems from conversations he used to have with wideout Isaac Bruce, who spent two years with the Niners before retiring in his mid-30s. "He told me when I hit 28, 29, everyone was going to tell me that I'm supposed to decline," Gore says. "But he always told me, 'Don't ever listen to them. As long as you train hard, put the right stuff in your body, go out there and practice hard, you can do whatever you want to do.' Ever since he told me that, I never listen to the statistics of a running back. I know that from this point on in my career, I'm going to hear that every year, every year. As long as God blesses me in the morning to get up and work hard, I'm going to take advantage of it."

That means seeing a "muscle doctor" and massage therapist on Monday when his body is hurting. It means more therapy on Tuesday or Thursday, if necessary. It means laser therapy to help heal his soft-tissue injuries. And it means a visit with the chiropractor on Friday.

With age comes wisdom, which is why Gore now says he sees his knee injuries in college as a blessing. "I was always a hard worker, but when I was younger I didn't have to put the extra work in like some of the other guys," he says. "I'm happy that God made things happen the way that they happened because I probably would have left school real early, with my mind not right, and been a top-five, top-10 pick, not ready for that. I would have probably been hanging around the wrong guys, who were behind me just because of what I was doing.

"But when things started happening to me [from an injury standpoint] I kind of saw who my real friends were," he continues. "I'm glad God put me through that. It made me even hungrier to get back to something that I love to do. Third-round pick, looking at the other guys who I felt weren't better than me that went before me -- it always gave me something to push toward."

His primary goal used to be finishing with more career rushing yards than the running backs selected ahead of him in 2005: first-round picks Ronnie Brown, Cedric Benson and Cadillac Williams, and second-rounders J.J. Arrington and Eric Shelton. He not only has done that -- his 8,839 yards are 2,822 more than Benson -- but his six seasons of at least 1,000 yards rushing are equal to the combined total of the aforementioned five.

"The turnover at that position is so great because there's always somebody younger to take your job, so really it's a remarkable story what Frank has done," says Cardinals guard Adam Snyder, who teamed with Gore from 2005-11. "I can remember being in college and I saw the story on Frank on ESPN. I just remember thinking, 'Wow! What a story.' To have both knees blown out and still be drafted -- and that highly -- for me he's an inspiration, he really is. To just have the drive to keep going, most guys would have probably given up. But he doesn't know what that means. He's incredible."

G Mike Iupati Feature Story

All-Pro lupati aims to get even better

By Matt Maiocco, CSNBayArea.com

Mike lupati is the 49ers' quiet superstar.

Many others get the high-profile endorsement deals and camera time, but the 49ers' left guard has become every bit the NFL standout at his position as Patrick Willis, Justin Smith, Aldon Smith, Colin Kaepernick, Frank Gore and Vernon Davis.

lupati just goes about his business without much fanfare. In his third NFL season, lupati was a big reason the 49ers averaged 5.6 yards a carry on their 213 rushing attempts to the left side a year ago. He earned his first selection to the Pro Bowl and was chosen as a first-team All-Pro.

But the soft-spoken lupati does not get too carried away with the national recognition he received as a result of last season.

"Mostly, I want to win," he said. "Personally, I want to be better than what I was last year. It's not about accolades. It's about improving my technique and getting better every snap."

lupati, an imposing 6-foot-5, 331 pounds, is known as a punishing force in the run game. But defensive linemen and linebackers are not the only things he hits hard. He is among a group of veteran players coach Jim Harbaugh said sets the tone for the entire team with maniacal workout habits.

"Mike lupati is one of those guys who just hits it hard," Harbaugh said. "(He's) here in the morning along with all the other guys who hit it hard, hit it every day and come in extra. Mike's one of those morning guys.

"He's a 'Be-about-it guy' not a 'Talk-about-it kind of a player,' which is universally respected in the locker room. A strong, tough man."

He was plenty good when he arrived on the scene as the 49ers' No. 17 overall pick in the 2010 draft. Iupati mostly relied on brute force, but his work with offensive line coach Mike Solari helped him nail down the Week 1 starting job.

As he enters his fourth NFL season, lupati has made every start in his career. Solari has been there every step. This will be his third season getting instruction from Tim Drevno, who shares the offensive line responsibilities with Solari. Former Washington State coach Paul Wulff is in his second year as senior offensive assistant with a focus on line play.

"The technique was there, but it's not as good as now," lupati said of his rookie season. "I'm learning a lot from coach Solari and the offensive line staff -- Drevno, Wulff -- they're the ones who teach you everything, day in and day out. You just have to listen and absorb everything, and then execute it on the field."

The 49ers developed one of the best offensive lines in the NFL a year ago. And most of the group has a chance to remain together for a while.

Pro Bowl left tackle Joe Staley, who combines with lupati to provide the 49ers with perhaps the best left side in the NFL, is signed through 2017. Right guard Alex Boone has three seasons remaining on his contract. And right tackle Anthony Davis, who was chosen six spots ahead of lupati in the 2010 draft, signed a contract extension in April that averages more than \$6.5 million annually through 2019.

lupati, 26, is one of several young 49ers players in line for big second contracts. lupati, Kaepernick, Aldon Smith and Michael Crabtree are signed through the 2014 season.

lupati could become among the highest-paid guard in the NFL with his next contract. Currently, Tampa Bay's Carl Nicks averages \$9.5 million annually, while New England's Logan Mankins and New Orleans' Jahri Evans average \$8.5 million and \$8.1 million per season.

There has been no significant progress toward an extension, and it's possible serious talks will not resume until after the season. Iupati made it clear he wants to remain with the 49ers for a long time.

But in the meantime, he said he tries not to think about his future beyond this season.

"I don't know," he said. "I have one more year (after the current season) left on my contract, and all I'm going to do is play my heart out and we'll see from there.

"I don't want to think about it and something doesn't go right, and this and that. I just play football."

QB Colin Kaepernick Feature Story

Hard work keeps Kaepernick ahead of the game

By Scott Ostler, San Francisco Chronicle

A cloud of skunk spray wafts across the players' deserted parking lot, above which looms the 49ers' embryonic stadium.

Skunks don't do daylight, so yes, it's very early, a few minutes before 6, Wednesday morning. The first shift of stadium-construction workers hasn't yet fired up its equipment, so the scene is quiet. Players are not required to report for work until 8:45.

I was in Indianapolis over the weekend covering the Raiders-Colts and read an excellent profile in the Indianapolis Star on Andrew Luck, painting him as the un-celebrity quarterback.

The article quotes an Advertising Age reporter and sports-business expert, Michael McCarthy, on Luck turning down millions of dollars of offseason endorsement deals.

"He decided he didn't want to take the focus off football," McCarthy said. "If you're the 49ers, you have to ask yourself if you want Colin Kaepernick running all over the place and shooting commercials in the offseason. If you're the Redskins, do you want RGIII doing the same thing? For the most part, teams don't want their players distracted."

I pause here to give 49ers players and coaches a moment to wipe away tears of laughter.

On this, a typical morning, the only thing that might distract Colin Kaepernick from his mission might be a skunk waddling in front of his car as he swings into the driveway.

At exactly 6:01, Kaepernick's car glides into the empty lot and into the parking space nearest the entry gate. Wearing a knit cap and sweatshirt, Kaepernick hops quickly out of the car.

My plan is to say hi and ask him a couple questions, but Kaepernick slips through the gate like a spy and is gone. Elusive even in a parking lot.

Sunup is exactly 46 minutes away, but the lot is brightly lit. A few minutes later, I sneak a peek into the team's giant workout barn, also brightly lit, and Kaepernick is pounding a Stairmaster into submission.

That's your Hollywood quarterback, 49ers fans: always seeking the spotlight.

Let me make it clear that Kaepernick almost surely will frown when he learns a newspaper man staked out his arrival, like a skulking paparazzi, to verify reports of his early-birding. Kaepernick has been asked about it and always deflects the questions into praise for all his teammates.

The chronic early arrival is not designed to impress, is not an act of one-upsmanship over his teammates, although (again, I'm guessing) Kaepernick wouldn't mind if he were to inspire teammates to seek a slightly higher training gear.

And, in fact, he does.

Frank Gore, relentless footballer, tools into the players' lot at 6:32, beating the sun but not the Favored Son.

"I'm trying to beat Kaepernick," Gore tells me a couple of hours later. "I believe in 'First man here, last man to leave, best results.' "

Why arrive early?

"You get to do the extra stuff."

Did Gore ever beat Kaepernick to work?

"Tie a couple of times," Gore says with a smile, then adds, "I get Whitner."

Sure enough, safety Donte Whitner pulls into the lot at 6:48.

"I want to make sure I get my workout in," Whitner says later. "Really, I want to get my mind ready for the day."

Whitner adds, "Not too many people want to get up before 6. It means you are in bed early the night before."

During Wednesday's lunch break, Kaepernick does his weekly NFL mandated news conference in the locker room. I don't ask him about his work habits because I know I would get a nonanswer. For a celebrity quarterback, Kaepernick does not exert himself romancing the media. Many questions are greeted with mild discomfort, like when your dentist asks you if you've been flossing.

This is Kaepernick saying, I understand my media duty, but I'm here to work.

Does Kaepernick out-work Andrew Luck? That's like comparing apples and apples. Under the superficial differences - one guy is hip-hop, the other is uber-nerd - Luck and Kaepernick are practically twins.

Luck spent his offseason finishing his degree at Stanford. Kaepernick did a lot of Hollywooding, but they both worked like dogs on football.

Kaepernick always starts early.

"He's here when it's dark," says Mark Uyeyama, the 49ers' strength and conditioning coach.

Uyeyama takes care to salute the work ethic of all the players, but he gives a nod to the relentless nature of Kaepernick, whose conditioning, including plyometrics and other speed-enhancement work, is year-round.

"Kap's not gonna take down time," Uyeyama says. "He's just not."

The security guards at the entry gate say amen.

"He was here early every morning even on days when the other players weren't here," one of the guards says.

"He'll be out there doing crazy stuff," the other guard says. Running sprints in the dark. Pulling a weighted sled.

"Have you seen his abs?"

Not abs of tinsel, I would guess.

QB Colin Kaepernick Feature Story

Breaking the Mold

By Gwen Knapp, SportsOnEarth.com

Here is Colin Kaepernick posing with Michelle Obama a few weeks after the Super Bowl, both of them smooching a bicep in the quarterback's trademarked gesture. There he is on the cover of GQ, opening a leather jacket to reveal one of the tattoos that ignited a cultural conflagration. And there he is at the Country Music Awards; in a new Jaguar ad; in a tomato-red blazer and shades onstage at the ESPYs; at a Fourth of July party in a Miami Dolphins cap; in the buff for ESPN the Magazine's annual Body Issue.

This time last year, Kaepernick was invisible, sitting behind Alex Smith on the 49ers' depth chart while NFL pundits cooed over first-round rookies Andrew Luck and Robert Griffin III, apparently destined to become the quarterbacks of their generation. By mid-November, they had company, the kind that takes over the master bedroom and never leaves.

Kaepernick, a 2011 second-round draft pick, debuted as a starter on Monday Night Football, set a rushing record for quarterbacks with 181 yards in his first playoff game and ended the season just five yards from a winning touchdown in the Super Bowl. His No. 7 jersey soared to the top of the NFL sales chart during the spring. As the perks of instant fame began rolling in, so did predictable punditry concerns that his head would swell, and his teammates would be turned off.

Typically, an NFL player with only 10 starts on his resume cannot balance a celebrity circuit with the demands of growing in his job and maintaining his teammates' respect. In Kaepernick, however, we are looking at something of an original: a 25-year-old with deep wells of maturity about the things that matter and a healthy disregard for the things that don't; a quarterback who thinks, throws and runs with equal power; and a personality that ranges from teacher's pet to edgy fashionista.

"What can really be confusing to most people is that Colin is a very private, quiet kind of kid, and obviously, this summer it doesn't appear that that's the case," his father, Rick, said.

"But a lot of the things Colin did, he did at the request of his agents or the 49ers. And he got a great business degree from University of Nevada, where they taught him well. He understands what it is to market yourself."

Among the invitations he passed up was a night at the Grammy Awards, which took place a week after the 49ers lost the Super Bowl. Kaepernick had arranged to start training at CES Performance in Atlanta, and a glamorous event wouldn't deter him. He attended an industry party the night before the ceremony, then bailed out of Los Angeles.

"I was like 'Nooooo,'" his older brother, Kyle, said in mock exasperation. (He and his wife, Lindsay, ultimately went to the Country Music Awards with Colin.) "I think it was too close to the Super Bowl, and he just wasn't up for it. But could he have waited to get on the plane till Monday instead of Sunday? I think so, but he was: 'Nope, I've got to get to Atlanta to start working out.'"

A couple of months later, 49ers coach Jim Harbaugh uttered his lone skeptical remark about off-season excesses from Kaepernick. He worried about the guarterback's fondness for the weight room.

"It's something we've talked about," Harbaugh told CSN Bay Area. "'I don't want you getting too jacked-up, Colin.'"

After training-camp sessions this summer, as most of the 49ers dragged themselves off the field, Kaepernick routinely galloped toward the locker room, beating everyone there and beaming as he did it. In the spring, when the 49ers worked out together, one of the beat writers, Matt Barrows of the Sacramento Bee, noticed that a certain car always sat in the space closest to the entrance, an indicator

that the driver had been the first arrival. It was Kaepernick's white Jaguar, compensation from the most elite of his new sponsors.

He was repeating a pattern set at Pitman High School, where he'd race through the halls to get a seat up front in Amy Curd's pre-calculus class.

Curd has frequently told that story to reporters, making it difficult to fret over Kaepernick's staying power in the mentally challenging job of an NFL quarterback. How many sensational athletes turn an advanced placement math teacher into a go-to interview subject?

"Not only is he super-gifted physically, but he's very, very cerebral," 49ers left tackle Joe Staley said. "He is Tom Brady and Peyton Manning-smart with the athleticism of ... I don't know who to compare him to."

Focusing on only the physical gifts, some people have compared him to Michael Vick. But at this stage of his career, Vick did not have an accurate arm. His entire six seasons in Atlanta, he never completed more than 56.4 percent of his passes; Kaepernick completed 62.4 last year. Vick has also admitted he did not apply himself to studying the game. No one would accuse Kaepernick, the A student, of that.

"What I see, on top of all the talent, is football IQ," said ESPN analyst Ron Jaworski. "The ability to decode defenses, when he's at the top of his drop, to know where to go with the football. Now, is this every time? Absolutely not. But a guy as inexperienced as he is on the field, when I see grasp the concepts of the 49ers' offense, I think he has a really high football IQ."

Greg Roman, the 49ers' offensive coordinator, says that Kaepernick's study habits reinforce a gift for processing information.

"He's the kind of guy that once he sees something, it gets embedded," Roman said.

When Jaworski predicted two weeks ago on ESPN that Kaepernick "could be one of the greatest quarterbacks ever," the hyperbole police went on high alert. They skirted the "one of" phrase while chiding Jaworski for ignoring the small sample size of Kaepernick's skills.

Jaworski only said what became startlingly obvious over those 10 starts, adding the credentials of a former NFL quarterback to the observation. He saw the potential very early in Kaepernick's November debut against the Bears, replacing the concussed Smith. The first point of sale came on a 57-yard pass midway through the first quarter.

"The Kyle Williams corner route against a man-coverage press in the slot was a phenomenal throw, just a phenomenal throw," Jaworski said. "He read the coverage, anticipated the throw, threw him open, just a perfectly thrown ball and a perfect read."

The closest parallel to Kaepernick's development would be the arrival of Brady, who also became the starter early in his second season for a strong team that ended up in the Super Bowl. In 2001, Brady started 18 games for the Patriots, finished three with a passer rating over 100, came in below 70 six times, and didn't top 90 in any of his three postseason starts. In 10 starts, Kaepernick compiled a passer rating over 100 five times, hit a low of 72, and posted a rating over 90 in all three postseason games.

Remember: The passer rating discounts Kaepernick's 181 playoff rushing yards against an utterly flummoxed Green Bay and his 679 yards for the season.

Kaepernick balks at attempts to classify him as a running quarterback, and he pointedly told GQ that he had negative rushing yards in high school, mostly because his coaches did not want him to get hurt.

"I could just hear chainsaws, like someone was going to cut the franchise in half," his coach at Pitman, Brandon Harris, has said.

In this exhibition season, the 49ers' coaches limited him to just 40 snaps and 23 pass attempts, less than half of Peyton Manning's 54 attempts in his second preseason with the Broncos. Clearly, the coaches weren't worried about whether he had lost focus in the off-season.

"There's definitely something that really drives him to be great, to be successful," Harbaugh said. "We hand out a goal packet every year and guys list their individual goals and their team goals. Just for fun, I went back and looked at his goals from last year, and it was darn near verbatim what he achieved."

Asked to explain the goals, the coach followed a pattern of withholding specifics, a modus operandi the quarterback has adopted in his own formal media sessions.

In Harbaugh, an NFL quarterback for 15 years, Jaworski believes that Kaepernick has found something of a football soulmate. He is not alone in that opinion.

Immediately after he was drafted, Kaepernick and his parents, Rick and Teresa, drove the 100 miles from their Turlock home to the 49ers' complex. Colin would stay in the Bay Area and visit Harbaugh's home that night. "We were just hanging out to get to know each other," Kaepernick said. Before his parents departed, the coach

handed a phone number to Rick Kaepernick and asked him to call it. The next morning, he and Jack Harbaugh, Jim's father and a longtime college coach, spent about an hour talking.

"That was a lot of fun. We had some good discussions about Jim and Colin growing up and comparing the two and how competitive they are," Rick Kaepernick said. "I think the two of them are alike, a lot alike."

Friends and teammates argue that the pair's off-field personas diverge too greatly for anyone to confuse them. "Kap's got 400 pairs of shoes, Harbaugh's probably only got two," said a grinning Ricardo Lockette, a wide receiver who has roomed with the quarterback for most of the past two years. "Kap plans his clothes out every day, and Harbaugh wears the same thing all the time."

Lockette then smiled and added cheekily: "You know Kap has a lot of hats, right?" Ah yes, the Dolphins cap. The lamentations about its connotations became the dumbest controversy of the NFL offseason.

"Chalk it up to a slow time in the media cycle," Harbaugh said, spot-on in his dismissiveness. In his playing days, such an accessory would have been deemed traitorous. Then again, in his day, accessorizing wasn't much of a priority. The coach understands that Kaepernick is very much of his generation, and that the two can be miles apart in style and of one mind about football.

In a game or practice, they're apparently quite in sync. "If the tempo is just a little bit off, they both simultaneously get on everybody," guard Alex Boone said. "At this camp, not once has Kap missed a beat on anything."

As a lineman, Boone said, he appreciates that his young quarterback will ask the coaches to move a practice along to get the big guys off their feet sooner. Kaepernick also interceded when reporters surrounded center Jonathan Goodwin after a soggy night in New England led to four fumbled snaps. Crossing the locker room, Kaepernick told the media: "Don't ask Goody about it. It was my fault."

Kaepernick has established a pattern of meticulously showing gratitude to the people who take care of him. When his high school coach decided to leave Pitman to move closer to his ailing mother, Kaepernick appeared on stage at graduation ceremonies and brought Harris to tears with a surprise goodbye. The Grammys, he could skip. Not this.

After the draft, Kaepernick asked his parents to help him find a charitable organization that he could support. He wanted one devoted to children with heart defects, honoring the memory of two Kaepernick sons -- Lance and Kent -- who died shortly after birth. Still longing for a child to join Kyle and their

daughter, Devon, Rick and Teresa adopted Colin. The family moved to California a few years later and moved on as much as possible, but Colin didn't overlook his family's loss.

"When we would take the kids back to Wisconsin, we would always stop at the cemetery, but we never really dwelled on it," Rick Kaepernick said. "We just said 'These are your two brothers, and this is what they died of,' and we'd go back home and we didn't talk about it. So there were some tears from me and Teresa when he told us what he wanted to do."

The Kaepernicks chose Camp Taylor, based near Turlock, and the involvement bloomed beyond Colin's donations. Teresa recently spent a long weekend volunteering at a gathering for families of the ailing children.

Since Colin's quick ascent, his family has done a lot of storytelling on his behalf. The history was too big to cover in the quick interviews allowed during a football season: how a white family gained a biracial son; how he rebuffed MLB teams hoping to draft him as a pitcher in favor of the sport that yielded just one Division I scholarship offer; how he chose a tortoise destined to live a century and reach 115 pounds as his pet; how he always, always ended up being different and still fitting in anywhere he wanted, and why his tattoos did not make him, as a Sporting News columnist infamously wrote last year, "look like he just got paroled."

The columnist, David Whitely, now says he wishes he could take a mulligan on the piece, focusing on what Kaepernick's prominent body art means in an era when institutions like the military still restrict visibility of tats. "I would have dropped my usual lame satire," he said by e-mail, "and been far more serious and precise in attempting to make the point."

Kaepernick's parents stood up for him in USA Today, and plenty of people who knew the quarterback pointed out that the tattoos consisted largely of Bible verses. Their son responded wordlessly, pressing his facemask against his inked right bicep after a touchdown. Social-media users coined the term "Kaepernicking." The quarterback and his agents trademarked the term. The First Lady, now dethroned as the owner of America's most renowned biceps, struck the pose when Kaepernick joined her and several other athletes at an event promoting physical fitness in Chicago.

"It's ironic that the tattoo article actually ended up springboarding a lot of his opportunities after the season," his father said.

Kyle Kaepernick said his brother sometimes seemed taken aback by the extent of his new fame. The two went to a grocery store not far from their parents' home on Fathers' Day, and a mobbing ensued. "It's not like he went to LSU or Alabama, so he was used to all of it," Kyle said. "People knew who he was in Reno, but it was never like that." Lockette, the longtime roommate, said the two would try to devise disguises to get Kaepernick out of the house without creating a scene.

"He'd say 'You know, maybe nobody will recognize me if I just put some shades on," Lockette said. "I'm like 'OK, so if Obama walked into the mall and he put shades on, you think no one would recognize him?"

His family isn't quite so surprised. His brother and father both suspected that history and personality would make him a source of fascination.

"He never really fell into norm," his father said. "He would do the Punt, Pass and Kick (when he was young), and he'd win it every year. Then the last few years, he said, 'I don't want to do it anymore. Let someone else win it. I don't care."

Very soon, Rick Kaepernick wants to retreat from the stage and just enjoy being a dad to three successful children. (Kyle and Devon work at the Hilmar Cheese Co., where Rick is a vice president.) "Most of the story's been told," he said, "and I think it's time for us to get out of the spotlight and let the rest of it happen. When he's 40, it should make a really interesting book."

The family has been approached about a biography, he said, but declined for the same reason that Colin demurred when told that Jaworski had projected him as an all-time great.

"I'm very flattered by it," he said. "But at the same time, I haven't played a full season yet."

QB Colin Kaepernick Feature Story

49ers' Kaepernick is an uplifting presence

By Matt Barrows, Sacramento Bee

Anyone worried whether Colin Kaepernick's sudden celebrity has altered the 49ers' quarterback or turned him Hollywood-soft need only arrive at the team practice facility at, oh, 5:55 on any given morning.

There you'd find Kaepernick's white Jaguar sedan – recompense for one of the ads he shot this offseason – in the first stall of the parking lot and Kaepernick on a bench in the weight room. Or sprinting across the practice field. Or tethered, via a 10-foot chain, to a stack of 35-pound plates he's dragging across the turf.

Michael Wilhoite, a young reserve inside linebacker eager to stay on the squad last year, said he'd routinely arrive before sunrise intending to be the first player in the weight room. Instead, he'd find Kaepernick, then a backup to Alex Smith, had beaten him into the office.

"And it's the same situation this year," Wilhoite said. "You walk in and he's already drinking his protein shake. Because he's already done with his workout."

Kaepernick's fame hasn't dimmed his work ethic, and it hasn't changed his everyman appeal, either.

Coach Jim Harbaugh said he's never seen a quarterback who moves among different age groups, different cliques, different positions in the locker room like Kaepernick. That's what makes him a unique leader – he not only has everyone's respect, he has everyone's affection.

"You don't always see that, but I see that with Kap," Harbaugh said. "He's universally respected in the locker room and loved by his teammates. I guess I see that from the 25-to-35 demographic, too, buying jerseys. People relate to him. They like his company, they like being around him, and I've noticed that very much from our team."

Indeed, universality has become Kaepernick's signature.

His biological parents are biracial. He was adopted by a Midwest family who moved to California. He's a quarterback who's known as much for his running ability as his powerful right arm.

The notion his tattooed arms and torso make him appear thuggish – silly and old-fashioned when it was written in the Sporting News in November – seems even more absurd now after an offseason when advertisers approached him in droves. His body art literally has become a selling point.

Buttoned-up Jaguar shot a series of commercials with Kaepernick in its F-Type sports car in May. He also has deals with Nike, MusclePharm, Yahoo Fantasy Football and SK Energy, an energy drink created by rapper Curtis "50 Cent" Jackson.

His No. 7 jersey has been the league's top seller since April. And further evidence an inked-up athlete is no longer seen as menacing – he's wildly popular among children. Kaepernick found that out when he was mobbed by kids at an Xbox event in Corte Madera last month.

When nose tackle Ian Williams visited a Boys & Girls Club in his native Orlando, Fla., this offseason, the kids there politely asked about him, the hometown hero, but they really were interested whether Williams ever hung out with Kaepernick.

"It was, 'Do you know Kaepernick? I mean I like you, but I love Kap! I want his jersey!' " Williams said with a laugh.

Williams knows the quarterback quite well. He and Demarcus Dobbs, two undrafted defensive linemen in 2011, were part of Kaepernick's rookie class. They remain among his closest friends on the team, heading to his house to play video games or chatting about Kaepernick's favorite topic – sneakers.

"He'll walk off the practice field and he'll headbutt Justin (Smith) or Ray (McDonald)," Williams said. "He's still the same. He's still focused. He's a good guy. He's my boy."

Another indication Kaepernick doesn't feel his status and celebrity have put him above his mates: He anticipates repercussions from perhaps his most well-known offseason venture, the ESPN The Magazine cover from earlier this month in which tattoos are the only thing he's wearing.

So far, Kaepernick said, there have been no related hijinks. But he knows they're coming.

"I haven't had anything real bad yet," he said. "So I feel like they're plotting on me right now."

Wilhoite insists the quarterback has nothing to fear.

"No, I give him props," he said of the magazine shoot. "It takes a lot of guts to do that. He worked hard on his body, and he's always in the weight room. So I think everything he's getting right now he deserves."

QB Colin Kaepernick Feature Story

Colin Kaepernick 'Universally Respected'

By Taylor Price, 49ers.com

After 10 starts in the National Football League, Colin Kaepernick has become a popular figure in national news headlines, but even more so in the 49ers locker room.

"Kap is a diverse guy," Jim Harbaugh said on Thursday, the first day of San Francisco's training camp. "The coaches love him. The players love him. It's unique."

The 49ers coach believes Kaepernick was a respected player even before he took over the starting reigns last season in a dominant win over the Chicago Bears on "Monday Night Football," but it's only heightened based on the young quarterback's commitment and leadership in the team's offseason program.

"I see that with Kap," Harbaugh said. "He's universally respected and loved by his teammates. People relate to him. They like his company. They like being around him. I've noticed that very much from our team."

Harbaugh believes it's an important aspect for a quarterback to be revered by his teammates. He's noticed in the locker room and in the meal room. Kaepernick is never alone.

"For a leader to be effective, they've got to be followed by most of the group that he's leading," the 49ers coach added. "Colin Kaepernick definitely has that love and respect from his teammates."

Kaepernick agrees with his coach.

"I think it's very important," Kaepernick said. "If your players and teammates don't respect you, someone they can talk to or associate with, they're not going to follow you... they're not going play as hard for you."

National media recognition for the 25-year-old quarterback doesn't bother Harbaugh. The head coach sees no change in Kaepernick even with commercials, magazine covers and award shows under the 49ers quarterback's belt this offseason.

"Not going to be peel back the onion in every possible way, but he's a very diverse guy and very intelligent guy," Harbaugh said of Kaepernick's off the field activities in 2013. "He's got a lot of common sense. It's plus, plus across the board when you talk about the way he thinks, the way he operates. It's A-plus."

Kaepernick isn't worried about the attention from his off the field clothing commentary or appearances in the ESPN Body Issue.

Football is all that Kaepernick cares about, or cares to discuss.

"Football is football. I'm here to work," he said. "I'm here to make sure I get better."

Harbaugh only wants to see Kaepernick continue to improve each day of camp, just like the rest of the team.

"Make each day an accomplishment for our future," Harbaugh said repeatedly in opening camp press conference, stressing the importance of taking the team's NFC Championship defense one day at a time.

Kyle Williams also shared insight on what makes the 49ers quarterback so likable. Like many players on the roster, Kaepernick had to work his way into a prominent role. That fact, too, makes the 49ers quarterback universally admired.

"He's able to relate to all of us," said the 49ers wideout, who was removed from the PUP list and added to the active roster prior to the start of camp. "He went through the struggle of being a backup like all of us."

"He knows how to prepare himself and guys respect that," Williams, the fourth-year pro went on to say. "I don't know if there's a better competitor in the league."

Justin Smith, a defensive co-captain and respected All-Pro defensive tackle, co-signed the sentiment of the 49ers wide receiver when asked about Kaepernick, a former second-round pick.

The way Kaepernick earned his starting role was also recognized my players in the trenches like Smith. "He seized the moment and it seems like he's still doing that," said Smith, who is now 100 percent healthy following a late-season triceps injury. "He's working his tail-off and leading by example and showing the other guys how to do it.

"It's pretty cool to watch him do it from the beginning."

With the respect of his teammates, Kaepernick has found that many of the 49ers are coming up to him with football questions.

"I think they're more comfortable with me," he said. "I think they have more confidence with me."

QB Colin Kaepernick Feature Story

Colin Kaepernick Does Not Care What You Think About His Tattoos By Peter King, MMQB.com

On a hot May night in California's Central Valley, graduation night at Pitman High, eight police officers stand in a multipurpose room listening to instructions. One is an undercover cop. A couple are SWAT-teamers in bulletproof vests. Something very big is fixing to happen.

The officers are given their assignments by veteran detective Jason Tosta—they're told to make sure that no one rushes the stage and that the guest speaker enters and exits without being mobbed. "This was supposed to be a secret," says Tosta, "but now it's all over Facebook and Twitter, so I'm sure some people know he'll be here." The detail is told there was lax security at a grocery store appearance recently; people were pushing over displays to get to the guest, who had to make a hustling exit to escape the fray—only to be followed by three cars after he left.

Then Colin Kaepernick, quarterback of the San Francisco 49ers, walks in, accompanied by his parents, Rick and Teresa. Pleasantries are exchanged. Colin, Pitman Class of 2006, hugs a few of his former teachers. Pictures are taken. The cops brief him on what's about to happen.

In a moment of downtime before Kaepernick takes the stage, a couple of the officers have a chance to engage with him. Do they ask him what it was like to start in the Super Bowl, seven years after he took a photography class in the room right across the hall? How it felt to set an NFL record for rushing yards by a quarterback in a game—in the playoffs, no less? Whether he's daunted by following in the footsteps of Joe Montana and Steve Young?

No. They want to talk body art.

"Love your tattoos," Tosta, 42, tells Kaepernick. "I've got my family history running down my left arm. My mom had to have a heart transplant, so I've got a hand holding a human heart."

Kaepernick tells them about his post-Super Bowl tattoos. He had massive Polynesian tribal symbols done on both pecs, so that his upper torso is covered in a rubric inscrutable to most of us. "They represent family, inner strength, humility and spiritual growth," Kaepernick says of the images. He had the work done in San Jose three nights after the Super Bowl, sitting for six hours until it was finished at 2:30 a.m. The officers are at rapt attention.

New world out there. New quarterback for it.

Adopted. Biracial. Supremely tatted. A runner sometimes. A thrower sometimes. Colin Kaepernick, age 25, is the anti-Manning, and he likes that. A lot.

Not that Kaepernick—who played his college ball at Nevada, the only school to offer him a ride—has anything against the quarterbacks with the classic big-school football pedigree: Tom Brady, Peyton and Eli Manning, Aaron Rodgers, Matthew Stafford, Matt Ryan. But none of those quarterbacks was adopted at the age of six weeks. None had friends questioning whether he was white or black. None is being pursued by a birth mom he's not interested in knowing. None, apparently, has the same yearning to have 70% percent of his upper body covered in ink. None has rushed for 181 yards in an NFL playoff game. For none did his 10th NFL start come in the Super Bowl.

I want to try to break that perfect football mold. I don't want to be someone who can be put into a category. I want to be my own person. I want my own style. I want to be someone who can't really be compared to anybody.

Now, after paying tribute to his retiring former football coach, after stopping to pick up pepperoni pizza at Little Caesars, and after dropping his mom and dad off at their house in Modesto, Kaepernick is in the

back seat of an SUV, heading to his home near the 49ers' training facility in Santa Clara. It's past 10 p.m., pitch-black outside on California 99, and the 90 miles or so to cover means there's plenty of time for Kaepernick to talk frankly about himself and his place in the NFL. At the Super Bowl, when the world was trying to get to know him, he gave brief, vanilla responses in his press conferences; his longest answer might have been about 14 words. Now, he's got a lot more to say:

"I want to try to break that perfect football mold. I don't want to be someone who can be put into a category. I want to be my own person. I want my own style. I want to be someone who can't really be compared to anybody.

"And I want to have a positive influence as much as I can. I've had people write me because of my tattoos. I've had people write me because of adoption. I've had people write me because they're biracial. I've had people write me because their kids have heart defects—my mom had two boys who died of heart defects, which ultimately brought about my adoption. So, to me, the more people you can touch, the more people you can influence in a positive way or inspire, the better."

Great players can touch more people, and Kaepernick knows that half an NFL season does not make him a great player. But today's game sets up nicely for a quarterback with his tools: fast feet and a powerful arm. The movement toward a new style of quarterback is here. Pete Carroll, the Seahawks' coach, told me in January that the spate of young, mobile QBs "is the evolution of football—screaming at us." Ohio State coach Urban Meyer said of Kaepernick: "I mean, Wow! He's running 60 yards untouched? When was the last time you saw a quarterback run untouched in the NFL for 60 yards? People said, 'You can't do that in the NFL!' Yes you can."

During the ride back to the Bay Area, Kaepernick is enlightening when talking about the final, frustrating drive of the Super Bowl, the series he keeps playing over in his head. But it's all the other stuff that makes him a compelling protagonist in the world of football, and in the larger, more complicated world beyond sports.

ADOPTION

Kaepernick was born in Milwaukee in November 1987 to a tall, athletic 19-year-old woman named Heidi Russo. She is white; the father, whom Russo has never identified, was African-American. A month after Colin's birth, Russo gave the baby up to a young couple from Fond du Lac, Wisc., Teresa and Rick Kaepernick, who'd lost two infant boys to heart disease and were pining for a son to join their two other children, son Kyle and daughter Devon.

For a while Teresa sent Russo photos of Colin as he grew, but it took such an emotional toll on Russo that, she has said, she asked Teresa to stop. Russo, in interviews over the past year, has said she wants to meet Colin and has reached out to him through social media, trying to arrange a meeting. He has declined, saying he feels he knows his parents.

I know my mom would never tell me not to go meet [my biological mother]; she would help me do it if I wanted to. But in my mind, that's just not something I'm willing to do.

"Do you feel you've drawn the line with her, and you just don't want to meet?" I ask him.

"I feel like I have drawn that line," Colin says. "I feel like it's been drawn for a while. The way things transpired at the end of the season and this offseason, that line just became darker. That's not going to happen. It's not something I want to do. Ultimately I know who my family is, and I know who my mother is."

Colin already wasn't inclined to have a relationship with his birth mother. He called it a personal decision. And he's been put off further by what he thinks is Russo's aggressiveness in trying to make it happen.

"People asked me to do interviews on it," he says, "and they asked my family to do interviews on it, and we turned them down and said, 'It's not a story. In the future, if I have a change of heart and I want to meet her, then it will happen.' The same interviews we turned down, she did. I felt like that was disrespectful to me, my family and especially my mother. I feel like if I go down that road now, I'm disrespecting my mother as well, and that's not something I'm willing to do. I know my mom would never tell me not to go meet her; she would help me do it if I wanted to. But in my mind, that's just not something I'm willing to do."

Kaepernick makes it clear he's "very grateful, very happy" Russo gave him up for adoption. "But past that," he says, "she wasn't the one who was taking me to football practice, she wasn't working 12-hour night shifts so she could be with me when I went to school and got home. I think people see what my birth mom did and say, 'Well, that was great, what she did for you. You should go see her and give her that recognition and be happy for what she did for you.' I don't think people realize the sacrifices my mother [Teresa Kaepernick] has made and what she has done for me, and what she has been through in her life to help me to get to where I am now."

In the middle of Super Bowl week, ESPN's Rick Reilly wrote a column headlined "A Call Kaepernick Should Make" that angered the Kaepernicks. Reilly has an adopted Korean daughter, Rae, who with the support of her adoptive family returned to South Korea to meet her birth mother. Reilly wrote about how healthy and healing he thought it would be for Colin to reach out to Heidi Russo and for the two to meet. "You can't imagine what it would mean," Reilly wrote.

"I know exactly what column you're talking about because someone sent it to me," Colin says. "He referenced his situation with his daughter. My first instinct was, Well, number one, it's none of your business what my decision is, and number two, just because your situation worked out doesn't mean it will work out like that for everybody else. The fact that he said [the meeting] brought closure to his daughter and she feels better about it now To me, there's no closure to be had. There's no benefit from it."

It's a strange situation. Kaepernick wants to tell the world, "This is a private matter. Leave me alone." But the game is public, and the media covering pro football is as intensely interested in the people who play the game as it is in the game itself. The bigger Kaepernick gets, the more intense that interest will be. How will he deal with it as his football star grows?

RACE

Kaepernick says his biracial makeup was never a big deal in his formative years in Turlock, mostly because his parents were open with him about it. "They were honest with me from the moment they had me. My parents always told me we could talk about it anytime I wanted to. I never really completely understood what it meant when I was young. To me, they were my family. I don't remember how old I was. But I said to her one day, 'Why is my skin darker than yours? I don't really look the same as you.'

"She told me, 'It's because you're adopted, but I wish I had pretty brown skin like you.'

"I never really thought much about it. Kids would say things sometimes, but my family just always loved me. That was the important thing to me."

TATTOOS

Another column, by David Whitley of the Sporting News, made the Kaepernick family hot too. "Kaepernick is going to be a big-time NFL quarterback," Whitley wrote in late November. "That must make the guys in San Quentin happy." Quarterbacks, Whitley reasoned, are team CEOs, "and you don't want your CEO to look like he just got paroled."

"My mom has always been so-so with tattoos," Kaepernick says. "Like, 'When are you going to stop? Please don't get any more.' As soon as that article came out, she did a complete flip. She was like, 'How

dare you judge my son for his tattoos! Do you even know what his tattoos mean? Do you know what they mean to him?' "

The SUV drives through the California night. No radio. Just Kaepernick on a roll.

"It blows my mind that people still think tattoos are just gang-related, or have negative connotations," he says. "So many people have tattoos because their family's been through something—you heard that police officer tonight—or it's a situation they've been through that's made them stronger, and they want to make sure they remember it forever. I don't think people fully understand how deeply people believe in their tattoos."

Kaepernick's dad was like many American fathers who despise tattoos, telling his son, "While you live under my roof you're not going to have a tattoo." Many of us have said words to this effect to our own teens. So Colin waited until he got to Nevada to start getting a series of religious-themed tattoos. "My first one," he said, "was Psalms 18:39." The scroll coming down his right shoulder quotes the Bible verse: "You armed me with strength for battle; you humbled my adversaries before me." Ever since, he says, "It's been a constant working piece.

"To me it's just another way to be different and try to separate myself as my own man. If I get judged for something like my tattoos, so be it. I was talking to a few of the Rams players [this offseason]. One of their defensive linemen told me, 'I love the fact that you started kissing your tattoos because of someone writing an article, basically showing everybody that you have tattoos and you're still a good person. I have tattoos and I get judged for them. You're really helping me change the perspective of tattoos.' "

And on the seventh day, he plays quarterback for the San Francisco 49ers.

The last time we saw Kaepernick on the field, he was failing, and flailing. Super Bowl XLVII, 49ers' ball at the Baltimore 5, third-and-goal. Game clock stopped at 1:55 in the fourth quarter. Ravens up 34-29.

"That's the play I'd like to have back—the play we had to call timeout," he says. "It was just a slow operation all the way through."

Kaepernick, set back about five yards from center in the Pistol formation, had the Niners ready at the line with 11 seconds left on the play clock. He started barking signals in the deafening Superdome. With five seconds to go he stepped forward, apparently adjusting the protection because of what he saw in the Baltimore defense. With a couple of seconds left on the play clock, coach Jim Harbaugh scrambled over to the side judge, and just before the clock reached zero the Niners got a timeout.

The players, though, weren't aware. The ball was snapped. Kaepernick took it and dropped back a step as running back Frank Gore darted left in front of him. Tight end Vernon Davis sealed off linebacker Terrell Suggs, who'd slanted inside from his spot on the right side of the defense. Gore and second tight end Delanie Walker blocked safety Bernard Pollard and could account for cornerback Cary Williams, at the goal line. One more Raven remained to be blocked: Ray Lewis. And here was right guard Alex Boone, pulling left, with Lewis in his sights. Colin Kaepernick, of the very new breed, versus Ray Lewis, of the old school, on what might very well have been the last play of Lewis's career.

But the showdown didn't happen. Kaepernick took two running steps toward the left flank before he realized the play had been blown dead.

Rewatch that dead play, and all you can do is dream about what might have been. The play-caller, offensive coordinator Greg Roman, told me last February, "Will it eat at me? Of course it will." He isn't alone.

Now it's silent both inside and outside the SUV—even the normal road noise seems gone—as Kaepernick's mind goes back to that play in February in New Orleans.

"I constantly think about it," he says. "I replay it. I rehash it. What could I have done better? If I got everybody up and got them set quicker, we wouldn't have had to worry about the play clock. The way the play looked to me, I don't feel there was anybody that was going to stop us from getting in the end zone. . . It looked like it could have been a walk into the end zone."

"You saw it the way I saw it?" I ask. "That there's a good chance it could have been you against Ray Lewis for the Super Bowl?"

"Yeah, I mean ... There was a linebacker coming over the top—Ray—but I just don't feel that was something that was going to matter."

kaepernick-table

San Francisco didn't want to run the same play after the timeout, so Kaepernick ended up throwing his second of three straight incompletions to Michael Crabtree. On fourth down Kaepernick felt pressure and threw too high and far for Crabtree—who wrestled with corner Jimmy Smith getting off the line and couldn't get to the ball. It's doubtful Crabtree would have had a chance at the pass anyway, but Kaepernick didn't like that there was no penalty call against Smith. "I'm not going to comment on it, but you're asking the question for a reason," he says.

"How long," I ask, "did it take you to get over the game?"

"Still not really over it," he says ruefully. "It feels like something was stolen."

But look at what Kaepernick accomplished last year. When Brady and the Patriots fought all the way back from a 31-3 deficit against the 49ers to tie the game at 31 on a rainy December Sunday night in Foxborough, Kaepernick responded. He faced down a zero blitz by New England and found Crabtree for the decisive touchdown in a 41-34 stunner. "What a surreal moment," he says. "It was crazy, going to shake [Brady's] hand after the game, knowing we'd just beaten a guy who's going to go down as one of the greatest ever. I can't even remember what I said, or what he said."

By the time the playoffs began, no one knew quite what to expect from Kaepernick, who'd been running the crazy read-option maybe 20% or 30% of the time. Against the Packers in the divisional round, he kept the ball a lot, rushing 16 times for 181 yards. The NFL had been alive for 93 seasons, and no quarterback had rushed for that many yards in a game—ever. That game made Kaepernick realize what a crazy weapon his legs can be.

Still really not over it," he says of the Super Bowl loss. "It feels like something was stolen.

"It got to a point," he says, "where we could hear [the Packers' defenders] arguing while we were in our huddle. 'You're supposed to do this,' or 'You have to do this, then the other.' At that point, our offense was like, It's over. As soon as you start turning on your teammates, you're not going to be productive. You know you have them in the palm of your hands."

At Atlanta the next week, for the NFC title, Kaepernick ran the ball exactly once off the read-option . . . and got buried for a two-yard loss. His arm won that game. And in the Super Bowl, it pulled the Niners back after they'd fallen behind 28-6 in the third quarter.

Now? He'll miss Crabtree, out for at least half the season with a torn right Achilles. He'll need newcomer Anquan Boldin, stolen from Baltimore for a sixth-round pick, and last year's first-rounder, A.J. Jenkins, to pick up the slack. "I've trained and thrown a lot with A.J. this offseason, and his progress is fantastic," Kaepernick says. "Night and day from last year. And Anquan, he's such a man. So glad to have him." Roman trusts Kaepernick enough to have asked him his likes and dislikes this offseason, and he won't have the challenge of Alex Smith—traded to Kansas City before the draft—to worry about. The 49ers are Kaepernick's team, and they should be for years to come. Provided, of course, he doesn't get KO'd running around too much.

In San Francisco's final minicamp practice on June 13, before the team dispersed for its summer break, Kaepernick finished with five straight completions to five different receivers, taking the first-team offensive unit downfield crisply against the first-team defense.

"Colin," said coach Jim Harbaugh, "he's been on it all offseason."

Flash back to Kaepernick's appearance at Pitman High: Everything went smoothly—nothing out of the ordinary other than a few shrieks from graduates who were thrilled that the school's most illustrious alum had returned to pay tribute to his retiring former coach, Brandon Harris. The coach was stunned to see Kaepernick. The two walked off the stage together, back into the multipurpose room, and shared a ribbreaking hug. Harris took in the scene, perfectly orchestrated by the cops and a 49ers PR aide, right down to the police escort that would get Kaepernick back on the road.

"This is amazing!" Harris said. "Colin has . . . he has handlers!"

Outside, his parents climbed into the back row of the SUV, and Colin sat in the middle row. Three motorcycle cops, sirens blaring, led the way out, zooming past the stopped traffic, through a red light and onto Highway 99.

"This is one serious escort," Colin said.

"Anymore, we never know what to expect," Rick Kaepernick added, shaking his head. "But we're learning."

A few quiet minutes later, rolling down the highway, Colin went back in time. He was no longer the 49ers quarterback. He was a boy again, a son.

"Mom? We got any food back at the house? I'm starved."

Well, Teresa said, not really—not enough, anyway. So the SUV pulled into a Little Caesars, and Colin walked in to get a pepperoni pizza to go.

The kid behind the counter took the order, looked up . . . then looked up again before saying, "Whoa!" Kaepernick signed autographs for him and his pizza-maker, paid and thanked them both.

As Kaepernick walked out, another teen held the door for him—and didn't have to do a double-take. It was Colin Kaepernick, in the flesh. Only one word came out of the kid's mouth as Kaepernick walked by carrying his pizza box.

"Beast!"

RB Marcus Lattimore Feature Story

RG3 inspires Marcus Lattimore's 'miracle'

By Les Carpenter, Yahoo! Sports

This must be a miracle, right? What else can it be? Because logic says Marcus Lattimore should not be ready to play football. Logic says he shouldn't have been running the steps at South Carolina's football stadium last month or sprinting up a hill behind San Jose State University as he did last Thursday afternoon.

Not on his knee. Not after that day against Tennessee last October when his right knee essentially exploded on national television. The doctors and trainers who looked at him that afternoon imagined the tangle of torn ligaments to be so severe they said it would be a year before he walked.

Imagine that. The best running back heading into the NFL draft wouldn't even walk for a year. Nine months later he was rumbling up a hill that has become something of a legend among 49ers players.

So what else can this be?

"Yes, it is a miracle," Lattimore said by phone.

Then he repeated himself.

"Yes it is."

He will not practice when the 49ers open their training camp this week. The team has already put him on the physically unable to perform list, where he will remain until the season's sixth week. He does not want this, of course, but he is trying to be understanding. He gets how this must not make sense to any rational person looking at an injury like his.

He realizes waiting is in his best interests and so he said: "I'm cool with it, it gives me more time to make sure I'm really ready when I do practice."

But he can also feel the knee's strength. He senses the power that has returned. He knows he can run and run fast. He knows, too, that he doesn't need to be on the physically unable to perform list. He knows he doesn't need to wait until October to play.

"Physically, I do feel I can practice now," he said.

That he can even utter that statement is remarkable. He is reported to have damaged his ACL, MCL and PCL, making his injury among the most severe of its kind. Even today where quick recoveries from awful injuries are the norm Lattimore's is particularly startling. He simply shouldn't be this far along. Not after what happened last October.

Yet the amazing thing about his knee is how it felt so strong so soon after orthopedist James Andrews fixed it not long after the injury. The year before he had torn the ACL in his left knee – a serious but smaller injury by comparison – and still his right knee was recovering faster. Perhaps much of this had to do with the fact he was rehabilitating with Redskins quarterback Robert Griffin III, whose knee was reconstructed by Andrews in a January operation. Like Lattimore, Griffin had torn an ACL in his other knee a few years before. He understood the angst of building back from one devastating injury only to suffer another. And also much like Lattimore, RG3 was determined to prove he would return quickly from his injury.

Maybe even more determined than Lattimore – if that was possible.

Griffin brought energy, he brought enthusiasm, he brought an intensity that few other athletes could. If Lattimore was motivated to heal quickly, watching Griffin drove him only more.

"I knew why he has been so successful," said Lattimore who is doing a series of interviews on behalf of the supplement company EAS in part because he believes the company stayed committed to him through his recovery. "I don't think we had to say anything to push each other."

Each watched the other man and knew what he had to do.

At night, they talked, the quarterback who dazzled the NFL last season and the running back who wants so much to do the same this fall. They talked about their previous injuries, about their own, about their surgeries and their recoveries. And even though they were in the gloomiest of predicaments, with shredded knees that had just been restructured, they would not mope, they would not despair.

"There were no down conversations, no negative conversations about our injuries or about anything," Lattimore said. "All our conversations were about what we were doing and what we were going to do tomorrow or the next day."

Then Lattimore laughed.

"I was blessed to have him out there," he said. "I know he helped me a lot."

Then again, it's impossible to know who inspires whom.

There was a moment recently when Lattimore walked into a FedEx store in Columbia, S.C., and a customer approached him. It was man, just a regular guy with a regular job. The man had something he wanted to say. The man said he had moments where he woke up tired and didn't want to get out of bed. The man said there were days he didn't want to go to work.

Then he thought about Lattimore and the injury and the way he was already walking and there was video out of him running the stadium steps at South Carolina, and, well, what could the man do?

Lattimore had become his inspiration.

On the phone, Lattimore went quiet for a moment.

Do you feel like you are becoming an inspiration, he was asked.

Yes, he finally said.

"You're making a difference, that's what it's about," he said. "I can't describe what it's like to have someone come up to me and say something like that guy did. I just appreciate that he did."

Lattimore paused again.

"You know, we as athletes are human, too," he said.

Even when their recovery from debilitating injuries seems anything but.

LB Corey Lemonier Feature Story

49ers' Lemonier proves to be fast learner

By Eric Branch, San Francisco Chronicle

After 49ers rookie outside linebacker Corey Lemonier finished his junior season at Auburn and declared for the NFL draft, his parents were elated.

Not because their son was going to the pros: They thought he was coming home to hang out for a few months.

Yeah, just like old times!

Lemonier had to explain that college prospects don't prepare for the draft by hanging out with their parents in Miami. He was leaving for Athletes' Performance in Phoenix, where he would train for the NFL combine.

"They didn't know anything," Lemonier said, smiling. "They thought I was going to come home and spend all my time with them. I was like, 'Mom, I've got to go train somewhere different.' They just didn't understand how it all worked."

That was hardly the first time Henry and Francoise Lemonier were vexed by the sport in which their middle son has excelled. As Haitian immigrants, they didn't grow up with football and, in effect, shrugged when Corey decided to take up the sport as a sophomore at Hialeah High.

Six years later, Lemonier, a two-time all-SEC selection at Auburn, has clearly done just fine without Mom and Dad micromanaging his career.

After flashing his pass-rushing prowess in the preseason, Lemonier, a third-round pick, has teamed with fifth-year veteran Dan Skuta to capably fill in for All-Pro Aldon Smith, who is in treatment for a reported substance-abuse problem.

In two games without Smith, the 6-foot-3, 255-pound Lemonier has two quarterback hits and five hurries in 45 pass rushes, according to Pro Football Focus. Entering Sunday's game against the Cardinals at Candlestick Park, he has seized the attention of Arizona quarterback Carson Palmer, who, unprompted, noted the recent performances of reserve inside linebacker Michael Wilhoite and Lemonier.

"You lose Patrick Willis, and there's a guy in there (Wilhoite) that has been playing for them that has played phenomenal," Palmer said. "You lose your best pass-rusher - a guy that went for the sack record they had a rookie come in (Lemonier) and he's rushed the passer very well."

Given his late start in football, it's tempting to say Lemonier's success is improbable. But that's not quite accurate.

A former basketball player, Lemonier was persuaded by Hialeah's football coaches to dabble in a second sport as a sophomore. He had tremendous size - he had grown to 6-3 and about 220 pounds before his junior season - and they soon discovered he possessed natural instincts at defensive end. Despite never having done so, he settled easily into a three-point stance and flashed a blink-and-you'll-miss-it first step off the line of scrimmage.

Less than a year after he'd played his first-ever football snap, Lemonier, a rising junior, was named the MVP of the "Down and Dirty Camp" in Florida - a showcase for more than 400 offensive and defensive linemen. With that, the novice was soon fielding scholarship offers from a laundry list of big-time programs, including Georgia, Miami, Florida, Notre Dame, South Carolina and West Virginia.

"It was crazy," said Lemonier, who stopped playing basketball after his sophomore year. "I didn't know I was that good until I did all that against those other guys at (the camp). Then I kind of knew and I felt like, 'I kind of like this whole football thing.' "

Lemonier credits his rapid rise to former Hialeah defensive line coach Jeff Klores, 71, a legendary figure in Dade County high school football circles. Now retired, Klores, a former two-way lineman at Florida State, began coaching in the area in 1964 and counts a host of NFL alums as his former pupils.

Based on more than four decades coaching in a talent-rich state, Klores said Lemonier's above-average size and natural ability didn't necessarily foreshadow a Division I scholarship, let alone an NFL career. Klores said he has seen countless players more gifted than Lemonier fail to maximize their potential.

Lemonier, however, spent so much time in the weight room that head coach Marc Berman routinely went home when his defensive end was the lone remaining player pumping iron. On the field, Berman says, Lemonier never gave up on a play, habitually chasing down running backs 50 yards downfield.

Klores wonders what some of his more decorated defensive line proteges could have accomplished had they possessed Lemonier's passion and drive. Lester Williams, a first-round pick of the Patriots in 1982, had a six-year NFL career, and John Browning spent 10 seasons with the Chiefs, who selected him in the third round in 1996.

"Neither one of those guys had Corey's work habits," Klores said. "He was so focused. His work habits really outshone his ability, and he never stopped working to get better."

Lemonier didn't get football tips from his parents, who enlisted Berman to help their son navigate the college recruiting process. But Lemonier insists he wouldn't have the toughness and dedication needed to flourish in football without their hard-working example.

His dad, now retired, was an offshore welder who has lived with chronic pain since a broken hip at age 19 left him with a permanent limp. Lemonier recalled when a metal rod in his dad's leg began pressing against a nerve and required surgery. His father also has limited mobility in one of his hands, a result of a welding accident that tore most of the skin from his palm.

"It just got sewn up and now it's kind of frozen, but he never complained about it," Lemonier said. "It's just crazy some of the stuff he went through."

His mom, a nurse who worked grueling shifts, has attended only a handful of his games since high school because she fears for his safety. However, she often played a drill-sergeant role with Corey and his brothers, Steven, 24, and Jessie, who is a junior defensive lineman at Hialeah.

One summer, she noted Steven was too pudgy and ordered him to start a twice-a-day running regimen.

"I was skinny as heck," Lemonier said, "and she said, 'You have to run, too.' "

When a reporter recently asked Lemonier if he could speak to his parents, the rookie smiled. Their accents, he said, could make a telephone interview difficult to decipher.

But Henry Lemonier was relatively easy to understand when reached at home last week. He explained that he knew nothing about football when his middle son said he wanted to start playing the sport.

Looking back, though, it's clear his fatherly advice was more valuable than any X's-and-O's knowledge he could have imparted.

"I told him, 'OK, that's your choice. You can do whatever you want as long as you give it all you have,' " Henry said.

He paused.

"And I think Corey's done that."

LS Kevin McDermott Feature Story

McDermott Most Anonymous 49er - As He Likes It

By Andrew Pentis, 49ers.com

It's in the realm of possibility that you already know Kevin McDermott's name. You might even know his position with the 49ers. But you probably don't know his face. Who needs to know what the long snapper looks like?

If he's doing his job, the answer is no one.

And McDermott isn't bothered by this fact. He actually welcomes the anonymity. Where teammate Colin Kaepernick has stopped trying to walk around the city of San Francisco, McDermott enjoys free range. The fans don't know who he is.

The question becomes: Shouldn't they?

To borrow special teams coach Brad Seely's word, McDermott is vital to the 49ers success on punts and point-after attempts. The squad is off to a 6-2 start, thanks in part to its Pro Bowler-laden third unit, and is enjoying its Week 9 bye away from the facility in Santa Clara.

McDermott, though, was taking part in what Jim Harbaugh called opportunity practices beginning on Tuesday. The specialist hasn't made a single error – a noticeable one anyway – on the field so far in his rookie campaign. He seems out in front of making his first.

And he's doing it without the attention that a Kaepernick or Frank Gore doesn't ask for yet receives.

Go ahead, Google him. There are a handful of semi-famous Kevin McDermotts in the world. Type those two words together in any search bar, and learn about a men's underwear photographer and a Scottish singer-songwriter.

San Francisco's newbie snapper is also on the list. But he's clearly in need of distinction.

Not searchable on the web: The fact that McDermott – our McDermott – likes a good story above most else. And more than being told a good tale, he likes to offer his own, taking his listeners from start to finish without sparing a single detail. The means are more fun than the ends, especially if his audience lacks patience for the punch-line.

There's McDermott's narrative of catching a 250-pound blue marlin off the coast of Costa Rica – and we'll get to that – but first things first.

McDermott doesn't always get to spin his stories in the 49ers locker room. His stall is along the far wall and closest to the exit. Situated nearby and to his right are the coworkers he spends most of his time with, 31-year-old punter Andy Lee and 38-year-old kicker Phil Dawson. Nice guys both, but grizzled veterans not about to let their 23-year-old teammate spout off about just anything.

And McDermott doesn't necessarily want his story – his real one – shared. But it's a good one. And it won't require removing his helmet.

NASHVILLE – McDermott was destined to snap. There were only 14 players on his seventh-grade football team. Coach Robbie Sinks asked him to be the one among them. McDermott accepted the challenge.

So he wasn't surprised to also receive the assignment as a freshman at central Tennessee's Ensworth High School. He had about 30 teammates, 16 of which had never played the sport before. They were a part of Ensworth's inaugural 82-student class that year, 2004. A pioneer among peers.

Ricky Bowers, the coach there back then and now the athletic director, remembers McDermott as the smartest, most hardworking and willing player on that first squad. He was also growing into his 6-foot-4 frame, and his large hands made him a natural fit under center on special teams.

That wasn't McDermott's only duty. Bowers asked him to play tight end and along the line on offense, and at tackle and end on defense. He never came off the field.

Football wasn't even his best sport. Playing everything asked of him by the fledgling school – lacrosse, you name it – McDermott had his eyes on playing college basketball, the way his father, Kevin, once did.

An easier route to amateur athletics revealed itself. McDermott set up this self-promotional website – OK, fans, he still has that thick brown hair and chiseled chin that he did as a teen – to get the word out.

COSTA RICA – Hours passed without a bite. In his first open-sea expedition, McDermott, flanked by his dad, and coach Bowers, among other friends, were starting to wonder where the fish went. Their inhospitable local for a captain wasn't keen on helping them either.

Pointing their boat back toward shore and shallower waters, the group stopped to swim with a porpoise. Once back on board, however, the McDermotts and their party were, to steal Bower's phrase, starving, hot and still without fish. Kevin, a movie buff, was very likely running out of James Bond-connected conversation or anecdotes about his college choice.

This, after all, was the spring of 2008. McDermott was no longer just any Tennessee teen.

Then a blue marlin appeared. He wouldn't fill their empty stomachs – they'd have to throw, er, slide him back into the water – but they still wanted to catch him. After taking turns on the rod that snared him, they soon realized this was a chase, not a catch.

Finally getting him onto the boat and at their feet long enough to take pictures of him – the suddenly smiley tour guide estimated the weight to be 200 to 250 pounds – their day was made. And McDermott had another story to tell.

WESTWOOD, CALIF. – In the self-titled Three Amigos that also comprised punter Jeff Locke and quarterback Kevin Prince, this was McDermott's idiosyncrasy. He'd start telling his roommate/teammates about a particular adventure – and they couldn't wait to know how it ended. The son of an accomplished journalist – Deb McDermott was inducted to the Broadcast and Cable Hall of Fame this week – McDermott enjoyed the turns as much as it turned out.

Locke, now a punter for the Minnesota Vikings did not. He was thrilled with being a part of McDermott's story, however. Without a specialists-centric coach at UCLA – then-special teams assistant Jeff Ulbrich, a former 49ers linebacker, could only teach so much – the two spent their four years training themselves. There were side sessions on adjacent fields and extra reps in the weight room. Whatever they could do to push each other to get better.

Without a scholarship and behind then Bruins snapper Christian Yount, a four-year standout and now a member of the Cleveland Browns, McDermott redshirted in 2008, the year he used his spring break for a memorable fishing trip. In 2009, he appeared in a game at tight end, the position he believed he could play long-term. It wasn't until 2011 that McDermott made the first of 28 straight starts as a snapper in the Pac-12 conference.

He was a rock, according to Ulbrich, who arrived in 2012. As steady a football player as he's been around, and Ulbrich's been around many. He played for the 49ers for 10 seasons, until 2009.

NEW YORK – At the recommendation of the 49ers scouting department, Seely had already seen McDermott on video and visited him for an individual workout at UCLA. When San Francisco's higher-ups

decided it didn't need to spend an NFL Draft pick on him here on the East Coast in April, Seely waited until its completion to phone McDermott and convince him to come West.

All McDermott needed to hear: He would be given equal opportunity with 49ers incumbent snapper Brian Jennings to win an Opening Day job. First, he would have to best another ex-undrafted free agent in Kyle Nelson during OTAs.

When Seely spoke with his recruit after the seventh round, McDermott told him that his parents, Kevin and Deb, knew who Seely was. Turned out that while Mr. and Mrs. McDermott were playing hoops and cheerleading at South Dakota State University, Seely was playing offensive line – and snapping – for the football team. From 1974 to 1977 to be exact.

McDermott does like good plot-twist.

San Francisco started to feel right, especially when his girlfriend accepted a job with a Bay Area firm soon before he signed on the dotted line. Everything seemed to point him there, except for the challenge that awaited.

SAN FRANCISCO – The odds were against McDermott of staying here for more than months, if not weeks, when you consider what – rather, who – he was up against.

Jennings was the longest-tenured 49ers player. In 13 seasons, he was charged with a single fumble (on punter Jason Baker's mishandling of a catchable snap in 2011). He was, time and again, a model of consistency.

And Jennings, one of the most likeable members of the team throughout his career, had warded off whippersnappers before. Just last year, he bested in a training camp competition a player with twice as many Pro Bowl appearances (two) as he had, ex-Browns specialist Ryan Pontibriand.

Part of why Jennings was so successful: He knew his role, and he performed game in and game out. Had Jennings made the 2013 Opening Day roster, in fact, he would have played in a franchise record 209th straight.

He's stuck on 208 and out of the league.

SANTA CLARA, CALIF. – McDermott and Jennings haven't spoken in the two months since. The latter wasn't in the locker room when the former found out he had taken his place.

McDermott actually learned his fate from an equipment manager, who wished him congratulations after seeing Jennings' empty locker. Then McDermott made his phone calls. His long-running group text with Locke and Prince blew up.

All Seely said was, Let's get to work.

They already had, too. While Jennings was still around, he was more than cordial and even offered tips. But beyond McDermott's pre-draft interaction with specialists guru Gary Zauner, Seely was the first true special teams coach he ever had access to on a daily basis. His feedback on the so-called little things was invaluable.

An example: When McDermott first showed up on the practice fields and snapped the ball the way he had been taught – and become accustomed to – at every prior stop in his career, the football's nose perked up at the last instant, sometimes sailing inches higher than usual.

McDermott got away with this slight imperfection at the picturesque Rose Bowl stadium while playing for UCLA. But in the NFL, with his home games taking place at the windy Candlestick Park and his road games on first visits to new ballparks – wet Wembley in London – it could cost him dearly.

The margin for error even smaller, Seely helped McDermott close it. His instruction: to lay the ball more flat on the ground before starting his motion backward and between his legs. This way, the ball would rise naturally.

Seely, who believes there's a fine line between the best and the other guys, thinks McDermott can join the former group.

LOS GATOS, CALIF. – Even the nobody among somebodies needs to get away. Fishing at the nearby reservoir is one way for McDermott to be noticed even less. It's an escape from work and a potential treasure trove for future stories.

Eight games into his NFL career, McDermott hasn't stopped trying to improve.. except for short spurts like spending an afternoon on the lake.

Back at the facility, there's a placard above his locker stall reminding of him of his Not Ranked high school status by every major college recruiting outfit. There's also the absence of Jennings, who he wants to emulate but not embody. There's even his younger, bigger brother, Conor, a talented offensive lineman at UCLA blessed with greater physical talents.

And yet, the minute Kevin McDermott becomes a household name is the minute he'll have to start worrying. This is the dynamic of being an NFL long snapper. The better McDermott does at his job, the more thankless it becomes.

Fortunately, he wouldn't have it any other way.

DT Ray McDonald Feature Story

McDonald Enjoys Mentorship Role

By Taylor Price, 49ers.com

The 49ers selected two defensive linemen in the 2013 NFL Draft and added two more as undrafted free agents.

Defensive line coach Jim Tomsula has plenty of talent to work with his incoming rookies, but he's not the only one giving instruction.

Veterans on the defensive line like Ray McDonald and Justin Smith have been active mentors to the incoming rookie group of Tank Carradine, Quinton Dial, Lawrence Okoye and Mike Purcell.

McDonald, a sixth-year veteran, has been with Tomsula his entire career in San Francisco. The 6-foot-3, 290-pound defensive tackle has a firm grasp of defensive line techniques and has been eager to share them with rookie teammates.

Consider it to be "The Forty Niner Way."

"We don't want to be seen as older guys who don't want to help the younger fellas," said McDonald, who totaled 106 tackles, 2.5 sacks and one forced fumble in 2012. "It's good that we have guys here who we can help, take them under our wings and show them the ropes."

The mentoring relationship has been increasingly important with Okoye, a former Olympic discus thrower who was also accepted to study law at Oxford University.

"He's smart and has great athleticism," McDonald, the established defensive tackle said. "It'll be cool to see how he progresses."

Tomsula has spent a great deal of individual periods fine tuning Okoye's stance and footwork. The defensive line coach has taken a steady step-by-step approach with Okoye and it appears to be working. Okoye, a 6-foot-6, 304-pound athlete with a rugby background, continues to improve with every day he's soaking up information at 49ers headquarters.

"He wants to learn, he wants to get better," McDonald noted. "He's never played football before, but he wants to learn to get better and that's all we're looking for, guys who want to get better."

McDonald, too, is not above picking up additional insight. The hard-working defensive lineman has become a quiet force in one of the best front-sevens in professional football. Even so, McDonald is using Organized Team Activities to have his best season yet.

"It's good to get back into the swing of things," McDonald said. "It's fun to get back out there with the fellas and it's good to have everybody back. It's good to be back because everyone's spread out when the season is over."

The 49ers defensive line group remains a tight-knit group. Despite losing Isaac Sopoaga and Ricky Jean Francois in free agency, McDonald is looking forward to seeing who lines up nose tackle when the season begins on Sept. 8.

"Its' going to be real competitive," McDonald said.

The team has a number of options to line up at nose tackle including Ian Williams, Glenn Dorsey, Tony Jerod-Eddie and Lamar Divens. The rookies, too, will have their chances to compete.

Williams and Dorsey appear to be the closest competition to anchor San Francisco's 3-4 defense.

"They're both athletic, strong and they're smart," McDonald noted. "It's going to be a battle come training camp to get that spot but we feel comfortable with the guys we have.

"It'll help the team out a lot."

The "iron sharpens iron" sentiment is prevalent at 49ers headquarters. Competition at every position has been a hallmark of Jim Harbaugh's coaching career in San Francisco.

And while McDonald feels secure as a starter as a right defensive tackle, he still wants to improve his standing amongst counterparts in the NFC. McDonald has not been to a Pro Bowl, but was selected as an alternate after the 2011 season.

"It's motivation for me," McDonald said. "I'm seeing the guys I'm playing with make it, I want to be a part of that."

Six of San Francisco's starters made the Pro Bowl last season and McDonald wants to join the group this coming season.

"It's going to take a lot of hard work this offseason for me to make it to that point, but I'm looking forward to it."

FB Bruce Miller Feature Story

49ers fullback Bruce Miller takes over as Frank Gore's leading man

By Cam Inman, San Jose Mercury News

Bruce Miller constantly hears what his job entails in the NFL's top-ranked rushing attack.

He hears it even as plays unfold, with directions coming from the guy running behind him: 49ers all-time leading rusher Frank Gore.

"I can feel him grabbing on the back of my jersey sometimes, like he's almost steering me through there," Miller said of his lead-blocker role.

Now 2½ seasons into his 49ers tenure, Miller has developed into not just a reliable fullback but a versatile one -- and a converted defensive end from his college days at Central Florida.

"He's made a smooth transition," center Jonathan Goodwin said. "Hey, maybe he was a terrible defensive lineman but a good fullback back then and didn't know it. He doesn't get a lot of credit, but he's huge for our offense."

The 49ers (6-2) lead the league by rushing for 153 yards per game. When they host the Carolina Panthers (5-3) on Sunday, they'll encounter a defense that's expected to deploy a standard seven-man front, unlike other opponents that have flooded the line of scrimmage with extra defenders.

Figuring out which guy to block has been a learning process for Miller.

"That was the biggest thing: reading the front at the line of scrimmage when the ball is snapped and everybody's moving," Miller said. "How to get through there to the second level to block my guy, it was tough to learn if you've never done it before."

Helping mentor him has been position coach Tom Rathman, one of the 49ers' all-time best fullbacks, as well as Gore, who ranks seventh in the league with 618 rushing yards this season.

"I tell him to read it like he's running the ball," Gore said. "It's common sense: read and react."

Miller hasn't been a true running back since his freshman year in high school, however. Even then, he said, he saw action only in practice.

But last game, Miller got his chance to run with the ball into a wide-open field.

On the second snap of their 42-10 win over the Jacksonville Jaguars in London, the 49ers called "Big Sleeper," a play in which Miller dupes the defense by pretending he's running to the bench before the snap.

Miller stopped short of the sideline and was uncovered long enough for Colin Kaepernick to throw him a quick-count pass. Miller rambled 43 yards to the Jaguars' 30-yard line, setting up the first of four 49ers touchdowns before halftime.

"I was a little too focused on the catch," Miller said. "I should have been running more to pick up more yards. It was executed great by Kap and the guys in the huddle."

Meanwhile, Miller's heart was "pounding" and "going 100 mph" before the snap as he looked to pull off a play the 49ers first attempted to run a year earlier against the Jets, when Kaepernick lined up wide before a timeout was called.

"Yeah, it was pretty smooth," Miller said half-jokingly. "I wish I was running a little faster at the get-go and not sizing it up."

Getting tackled by the Jaguars' safety resulted in Miller getting ribbed by his teammates.

"He got caught," Goodwin said. "Even though he went 40-something yards, it seemed quick that he got caught."

To Miller's credit, his 43-yard reception matched the longest this season by leading wideout Anquan Boldin

"They gave me a hard time because I looked slow. I don't know what they expected from me," Miller joked.

Three years ago, Miller certainly didn't expect he'd be playing fullback or much less catching passes in the NFL.

He topped out at 265 pounds as a college defensive end, then shed 30 pounds to run the 40-yard dash at 4.5 seconds at his pre-draft pro day.

The 49ers drafted him in the seventh round, and he's been their starting fullback since his rookie season.

Now weighing 255 pounds, Miller realizes he doesn't have breakaway speed. More important, he knows that's what Gore is there for, helping dictate directions at the same time.

"I can kind of hear what he's saying and figure it out in the play," Miller said. "Yeah, it moves fast, but you get more chemistry and know what he wants to do."

Added Gore: "Bruce is smart, so it's easy with me and him to communicate."

DL Lawrence Okoye Feature Story

49ers' Okoye absorbs American football

By Matt Barrows, Sacramento Bee

Lawrence Okoye can tell you Justin Smith's weight, where Ray McDonald went to high school, when Glenn Dorsey will celebrate his birthday.

Though that kind of knowledge has earned him ribbing from his 49ers teammates, it's an indication of how deeply the Englishman, who went through his first American football practice in May, has immersed himself in the sport.

"He's a football nerd right now," defensive-line coach Jim Tomsula said of Okoye on Wednesday as the 49ers prepared for Sunday's game against Jacksonville at Wembley Stadium. "It's all football. He talks it. He eats it. He sleeps it. ... The guys get on him because he can tell you where everybody's from. He can tell you what school they went to, what high school they went to, how tall they were in the ninth grade, how tall they are now."

Okoye injured his knee in the 49ers' third preseason game, and the team shortly thereafter placed him on injured reserve, ending his season. He can't practice, but he's permitted to rehabilitate alongside teammates, attend meetings and, mostly, study the game.

"I watch several hours of film a week, and I understand what's going on," he said. "I'm learning certain things, and things that didn't click before click now."

And his knowledge of minute NFL details extends beyond the 49ers' roster.

Before the draft, Okoye expressed admiration for Houston defensive lineman J.J. Watt, the league's reigning defensive MVP, who is similar in size to the 6-foot-6 Okoye. Asked if he's noticed other tall defensive players – perhaps Arizona's Calais Campbell – in the six months since, Okoye had a precise answer.

"He's slightly taller - he's 6-8," Okoye said. "He's got the Margus Hunt type of size."

Campbell and Cincinnati's Hunt are listed as 6-8.

Okoye said he has a better understanding of how defensive linemen play and what makes the good ones effective. Perhaps the best at his job, he said, is Smith, who had far fewer sacks than Watt last year – three vs. 20 1/2 – but whom teammates elected as one of their captains for 2013.

"I can see the game better (now); I can see all the good stuff he can do," Okoye said of Smith. "He's not just a pass rusher. He affects the game in as many, if not more, ways than J.J. Watt does."

The 49ers gave Okoye a chance as an undrafted free agent not only because of his size and athleticism but because he's proven he can master a sport quickly. He took up the shot put when he was 18; at 20, he represented Great Britain last year in the London Olympics.

Okoye said training camp was "the hardest thing I could have gone through" and that playing against left tackle Joe Staley and guard Mike Iupati this summer "was a nice rude awakening."

Okoye said he can't wait to show those guys how much he's learned – something that may not happen until the next training camp in late July.

Until then, Okoye is proving his worth in other ways.

The South London native has been especially popular this week with teammates who are eager to see the city.

"They think I'm the ... Yellow Pages," he said with a smile. "I just point them in the right direction."

DL Lawrence Okoye Feature Story

'Football nerd' Okoye looks ahead to '14 training camp

By Matt Maiocco, CSNBayArea.com

In the Summer of 2012, Lawrence Okoye represented Great Britain in the Olympic Games.

He made the Olympic finals after taking up the discus just two years earlier.

Now, the discus is gathering dust. He pursued American football just before the NFL draft, and he is collecting \$288,000 this season while on injured reserve with the 49ers.

He is a defensive lineman in a sport that is far down the list of popularity in the United Kingdom. But he is still carrying his nation's flag.

"I can tell you, in terms of country pride, in terms of pride of England and pride of Great Britain, he is presenting this country well – extremely well," 49ers defensive line coach Jim Tomsula said. "Everything he can do, he's doing, and then some."

Okoye has been a forgotten man among the 49ers since the beginning of the season. But he was in the limelight on Wednesday upon his return to his homeland as a professional athlete in a sport that does not exist professionally at a high level in his country.

Okoye sustained a partially torn posterior-cruciate ligament in his right knee in the 49ers' third exhibition game. He was placed on season-ending injured reserve, though the injury is not considered serious.

"I'll be 100 percent in the next few weeks," Okoye said.

He is unable to practice due to his spot on injured reserve. But he continues to study all aspects of football to grow his knowledge of the sport.

"I feel like I think like a football player now," Okoye said. "I definitely didn't think like a football player before. I didn't have the football IQ that I have now a couple months ago or even a month ago. I'm improving every day.

"Physically, I always felt like I was up the standard. (But) I can't declare myself as a football player until I get out on the field."

At 6 foot 6, 304 pounds, Okoye's size, strength and athleticism have never been questioned. What has remained in question is the unseen: How much does Okoye want to play football? To what lengths will he go to make up for the many years he went without playing the sport?

When he showed up for training camp, he did not know how to properly outfit himself in football pads. Then, he went out and lined up against, perhaps, the best offensive line in the NFL.

"Training camp was good because that's the hardest thing I could've gone through," he said. "Having zero experience and going out against Joe Staley and Mike Iupati was a nice, rude awakening."

He has spent his time off the field getting more familiar with the game of football. And he has studied minutiae about the individuals who play the game. He is able to tick off heights and weights of players from around the league, among many other tidbits.

While he defers his enrollment into Oxford to study law until 2017, he exercises his mind while rehabilitating his body.

"He's a football nerd," Tomsula said. "It's all football. He talks it, eats it, sleeps it.

"The guys get on him because he can tell you were everybody's from. He can tell you what school they went to, what high school, how tall they were in the ninth grade, how tall they are now. He can go through the statistics.

"But not to get lost in that, he studies the game itself. He studies every aspect of it."

Okoye confirms his peers tease him because of his encyclopedic knowledge of the men who play the game.

"Sometimes the guys on the D-line take the piss out of me," he said to laughter from the British media at the 49ers' team hotel.

Okoye had a promising rugby career only to move on to the discus. If he devoted himself fully to the discus, he could easily become challenger for an Olympic media in three years.

"I don't think past tomorrow, let alone 2016," Okoye said. "I'm iust focused on being a football player. And the next biggest thing on my horizon is 2014 training camp. I'm not worried about 2016 or anything else."

WR Quinton Patton Feature Story

Patton's passion wins over coach

By Scott Ostler, San Francisco Chronicle

There is a special place in Jim Harbaugh's heart - which, incidentally, is shaped like a football - for guys who attack the game with an enthusiasm unknown to mankind.

Colin Kaepernick is one of those rare birds.

"There's something special in what drives him," Harbaugh said of Kaepernick Wednesday.

Another player on Harbaugh's short list of inhumanly eager beavers is rookie wide receiver Quinton Patton from Louisiana Tech.

They are at polar-opposite ends of the star spectrum. Kaepernick has been on every magazine cover published in the last three months. Patton has not.

Football people wonder if Kaepernick will make the Hall of Fame. They wonder if Patton will make the 49ers.

But Harbaugh, I'm guessing, loves 'em equally.

Harbaugh and Kaepernick bonded instantly, when the coach drove to Reno to check out the hotshot college passer whose pro potential was iffy. They played catch, Kaepernick rudely dusted Harbaugh in a couple of passing contests, and it was game-on.

Patton was another case of love at first sight for Harbaugh. More accurately, love before first sight.

"There's something special in what drives him," Jim Harbaugh says of Colin Kaepernick (center).

A couple days after the 49ers drafted Patton in the fourth round, 128th overall, he packed his bags back home in Nashville, told friends and family he was off to conquer the NFL, bought himself an airline ticket to the Bay Area, rented a car and phoned the 49ers' office for directions.

"No!" Patton was instructed. "You can't be here! Turn around and go home!"

League guidelines prohibit rookies from reporting before specific dates. Had Patton driven to the team complex, the 49ers faced a big fine.

Patton sadly U-turned, but he flew to Louisville, embarrassed to return home one day after his triumphant departure.

Was Harbaugh mad at the rookie's bonehead move? Yes, madly in love. Harbaugh told the story on KNBR, said he couldn't wait for the youngster to arrive for real so he could give him a hug.

"It's going to be rough if you have to cut him," said interviewer Eric Byrnes.

"That's not going to happen," Harbaugh said.

As heartfelt as that statement was, it's not legally binding. The 49ers are thin at wide receiver, but early in camp Patton jammed a finger on a bullet pass from Kaepernick, and Patton's pass-catching is medically restricted.

(Last season it was Randy Moss and who got Kaeper-nicked.)

But Patton still scrimmages, catching one-handed, working practices like a puppy at a Frisbee fest.

First day of camp Patton ran up to 10-year veteran Anquan Boldin and introduced himself with much eagerness. The ultra-reserved Boldin looked at Patton as if he had just hopped out of a hovering UFO. Now they get along fine.

Is Patton still extra enthusiastic?

"Yessir, yessir, happy to be out here every day," he said, and I glanced over my shoulder to see if he was talking to the school principal. "Some people are more quiet on the field, you know what I'm saying? This is what I do, I just love being out there, I show my love for the game, go out there, holler, run around, all of that."

Do the vets ever tell him to dial it back?

"Nah, they tell me keep going, always keep it up. 'Cause I made my mark as a loud, enthusiastic guy. 'Keep it up, just don't be a distraction for the other players.'

Patton says he wasn't always this exuberant, not until his position coach at Coffeyville (Kansas) Community College, Kelton Copeland, told the kid to either crank up the energy level or look for a job outside of football.

"I wasn't lazy," Patton said, "but I wasn't a hard-working person."

Harbaugh and Patton had a chat when Patton finally legally reported, but no hug.

"Nah, he ain't give me my hug yet," Patton said with a smile. "I guess I got to make some plays first before I get a hug."

Kaepernick doesn't have Patton's eager-rookie vibe, but he's no less the maniacal footballer Harbaugh spotted as the 49ers' future three years ago.

"He's the type of player who studies the game plan," Harbaugh said Wednesday, "studies the ready list, studies our practice tape, opponent's tape, and somebody that contributes to the game plan and formulates ideas, asks questions, knows what everybody on the offense is doing, and getting very good at understanding defenses and what they're trying to accomplish and what their adjustments are. Still evolving. ... Continues to learn. Continues to grow. He's always eager to learn, always eager to understand, eager to have input, as well."

When - if - Kaepernick and Patton hook up for their first joint touchdown, it's going to be a hell of a celebration.

S Eric Reid Feature Story

Niners rookie safety Eric Reid isn't panicking after unceremonious 1-2 start By Ross Jones, FOXSports.com

Eric Reid knows better than to panic. Playing three years at LSU, you learn how to deal with pressure.

So despite the fact the San Francisco 49ers are a surprising 1-2 with a struggling quarterback, a bangedup defense and All-Pro Aldon Smith away from the team while he gets treatment for alcohol dependency, the rookie safety Reid believes that the defending NFC champs will be just fine.

In his first three regular-season games, Reid has been a major factor in the 49ers defense with 14 tackles and both of the team's interceptions so far this season. While the 2012 All-America has grasped the defense quickly, he admits it hasn't been easy and that he has experienced some "growing pains" adjusting to the NFL. But spending extra time meeting with the coaches has paid off on the field, and has Reid playing with a new level of confidence.

When the 49ers decided to let Pro Bowl safety Dashon Goldson walk to Tampa Bay in free agency in the offseason, their plan was to address the situation through the draft. And after spending a first-round pick (No. 18 overall) on what they believed to be a can't-miss prospect like Reid, they expected he would play right away.

"For me this is a dream come true," Reid told FOXSports.com in a telephone interview Tuesday. "This is the job I've wanted since I've been in middle school and to have this opportunity is a blessing. I'm just grateful for every chance I have to go out and play with this defense in San Francisco."

Reid has been under the tutelage of defensive coordinator Vic Fangio, but the rookie attributes much of his growth to eight-year veteran and fellow safety Donte Whitner, who has looked after Reid on and off the field.

"We have veteran guys like Patrick Willis and NaVorro Bowman, but Donte is a safety so he knows what I'm going through on a play-to-play basis," Reid said. "He's definitely taken me under his wing. He's another coach for me. We have great coaches on the team, but he's given me a player perspective on things. He's always telling me how I can do something better or something to look out for on the field."

The 49ers will be undermanned for Thursday night's tilt against the Rams in St. Louis. Along with Smith, San Francisco may be without tight end Vernon Davis, who continues to battle a nagging hamstring. And Willis' status is uncertain after sustaining a groin injury in Week 3. That didn't stop Willis from calling an "out of the blue" meeting with the defense this week, stressing the importance of taking the season one game at a time and to not make too much of the disappointing start.

Although the 49ers employ an aggressive defense that relies on instincts and timing, penalties handicapped the secondary in the Week 3 loss against the Colts, cornerback Tarell Brown drawing three of the 49ers' six flags. But says that won't stop the secondary from challenging opposing wide receivers at the line of scrimmage.

"There has not been one word of that," Reid said. "Our corners are very aggressive and that's how we like them to play. We want them to challenge receivers. I guess we need to be a little more aware of how deep we are when we get past five yards, we have to let off a little bit. But that's the style of play our coaches ask of us to have."

The Rams pose threats on the outside with speedy receivers such as Chris Givens, Tavon Austin and Austin Pettis. The real playmaker in the Rams' offense, though, has been fifth-year tight end Jared Cook. The Rams acquired the 6-foot-5, 254-pound target from Tennessee in free agency and his immediate impact (seven catches, 141 yards, 2 TDs in the season opener, his last game in St. Louis) has the 49ers keying in on him.

"He's tall and deceivingly fast," Reid said of Cook. "You can see on film that he has a nice stride. We just have to be aware of him when he's on the field and the position that he's in. If the linebackers need help, then we have to help them but at the same time we just need to execute our calls."

If Reid has anything to do with it, he'll make sure that the 49ers don't get caught up in the hysteria that goes with the national spotlight and instead finish Thursday with a win.

S Eric Reid Feature Story

49ers' rookie Reid, grade-A student and dad, readies for first NFL start

By Matt Barrows, Sacramento Bee

Matching wits with Green Bay Packers quarterback Aaron Rodgers in your first NFL start may seem like a daunting proposition for a rookie.

Eric Reid, however, has had to grow up fast before.

In 2009, when the 49ers safety was 17, he had a 4.0-plus grade-point average, a starring role on his high school football team and, to everyone's surprise, a child. His daughter, LeiLani, was born three months before his senior year began.

Eric Sr. and Sharon Reid made sure their son knew LeiLani was his responsibility. Eric Jr. cared for his daughter on weekends and got a job as a cashier at his hometown Wal-Mart. He made \$8.10 an hour.

One year later, he improved his GPA to 4.6, was ranked the No. 4 safety in the nation and landed a scholarship to play at LSU.

"I never even knew he had a job," said Benny Saia, who coached Reid at Dutchtown High in Geismar, La. "He worked. He paid for diapers. He did everything he had to as an adult."

Maturity and responsibility are recurring themes with Reid.

Even though the 49ers traded to move up 13 spots in the first round to draft Reid, defensive coordinator Vic Fangio didn't want to just hand the starting free-safety job to a rookie, so he threw him into a four-way competition for the role.

But it quickly became apparent that Reid, who is 6-foot-1 and weighs 213 pounds, wasn't just athletically superior to his veteran rivals – he quickly caught up mentally, too.

"He's smart, he's very athletic, and he don't mind hitting," linebacker Patrick Willis said. "And he listens really well. It's not like you talk to him and he looks lost and doesn't know what to do. That's a big thing to be able to look back there and say, 'Hey, on this formation, I'm counting on you.'

At Dutchtown and LSU, Reid was known foremost as a vicious hitter.

"He tried to kill everybody he hit," Saia said.

But he also was a thinking man. Asked to describe his style of play after he was drafted, Reid pointed to brains before brawn.

"I'm a very cerebral player," he said. "I pride myself on knowing the defense. I pride myself on being able to get the guys lined up on the team, and being a great teammate and also doing my job."

Eric Reid Sr. was a three-time All-America hurdler for LSU from 1984-87 and is a member of LSU's Athletic Hall of Fame, but academics were paramount in his house.

Bring home a C on a quiz, a test, a paper or – heaven forbid – a report card, and there would be consequences. Mediocrity was not tolerated.

"If they came home with a C, they lost some privileges," Eric Sr. said of his children. "Eric knew that if he didn't take care of academics, he wasn't playing any sports. I only remember a couple of B's. The rest were A's."

Eric Jr. didn't get any breaks after LeiLani was born, either. When she was 6 days old, he watched her alone for the first time. He expected the newborn would sleep in his parents' room. After all, they had practice, having raised four kids.

Eric Sr., however, quickly squashed that idea. The baby, he told his son, is sleeping with you in your room.

The next morning, Eric Sr. asked his son how the first night went, and Eric Jr. said the baby slept pretty well.

"But how'd you sleep?" he asked his son.

"I didn't sleep at all," his son replied.

Said the father: "Welcome to parenthood."

S Eric Reid Feature Story

49ers rookie Eric Reid's mother also has football skills

By Dan Brown, San Francisco Chronicle

Eric Reid, the 49ers' first-round pick, inherited speed from his father. Eric Reid Sr. was a three-time All-American hurdler and an inductee into the LSU Athletic Hall of Fame.

Football? That comes from mom.

Sharon Guillory-Reid was a tight end and defensive end for the Baton Rouge Wildcats of the dearly departed Women's American Football League.

"This was full-contact women's tackle football. And I had the time of my life," she said with a laugh recently. "If I could go back and do it again, I'd do it in a heartbeat."

Alas, Guillory-Reid's pro football career lasted one meager season before Hurricane Katrina hastened the end of the Wildcats' existence.

These days, the part-time Bay Area resident hopes her son can have a more lasting impact on the football field. The 49ers traded up to nab Eric Reid with the NFL draft's 18th pick. Reid and his fellow rookies are taking part in a three-day rookie minicamp this weekend in Santa Clara.

The 6-foot-1, 213-pound safety was a key member of an LSU defense that ranked among the nation's best in points allowed, total yards and rushing yards.

In Reid, 49ers coach Jim Harbaugh finally gets the man he tried so hard to lure to Stanford. Harbaugh launched a determined, if quixotic, recruiting pitch trying to land a kid dead set on LSU almost from birth. (The Reids, both LSU grads, live just 15 minutes from campus.)

Harbaugh refused to surrender, figuring his wild card was the former Wildcat: He tried to work through Sharon.

"His mom is a wonderful, wonderful person, and we really connected through the whole process," Harbaugh said. "(Eric) was a very, very fine student. That was something that was very important to his mother. So I felt like we had a shot."

They did: Guillory-Reid says now that she was so honored that such a renowned academic institution wanted her son that she tried to get Eric to at least make an official visit. Eric told her a trip to Stanford wouldn't make any difference: He was going to LSU.

The defensive back went on to be a two-time All-American and a member of the All-Southeastern Conference academic honor roll over his final two seasons. Reid became just the second LSU safety ever selected in the first round, joining LaRon Landry (2007).

Now, as Reid gets adjusted to the Bay Area, his first scouting report will come from Mom, who plans to use her knowledge of the area to get her son settled. Guillory-Reid lives in Louisiana but has been making regular trips to the Bay Area for the past eight years.

As a registered nurse licensed to work in several states, she has spent significant time at Highland General Hospital in Oakland, as well as at San Leandro Hospital. Guillory-Reid works on a per diem (asneeded) basis because she likes the flexibility it allows her in working her schedule around her family.

So, since 2005, Guillory-Reid has been heading out to the Bay Area for two- or three-week stints before returning to her permanent home in Louisiana. She's scheduled to be here now.

"She has a ton of flight miles," Eric said. "She can show me around here."

And, boy, was Harbaugh right about Sharon's emphasis on education. Eric Reid and his siblings couldn't watch TV until all their homework was done. And in the summers they had to read -- even if nothing was required by school. With a standard that might have prepared Reid for the 49ers, Mom and Dad demanded their kids attack schoolwork with an enthusiasm unknown to mankind.

"They'd be like, 'Mom, you ought to be happy I got a B," Sharon said in a phone interview. "I'm like, 'No, a B for you is not acceptable to me. A B for another kid might be good, but I know what you're capable of. And you can easily make all A's."

When Eric got to the age where he wanted money for things like video games, his parents had a three-word answer: Get a job. By 15, Eric was working at a local water park. By 16, he was a Wal-Mart employee.

"I told him, 'I don't care if it's four hours or eight hours a week between practices: You work. You learn what it means to earn money," Guillory-Reid said. "I got him a little car, a 2001 Honda Civic -- in fact, I have it right now -- and told him that if he wanted to put gas money in it, he had to learn how to manage a budget."

Eric played football, basketball and followed in his father's fleet footsteps in track. Eric Sr. was the NCAA champion in the 110-meter hurdles as a senior in 1987.

Sharon, also an LSU grad, played recreational soccer, basketball and other sports -- before launching her short-lived career in the women's football league. Eric's gridiron scouting report: "I only saw a couple games. She was pretty good."

Along the way, both parents taught Eric that there's an academic side to sports.

"And he gets a really big kick out of studying playbooks and studying the other teams," Mom said. "Mentally, he knows what's going to happen next. He knows, 'If they do this, then, I'm going to do that.'

On draft day, Eric explained that the discipline of childhood now translates to game days. There's a reason his LSU teammates named him a permanent captain in 2012.

"I think I'm a very cerebral player," he said. "I pride myself on knowing the defense. I pride myself on being able to get the guys lined up on the team, and being a great teammate and also doing my job.

"I'm very fortunate to be on such an incredible defense with the guys that are up there now. And I just can't wait to get to work."

LB Aldon Smith Feature Story

49ers: Aldon Smith keeps growing

By Cam Inman, San Jose Mercury News

As part of a mercifully quiet offseason, 49ers linebacker Aldon Smith found time to return to his Missouri roots.

He stopped by his old school, Raytown High, where he spoke to an assembly and signed a jersey for the school's display case. Along the way, he delivered a message that would sound just as suitable for the 49ers as they prepare for Sunday's regular-season opener against the Green Bay Packers.

"I remember him saying: 'Shoot for your dreams. Shoot for your dreams,' " recalled junior Brian Taylor, the backup quarterback for Raytown.

Smith knows firsthand what it means to aim high. He enters his third season as the 49ers' pass-rushing maestro, with the league's single-season sack

Not bad for someone less than a month shy of his 24th birthday.

Six years ago, Smith was playing for Raytown High and "just trying to win the game on Friday," he said. Recruited to the University of Missouri, then drafted by the 49ers, Smith has compiled more sacks in his first two seasons (331/2) than anybody in the 30-year history of the statistic.

That shocks no one who saw him as a teenager.

"I can't tell you we were super surprised," former Raytown coach Ken Clemens said of Smith's NFL success. "We knew he had a special skill."

Raytown High is located about four miles from Arrowhead Stadium, home of the Kansas City Chiefs. The schools' trophy cases don't reflect much special about its football team, aside from one 8x10 photo: Smith's senior portrait.

Across the hall is the basketball team's treasure trove, including a group photo with Smith's 6-foot-4 frame centered in the back row.

"Our football team wasn't that good, so football wasn't my best way to get friends," said Smith. "Our basketball team was really good, so that helped out."

Before he transferred to Raytown his junior year, Smith was known mostly as a hoops player. He lived with his family in Cedar Rapids, Iowa, and played basketball but not football.

When his parents divorced, Smith chose to live with his father, Thurston, near Kansas City, rather than with his mother in Georgia "It was definitely a decision that weighed a lot on my life and how it's turned out," Aldon Smith said.

More decisions awaited him, such as: football or basketball? Clemens recalled that Smith was a "real good" basketball player who specialized in rebounding and defense. "He just couldn't shoot," Clemens said.

Smith's father preferred basketball for his son. "But he had to make his own decision," Thurston said, "and he made the right one."

In football, Smith excelled on defense, where he had 12 sacks and forced seven fumbles as a senior for a team that finished 3-7. Smith also helped out on offense.

"He was a great tight end in high school," Thurston said. "And I thought he stood out more on offense. But at that level, everyone focuses on offense, anyhow."

Missouri's coaches also saw Smith's two-way prowess during their recruitment of him. So they gave him a choice of which side of the ball he would play. "I felt defense was the way to go," Aldon Smith said. "I was better at it."

Good call. Smith went on set Missouri's single-season record for sacks (111/2) as a redshirt freshman, breaking the standard set by current 49ers teammate Justin Smith.

Drafted seventh overall in 2011, Aldon Smith promptly began terrorizing opposing passers. He had a franchise-record 191/2 sacks last season, all in the first 13 games.

A combination of a torn shoulder labrum, the opposition's increased focus on him, and Justin Smith's triceps injury hindered Smith's late-season production. The 191/2 sacks left him one short of the league leader, Houston's J.J. Watt, and three behind Michael Strahan's league record.

But Smith's contribution to the defense can't be measured by sacks alone.

"I don't think any situation is too big for him," 49ers defensive coordinator Vic Fangio said. "His Atlanta game (for the NFC championship) was as good a game as he played for us last year. He just didn't have any sacks. Even on the last play ... he gave us great rush and affected the play."

Fangio insists there is still more upside. He said Smith still can improve his technique and knowledge of the game, "little things" to raise his and the defense's production.

After a turbulent offseason last year -- getting arrested on suspicion of drunken driving, suffering stab wounds at his own party -- Smith is coming off a quieter 2013 offseason. He tinkered with mixed-martial-arts training and underwent surgery on that torn labrum.

And, of course, there was that trip back to Raytown High and the pep talk he gave to students about shooting for their dreams.

Six years ago, Thurston Smith was the one offering such encouragement to his son.

"As he's matured, he's understanding the game better," the elder Smith said. "With that, and staying healthy and humble, those are ingredients the future Hall of Famers had.

"He always tries to find a way to get better. He's never satisfied. To be in the league a long time, you have to have that mentality. I don't think he, or anyone, is going to be satisfied until he gets a Super Bowl ring."

LB Aldon Smith Feature Story

Aldon Smith Builds on Experience

By Taylor Price, 49ers.com

Two seasons, 33.5 sacks.

Aldon Smith has been a disruptive pass-rushing force to start his career with the San Francisco 49ers, but he's still striving towards bigger goals as he enters his third year in the National Football League.

It's an impressive frame of mind when you consider the starting outside linebacker's 33.5 sacks are the most by a player in his first two seasons in NFL history. The 6-foot-4, 258-pound linebacker reached the mark by passing Hall of Fame defensive end Reggie White's 31 sacks.

Smith isn't satisfied with his instant production which includes totaling the most sacks in consecutive seasons by any player in 49ers history. Smith also won the team's coveted Bill Walsh Award, given to the team's Most Valuable Player. Although he earned first-team All-Pro honors and was selected to his first Pro Bowl, San Francisco's third-year linebacker is eager to showcase more of his talents.

How can he do that?

"By improving off last year," Smith said after the first day of 49ers Organized Team Activities. "My rookie year I did alright. I came in next year and did better so I've got to do the same thing this year coming up, just keep getting better and not take any steps back."

Smith went from 14.0 sacks as a rookie to a single-season, franchise record, 19.5 sacks as a sophomore. Smith finished with the most sacks in the NFC and second-most in the NFL behind J.J. Watt's 20.5 sacks. He also donated \$5,099 for each of his regular season sacks to the Boys & Girls Clubs of San Francisco and East Palo Alto.

Even more impressive, Smith totaled his 19.5 sacks in San Francisco's first 13 games of 2012. The mark stands as the most sacks through a team's first 13 games in NFL history.

Smith remained a valuable contributor in San Francisco's Super Bowl run despite playing through a shoulder injury which lingered into the postseason.

Even so, Smith had time to do light Mixed Martial Arts training this offseason with an emphasis to improve his cardio. The 49ers linebacker plans to utilize various training methods like MMA throughout his football career.

"It was helpful," Smith said. "I didn't do it as much as I wanted to at the time, but I'll work myself back into that."

For now, Smith can't help but notice the rookie lockers filling up the walking space in the team's locker room. The third-year pro and No. 7 overall draft pick didn't have OTAs as a rookie due to the league's work stoppage in 2011, but he can still relate to what the newcomers are experiencing this offseason with the 49ers.

"It's cool seeing everyone come in and figure it out," Smith said. "That's where you were three years ago, so it's cool to help them through it."

Smith is growing with his experience as an outside linebacker, too. He played defensive end in college at Missouri, but feels more comfortable with the variety of roles he can play in Vic Fangio's 3-4 defensive scheme.

Smith now feels he can provide even more to the 49ers defense.

"I'm able to try and get the best out of everything I can offer," he said.

If that means being more of a leader, Smith is fine with that.

"It's something I've always tried to do," the 2012 team MVP said. "Vocal is not yelling, I've been cool with everybody so if I saw something, I'd open my mouth about it and people would listen.

"I'm trying to continue that and keep my leadership role up."

And while Smith feels more like a veteran in the 49ers locker room, he doesn't feel the need to call out opposing pass rushers for sport. Smith has previously talked about sack competitions with fellow third-year linebacker Von Miller of the Denver Broncos, but those conversations have quieted down now that they're entering year three of promising professional careers in their respective cities.

"We don't even talk about that," Smith said of his close friend. "We talk about our lives and make sure we're all good. We don't talk about sacks."

Smith and Miller might avoid sack banter, but there will likely be some back-and-forth when both players learn of their rankings in the NFL Network's Top 100 Players of 2013 list.

Smith has shot promotional interviews for other players in the top 100 and expects to be on the list in 2013 which unveils 10 players at a time in weekly installments.

"I don't know where I'm at, but for me being on the list it's a good feeling," the 49ers linebacker said. "They left me hanging last year, it should be interesting to see where I'm at this year."

Smith continues to be an interesting personality in the 49ers locker room. If his play didn't stand out enough, he was sporting a new haircut with a white headband after Tuesday's practice.

"It's the Jheri curl," Smith said with a grin. "I'm rocking this."

DT Justin Smith Feature Story

49ers' Justin Smith is never one to coast

By Eric Branch, San Francisco Chronicle

Before they fully realized he was as steady as the sunrise, some of those closest to 49ers defensive tackle Justin Smith worried success would change him.

Ron Cole, his coach at Jefferson City (Mo.) High, wasn't thrilled when Smith accepted a full-ride scholarship to Missouri before his senior season. With his college future secured, Cole figured Smith would coast. Instead, Smith resided in the weight room, never missed a practice, led Jeff City to a state championship and was in the weight room the morning after the state-title game.

"Nothing changed," Cole said. "Just being who Justin is -- he stayed the exact same."

Four years later, D.J. Thrash, one of his best friends since childhood, worried that Smith, the No. 4 overall pick in the 2001 NFL draft, would change after becoming an instant multimillionaire. A few months after the draft, however, Smith returned home and Thrash explained that he'd lost his cell phone number. When Smith said he no longer had a phone, Thrash was perplexed.

"He said it was \$40 a month and that was too much money," Thrash said. "I was like 'Really? What in the world's wrong with you, man?' That's kind of when I knew Justin wouldn't stray far from his roots."

Smith's roots are in central Missouri. He spent much of his childhood on his family's cattle ranch in Holts Summit (pop. 2,935), which is about 125 miles away from the Edward Jones Dome, where the 49ers will visit the Rams on Thursday night.

The 49ers (1-2) will arrive looking a bit different than the team that played in the Super Bowl less than eight months ago. They are on their first two-game losing streak since 2010, have suffered their worst back-to-back defeats since 2006 and transcendent quarterback Colin Kaepernick has crashed to earth with six turnovers and no touchdowns the past two weeks.

On Thursday, their defense could also be without two All-Pros. Outside linebacker Aldon Smith entered a treatment facility this week for a substance-abuse problem and inside linebacker Patrick Willis might be sidelined because of a groin injury.

Any guesses on who's stayed steady through the 49ers' mini-storm?

In Week 1, Smith, who turns 34 on Monday, was the reason Packers guard Josh Sitton had three penalties, including two holding calls. In Week 2, he memorably bull-rushed Seahawks center Max Unger into Tacoma. Last week, he had San Francisco's only sack against the Colts.

Beyond his continued All-Pro on-field performance, Smith has contributed in his role as team captain. Last week, Jim Harbaugh asked Smith to deliver "Wise Words," a post-Friday-practice ritual in which a player offers a message to his teammates. Smith delivered a message he's lived out: Don't let success make you soft.

Yes, 12 years after signing his first NFL contract, the four-time Pro Bowler is still allergic to the trappings of stardom: He doesn't do commercials, magazine covers (he's rebuffed Sports Illustrated) and he declined a one-on-one interview for this story. His charity work is done with the understanding that it won't be publicized.

Last week, though, he did explain the gist of the message he delivered to members of a team that went 24-7-1, won two division titles and reached the Super Bowl the previous two seasons.

"Anytime, a team or people are having success, it's a natural reaction to exhale a little bit," Smith said. "I don't think that's what we're doing, but just to be aware of it."

In Holts Summit, they're still waiting for Smith to exhale. He grew up on cattle farms with his parents, Dave and Ginger, and his older sister, Sarah, but much of his legendary work ethic can be traced to his paternal grandmother, Virginia Mae Smith, who died in 2009 at 84.

His teammates call Smith "Cowboy." But his family has often called him "Virge," a nod to the former nurse who had a never-ending list of farm chores that needed to be finished.

Asked about his mother's influence, Dave Smith laughed: "You had to work every second. And you had to feel guilty if you weren't."

And Justin inherited the work gene. At 2, Smith cried when his dad left him inside and toiled on the farm. At 4, he'd attempt to lift 20-pound buckets of grain onto the tailgate of Dave's truck, topple backward from the weight, beat the corn dust off and try again. Later, he'd do anything to make farm work even harder to get a more strenuous workout. A wagon had flat tires? He wouldn't inflate them. A riding lawnmower? No thanks. He pushed a hand mower. During youth baseball games, he did pull-ups in the dugout.

Recognizing Justin's aptitude for back-breaking work, Cole, who has his own ranch, hired him during the summers before football practice began.

"I couldn't afford a hay elevator that shoots it up to barn," Cole said. "So I just had Justin throw it."

Smith's maniacal work ethic has been well-documented during his 13-year career. A favorite offseason bit of training: Doing squats until he vomits. He even places a trash can in the middle of the weight room. It all traces back to Holts Summit.

"When he goes to the gym to work out four times in a day," his sister, Sarah Dubbert, explained, "he's being Virge."

Smith credits his upbringing for his football success. And his attachment to his roots explains why he owns – of all things — a golf course in Holts Summit.

Smith, of course, is pure country, not country club. He famously has an Anheuser-Busch tattoo on his left bicep and his father doesn't recall his blue-jean-and-cowboy-boots-wearing son ever wearing a tie (he did wear a sport coat at the 2001 draft, he notes).

Smith seldom golfs, but the Railwood Golf Club occupies acres that used to be his grandparents' farmland. His dad grew up here amid rolling hills dotted by oaks, maples and sycamores. When the golf course was in financial trouble about 10 years ago, Smith stepped in and bought it. He's more concerned about making sure the largely blue-collar clientele can afford 18 holes than turning a profit: It costs \$25 to play, with a cart, on the weekends.

Asked about Justin's desire to buy Railwood, Dave allows that, yes, the land has meaning to his son. But he doesn't offer much more. The Smiths, you see, don't really do sentimental.

Dave, for example, developed Guillain-Barre syndrome when Justin was 9. The rare muscle disorder left him completely paralyzed, in a hospital, for seven months, barely able to blink. He spent about two years in a wheelchair, nearly died on several occasions and still walks with a limp 25 years later.

How did their father's illness affect Justin and Sarah, who was 11 when Dave got sick? Sarah doesn't look back with outward angst. They simply ploughed ahead, she explained: "You were out on the farm. The hay still had to come in. The cows still had to be fed. That's just the way it was. That became the norm for that period of time. I don't know that we ever thought about it any other terms."

The not-cushy lifestyle is what Smith wants for his three sons, who range in ages from 5 to 3 months. Those close to him believe he and his wife, Kerry, who grew up in Moberly, Mo., and met Justin in college, will leave the Bay Area and return to their home state after Smith retires. Smith, who negotiated his own two-year contract extension in June that includes \$9.5 million in guaranteed money, can afford a fleet of hired hands for his future life on his farm. But his boys would be missing out.

"He wants to buy land to have them work it," Thrash said. "He wants them to get out of air-conditioned house and the pool and go sweat."

Before retirement, however, it appears Smith still has plenty of football left to play. On Thursday, he will make the 189th start of a career in which he's missed just two games because of injury.

The 49ers will arrive looking different than they did en route to winning the NFC title last season, but one element of their team hasn't been altered.

"There's not much that changes," his sister said. "At the end of the day, he's got a lot of country boy in him. He is who he is and you can take it or leave it. One thing I've never really worried about is Justin ever changing."

T Joe Staley Feature Story

The Joe Staley Experiment

By Taylor Price, 49ers.com

It's hard not to eat everything in sight in the 49ers cafeteria. For one, you can always find cookies and brownies. Sometimes they even have Rice Krispies Treats with Oreo pieces inside. If that's not tempting enough, there's plenty of carbs to go around. The meals, available three times a day, are there to help players keep their weight consistent throughout the year. But the healthy options far outnumber the guilty pleasures. The never-ending salad bar, steamed vegetables, grilled chicken breasts and fish of the day option remain available on a daily basis.

Joe Staley has no problem navigating through the meal room. The two-time Pro Bowl left tackle maintains a disciplined approach. Staley, a former first-round draft pick, was once a 250-pound college tight end who ate everything in sight to become a 300-pound blue chip offensive line prospect. Staley could revert back to his days of eating heavy meals and keeping his body large and in charge like many of the linemen found in today's National Football League. But he doesn't. Staley prefers a complex and colorful lunch, much like his personality. It's a Friday afternoon in April and there are two pieces of grilled chicken covered with sliced avocados lying next to an assortment of vegetables – even brussels sprouts – on the plate. Talk about discipline. The 49ers blind-side protector isn't looking the other way when he's fueling his body during offseason workouts; he's carefully tailoring his meals to match his training habits.

"I eat this stuff every day," he says, digging into a leafy spinach salad to go with his protein plate.

Staley is smart on the field and puts just as much thought into the decisions he makes away from it. That, in a nutshell, is how Staley has grown into the player he is now entering his seventh season in San Francisco.

It's that thoughtfulness combined with one of the biggest personalities in the locker room that has turned him into one of the team's biggest leaders. Big, however, really isn't the appropriate word for it. Looking at the 6-foot-5 tackle, his appearance is nothing like it was years ago when he felt his body break down and foot speed diminish. Staley has since trimmed his weight, increased his strength and become a role model for aspiring offensive linemen. Why you ask? Because he can do it all.

Staley is as good at dropping anchor to neutralize bull-rushing defenders as he is at asking stupid questions to some teammates. The 49ers left tackle is one of a kind. And, he just so happens to be coming into his own. The athletic competitor is changing the game for left tackles in the NFL. Most of this year's top offensive tackle prospects want to be like him, too. Maybe not host a show on a web site like "The Joe Show," but they want to play the game just like him. They want to be tough, intelligent, consistent, nimble and passionate. That's No. 74 in a nutshell. And the nut that he is, is too good of a player to ignore.

SKINNY JOE SHOW / the 250-pound tight end

Rockford doesn't churn out Division I football prospects like other areas of Michigan. It did, however, produce Staley, the first, first-round draft pick in Central Michigan football history. Staley wasn't destined to be a first-rounder when he accepted a scholarship to play tight end for the Chippewas. Truth be told, he just wanted to play football for as long as possible following a football and track career at Rockford High School. The NFL was hardly in Staley's mind back in 2003 when he appeared in 11 games as a true freshman, catching 11 passes for 130 yards and one touchdown.

"It was never a goal," Staley says sitting upright at 49ers headquarters in Santa Clara. "It wasn't like I came to school saying, 'My goal is to become an NFL player.""

That's precisely what happened though. After Central Michigan suffered a sixth-consecutive losing season, the coaching staff that recruited Staley was replaced by up-and-coming Grand Valley State

coach, Brian Kelly. Central Michigan's program would enjoy its best years in the coming seasons, the very same years Staley switched from tight end to offensive tackle.

It was the collective idea of Kelly and line coach Jeff Quinn, who knew what they're doing on a football field. It also turned out best for all parties involved. Kelly has since moved on to head coaching stints at the University of Cincinnati and Notre Dame, where he led the Irish to the BCS title game in 2012. Quinn, the energetic offensive line coach, was hired as the University of Buffalo's head coach in 2010.

At first, it wasn't an easy sell. Staley would have to put aside his receiver gloves for padded blocking gloves. He also had to go on an uncomfortable weight-gaining spree. Staley considered the move for a few days and eventually accepted the challenge. If it would help the team, Staley was up for it. Even if the change meant waking up at 2 in the morning to drink 2,000-calorie weight-gaining milkshakes and lifting weights twice a day. Staley did those things in college and never lost his quickness along the way.

"It was a big step because No. 1 he was a very good tight end. He probably would be playing in the NFL as a tight end if he had stayed at that spot," says former CMU strength coach Paul Longo, the current strength and conditioning coach at Notre Dame. "We saw him as having the ability of being a great left tackle. Once he made up his mind, he never looked back."

Quinn, Staley's collegiate position coach, had a history of identifying athletic players at other positions and switching them to offensive linemen. Staley would be his latest and perhaps, greatest, experiment. "With a high-tempo system of offense, you need athletic offensive linemen," Quinn says. "We weren't just going to run power, we were going to run screens and pass pro. You needed guys with quick feet and good smarts. That's what I was looking for."

The Chippewa coaching staff recognized Staley's strong work ethic and adaptability; they also knew they were dealing with a team-first player who loved the game. Staley, however, had reservations. He felt like he was a liability as a blocker, so when the coaches approached him about moving to the line it was most perplexing.

"I was really confused with it," Staley recalls, "but they said put in a lot of hard work. I had the right mindset about it. I've always been about the team, doing what I could do to help the team. They sold me on that was the best position for me to help the team win, so I did it."

CMU was looking to rebuild its depleted offensive line depth and had a system that fit Staley's athletic talents. Quinn saw a gifted tight end in Staley, but he also saw a tall, lean, passionate kid. Quinn recalled the initial conversations involved a selling on his part. But Staley, the ultimate team guy, accepted the opportunity to help his school as a tackle. "When those things are both there along with the talent," says Longo, "you know you really have something."

The weight gain came easy – Staley put on 20 pounds the first offseason under Longo's workout and meal plan. Still, Quinn was apprehensive about how the converted tight end would physically and mentally adjust to the new position. But those concerns were put to rest early.

"Joe was maybe no more than 250 pounds soaking wet," Quinn recalls. "We had a tough practice one day and I remember Joe coming off and his face-mask was full of dirt. I looked at him and wondered is this guy really into it or not? I said, 'How you doing Joe?' and he grabs me, he says, 'I love this (expletive)!"

He did, indeed. Staley started 11 games as a right tackle in 2004. He took his lumps early on but learned the techniques needed to excel in Division I football. The following year, Staley moved over to left tackle and didn't allow a single sack while recording 53 knockdowns in his first season as a blindside protector. By the start of 2006, NFL scouts flocked to CMU to learn about Staley. The Chippewas went 10-4 in Staley's senior year and won the Motor City Bowl, the first bowl victory in school history.

Staley was instrumental in that success. He also had a great time doing it. Was the future 49ers left tackle the very same outgoing player that fans see on "The Joe Show?" Yes. Very much so, according to coaches who laughed at his impersonations of teammates and coaches. Staley's personality has always been one of a kind. "The Joe Show" was always rolling; it just didn't have cameras to capture it. "That would be accurate," Longo says. "That hasn't changed. He just got bigger; it was a skinnier Joe Show back then."

Humor aside, Staley was all-business on the field. Quinn recalls Staley allowing one sack during his senior year and that didn't come against Big Ten opponents: Michigan, Michigan State or Penn State. Considering he went from 225 pounds in high school to 290 as a senior in college, Staley's rise on NFL draft boards was quite impressive to say the least. All the while, he maintained his speed. Staley's 40-yard dash clocked in at 4.7 seconds at his college pro day.

"He's one of the smartest and most knowledgeable players I've ever coached and is very sound with his fundamentals and techniques," Quinn recalls. "He finished. This guy played as hard as he could every snap. That was something we instilled in that group and they were rewarded, they won a MAC Championship Joe's senior year because of his leadership. The next thing you know, we go to a bowl game and he's drafted in the first round."

DIET RIOT / the anti-weight loss campaign

The 49ers not only drafted Staley in the first round of the 2007 draft, they traded a first-round selection in 2008 and a fourth-round pick in 2007 to the New England Patriots in exchange for the No. 28 overall pick to get him. Staley was their guy.

But it wasn't just San Francisco that tried to acquire his services. The Kansas City Chiefs were also in pursuit and were strongly considering making Staley their pick at No. 23. San Francisco's offensive line coach, Mike Solari, was a member of the Chiefs coaching staff in 2007 and remembers Staley nearly being Kansas City's choice.

"We also had him really high," Solari recalls. "It came down to the situation where we felt we needed a receiver, Kansas City chose Bowe, but Joe was right in the conversation on if we were going to take his card up."

The longtime offensive line coach who was with the 49ers from 1992-96 and returned to the team in 2010 can still remember spending time with Staley before the draft. Solari also recalled why teams were enamored with the CMU prospect. "Joe stood out just with his ability to run and move in his perimeter blocking," Solari says.

Staley began his professional career as a right tackle where he started all 16 games as rookie in 2007. The following year, Staley moved to the left side of the line and continued his heavy eating and lifting schedule. Staley got up to 325 pounds by the end of the 2009 season, but he also felt it was a detriment to his on-field success. In 2009 and 2010, Staley only started in 18 games, nine in each year. Injuries and slow foot-speed made Staley want to change back to his college playing weight.

"I was fat," the left tackle says looking back on his appearance. "Everybody would tell me you have to be a certain size to play in the NFL and I kept gaining weight. By my third season it was the first time I really felt like I lost all the foot speed that I had, the agility. I was sacrificing all of that just to put on weight. I didn't feel like I was a good player anymore. Then I started getting injured. After that fourth season I was about 320-325, I said to myself, 'My career is going to be over before it really begins."

Staley made a decision in 2010 to get back to his style of play and work towards achieving a leaner body. He worked out with teammates at San Jose State University during the NFL's offseason work stoppage and maintained his focus of adding strength and losing weight. It worked. By Staley's fifth season he reported to camp at 308 pounds and went on to make his first Pro Bowl.

The choices Staley made were well-received by his former coaches, too. Quinn credited it to Staley being an intelligent football player. "He's really true to what will make him most successful," Quinn says while taking a break in between Buffalo's spring practices. "He's tailor-made it into what fits him. It's not about the weight, it's about the body fat, the body composition, the ability to anchor and still have strength and power."

Staley's evolution also speaks to a trend in football at all levels. Offenses need quick linemen to neutralize the athletes on the other side of the ball. If defenses are more explosive, players like Staley have to compete with their foot speed. "You don't need to be 330 pounds to be an effective offensive lineman," Quinn says. "It's a myth. I was always looking for lean body types. For Joe, it's been cool to see what he's been able to do."

NOSE BRO / round 1 of 19

Staley kept the same mindful approach to his offseason workouts before the 2012 season and enjoyed the best year of his professional career. The 49ers won a second consecutive NFC West title and reached the franchise's sixth Super Bowl. The offensive line was recognized by several media outlets as the best in football, including by Hall of Fame coach John Madden who named them his "Most Valuable Protectors." Staley made his second consecutive Pro Bowl at his preferred playing weight.

To get there, however, the blindside blocker dealt with a shot to the system in Week 1 of what turned out to be a 19-game schedule. In the season opener against the Green Bay Packers, Staley faced another Pro Bowler, outside linebacker Clay Matthews. The Packers standout totaled 2.5 sacks in the game and left his mark on Staley.

After repeated collisions in the first quarter, the bridge of Staley's nose was cut from his own helmet rubbing down on his face. It was painful. Staley's white road jersey was covered in his own blood before San Francisco even made to the locker room inside of historic Lambeau Field. Not to be deterred, Staley produced an inspired second-half performance against one of the league's best edge rushers.

"I viewed it as he was being a tough guy, a team-guy first," 49ers co-offensive line coach Tim Drevno says. "He would find a way mentally to push through it. He's going to help us try to win the football game. At Green Bay, he was battling one of the best defensive rush guys in the league – it was courageous."

"Joe is a tough guy," Solari says, echoing Drevno's stance. "He's not just a hard worker, he'll compete and when his nose was busted open, he didn't want to come out. He got it cleaned up and he said, 'I'm ready to go.' He has accountability to his fellow offensive linemen. Those guys took a lot of pride in playing together and Joe sets the table in that aspect."

Staley dealt with the pain from his nose. In doing so, he battled in the run game against Matthews and opened lanes for Pro Bowl running back Frank Gore. San Francisco's balanced offense that day all but took the wind out of Green Bay's sails as they defeated the Packers on the road for the first time since 1990. Staley's college coaches took tremendous pride in seeing their former pupil succeed in challenging circumstances, too.

"You talk about mental and physical toughness, Joe represents that," Quinn says of Staley's gutsy performance in Green Bay. "That's what Joe's all about. In this game, your toughness will be revealed. A lot of guys can make excuses. That's not Joe Staley. His mindset is all about winning."

LUCKY 13 / passing the torch

Staley is looking at the upcoming 2013 season the same way he viewed the past two years under Jim Harbaugh. He's eating smart and training harder. He's also showing his veteran wisdom even more than ever.

"You have to do what plays to your strengths," Staley says. "My strength has always been being quick, athletic and being able to move well. I don't want to sacrifice that just to be a certain size."

In Staley's mind when you get too light, the opposition tries to bull-rush you. Strength is crucial. That's been the emphasis of the left tackle's off-the-field training. "If I lose weight, I have to keep my strength up," he says. "Right now I feel stronger than I've ever been, while also being smaller I've ever been in my career."

The workouts, now being done at 49ers headquarters as part of the team's offseason strength program, remain important to Staley. That's why he continues to set the tone with the commitment needed in training. Drevno thinks of Staley as another coach in the o-line room. "He's one of the tireless, hardest workers," the offensive line coach says. "Football is important to him. It's a coach's dream to work with him because he's such a complete guy."

Besides asking the right questions in meetings during the season, Staley tirelessly studies opponents, with an eye on always looking for insight on the opposing pass-rusher's best moves. Those study nights won't take place for some time though. For now, the players are in the second week of offseason workouts to be followed by two weeks of on field instructions from the 49ers coaching staff. Then comes organized team activities and minicamps. Drevno can hardly contain his excitement. He can't work with the players just yet, but he'll be ready when the time comes.

"You're like a little kid in the candy store when the guys get back," the 49ers line coach says. "It's awesome to start working with them when the time comes for us to do that. Going on the field and being able to coach is your medicine. You can only do so much film-watching, you need to break the huddle, get down on the line, see the ball handed off to Frank Gore, or see Colin Kaepernick standing back there throwing a bullet to somebody... You get a new surge of energy for the year. And this is a good football team; all we can do is get better in what we do."

To get better, the 49ers will rely on leaders like Staley. Solari appreciates how his left tackle sets the example for the younger linemen on the roster, how he treats offseason workouts and practices like regular seasons games.

"It doesn't matter if it's an OTA, a minicamp, a training camp or during season, Joe's always going to give you all he has," Solari says. "He has great work ethic. The way he approaches the meetings, he's always prepared. He wants to know what's going on and he's very detailed."

Solari has worked with several athletic linemen during his coaching career. He also knows how those traits were stressed by legendary 49ers offensive line coach Bobb McKitrrick, an inspirational coach who passed away from cancer in 2000.

"Joe fits that standard," Solari explains. "Bobb always wanted athletic offensive linemen and Joe fits tradition of athletic offensive linemen being able to play low to the ground. Joe is right there with the Harris Barton-type of athlete."

Solari has enjoyed seeing Staley's maturity in the last three seasons he's worked as the 49ers offensive line coach. Solari appreciates how his left tackle continues to hone his craft and play with better technique, especially learning the best ways to use his hands to counteract aggressive pass-rushers.

As the offensive line coaches dig through this year's draft prospects, they couldn't help but notice several incoming rookies mention Staley as a source of inspiration. Top tackle prospects like Eric Fisher and Lane Johnson singled out Staley's as a role model for their own athletic play.

"Quite a few of them have been a tight end earlier in their careers because of the athleticism you're looking for and the foot speed," Solari says of the offensive line prospects he's studied in this year's draft. "Joe was able to develop and put the weight on properly, he was a leaner athlete. Being leaner, you're

quicker and have more athleticism in your body, more of a quick-twitch. In this year's draft you're seeing former tight ends become tackles.

"The nice thing about Joe is that he can fit into any system because he is quick, he is explosive and he does a great job of playing with leverage. He's always got knee-bend. You appreciate Joe when you watch his athleticism and his ability to stay with defensive ends that are fleet-footed."

Staley, on the other hand, hasn't paid much attention to compliments he's receiving from incoming rookies. He does, however, appreciate Fisher's rise in prominence. The offensive tackle figures to be the next CMU prospect to be drafted in the first round and the highest ever in school history. The tackles spoke at Fisher's pro day, too. Staley has given back generously to his alma mater, all while supporting charities that look out for children. Staley always makes a point of making an offseason trek to his home state to check up on his family and school.

"When I go back there it reminds me of how long ago it was," Staley says. "I didn't have any aspirations of playing in the NFL when I got to college. I was just happy to be playing college football; it was something I was happy to do. It was the way my career went, becoming a draft prospect to someone who was drafted kind of high and here I am, working."

Staley might not want to dive too deep into his remarkable journey, but his former coaches love every moment of it though.

"I have a ton of respect for Joe," Longo, the former strength coach says. "He's earned his success every step of the way. It's nice to see when you have a vision for the kid and the kid buys in and that comes true. In our business that's as good as it gets. It's a life-changer for the player."

Turns out, the weight shakes and double-day workouts were all worth it in the end.

"Joe is the epitome of what you can become through strength and conditioning," Longo adds. "To make such a big change like that and be at a small school and put on all that weight and take it all the way to a Super Bowl and two Pro Bowls, it's inspirational. I use him as an example to my young players. This is what you can be.

"He doesn't know it, but he inspires a lot of the young guys who are out there right now."

Quinn shares Staley's rise to NFL stardom to all of his linemen at Buffalo as well.

"It's a great story. He's a great example and a great man. We're all really proud."

LB Michael Wilhoite Feature Story

Parents boost 49ers linebacker Michael Wilhoite

By Eric Branch, San Francisco Chronicle

As a general rule, NFL job prospects are bleak for former Division II players who are selling shoes at the West Ridge Mall in Topeka, Kan., a year after leaving college.

Granted, it's a small sample size, but employment at the Finish Line typically represents the end of the line for a football player.

Such was not the case, however, for 49ers inside linebacker Michael Wilhoite, who always had two fans with an unwavering belief he'd play in the pros: his mom and dad, of course.

"Oh, no, I never doubted Michael would do it," said his mom, Jan Buchheim. "It's his determination. If you tell Michael no, or he can't do something, or something just can't be done, he'll do it if he's got his mind set to it."

Evidently.

Twenty months after he was peddling sneakers and living with his mom in Topeka, Wilhoite, 26, is Kurt Warner Lite: a small-college player from the Midwest who toiled at a regular-Joe job before improbably realizing his NFL dream.

Now, after thriving on special-teams as a rookie last year, Wilhoite appears poised to pen the next chapter in his rags-to-riches tale.

With the 49ers seeking a capable backup for All-Pro inside linebackers Patrick Willis and NaVorro Bowman, Wilhoite began training camp as the next man up. And he's since strengthened his hold on the No. 3 spot: With Willis sidelined with a broken hand that apparently won't cause him to miss a regular-season game, Wilhoite started Thursday and collected a game-high 10 tackles in the preseason opener against Denver.

A college safety, Wilhoite has flashed athleticism that allowed him to play six positions, including quarterback, in high school. One example of Wilhoite's athletic prowess: He had a 36 1/2-inch vertical jump before the 2011 draft, 7 inches higher than Bowman leapt at the 2010 combine.

"He's not too far from me and Pat," Bowman said. "He has the ability to do the things that we do."

Less than two years ago, Wilhoite wasn't doing much of anything related to football. After finishing his career at Washburn University in Topeka, he played a season in the now-defunct United Football League with the Omaha Nighthawks.

That stint in football's minor leagues didn't inspire an NFL call. So he went to work. A lot. During a six-week stretch starting in November 2011, he worked at the Finish Line, was a personal trainer at Maximus Fitness and interned at WIBW Radio in Topeka.

He didn't give up on football, though. He routinely rose at 5 a.m. to work out before returning home to shower and cook eggs that he ate on his commute to the mall.

His pre-dawn workouts started when he was a 190-pound, 6-foot redshirt freshman at Washburn who was buried on the depth chart. He began rising with the roosters to change his standing and the perspiration paid off: He finished his career as a 240-pound, three-time captain with professional aspirations.

Looking back, he realizes friends probably thought his I'm-going-to-play-in-the-NFL talk was delusional. But his mom and dad, Greg Wilhoite, who divorced when he was 18, were all back slaps and you-can-do-its.

Even when he was selling sneakers and living at home.

"The situation I was in, most people would say, 'You're crazy. Why are you still trying? You look like a fool,' " Wilhoite said. "But my parents never did. I think that's one of the reasons why I kept pursuing it, because they never questioned it. They never thought for one second that I couldn't play at this level."

Fortunately for Wilhoite, he eventually found another believer: the 49ers.

He was signed to San Francisco's practice squad on Dec. 14, 2011, and stayed there for the first 12 weeks of the 2012 season. After his promotion to the active roster, he made a mark on special teams: In eight games, including the playoffs, he had a team-high 11 special-teams tackles.

Entering his second season, he's learning the finer points of inside linebacker, a position he did not play in college. He's still adjusting to shedding blocks from 320-pound guards, and diagnosing run plays. He has kept up in coverage, presenting a challenge for tight end Vernon Davis, one of the 49ers' fastest players.

"I've gone against him quite a few times and, to me, going against linebackers, sometimes it's really easy," Davis said. "With him, I really have to approach him as if he's a safety or something like that because he's quick, He's fast. He's a tremendous athlete."

On Friday, Wilhoite will enjoy a homecoming when the 49ers visit Kansas City, which is about 70 miles from Topeka. At Washburn, head coach Craig Schurig will cancel team meetings so his players can gather and watch Wilhoite play on TV.

A group of about 50 friends and family members will be at Arrowhead Stadium, including Wilhoite's parents. His mom always believed, but even she struggles to comprehend how her son went from out of the house and onto her television.

"It's like I asked someone the other day: Do mothers ever get used to this?" Buchheim said. "Do mothers ever get used to seeing their sons doing something like this? I just don't know if I'll get used to it, but it's a wonderful feeling."

McDonald out: Head coach Jim Harbaugh said rookie tight end Vance McDonald, a second-round pick, won't play Friday because of an undisclosed injury. Harbaugh said McDonald could be sidelined for about seven to 10 days.

CB Eric Wright Feature Story

Eric Wright Returns to Football Roots

By Taylor Price, 49ers.com

Eric Wright has a chance to play professional football in his backyard. Literally.

The seventh-year veteran cornerback was recently activated from the team's Reserve/NFI list and is awaiting his opportunity to suit up for his childhood team, the San Francisco 49ers. The 49ers made room for Wright on the 53-man roster by releasing veteran Nnamdi Asomugha earlier this week.

Wright grew up in the Bayview-Hunters Point district of San Francisco and is eager to play for his hometown team, whenever he gets the chance in the team's remaining eight regular season games.

"Candlestick is literally in my backyard," Wright told 49ers.com. "I could pretty much walk to it."

The 5-foot-10, 193-pound cornerback spent the first nine weeks of the season on the NFI list, but was able to work out with teammates and participate in meetings. Wright made it a priority to bond with his new teammates and consistently display his work ethic.

Wright, a starter of 81 of his 85 career games with three different teams, called his time away from the field, "a very humbling experience."

Being back in the Bay Area has revitalized the cornerback, even if it means handling extra ticket requests for upcoming games.

"Having an opportunity to play for a team I've been watching my whole life is something that's a testament to hard work," Wright said. "It's something the kids can look at, that dreams do come true.

"I will have a lot of ticket requests, but I'll handle it accordingly. I'll get my family members out here and my immediate family will always be here to support. These are people who've been there my whole career and my whole life supporting me, they know it's a dream come true and they're exited for me."

Defensively, Wright offers the 49ers defensive depth at both perimeter and slot coverage duties. Wright had 363 career tackles and 14 career interceptions.

"The experience helps, not only to play in different systems, but having to adapt to different systems," Wright said. "I was able to relate to different things I've done in the past and learn some new things at the same time.

"We definitely have one of the best defenses in the league from a schematic standpoint and from a player standpoint."

Wright joins the NFL's No. 8 pass defense, a unit that allows an average of 220.5 yards per game. Wright aims to complement an improve secondary in any form or fashion.

"It's a great group of guys," Wright said. "They've been playing very well for us and have a great grasp of the system.

"I'm excited to have the opportunity to help out in any way I can and help out to an already solid unit."

CB Eric Wright Feature Story

49ers Eric Wright ready to start a new phase of his life

By Kevin Lynch, SFGate.com

For every wayward NFL player like Richie Incognito, there's 10 others like the 49ers newly activated Eric Wright. The cornerback and San Francisco native has wrestled with his own problems, including arrests for suspicion of DUI and a suspension for performance enhancing drugs.

Now, Wright is dedicating himself to fatherhood, his craft, and humanizing professional athletes. Take playing cornerback first, which Wright might be doing as this Sunday against visiting Carolina, Wright said the mental part comes last, particularly from a player who last played in 2012.

"It's more just doing the movements, it's hard to simulate that, other than just doing it," Wright said. "Getting lined up, pre-snap reads, shifts, motions, to do all that you have to do it to get in shape and I mean in shape mentally."

When and how Wright fits in still needs to be worked out. The top three cornerbacks, Carlos Rogers, Tarell Brown and Tramaine Brock have graded out highly and will be near impossible to dislodge. Wright could serve as a dime back when the opposing offense goes to six receivers. He would need to supplant Perrish Cox for that role.

Other than football, Wright has been greatly affected by the birth of his now seven-month-old daughter, Reagan Joelle Wright.

"It's something you really can't describe, it puts a lot of things in perspective," Wright said. "It's something you dream about your whole life and it's something you are responsible for. It's definitely very, very different. It's another thing in my life that I want to be the best at. I was blessed to have a great father and great role model and I strive to be that for my daughter."

Wright talks to his own father, Talim, often for advice. He's also all in as a dad from going to birthing classes with his wife LaTanya to changing diapers today.

At his website, ewright21.com, Wright is extremely positive about life events. He does the same thing on his twitter page, hoping to interject some humanity into a profession that's increasingly becoming dehumanizing.

Wright said he actually understands those who lash out on twitter. He grew in Hunter's Point, just outside Candlestick Park, and was a huge fan of the 49ers in the glory years.

"Somebody out there might be in the exact same position (in life) as me, I just happen to be a professional athlete," Wright said. "I use social media and my website a lot to bring the humanity (back into professional athletes) I try to raise awareness towards everyone in this field."

When signed, 49ers coach Jim Harbaugh said Eric Wright could be a great story. Soon, he will take the next step in that story by resuming his NFL career.

"My next down I will be playing it as a father, that's cool, really cool," Wright said.