





SUNDAY, OCTOBER 18, 2015 | 1:25 PM PT



SAN FRANCISCO 49ERS GAME RELEASE



SAN FRANCISCO BALTIMORE VS RAVENS



SUNDAY, OCTOBER 18, 2015 | 1:25 PM PT LEVI'S® STADIUM | SANTA CLARA, CA | CBS

| 2015 SEASON SCHEDULE | | | |
|----------------------|----------------------|-----------|--|
| DATE | OPPONENT I | TIME (PT) | |
| | REGULAR SEASON (1-4) | | |
| Sept. 14 | Minnesota | W, 20-3 | |
| Sept. 20 | @ Pittsburgh | L, 18-43 | |
| Sept. 27 | @ Arizona | L, 7-47 | |
| Oct. 4 | Green Bay | L, 3-17 | |
| Oct. 11 | @ New York Giants | L, 27-30 | |
| Oct. 18 | Baltimore | 1:25 PM | |
| Oct. 22 | Seattle | 5:25 PM | |
| Nov. 1 | @ St. Louis | 10:00 AM | |
| Nov. 8 | Atlanta | 1:05 PM | |
| Nov. 15 | BYE | | |
| Nov. 22 | @ Seattle | 1:25 PM | |
| Nov. 29 | Arizona | 1:05 PM | |
| Dec. 6 | @ Chicago | 10:00 AM | |
| Dec. 13 | @ Cleveland | 10:00 AM | |
| Dec. 20 | Cincinnati | 5:30 PM | |
| Dec. 27 | @ Detroit | 10:00 AM | |
| Jan. 3 | St. Louis | 1:25 PM | |

MEDIA CENTER

The 49ers media center is updated daily and contains all of the necessary information to cover the team. On the site, you will find a compilation of 49ers game releases, rosters, updated player bios, gamebooks, transcriptions, statistics, audio files and much more.

To access the site, please visit: media.49ers.com

MEDIA GUIDE

The 49ers 2015 media guide is available online at http://49ers.1stroundmediagroup.com/ and is updated weekly throughout the season.

WEEKLY BOOK

The electronic version of the 49ers weekly book is available online. To access the book, please visit:

http://49ers.1stroundmediagroup.com/weeklybooks/

RAVENS VS. 49ERS

The San Francisco 49ers return to Levi's® Stadium this week as they take on the Baltimore Ravens in the team's second non-conference matchup of the season. This marks the sixth overall meeting between the two clubs with San Francisco hosting Baltimore for the first time since 2007.

Last week, the 49ers fell to the New York Giants in a back and forth contest on NBC's Sunday Night Football. The Niners had success on the ground against New York, rushing for 124 yards on 27 attempts (4.6 average) on the night. RB Carlos Hyde finished with 21 carries for 93 yards (4.4 average) and registered his third touchdown of the season. Going into the game, the Giants defense had been holding opponents to a NFL-leading 69.8 rushing yards per game and a 3.1 yards per carry average.

San Francisco also had success through the air against the Giants, as WR Anguan Boldin registered eight receptions for 107 yards and one touchdown. It marked his 37th career game with 100-or-more receiving yards. TE Garrett Celek registered his first career touchdown reception on a five-yard pass from QB Colin Kaepernick in the fourth quarter. The defense was highlighted by CB Tramaine Brock, who intercepted Giants QB Eli Manning in the end zone for his second interception of the season and ninth of his career.

BY THE NUMBERS

- 800+ In each of their two seasons together with the Baltimore Ravens (2011-12), WRs Anguan Boldin and Torrey Smith both finished with 800-or-more rec. yds. as the two ranked 1st and 2nd respectively for the Ravens in rec. vds.
- 100 Last week against the Giants, WR Anguan Boldin registered 100-or-more rec. yds. for the 4th time as a member of the 49ers.
- 20 San Francisco's defense has allowed just 20 pts. through their first two home games this season, ranking 2nd in the NFL (Sea. -10).
- .750 Since 2009, the 49ers are 9-3 at home against non-conference opponents. The team's .750 winning pct. during that timespan ranks t-6th in the NFL and t-2nd in the NFC (GB - .769; Arz. - .750; Sea. -.750).

49ERS ON THE AIR

TELEVISION: CBS Play-By-Play: Kevin Harlan Color Analyst: Rich Gannon **U.S. BANK 49ERS RADIO NETWORK** KNBR 680 & The Bone 107.7 FM Play-By-Play: Ted Robinson Color Analyst: Tim Ryan

COMPASS MEDIA NETWORKS Play-By-Play: Matt Smith Color Analyst: Dale Hellestrae

SPANISH RADIO: KTRB 860 Play-By-Play: Jesus Zarate Color Analyst: Luis Landero

Bob Lange - Vice President of Communications • Dan Beckler - Senior Manager of Football Communications Roger Hacker - Senior Manager of Corporate Communications • Mike Chasanoff - Manager of Football Communications Emily Lucas - Coordinator of Corporate Communications • Peter Volmut - Football Communications Assistant

THE HEAD COACHES



Jim Tomsula was named the 19th head coach of the San Francisco 49ers on January 14, 2015, after spending the past eight seasons as the team's defensive line coach. Tomsula also served as San Francisco's interim head coach for the final game of the 2010 season, a 38-7 victory over the Arizona Cardinals. Tomsula has coached 31 seasons of football at

the high school, college and professional levels since the fall of 1989, including eight (2007-14) with the 49ers since being named San Francisco's defensive line coach in 2007. Tomsula joined the 49ers after enjoying one of the most successful stints in NFL Europe history. Prior to being named the head coach of the Rhein Fire in 2006, which made him the youngest head coach in NFLE history at age 38. Tomsula served as the Berlin Thunder's defensive coordinator for two seasons, winning World Bowl XII in his first season with a defense that ranked first in the NFLE against the run. Tomsula joined the NFLE in 1998 as the defensive line coach of the England Monarchs. He then went on to serve in the same capacity for five seasons with the Scottish Claymores, where he established a reputation for producing some of the league's most dominant lines. He also played a leading role in mentoring and teaching young talent in the league's National Player Development program. Between NFL Europe seasons, Tomsula spent each fall as a member of Division II Catawba College's coaching staff, since coaching in the NFLE was not a year-round position. He was a defensive lineman at Catawba College (1987-88) in Salisbury, NC, after transferring from Middle Tennessee State (1985).

| COACHES COMPARISON | | | |
|--------------------|---|----------------------|--|
| Jim Tomsul | <u>a</u> | <u>John Harbaugh</u> | |
| 2-4 (.333) | Record as Head Coach | 73-44 (.624) | |
| 2-4 (.333) | Record with Current Team | 73-44 (.624) | |
| 2-4 (.333) | Overall Record (Regular/Postseason |) 83-49 (.629) | |
| 1st | Years as Head Coach with Team | 8th | |
| 1st | Years as Head Coach in NFL | 8th | |
| 9th | Years as an NFL Coach | 18th | |



John Harbaugh is in his eighth season as head coach of the Baltimore Ravens. In 2014, he led the Ravens to a 10-6 record and an AFC Wild Card win. The 2013 Ravens went 8-8 following a 10-6 regular season record and Super Bowl XLVII victory in 2012. He arrived in Baltimore with 24 years of pro and college coaching experience, including

having spent 10 seasons with the Philadelphia Eagles. Harbaugh led the Ravens to five consecutive postseason appearances from 2008-12. Baltimore was the only NFL team to have won at least one playoff game in each of those five postseasons. With a mark of 10-6, the 2012 Ravens won their second straight AFC North title. In 2011, Harbaugh's team produced its second-straight 12-4 record (13-5 overall). Baltimore won the AFC North, sweeping the division for the first time in team history. The Ravens were 6-0 against playoff teams (7-1 including postseason), matching Green Bay as the only clubs to go undefeated in division play and against other postseason qualifiers during the regular season. During the 2010 campaign, Baltimore was one of five teams to produce a 3,500-yard passer (QB Joe Flacco - 3,622) and a 1,200-yard rusher (RB Ray Rice - 1,220). Prior to joining the Ravens, Harbaugh elevated the Eagles' special teams units from 29th to 1st in the league (1998-2001). Following the 2001 campaign, he was voted the NFL's Special Teams Coach of the Year voted by his peers.

49ERS RECORD WHEN...

| TEAM | Reg. Seaso |
|------------------------------|------------|
| Overall | 1-4 |
| At Home | 1-1 |
| On the Road | 0-3 |
| Neutral Site | 0-0 |
| In Primetime | 1-1 |
| In Dome | 0-1 |
| In September | 1-2 |
| In October | 0-2 |
| In November | 0-0 |
| In December | 0-0 |
| In January | 0-0 |
| Vs. NFC | 1-3 |
| Vs. NFC West | 0-1 |
| Vs. NFC East | 0-1 |
| Vs. NFC North | 1-1 |
| Vs. NFC South | 0-0 |
| Vs. AFC | 0-1 |
| Vs. AFC West | 0-0 |
| Vs. AFC East | 0-0 |
| Vs. AFC North | 0-1 |
| Vs. AFC South | 0-0 |
| Scoring on opening drive | 0-1 |
| Scoring first | 1-1 |
| Leading at half | 1-0 |
| Leading after three quarters | 1-0 |
| Winning time of possession | 1-1 |
| Out-rushing opponent | 1-2 |
| Out-passing opponent | 0-0 |
| Out-gaining opponent | 1-0 |
| | |

OFFENSE

TEAM

| 40% + 3rd down conversions | 1-2 |
|-----------------------------|-----|
| 50% + 3rd down conversions | 0-1 |
| Not throwing an INT | 1-2 |
| Passing for 300+ yards | 0-1 |
| Having a 100+ yard rusher | 1-0 |
| Having a 100+ yard receiver | 0-2 |
| Scoring 20+ points | 1-1 |
| Scoring 30+ points | 0-0 |
| Rushing for 150+ yards | 1-0 |
| Having 20+ first downs | 1-2 |
| Not allowing a sack | 0-0 |
| Allowing two or fewer sacks | 1-2 |

DEFENSE

| Opp. less than 40% on 3rd down | 1-1 |
|--------------------------------|-----|
| Opp. less than 30% on 3rd down | 1-0 |
| Scoring a defensive TD | 0-0 |
| Returning an INT for a TD | 0-0 |
| Returning a fumble for a TD | 0-0 |
| Recording 3+ sacks | 1-1 |
| Recording 5+ sacks | 1-0 |
| Winning the turnover battle | 0-1 |
| Allowing 17 or fewer points | 1-1 |
| Allowing a 100-yard rusher | 0-1 |
| Allowing a 100-yard receiver | 0-3 |
| Not allowing a rushing TD | 1-1 |
| Not allowing a passing TD | 1-0 |
| | |

| SERIES HISTORY VS. BALTIMORE | | | |
|--|---|--|--|
| BALTIMORE RAVENS Overall | l: 1–4 Home: 1–1 Away: 0–2 Neutral: 0– ⁻ | | |
| Vate Win Score Location Date Win 11/17/96 49ers 38–20 SF 10/7/07 Ravens 11/30/03 Ravens 44–6 B 11/24/11 Ravens (s) – Super Bowl XLVII (NO) – Mercedes–Benz Superdome (New Orleans, LA) (No) Superdome (New Orleans, LA) | ScoreLocationDateWinScoreLocation9-7SF2/3/13 (s)Ravens34-31NO16-6B | | |
| Record: At Levi's® Stadium: (0–0) M&T Bank Stadium: (0–2) | Points: At Levi's® Stadium: (0-0) M&T Bank Stadium: (12-60) | | |
| SERIES HIGHLIGHTS | 2015 COMPARISON | | |
| Matchups: 5 Series Record: Ravens lead series 4-1 49ers Home Record vs. Ravens: Series tied 1-1 49ers Away Record vs. Ravens: Ravens lead series 2-0 First Meeting: 11/17/96, 49ers win 38-20, at SF Last Meeting: 2/3/13, Ravens win 34-31, at NO (s) Current Streak: Lost 4 Longest 49ers Win Streak: 1 - (11/17/96) Longest Ravens Win Streak: 4 - (11/30/03 - 2/3/13) Most 49ers Points: 38 (11/17/96): 49ers win 38-20, at SF Most Ravens Points: 34 - (2/3/13): Ravens win 34-31, at NO (s) 49ers Shutouts: None (s) - Super Bowl XLVII STIELLART PERIFORMANCES Below are highlights of how selected 49ers have performed dur- ng their careers against the Ravens. SANTOINE BETHEA - In 7 career games vs. Bal., has registered 44 tackles, 3 INTs and 5 | 49ERS (rank) RAVENS (rank) 1-4 (4th NFCW) Record 1-4 (4th AFCN) 15.0 (32nd) Points Per Game 24.6 (10th) 307.2 (29th) Total Offense 359.4 (12th) 129.0 (5th) Rushing Offense 118.0 (15th) 178.2 (31st) Passing Offense 241.4 (17th) 28:59 (25th) Possession Average 28:14 (t-26th) 28.0 (27th) Points Allowed Per Game 27.4 (25th) 406.8 (31st) Total Defense 378.6 (24th) 108.0 (17th) Rushing Defense 100.4 (14th) 298.8 (30th) Passing Defense 278.2 (25th) 9 (t-19th) Sacks 15 (t-6th) 3 (t-18th) Interceptions 3 (t-18th) 44.5 (23rd) Punting Avg. (Gross) 49.0 (4th) -4 (27th) Turnover Differential -3 (t-19th) 49ERS RAVENS PASSING YARDS Joe Flacco | | |
| PDs. As a member of the Indianapolis Colts, recorded 10 tackles at Bal. (1/6/13) (AFC-W). | Carlos Hyde | | |
| WR ANQUAN BOLDIN As a rookie with the Arizona Cardinals, recorded 6 recepts. for a team-high 95 yds. vs. Bal. (10/12/03). Registered game highs and season highs in recepts. (14), yds. (181) and TDs (2) at Bal. (9/23/07), with the Cardinals. | Anquan Boldin | | |
| LB NaVORRO BOWMAN Recorded a team-high 12 tackles at Bal. (11/24/11). Tied a team-high with 11 tackles vs. Bal. (2/3/13) (SB XLVII). LB AHMAD BROOKS | Torrey Smith | | |
| In 5 career games vs. Bal., including the postseason, recorded 23 tackles and 2.0 sacks. As a member of the Cincinnati Bengals, registered 8 tackles, 1.0 sack for 7 yds. and 1 FF vs. Bal. (9/10/07). Recorded 6 solo tackles and brought down Ravens QB Joe Flacco for 1.0 sack vs. Bal. (2/3/13) (SB XLVII). | SACKS Aaron Lynch | | |
| K PHIL DAWSON In 26 career games vs. Bal., has successfully converted 35 of 37 FG atts., including 7 of 7 from 50-or-more yds., and 38 of 39 PATs. As a member of the Cleveland Browns, converted FGs from 50, 51 and 52 yds. at Bal. (9/27/12). | Arizona 4 1 190 90 2-1 2-0 0-0 4-1 1-1 V St. Louis 2 3 84 113 1-1 1-2 0-1 2-2 2-0 1 Seattle 2 3 111 98 2-0 0-3 0-1 2-2 0-1 1 | | |
| TROPHY CASE Below is a list of awards and honors bestowed upon members of the 2015 San Francisco 49ers. RB CARLOS HYDE • FedEx Ground NEL Player of the Week (Week 1 vs. Minnesota) | San Francisco 1 4 75 140 1-1 0-3 0-1 1-3 0-1 L | | |

I

• FedEx Ground NFL Player of the Week (Week 1 vs. Minnesota)

2015 ELECTED TEAM CAPTAINS


Prior to Week 1, 49ers head coach **Jim Tomsula** announced the nine 2015 team captains voted by the players. The captains include four defensive players: S **Antoine Bethea**, LB **NaVorro Bowman**, S **Eric Reid** and NT **Ian Williams**; four offensive players: WR **Anguan Boldin**, TE **Vernon Davis**, QB **Colin Kaepernick** and T **Joe Staley**; and on special teams: K **Phil Dawson**.



SANTOINE BETHEA



TE VERNON DAVIS



SERICREID



WR ANQUAN BOLDIN



K PHIL DAWSON



T JOE STALEY



LB NaVORRO BOWMAN



QB COLIN KAEPERNICK



NT IAN WILLIAMS

A LOOK AT 2015

FREQUENT FLYER MILES

A trip around the world is approximately 25,000 miles. The **49ers** are one of three teams (Mia. & Oak.) that will essentially travel around the world with their 2015 road schedules.

| TOTAL MILES TRAVELED | | | |
|----------------------|---------------|--------------|--|
| | <u>Team</u> | <u>Miles</u> | |
| 1. | San Francisco | 27,912 | |
| 2. | Miami | 26,622 | |
| 3. | Oakland | 26,268 | |
| 4. | Seattle | 24,976 | |
| 5. | San Diego | 24,328 | |
| | | | |

The Niners aren't alone however, as the teams in the

NFC West (90,990) have the highest combined mileage total of all divisions.

A WEALTH OF EXPERIENCE

The 49ers 2015 coaching staff has accumulated a combined **385** seasons of coaching experience at the NFL, College and Pro levels.

49ERS COACHING STAFF EXPERIENCE (TOTAL SEASONS COACHED)

| <u>Coach</u> | <u>NFL</u> | <u>College</u> | <u>Pro</u> |
|-----------------------|------------|----------------|------------|
| Jim Tomsula | 8 | 13 | 9* |
| Geep Chryst | 22 | 4 | 2** |
| Eric Mangini | 18 | | |
| Thomas McGaughey Jr. | 9 | 6 | |
| D.J. Boldin | 2 | | |
| Scott Brown | | 36 | |
| Ronald Curry | 2 | | |
| Ejiro Evero | 7 | 3 | |
| Chris Foerster | 22 | 11 | |
| Aubrayo Franklin | | | |
| Adam Henry | 5 | 13 | |
| Richard Hightower | 8 | 1 | |
| Tim Lewis | 20 | 8 | |
| Steve Logan | 3 | 25 | 3* |
| Mick Lombardi | 3 | 2 | |
| T.C. McCartney | 1 | 3 | |
| Clancy Pendergast | 15 | 8 | |
| Tom Rathman | 17 | 1 | |
| Joe Scola | | 8 | |
| Tony Sparano | 16 | 15 | |
| Jason Tarver | 13 | 6 | |
| Eric Wolford | - | 20 | - |
| Total Seasons Coached | 191 | 183 | 14 |

*NFL Europe ** World League

In addition to coaching experience, a large number of San Francisco's coaching staff has also played in the NFL. Together, a total of six 49ers coaches have been with NFL franchises for a combined **35** seasons as players.

In total, the Niners coaching staff has been part of **226** NFL seasons throughout their respective playing/coaching careers.

| PLAYING EXPERI | ENCE | |
|----------------------|----------------|--|
| <u>Coach</u> | Seasons | |
| Thomas McGaughey Jr | . 1 | |
| Ronald Curry | 7 | |
| Aubrayo Franklin | 11 | |
| Adam Henry | 3 | |
| Tim Lewis | 4 | |
| Tom Rathman | 9 | |
| Total Seasons Played | 35 | |
| N | | |

49ERS COACHES WITH NFL

KNOW YOUR OPPONENT

Based off of 2014 results, San Francisco has the 3rd toughest schedule in 2015. The 49ers have nine games against teams that were .500-or-better and nine playoff teams last season.

| HIGHEST OPPONENT WIN PCT. IN 2014 | | | |
|--------------------------------------|---------------|-----------------|--|
| | <u>Team</u> | <u>Win Pct.</u> | |
| 1. | Pittsburgh | .578 | |
| 2. | Cincinnati | .563 | |
| 3. | San Francisco | .561 | |
| 4. | Seattle | .559 | |
| 5. | Arizona | .557 | |

GET 'EM WHERE YOU WANT 'EM

It is extremely difficult to win games in the NFL. While the overall winning percentage of San Francisco's 2015 opponents is high, the 49ers home/away opponent breakdown outside the division is more favorable based off of 2014 results.

| 49ERS HOME OPPONENT'S 2014 AWAY RECORD (NON DIVISION) | | 49ERS AWAY O 2014 HOME (NON DIV | RECORD |
|---|-------------|---------------------------------------|--------------------|
| <u>Team</u> | Away Record | <u>Team</u> | <u>łome Record</u> |
| Atlanta | 3-5 | Chicago | 2-6 |
| Baltimore | 4-4 | Cleveland | 4-4 |
| Cincinnati | 5-3 | Detroit | 7-1 |
| Green Bay | 4-4 | New York Giant | s 3-5 |
| Minnesota | 2-6 | Pittsburgh | 6-2 |

Since 2009, San Francisco's **35-14-1 (.710)** record at home is 5th-best in the NFL. Part of the success is due to the stout defense over that time. The 49ers have allowed the least amount of points in their home stadium during that timespan (785 pts.).

| | WEST POINTS A | | | |
|-------------------|---------------|-----|--|--|
| - FE | | | | |
| AT HOME (2009-15) | | | | |
| | <u>Team</u> | PA | | |
| 1. | San Francisco | 785 | | |
| 2. | Seattle | 801 | | |
| 3. | Baltimore | 836 | | |
| 4. | Pittsburgh | 888 | | |
| 5. | New England | 928 | | |
| | | | | |

49ERS IN PRIMETIME

The 49ers are slated for four primetime appearances during the 2015 season which began with their Week 1 win against the Minnesota Vikings on ESPN's *Monday Night Football*. All-time, San Francisco holds a 69-38 record in primetime games. The season opener versus Minnesota was just the sixth time in franchise history the team opened the season on *Monday Night Football*.

| SAN FRANCISCO'S PRIMETIME GAMES IN 2015 | | | | | | | | |
|---|-------------|-----------------|----------------|-----------------------|--|--|--|--|
| <u>Week</u> | <u>Date</u> | <u>Opponent</u> | <u>Network</u> | <u>Result</u> | | | | |
| 1 | Sept. 14 | vs. Min. | ESPN | W, 20-3 | | | | |
| 5 | Oct. 11 | at NYG | NBC | L, 27-30 | | | | |
| 7 | Oct. 22 | vs. Sea. | CBS/NFLN | | | | | |
| 15 | Dec. 20 | vs. Cin. | NBC | - | | | | |
| MONE | | | | RSDA IGHT TBALL | | | | |

THE BIG GAME COMES TO THE BAY AREA




Levi's[®] Stadium, home of the San Francisco 49ers, will host Super Bowl 50 on February 7, 2016.

"It's a testament to everybody in the Bay Area," says 49ers CEO **Jed York**. "The city of Santa Clara came together, obviously San Francisco stepped up for the Super Bowl, San Jose has been a big part of this, and I think you're going to see everybody from Napa all the way to

Monterey step up for this. Sports are supposed to bring people together; they bring communities together, and nothing emphasizes that more than the Bay Area hosting Super Bowl 50."

The first Super Bowl was played in California in 1967 at the Los Angeles Memorial Coliseum. The game will return to Northern California for the first time since Super Bowl XIX, which was held on January 20, 1985 at Stanford Stadium. Super Bowl XIX featured future Pro Football Hall of Fame quarterbacks Dan Marino and Joe Montana. Montana led the 49ers to victory, defeating Marino's Miami Dolphins 38-16.

To celebrate this golden moment, the NFL will break away from its traditional use of branding the Super Bowl with Roman numerals and will instead use the Arabic numeral "50." The league will return to Roman numerals for Super Bowl LI, scheduled to take place on February 5, 2017 at NRG Stadium in Houston, Texas.



Before the Super Bowl, fans can head over to Super Bowl City and the NFL Experience to partake in a week-long series of family-friendly events. Super Bowl City is a free-to-the-public fan village, centered in Justin Herman Plaza, on the Embarcadero at the foot of San Francisco's famed Market Street. Fans will have the opportunity to sample locally grown food, experience the Bay Area's cultural diversity, view performances from national and local artists and participate in football-themed activities. In addition to serving as a hub of fan, sponsor, media and NFL activities, Super Bowl City will be the broadcast home for the CBS Television Network – the exclusive broadcaster of Super Bowl 50 – as well as NFL Network. "Super Bowl City will give every San Franciscan a chance to share in the fan experience of Super Bowl 50," says San Francisco Mayor Edwin M. Lee . "As San Francisco hosts the most philanthropic Super Bowl ever, our Bay Area region's small local businesses, hotels and restaurants will share in all these events. I'm excited that the San Fran-



cisco Bay Area and all we have to offer will be once again seen on one of the world's largest stages."

The NFL Experience will be housed at Moscone Center North and South. For its first visit to the Bay Area, pro football's interactive theme park will feature participatory games, displays, entertainment attractions, youth football clinics and free autograph sessions with NFL players.

Moscone Center West will be home to the NFL Fan Viewing Gallery and the NFL

Media Center. The Fan Viewing Gallery provides fans with the opportunity to get up close and personal as current players, NFL legends and celebrities are interviewed live by national radio personalities.

Both Super Bowl City and the NFL Experience will open on January 30, 2016, providing local residents the opportunity to experience the festival before out-of-town guests arrive. Additionally, 25 percent of every dollar raised by the San Francisco Bay Area Super Bowl 50 Host Committee will go toward supporting local community initiatives and high-performing nonprofits.





Geep Chryst is in his fifth season with the 49ers and first as the offensive coordinator, having spent his first four years as the team's quarterbacks coach.

With 27 seasons of coaching experience, including 22 years in the NFL, Chryst joined the 49ers, in 2011 and has played a significant role in the devel-

opment of QB Colin Kaepernick, which was evident when he became the starter in Week 11 of the 2012 season and led the team to an appearance in Super Bowl XLVII.

In 2014, Kapernick set career highs in passing yards (3,369) and rushing yards (639). His 639 rushing yards set the franchise record for most rushing yards by a quarterback in a season. Kaepernick also tied the franchise record for most consecutive games with a touchdown pass (18 - Steve Young, 10/9/94-11/26/95).



During the 2013 season, Kaepernick led the team to its third consecutive NFC Championship Game appearance. Under Chryst's tudorship, Kaepernick ranked 10th in the NFL with a quarterback rating of 91.6, throwing for 21 touchdowns and only 8 interceptions.

The 2012 season showed Chryst's strengths and expertise as the teams quarterbacks coach in captializing on the strengths of the starting quarterback. Midway through the season, Kaepernick was named the team's starter. Chryst's quarterback duo of Kaepernick and Alex Smith, tied for the fewest interceptions in the NFL (8), ranked 4th in quarterback rating (101.2), and 4th in completion percentage (66.3).

In 2011, Chryst helped guide Smith to his best NFL season, setting career highs in passing yards (3,144), completions (273), and passer rating (90.7). He also set the franchise record for fewest interceptions thrown in a single-season with just five. Smith's five interceptions are tied for third in NFL history (min. 400 atts.) and his interception percentage of 1.1 also ranks third in NFL history (min. 400 atts.). Most importantly, he posted a 14-4 overall record as the starter, in 2011.

Chryst joined the 49ers in 2011 after five years as the tight ends coach/offensive quality control for the Carolina Panthers. In 2009, Chryst was part of an offensive coaching staff that helped the Panthers become the first team in the history of the NFL to garner two running backs with more than 1,100 yards rushing in the same season. His tight end unit also posted the most productive receiving season for Panthers tight ends in a decade that year.

| CHRYST'S NFL COACHING BACKGROUND | | | | | |
|----------------------------------|-------------------------------------|---------------------|--|--|--|
| <u>Years</u> | Coaching Position | <u>Team</u> | | | |
| 2015-current | Offensive Coordinator | San Francisco 49ers | | | |
| 2011-14 | Quarterbacks | San Francisco 49ers | | | |
| 2006-10 | Tight Ends/Quality Control | Carolina Panthers | | | |
| 2001-03 | Quarterbacks | Arizona Cardinals | | | |
| 1999-2000 | Offensive Coordinator/Quarterbacks | San Diego Chargers | | | |
| 1998 | Quarterbacks | Arizona Cardinals | | | |
| 1996-97 | Tight Ends | Arizona Cardinals | | | |
| 1991-95 | Director of Reseach/Quality Control | Chicago Bears | | | |

Before joining Carolina in 2006, Chryst served as the Arizona Cardinals quarterbacks coach (2001-03) and San Diego Chargers of fensive coordinator/quarterbacks coach (1999-2000). Chryst implemented the no-huddle offense in San Diego in 1999, which led to Jim Harbaugh enjoying the second-highest passing output (2,761 passing yards) of his 15-year career. The Chargers also completed the most passes (332) in 13 years with Chryst directing the offense and Harbaugh became the first quarterback in team history since Hall of Famer Dan Fouts to pass for 400 yards in a game, that year.

Chryst spent three seasons with the Cardinals, serving as the team's tight ends coach from 1996-97 before becoming the quarterbacks coach in 1998. He began his NFL coaching career with the Chicago Bears in 1991 as the director of research/quality control, a position he held until 1995. In the spring of 1992, Chryst, after being out of uniform for eight years, took a 15-day hiatus from the Bears to long snap in three playoff games for the short-handed Orlando Thunder of the World League. Interestingly, he had made his professional coaching debut with the Thunder in 1991, serving as the wide receivers/running backs coach.

Chryst began his coaching career at University of Wisconsin-Platteville in 1987 before moving over to the University of Wisconsin-Madison in 1988. Chryst then spent two years at the University of Wyoming, serving as the offensive line coach in 1989 and the quarterbacks coach in 1990.

A three-year starter at linebacker for Princeton University, Chryst also played baseball for two seasons for the Tigers. He earned a bachelor's degree in history from Princeton as well as a master's degree in educational administration from the University of Wisconsin.

CHRYST'S FAMILY TREE

Chryst comes from a football-enriched family, as his father, George, was the head coach at the University of Wisconsin-Platteville beginning in 1979 and later became athletic director in 1981. He guided the Pioneers to a 79-60-2 record, including a Wisconsin State University Conference championship in 1980.

Similar to Geep, his brother, Paul, has an extensive background with experience at both the NFL and collegiate levels. He spent the last three seasons as the head football coach at the University of Pittsburgh prior to being introduced as the 30th head coach in University of Wisconsin-Madison's history in December of 2014.

COLIN CARD

Going into just his third full season as a starter in 2015, **Colin Kaepernick** is coming off of one of the most productive statistical seasons of his young career. Last season, Kaepernick set career highs in completions (289), passing yards (3,369) and rushing yards (641). His resume speaks for itsels, as Kaepernick guided the 49ers to the NFC Championship and a berth in Super Bowl XLVII in just his 10th career start, the 3rd fewest of any starting Super Bowl QB. He set the all-time single-game rushing record (regular or postseason) for a QB with 181 yds. against the Green Bay Packers in the NFC Divisional Playoff game. He followed that season with another trip to the NFC Championship Game in 2013, winning the first three road playoff games of his career in the process.

2015 Highlights...

- Completed 23 of 35 atts. for 262 yds., 2 TDs and a passer rating of 107.1 at NYG (10/11).
- Registered his 4th career 300-yd. passing game at Pit. (9/20), completing 33 of 46 atts. for 335 yds., 2 TDs and a QB rating of 106.7. His 33 comps. set a career high and were the most by a 49ers QB since Tim Rattay in 2004 [33 comps. vs. Arz. (10/10/04)]He also connected with 11 different targets on the day.
- Threw for 165 yds. on 17 completions vs. Min. (9/14) and became the first quarterback in franchise history to win each of his first three starts in season openers.
- He also improved to 5-0 on Monday Night Football, becoming the fourth quarterback all-time to start his career with 5 straight wins on MNF.

| QBs TO START THEIR CAREER 5-0 ON MNF | | | | | |
|--------------------------------------|------------------------------------|------------|--|--|--|
| | <u>Player</u> | MNF Record | | | |
| 1. | Neil O'Donnell, Ten./Cin./NYJ/Pit. | 7-0 | | | |
| 2. | Bob Griese, Mia. | 6-0 | | | |
| 3. | Colin Kaepernick, SF | 5-0 | | | |
| 4. | Dan Fouts, SD | 5-0 | | | |

Career Highlights...

 Kaepernick made his 25th career start against the Bears on 9/14/14. Among all current starting QBs in the NFL, Kaepernick's 18-7 (.720) record is the 5th best through the first 25 starts of a career

| HIGHEST WINNING PCT. IN A QUARTBACK'S FIRST 25 CAREER STARTS, ACTIVE QBs | | | | | | | |
|---|--------------|------------|---------------|---------------|------|--|--|
| <u>Player</u> | <u>Yards</u> | <u>TDs</u> | <u>Rating</u> | <u>Record</u> | Pct. | | |
| 1. Ben Roethlisberger, Pit. | 4,830 | 32 | 99.0 | 22-3 | .880 | | |
| 2. Russell Wilson, Sea. | 4,963 | 41 | 99.3 | 19-6 | .760 | | |
| 3. Tony Romo, Dal. | 6,766 | 52 | 98.1 | 19-6 | .760 | | |
| 4. Philip Rivers, SD | 5,131 | 32 | 87.0 | 19-6 | .760 | | |
| 5. Colin Kaepernick, SF | 5,254 | 34 | 93.4 | 18-7 | .720 | | |

• Finished the 2013 season with a 91.6 passer rating, the highest single-season rating by a 49ers quarterback since 2001 (Jeff Garcia - 94.8).

- Set the 49ers franchise record for most passing yds. in a season opener vs. GB (9/8/13) as he completed 27 of 39 atts. for 412 yds., 3 TDs and a QB rating of 129.4. Since 1960, Kaepernick joined Hall of Famer Joe Montana as the only QBs in franchise history to throw for 400 yds, 3 TDs and 0 INTs in a game.
- Had a 58-yd. run at Sea. (1/19/14) (NFC-C), which is the longest run by a QB in NFL postseason history. Finished the game with 130 rushing yds. and now owns three of the top five rushing performances by a QB in NFL postseason history.
- Helped defeat the Panthers, 23-10, at Car. (1/12/14) (NFC-D) to earn his 3rd road win in the playoffs, which is the most among all QBs in franchise history.
- In his first career postseason start, set the NFL single-game rushing record (regular season and playoffs) by a QB with 181 yds. vs. GB (1/12/13), surpassing Michael Vick's 173 rushing yds. in 2002 (12/1/02 at Min.).

HALL OF FAME CAREER



Anquan Boldin has been the definition of consistent since joining the 49ers in 2013 and continued that trend in 2014. He led the team in receptions (83) and receiving yards (1,062) and once again provided veteran leadership to many of the team's younger players last season. The 12-year veteran and three-time Pro Bowl selection became

just the fourth player in franchise history to have multiple 1,000-yard seasons with the 49ers and the first player to do so in his first two seasons with the team. Boldin's final stat line from the 2014 season moved him into a tie for 15th place on the all-time career receptions list and into 19th for most receiving yards in a career. Additionally, his efforts both on the field and off the field with the Anguan Boldin Foundation, he was named a finalist for both the Walter Payton NFL Man of the Year and ESPN Sports Humanitarian of the Year. Boldin has always had a knack for starting fast, exemplified by his possession of multiple NFL rookie records, including most receptions in a season (101) and most receiving yards in the first game of a career (217). He was named the NFL Offensive Rookie of the Year in 2003 and selected to the Pro Bowl that season for his efforts. He is the fastest player in NFL history to haul in his 400th, 500th and 600th career receptions and notched his 900th career reception during the season vs. St. Louis (11/2/14) to become the third fastest in NFL history to accomplish the milestone (164 games).

2015 Highlights...

 Registered 8 recepts. for 107 yds. and 1 TD at NYG (10/11). It marked his 37th career game with 100-or-more rec. yds. and his 4th as a member of the 49ers.



• Recorded his first TD of 2015 and 71st of his career, as he found the end zone on a 14-yd. pass from QB Colin Kaepernick at Pit. (9/20). He finished the game with 6 recepts. for 60 yds. and 1 TD.

Career Highlights...

• Ranks 13th in NFL history with 963 career recepts. and 20th with 12,637 rec. yds.

| | MOST RECEPT | TIONS | MOST RECEIVING YARDS | | | | |
|-----|---------------------|-----------------|----------------------|------------------|--------------|--|--|
| | IN NFL HIST | ORY | IN NFL HISTORY | | | | |
| | <u>Player</u> | <u>Recepts.</u> | Pla | <u>yer</u> | <u>Yards</u> | | |
| 11. | Randy Moss | 982 | 18. | Art Monk | 12,721 | | |
| 12. | Jason Witten | 973 | 19. | Larry Fitzgerald | 12,641 | | |
| 13. | Anquan Boldi | n 963 | 20. | Anquan Boldin | 12,637 | | |
| 14. | Andre Reed | 951 | 21. | Jimmy Smith | 12,287 | | |
| 15. | Steve Smith, Sr. | 944 | 22. | Charlie Joiner | 12,146 | | |
| | | | | | | | |

- Caught his 900th career recept. vs. StL (11/2/14). Became the 3rd fastest player in NFL history to reach the milestone.
- Recorded his 800th career recept vs. Arz. (10/14/13). Became the 4th fastest player in NFL history to reach the milestone.
- Recorded the 700th recept. of his career at Cle. (12/4/11), reaching the milestone in his 123rd game (3rd fastest all-time: Marvin Harrison - 114 and Andre Johnson - 120).
- Is the fastest player in NFL history to record 600 career recepts., reaching the milestone on 9/26/10 vs. Cle. in his 98th-career game, four games faster than the Colts' Marvin Harrison (102). Also holds the NFL record for the fastest to tally 500 career recepts., reaching the milestone on 12/14/08 vs. Min. in his 80th-career game, nine games faster than Denver's Lionel Taylor (89 games).
- Was the fastest in NFL history to reach 400 career recepts., connecting against Atl. (12/23/07) in his 67th-career game, five games faster than the previous record holder (Hall of Famer Kellen Winslow Sr.).
- Hauled in 13 recepts. for 208 yds. and 1 TD vs. GB (9/8/13). There have been only three 10+ catch, 200+ yd. receiving performances on Kickoff Weekend in NFL history and Boldin has two of them. His 208 rec. yds. set the 49ers franchise record for most rec. yds. on opening day.
- Registered 9 recepts. for 149 yds. and 1 TD at Arz. (12/29). This marked the 35th career 100-yd. rec. game for Boldin, which is the 6th most among all active players. Boldin registered his 7th TD on the season and 65th career TD.
- Finished his Cardinals career as the franchise's all-time recepts. leader (586, since broken by Larry Fitzgerald). Also ranks 3rd in rec. yds. (7,520) and 5th in rec. TDs (44).
- In 2003, set NFL rookie records for the most pass recepts. (101), most rec. yds. in the first game of a career (217) and the Cardinals' then single-season recepts. record (101) en route to Offensive Rookie of the Year honors.
- Reached the 4,000-yd. rec. mark in his 48th career game and became the 3rd-fastest player in NFL history to reach the milestone behind Lance Alworth (42) and Randy Moss (47); Charley Hennigan and Jerry Rice also did it in 48 games.
- Despite missing two games in the middle of the 2005 season, caught 102 passes, breaking his previous personal best and franchise record of 101 (2003).
- At this point in his career, Boldin has very similar stats to wide receivers who are currently enshrined in the Hall of Fame.

| ANQUAN BOLDIN VS. HALL OF FAME WRs | | | | | | | |
|------------------------------------|-----------|-------------|--------------|------------|-----------|--|--|
| | <u>GP</u> | <u>Rec.</u> | <u>Yards</u> | <u>Avg</u> | <u>TD</u> | | |
| Anquan Boldin | 177 | 963 | 12,637 | 13.1 | 72 | | |
| Avg. of 24 HOF WRs: | 176 | 650 | 10,388 | 16.1 | 80 | | |

RUN AND HYDE

Yds.

438

405

405

405

375

Taking over the reigns as the 49ers feature running back, **Carlos Hyde** looks to continue the steep tradition of San Francisco running backs. A 2014 2nd-round draft pick out of Ohio State, Hyde made his presence known early during his rookie season, rushing for 50 yards on seven carries (7.1 average) and one touchdown at Dallas (9/7/14). He finished the season with 333 yards and four touchdowns on 83 carries. Through five weeks in 2015, Hyde ranks 7th in the NFL and 5th in the NFC with 375 yards rushing.

Player

Matt Forte, Chi.

2t. Devonta Freeman, Atl.

Doug Martin, TB

Carlos Hyde, SF

Chris Johnson, Arz.

2015 NFC RUSHING LEADERS

2015 Highlights...

- Ranks 7th in the NFL and 5th in the NFC in rushing (375 yds.) and t-3rd in rushing first downs (21).
- Registered 21 carries for 93 yds. (4.4 avg.) and his 3rd TD of the season at NYG (10/11).
- In his first career start vs. Min. (9/14), rushed for 168 yds. and 2 TDs on 26 carries (6.5 avg.).
- According to the Elias Sports Bureau, Hyde's 168 rushing yds. were the most by a 49ers running back in their first start with the team, since 1970.

1.

5.

| MOST RUSHING YDs. IN FIRST START WITH THE 49ERS. SINCE 1970 | | | | | | | |
|--|----------------------|-------------|----------|----------------|-------------|------------|--|
| | <u>Player</u> | <u>Date</u> | Opp. | <u>Carries</u> | <u>Yds.</u> | <u>TDs</u> | |
| 1. | Carlos Hyde | 9/14/15 | vs. Min. | 26 | 168 | 2 | |
| 2. | Kevan Barlow | 12/7/03 | vs. Arz. | 18 | 154 | 1 | |
| 3. | Maurice Hicks | 12/12/04 | at Arz. | 34 | 139 | 1 | |
| 4. | Elliott Lenvil | 12/7/80 | vs. NO | 20 | 125 | 1 | |
| 5. | Ricky Watters | 9/6/92 | at NYG | 13 | 100 | 0 | |
| | | | | | | | |

• He also became the first 49ers RB with 100-or-more rushing yds. and two-or-more rushing TDs in a Week 1 game since RB Garrison Hearst [20 carries for 187 yds. and 2 TDs vs. NYJ (9/6/98)].

Career Highlights...

- In his NFL debut, registered 7 carries for 50 yds. (7.1 avg.), including a 4-yd. TD run, at Dal. (9/7/14). He became the first 49ers rookie to score a TD on opening day since TE Vernon Davis at Arz. (9/10/06).
- Scored on a 6-yd. TD run at Arz. (9/21/14), marking his 2nd career TD.
- Registered his 3rd rushing TD of the season at NO (11/9/14).
- Found the end zone on a game-winning 4-yd. TD run with 2:59 remaining in the game vs. Was. (11/23/14).

FAST AS EVER



The longest tenured member of the 49ers, **Vernon Davis** has a tremendous track record as being one of the most versatile and explosive tight ends in the game. Drafted by the 49ers with the 6th overall pick in the 2006 NFL Draft, Davis had a pair of touchdown receptions in the 2014 season after hauling in 13 touchdown receptions the year prior and becoming the first tight end in NFL history to register 13-or-more touchdowns in two seasons (13 in 2009). His performance in 2013 earned him his second career Pro Bowl selection. During the 2011 NFL playoffs, Davis registered 10 catches for 292 yards and four touchdowns,

becoming just the fifth player in the Super Bowl era to register at least two receiving touchdowns in consecutive postseason games in the same season. Davis followed up his first trip to the playoffs with 254 receiving yards in the 2012 postseason, joining Cardinals WR Larry Fitzgerald as the only two players in NFL history to register four, 100-yard receiving games in their first five playoff contests. In the 2013 postseason, Davis hauled in a touchdown at Green Bay (1/5/14), and another at Carolina (1/12/14) the following week. He is currently tied for the most postseason touchdown receptions among all tight ends in NFL history with seven. Davis led the team in both receiving yards and touchdowns in 2009 and 2010, and was rewarded with a five-year contract extension on September 11, 2010. Davis is just as active off the field as he is on it, pursuing everything from curling and painting to humanitarian trips overseas.

2015 Highlights...

• Registered a team-high 47 rec. yds. on 3 recepts. (15.7 avg.) vs. Min. (9/14).

Career Highlights...

- Reached 50 TDs in just 115 games, the third fastest among TEs in NFL history (Antonio Gates 92; Jerry Smith 100).
- Ranks 1st in franchise history among TEs in TDs (55), rec. yds. (5,555) and recepts. (431). His 55 rec. TDs are 4th most in 49ers history.
- According to ESPN Stats & Information, Davis is one of only three 49ers with multiple seasons of 10-plus receiving touchdowns in the past 40 years.
- Has nine 100-yd. rec. games, which ranks 1st in franchise history among TEs.
- Has tallied 600 career postseason rec. yds., ranking 6th most in NFL postseason history among TEs.
- Compiled 11 career 25+ yd. recepts. in 8 career postseason games, which ranks 2nd in 49ers postseason history, trailing WR Jerry Rice (14 recepts. in 23 games).
- Since 2009, Davis ranks 1st in the NFL in recepts. of 25-or-more yds. (48) and 4th in receiving TDs (46), among all TEs.
- Set single-season career highs with 78 recepts., 965 rec. yds. and 13 TD recepts., in 2009. He was one of only two TEs to lead their team in all three categories (Kellen Winlsow, TB). His rec. yds. and TD totals were both singleseason records among 49ers TEs all-time.
- In 2009, his 13 TD recepts. tied the then-NFL record for most in a season by a TE (Antonio Gates 13 TDs in 2004). Davis' TD recepts. tied for the most in the NFL with Patriots WR Randy Moss and Cardinals WR Larry Fitzgerald, making him the second TE (Rob Gronkowski 17) in the Super Bowl era to lead the league (or tie for the lead) in TD recepts.

- MOST RECEPTS. BY
A TE, FRANCHISE HISTORY
PlayerPlayerRecepts.1. Vernon Davis4312. Brent Jones4173. Monty Stickles2074. Eric Johnson192
 - Eric Johnson Russ Francis

186

5. Russ Francis

CONFUSE & CONQUER



Eric Mangini is in his third season with the 49ers and first as the defensive coordinator. A former two-time NFL head coach, Mangini spent the 2014 season as the tight ends coach and the 2013 season as the team's senior offensive consultant.

Mangini's wealth of football coaching experience, including stints as a head coach with the

Cleveland Browns (2009-10) and New York Jets (2006-08), has been evident in his time with the team. In his 18 years as an NFL coach, he has been a part of seven playoff teams, including five division titles and three Super Bowl Championships. Prior to joining the 49ers, Mangini worked as an NFL analyst at ESPN from 2011-12.

As a NFL rookie head coach with the New York Jets in 2006, Mangini took a team that went 4-12 the previous season and directed it to a 10-6 regular season record and a playoff appearance. He was later recognized as AFC Coach of the Year by the Kansas City Committee of 101. Eight different Jets earned Pro Bowl honors over the three years that Mangini was head coach. Of the eight, three were drafted in Mangini's first two seasons with the team (C Nick Mangold, CB Darrelle Revis and KR Leon Washington), while four others (DT Kris Jenkins, QB Brett Favre, RB Thomas Jones and G Alan Faneca) were acquired while he was the head coach.

| 1 | MANGINI'S NFL COACHING BACKGROUND | | | | | | | |
|---|-----------------------------------|-------------------------------------|-------------------------|--|--|--|--|--|
| | <u>Years</u> | Coaching Position | <u>Team</u> | | | | | |
| | 2015-current | Defensive Coordinator | San Francisco 49ers | | | | | |
| | 2014 | Tight Ends | San Francisco 49ers | | | | | |
| | 2013 | Senior Offensive Consultant | San Francisco 49ers | | | | | |
| | 2009-10 | Head Coach | Cleveland Browns | | | | | |
| | 2006-08 | Head Coach | New York Jets | | | | | |
| | 2005 | Defensive Coordinator | New England Patriots | | | | | |
| | 2000-04 | Defensive Backs | New England Patriots | | | | | |
| | 1997-99 | Defensive Assistant/Quality Control | New York Jets | | | | | |
| | 1996 | Offensive Assistant/Quality Control | Baltimore Ravens | | | | | |
| | 1995 | Coaches' Assistant | Cleveland Browns | | | | | |
| | | | | | | | | |

Prior to being named head coach of the Jets, Mangini spent six seasons with the New England Patriots as their defensive backs coach (2000-04) and defensive coordinator (2005), where he was part of three Super Bowl Championships. In Mangini's six seasons with the Patriots, the Patriots ranked fifth in interceptions (109) and second in interceptions returned for touchdowns (16). As the defensive coordinator in 2005, New England won 10 games and the AFC East despite having 45 different players make at least one start, an NFL record for a division champion.



Mangini served as a defensive assistant with the Jets from 1997-99, after spending 1996 as an offensive assistant with the Baltimore Ravens. He began his NFL coaching career with the Cleveland Browns as a coaches assistant in 1995, after serving as a ball boy and public relations intern with the team the previous year.

A native of Hartford, CT, Mangini played collegiately at Wesleyan University and graduated with a degree in political science. A nose tackle on the football team, Mangini still holds school records for single-season (11.5) and career (36.5) sacks.

COUNT HIM IN



Going into his 10th season and second with the 49ers, Antoine Bethea has made an instant impact on his teammates and coaches during his first year-plus with the team. Last season, he was selected by his coaches as the team's Bill Walsh Award recipient, given to the team MVP, as well as earning his third trip to the Pro Bowl. In 2014, he led the 49ers defense with 85 solo tackles, and registered the first interception for a touchdown of his career, a 49-yard interception return against San Diego (12/20/15).

Since being drafted in 2006, he has proven to be one of the most consistent and reliable tacklers in the NFL. He has started 117 consecutive games dating back to 2008 and has started all 144 games that he's appeared in over his career. He has made an impact off the field as well by launching his Safe Coverage Foundation, hosting free football camps for youth and donating game tickets to underserved children.

2015 Highlights...

- Had a team-high 10 tackles at Arz. (9/27).
- Registered 1.0 sack vs. Min. (9/15) and now has 5.5 for his career. It marked Bethea's first sack since . 10/13/14 at StL.

Career Highlights...

- · According to TrueMedia statistics, he has recorded the 2nd-most tackles (666) among all defensive backs since 2006.
- Has started all 144 games he's appeared in since 2006, including 16 games each year from 2008-14.
- Selected by the coaches as the team's Bill Walsh Award recipient in 2014, given to the 49ers team MVP.
- As a rookie in 2006, was a member of an Indianapolis Colts team that won Super Bowl XLI over the Chicago Bears. 29-17.
- Selected to the AFC Pro Bowl in 2007 and 2009 and was a Pro Bowl selection in 2014.
- Was the recipient of the Colts Ed Block Courage Award in 2012. Also voted the 2013 Colts Man • of the Year.

| Γ | MOST TACKLES IN THE NFL | | | | | |
|----|--------------------------------|---------------|--|--|--|--|
| | AMONGS DBs SINC | E 2006 | | | | |
| | <u>Player</u> | Tackle | | | | |
| 1. | Antrel Rolle | 667 | | | | |
| 2. | Antoine Bethea | 666 | | | | |

657

585

49ER

- 3. Eric Weddle
- **Donte Whitner**
- 4. 5. **Roman Harper**
- 578 *According to TrueMedia Statistics

REID-ING THE OFFENSE

Selected as the 18th overall draft choice in the 2013 NFL Draft, **Eric Reid** has done everything you could ask for after earning his starting spot in training camp of his rookie year. Reid has started in each of the 31 out of a possible 32 games over his first two seasons. In 2014, he started each of the team's first 15 games and registered 55 tackles, seven passes defensed and three interceptions. He quickly made a name for himself as a rookie in 2013, finishing the season as the only player in the NFC to record four interceptions and two fumble recoveries. He became the first 49ers rookie safety to be named to the Pro Bowl in franchise history. Reid was the recipient of the Thomas Herrion Memorial Award given by the 49ers coaches to the rookie or first-year player who has taken advantage of every opportunity and turned it into a positive situation. Off the field in 2015, Reid hosted the inaugural "Eric Reid Invitational," a golf tournament which raised over \$70,000 for the Baton Rouge Sickle Cell Foundation.

Career Highlights...

• Made his NFL debut vs. GB (9/8/13), recording 7 tackles, 1 INT, 1 PD and 1 special teams tackle. His first career INT came off of Packers QB Aaron Rodgers. Reid became the first 49ers rookie to intercept a pass on opening day since both DB Don Griffin and CB Tim McKyer each registered an INT at TB (9/7/86).

• Registered his 2nd INT of his career picking off a pass by Seahawks QB Russell Wilson vs. Sea. (9/15/13). According to the Elias Sports Bureau, Reid was the only 49ers rookie, since the merger in 1970, to register an INT in each of the team's first 2 games. The last rookie in the NFL to register an INT in the team's first 2 games was Phi. S Nate Allen in 2010.

• Notched a single-game career-high 9 tackles vs. Hou. (10/6), and also added 1 PD.

• Tallied 1 INT vs. Arz. (10/13/13), the 3rd of his career, picking off QB Carson Palmer and returning it 53 yds to the Cardinals 7-yd. line. Also recorded his first career FR, recovering a fumble by Arz. WR Larry Fitzgerald. The takeaway led to a 6-yd. TD run by RB Kendall Hunter.

• Recorded his first career special teams FR, picking up the loose ball after it was touched by Panthers CB Drayton Florence vs. Car. (11/10/13). The takeaway led to a 43-yd. FG by K Phil Dawson.

• Picked off QB Mike Glennon at TB (12/15/13), registering the 4th INT of his career. He also added 5 tackles and 1 PD.

• Finished the 2013 season as the only player in the NFC to record 4 INTs and 2 FRs.

• Named to the 2013 NFC Pro Bowl. Also earned the Thomas Herrion Memorial Award given by the 49ers coaches to the rookie or first-year player who has taken advantage of every opportunity and turned it into a positive situation

THE MCGAUGHEY SPECIAL



Thomas McGaughey Jr. (muh-GAY-hee) enters his ninth season in the NFL and first with the 49ers as the team's special teams coordinator. Having served as a special teams coordinator at the professional, collegiate and high school levels, he is a veteran of 18 coaching seasons.

As the New York Jets special teams coordinator, Jets K Nick Folk ranked tied for third in the league with 32 field goals made, in 2014. His 32 field goals made under McGaughey were the second-most in a single season in his career. The kickoff return unit also averaged 83.9 return yards per game (23.1 yards per return average), which ranked second in the NFL.

During McGaughey's three seasons as special teams coordinator at Louisiana State University (2011-13), the Tigers saw future NFL Draft choices WR Odell Beckham, Jr. and S Tyrann Mathieu earn All-America honors as returners. K Drew Alleman was named Second-Team All-SEC in 2012, while P Brad Wing garnered Second-Team All-America honors in 2011. While at LSU, McGaughey guided the Tigers special teams to seven touchdowns.



Prior to leading the Tigers special teams, McGaughey served as the assistant special teams coordinator with the New York Giants from 2007-10. In 2008, the team ranked fourth in the NFL in field goal percentage and saw K John Carney, P Jeff Feagles and LS Zak DeOssie each earn Pro Bowl honors. That year, Carney set a franchise record by connecting on 35-of-38 field goals (92.1 percent).

McGaughey joined the Giants after two seasons as the assistant special teams coach with the Denver Broncos. In 2006, Denver held opposing punt returners to an average of 6.9 yards per return, which ranked fifth in the NFL. The year prior, McGaughey worked with the Broncos special teams that saw the club go 13-3 and advance to the AFC Championship Game.

McGaughey spent two years (2003-04) working at the University of Houston before going to Denver. While with the Cougars, he was the special teams coordinator in 2003 and special teams coordinator and cornerbacks coach in 2004.

| McGAUGHEY JR.'S NFL COACHING BACKGROUND | | | | | | |
|---|---|--|--|--|--|--|
| Coaching Position | <u>Team</u> | | | | | |
| Special Teams Coordinator | San Francisco 49ers | | | | | |
| Special Teams Coordinator | New York Jets | | | | | |
| Assistant Special Teams Coordinator | New York Giants | | | | | |
| Assistant Special Teams Coordinator | Denver Broncos | | | | | |
| Assistant Special Teams Coordinator | Kansas City Chiefs | | | | | |
| Minority Coaching Fellowship | Kansas City Chiefs | | | | | |
| | Coaching Position Special Teams Coordinator Special Teams Coordinator Assistant Special Teams Coordinator Assistant Special Teams Coordinator Assistant Special Teams Coordinator | | | | | |

McGaughey originally entered coaching in the NFL as part of the NFL's minority coaching fellowship with the Kansas City Chiefs during the training camp of 2001, McGaughey joined the staff full time in 2002 as an assistant special teams coach.

In 2001, McGaughey worked as a pro scouting assistant with the Houston Texans, the year before the club's inaugural season. Prior to his time with the Texans, McGaughey served as the defensive backs and special teams coach for Willowridge High School in Texas from 1998 to 2001.

McGaughey began his coaching career as a graduate assistant at the University of Houston, where he was a four-year safety and special teams captain as a senior.

Following his senior season at the University of Houston, Mc-Gaughey spent time in training camp with the Cincinnati Bengals in 1996. Late in the 1996 season, McGaughey joined the Philadelphia Eagles practice squad and also spent training camp with the Eagles in 1997. He was a member of a Barcelona Dragons team out of NFL Europe that won the NFL Europe World Bowl title, in 1997. Interestingly, McGaughey has been apart of two football championships - Super Bowl XLII in 2007 with the New York Giants and an SEC Championship in 2011 with LSU.

DAWSON'S KICK



Entering his third season with the 49ers, **Phil Dawson** joined the 49ers in 2013 after spending the previous 14 seasons with the Cleveland Browns. In his second year with the club in 2014, he finished the season with 25 made field goals and 108 total points. During the 2013 regular season he had the second most made field goals (32) and

points scored (140) in 49ers history, and kicked the game-winning 33-yard field goal in the Wild Card round at Green Bay (1/5/14). Head coach Jim Tomsula expressed his appreciation for what Dawson brings to the team, saying, "If you brought somebody in, anybody in that locker room, you want to get them around Phil. Great family man, good person, has his head really locked in right and knows how to be able to perform in this game and then walk out the door and perform everywhere. He's just a quality person in every sense of the word." Dawson made the move to San Francisco after establishing himself as one of the most accurate kickers in NFL history, ranking 12th all-time with a field goal percentage of 84.2% (368 of 437). Dawson has proven himself to be one of the most reliable kickers in extreme weather conditions in NFL history, registering a single-season career-high with 140 points in 2013.

Career Highlights...

- Set a new 49ers postseason record for longest FG made with a 49yd. FG at Car. (1/12/14) (NFC-D).
- Holds the 49ers record for most consecutive made FGs with 27.
- Has the 3rd highest all-time FG percentage, among kickers with 300+ FG atts., in NFL history at 84.1%.
- Ranks as the Browns franchise leader in FG percentage with a mark of 84% (305-363).
- Is 1st on the Browns all-time FGs made list with 305 kicks made.
- Ranks 2nd in Browns franchise history with 1,265 career points (Lou Groza 1,349).

- Holds the Browns franchise single-season record with 30 FGs made in 2008.
- Is the only player in Browns franchise history to account for 6 100-point seasons.
- In 2008, he became the first player in Browns franchise history to convert a 50+ yd. FG in three consecutive games.
- In 2004, he established a Browns franchise record with 27 consecutive FGs made [vs. SD (10/19/03) vs. NYJ (11/21/04)], only to one-up his own record in 2012 with 29 consecutive FGs made [vs. Bal. (12/4/11) at Oak. (12/2/12)].
- According to the Elias Sports Bureau, Dawson, who also holds the Cleveland Browns franchise record for most consecutive made FGs (27), joined K Olindo Mare (Mia. and Sea.) and Neil Rackers (Arz. and Hou.) as the only kickers who currently hold the record for most consecutive made FGs for two different franchises.



SOUNDING BOARD

On Head Coach Jim Tomsula



"The thing I love about Jim is, Jim is Jim. He's going to be who he is. He's not going to try to be anybody else and guys appreciate that honesty, that sincerity. And he does care about the players. He cares deeply about them and that resonates, I believe, in the locker room. He cares about the coaches. He cares about the organization. That's

just his personality. His relationship with everybody in the building, from the GM to the people that he meets in stadium ops that maybe he doesn't have contact with, treats everybody the same way and I have a lot of respect for that."

- Defensive Coordinator Eric Mangini

"He's so respected and loved around here because it's not about him, it's about everybody else. That's why this team is going to give great effort every practice and every game."

- Current NFL Network Analyst and former NFL Head Coach, Steve Mariucci

"Clearly he's a player's coach. You can see that he cares about his players and sets a good environment for his players. He tries to be very upbeat. He's very detailed in the things that he's trying to do as far as getting with the players and getting them on the same page. You can see that he's coming in with different philosophical things with the up-tempo offense and up-tempo defense. So far, so good. You root for a guy like Jim Tomsula."

- ESPN Insider, John Clayton

"Coach Tomsula is the most genuine head coach I've ever had in my football career. He really cares. If he says something, you can rest assured that he's going to try to get it done. You can be pretty confident that he's going to do whatever he can do for you. I think the guys respect that, I know I love him. I'll do anything for him. I think that'll translate on the field for us." - S Eric Reid

"He tells it how it is. If anything big happens out there he's big on moving on to the next play. That's how he operates. We don't try to hop on what's happened before, we try to just keep it moving. He's real positive when something good happens, but if it's not good, he's going to let us know."

- LB NaVorro Bowman

"He's one of the most knowledgeable guys, one of the most passionate and he doesn't think about football the way a typical coach does. He thinks about it more as a player. He understands the passion and emotion. And he understands the mental aspect."

- T Joe Staley

On Offensive Coordinator Geep Chryst



"He has a great understanding of the offense and how everything fits together. He understands how the offensive line's blocking schemes affect what the quarterback does. It's not like he's a new coordinator who is trying to figure everybody out. He's got a lot of history with the guys in the locker room."

- T Joe Staley

"He brings a lot of energy to our offense and does well to get the most out of his players. He creates opportunities for a lot of guys."

- RB Reggie Bush

"Great person, brilliant guy. I think he's very open to what the players input is during the game, during the week. And also, open to taking shots down the field and opening up the playbook."

- QB Colin Kaepernick

"I've known Geep for a long time. He was actually my quarterbacks coach in Arizona my rookie year. He's a great football mind, and I think he can bring a spark to the offense." - WR Anguan Boldin

On Defensive Coordinator Eric Mangini

"Coach Mangini's thing is that we're going to cause confusion. The opposing offense won't know what we're going to do each down. That could be bringing pressure or dropping eight in coverage, but it's all about keeping the offense on their heels. That means a lot of movement and everyone having to know what everyone else is doing. It could be different people doing different jobs.""



- S Antoine Bethea

"He wants the offense to have to defend us, rather than us defend the offense."

- LB NaVorro Bowman

SOUNDING BOARD

On DL Arik Armstead



"We had very, very high grades on him. Very active, very athletic, big, long guy. When he gets in there, he's an explosive player. He can get to the quarterback. He can disrupt things."

- Arizona Cardinals Head Coach Bruce Arians

On TE Blake Bell

"Here's a guy 6-6, I think he weighed in at over 260 pounds, but what you see when you watch him on the field isn't size or girth, you're seeing an athleticism, a savvy, an ability to really be a nice weapon. So as a young receiver, he's got a lot of attributes." - Offensive Coordinator Geep Chryst



On LB NaVorro Bowman



"He has a well-known presence on the field, something everyone respects. They respect how hard he works. The time and effort he puts in and ultimately the way he plays this game. So, it's exciting for this team to have him back out there."

- QB Colin Kaepernick

"He's an outstanding football player that has overcome a serious injury. I have a lot of respect for him being out there. There are a lot of physical challenges overcoming that kind of injury. I can just only imagine how much work he's put in to get back out there. I wish him the best."

- Denver Broncos QB Peyton Manning

On TE Garrett Celek

"Garrett's someone that has had a great feel for defenses and where the air pockets are and how to get open. So, he's someone we have confidence in as far as getting him the ball and allowing him to adjust to it."



- QB Colin Kaepernick

"There you go, there's an undrafted free agent that comes to work everyday man, he grinds hard. He's my kind of guy. He's a really good player. He can run. He catches. He's smart. You can use him in a lot of ways. And he's got that grit and toughness. He's a big body guy. He's got that grit and toughness where he doesn't mind mixing it up with you either." - Head Coach Jim Tomsula

On K Phil Dawson



"If you brought somebody in and you want somebody, not only Bradley Pinion, anybody in that locker room, you want to get them around Phil. Again, great family man, good person, has his head really locked in right and knows how to be able to perform in this game and then walk out the door and perform everywhere. He's just a quality person in every sense of the word."

- Head Coach Jim Tomsula

On TE Vernon Davis



"I've been very impressed in what I've seen from Vernon. It's hard to cover him with a linebacker or a safety. From what I've seen in practice, the guy is almost unstoppable when he wants to be. This is the first year I've been able to play with him and really watch him on an everyday basis, but everything I've seen tells me that this guy is a great play-

er and he hasn't lost a step. He's still fast, one of the fastest guys out there. He has great hands, great size. I love watching him run routes."

- RB Reggie Bush

"He's helped a lot. He's definitely a guy you can go to and ask questions. He's not going to give you the wrong answer or lead you in the wrong direction. I've asked him a lot of questions on routes, or he'll come up to me and say do this, or try and tweak that, and I do it and it helped me a lot."

- TE Blake Bell

On DT Quinton Dial

"He's an incredible person, incredible father, husband, friend. Great in the locker room and he is incredibly scary when it comes to putting a helmet on. So, he's that guy that we want. He's the true definition of a switch."



- Head Coach Jim Tomsula

"I think when you play a guy like that, he really brings out the best in you because you do have to think more. It's not just a 350-pound dude who's going to run into you full speed. It's a guy that can move, he's got good hands, he's smart, he knows what he's doing, where he's at. When you get a guy like that, it brings your level of play up and it starts to bring you into the season in a good way."

- G/T Alex Boone

On RB Jarryd Hayne



"He's coming along great. From what I've seen, he's working hard, he's working on the details. He's out after practice almost every day working on the mechanics and his footwork and how to hold the ball and all those little things that add up to being a great running back in this league. He's definitely putting in the work and the overtime to help make

a difference on this team."

- RB Reggie Bush

"He's come leaps and bounds. It's something that, it's really hard to describe because it's such a unique situation. If I went over and tried to play rugby, I'd probably be lost. So, him coming over, being able to pick up football and the schemes that we have and what we're trying to ask him to do in such a short period of time has really been amazing."

- QB Colin Kaepernick

SOUNDING BOARD

On RB Carlos Hyde



"He comes with that energy and enthusiasm that you want in a running back. He motivates the offensive line. When you got a guy out there that's running hard like that, that's just motivation. You want to keep picking your running back up because he's going to keep hitting it."

- C Marcus Martin

"He's awesome. He could be one of the best in the NFL. He has so much talent and great vision and what we're doing schematically really fits his strengths."

- T Joe Staley

On QB Colin Kaepernick

"I've always liked Colin. I think he's very athletic and I think that he's a guy that will make a lot of big plays. He's doing more within the pocket, which I think as he continues to do that, it's going to help him. He's a great athlete and he's got that big play ability to avoid things and make things happen."



- Denver Broncos Executive Vice President of Football Operations/General Manger John Elway

"He's a guy that's going to study every detail of what we need to do and we have a ton of confidence in him to do that and also bring other guys along with him." - **T Joe Staley**

"The thing that people don't realize is how hard this guy works. Me seeing that at a workout facility is completely different than seeing it here in the classroom, being a student, the way he communicates, trying to make sure we are all on the same page. I have that much more respect for him. There's no one that works harder than Kap." - **WR Torrey Smith**

On LB Aaron Lynch



"He's another guy that I think has tremendous potential to grow. He's very talented physically, physically gifted, very smart. He has an excellent play demeanor."

- Defensive Coordinator Eric Mangini

On P Bradley Pinion

"Very, very mature for his age. Just turned 21. Has tremendous upside. The hang-to-distance ratio with this kid is very, very good. Just got to get him consistent directionally, but the sky's the limit with this kid."



- Special Teams Coordinator Thomas McGaughey Jr.

On NT Mike Purcell



"You feel great for him. Michael Purcell, he's another one, I tell you all the time. He's one of those guys that, he's a father, he's a husband, he's a hard working guy, he's a good person, great teammate. He's got all those things and he's got a lot of ability. So, you're rooting for him, you're pulling for him and it excites you."

- Head Coach Jim Tomsula

On WR Torrey Smith

"Opens up a lot of possibilities, a lot of opportunities. He's a great player. He's shown he can make plays in big-time situations. That's something we want to take advantage of."

- QB Colin Kaepernick

On T Joe Staley



"I look up to Joe especially. Just watching how he works, being a Pro Bowler. He's just a great example to watch and look at every day."

- OL Trent Brown

On S Jaquiski Tartt

"He's done a great job. Being as young as he is, trying to learn as much as coach is asking him to learn with going back to safety and coming up playing in the box, that's a challenge for a rookie. So, he's done a great job. I enjoy playing with him because he listens and goes out there and does the right thing."



- LB NaVorro Bowman

"I've seen his highlight tape and the kid lays the hammer. He wants to get better, he wants to learn and that's all you can ask from a young guy. He has a bright future." **- S Eric Reid**

On WR DeAndrew White



"He's definitely developed, learned to be a pro. I'm trying to teach him how to take care of his body because it's a long season. I'm trying to take him under my wing. He's an awesome playmaker." - **DT Quinton Dial**

2015 SAN FRANCISCO 49ERS UNOFFICIAL DEPTH CHART

10

Bruce Ellington

OFFENSE

| WR | 81 | Anquan Boldin | 11 | Quinton Patton –or– |
|--------|----|--------------------|----|-----------------------|
| LT | 74 | Joe Staley | | |
| LG | 75 | Alex Boone | 62 | <u>lan Silberman</u> |
| С | 66 | Marcus Martin | | |
| RG | 65 | Jordan Devey | 61 | Andrew Tiller |
| RT | 71 | Erik Pears | 77 | Trent Brown |
| TE | 85 | Vernon Davis | 89 | Vance McDonald |
| WR | 82 | Torrey Smith | 18 | DeAndrew White |
| FB | 49 | Bruce Miller | | |
| RB | 28 | Carlos Hyde | 23 | Reggie Bush |
| QB | 7 | Colin Kaepernick | 2 | Blaine Gabbert |
| | | | | |
| DEFENS | E | | | |
| LDT | 90 | Glenn Dorsey | 63 | Tony Jerod–Eddie |
| NT | 93 | lan Williams | 64 | Mike Purcell |
| RDT | 92 | Quinton Dial | 95 | Tank Carradine |
| OLB | 55 | Ahmad Brooks | 96 | Corey Lemonier |
| ILB | 53 | NaVorro Bowman | 56 | Shayne Skov |
| ILB | 57 | Michael Wilhoite | 51 | Gerald Hodges |
| OLB | 59 | Aaron Lynch | 58 | <u>Eli Harold</u> |
| LCB | 26 | Tramaine Brock | 36 | Dontae Johnson |
| RCB | 20 | Kenneth Acker –or– | 27 | Keith Reaser |
| FS | 35 | Eric Reid | 25 | Jimmie Ward |
| SS | 41 | Antoine Bethea | 29 | <u>Jaquiski Tartt</u> |
| | | | | |

SPECIAL TEAMS

| Р | 5 | Bradley Pinion | | | |
|-----|----|----------------|------|----|---------------------|
| Κ | 9 | Phil Dawson | | | |
| Н | 5 | Bradley Pinion | | | |
| PR | 23 | Reggie Bush | -or- | 38 | <u>Jarryd Hayne</u> |
| | | | | 10 | Bruce Ellington |
| KOR | 23 | Reggie Bush | -or- | 38 | Jarryd Hayne |
| | | | | 18 | DeAndrew White |
| LS | 86 | Kyle Nelson | | | |

<u>Reserve/Physically Unable to Perform</u> – G/C Daniel Kilgore <u>Reserve/Non–Football Injury</u> – WR <u>DeAndre Smelter</u> <u>Reserve/Suspended</u> – WR Jerome Simpson <u>Injured Reserve</u> – TE <u>Busta Anderson</u>, WR <u>Dres Anderson</u>

PRONUNCIATION GUIDE

| Nick Bellore | ba-LORE |
|------------------|--------------|
| Antoine Bethea | |
| | buh-THAY |
| NaVorro Bowman | nuh–VARR–oh, |
| Tramaine Brock | truh-MAIN |
| Ahmad Brooks | uh-MAHD |
| Tank Carradine | CARE-uh-deen |
| Garrett Celek | SELL-ick |
| Colin Kaepernick | CAP-ur-nick |
| Daniel Kilgore | KILL–gore |

| ORE ahn, HAY | Corey Lemonier Bradley Pinion Erik Pears | PIN-yunn PEERS |
|--------------------|--|-------------------|
| -oh, | Mike Purcell | purr-SELL |
| IAIN | Shayne Skov | SCOVE |
| AHD | Joe Staley | STAY-lee |
| een | Jaquiski Tartt | juh–KWAH–skee |
| -ick | Michael Wilhoite | WILL-hoyt |
| nick | Shareece Wright | shuh-REESE |
| gore | _ | |

AS OF OCTOBER 13, 2015

| 60 | Brandon Thomas | | |
|----|---------------------|----|-------------------|
| 88 | Garrett Celek | 84 | <u>Blake Bell</u> |
| 38 | <u>Jarryd Hayne</u> | 22 | <u>Mike Davis</u> |
| 91 | Arik Armstead | | |
| 50 | Nick Bellore | | |
| 31 | L.J. McCray | | |

COACHING STAFF

| Jim Tomsula | Head Coach |
|-------------------|--|
| | Offensive Coordinator |
| Eric Mangini | Defensive Coordinator |
| | Special Teams Coordinator |
| | Óffensive Assistant |
| | Defensive Line |
| | Wide Receivers |
| | Defensive Assistant |
| | Offensive Line |
| | Defensive Assistant |
| | Wide Receivers |
| | Assistant Special Teams |
| | Secondary |
| Steve Logan | Quarterbacks |
| | Defensive Assistant |
| T.C. McCartney | Offensive Assistant |
| Clancy Pendergast | Linebackers |
| Tom Rathman | Running Backs |
| Joe Scola | Offensive Assistant |
| Tony Sparano | Tight Ends |
| Jason Tarver | Senior Defensive Assistant/Linebackers |
| | Assistant Offensive Line |
| Mark Uyeyama | Director of Human Performance |
| Kurt Schmidt S | Strength, Conditioning & Nutrition Assistant |
| | Strength & Conditioning Assistant |
| | Strength & Conditioning Assistant |
| Bill Nayes | Special Assistant to the Head Coach |

2015 SAN FRANCISCO 49ERS NUMERICAL ROSTER

| AS OI No | F OCTOBER 13, 2015 Player | POS | HT | WT | Age | EXP | COLLEGE | ACQUIRED |
|--------------|--|---------------|--------------|------------|----------|---------|---|--------------------------------|
| | Blaine Gabbert | QB | 6-4 | 235 | 25 | 5 | Missouri | TR in '14 (Jax) |
| 2 5 | Bradley Pinion | Р | 6–5 | 229 | 21 | R | Clemson | D–5 in '15 |
| 7 | Colin Kaepernick | QB | 6-4 | 230 | 27 | 5 | Nevada | D-2 in '11 |
| 9 | Phil Dawson | K | 5–11 5–9 | 200 | 40 | 17 | Texas South Coroling | FA in '13 |
| 10 11 | Bruce Ellington Quinton Patton | WR WR | 5-9 6-0 | 197 204 | 24 25 | 2 3 | South Carolina Louisiana Tech | D–4A in '14 D–4A in '13 |
| 18 | DeAndrew White | WR | 0-0 6-0 | 192 | 23 | R | Alabama | FA in '15 |
| 20 | Kenneth Acker | CB | 6-0 | 195 | 23 | 2 | Southern Methodist | D–6 in '14 |
| 22 | Mike Davis | RB | 5–9 | 217 | 22 | 2 R | South Carolina | D-4B in '15 |
| 23 | Reggie Bush | RB | 6-0 | 205 | 30 | 10 | Southern California | FA in '15 |
| 25 26 | Jimmie Ward Tramaine Brock | DB CB | 5–11 5–10 | 193 197 | 24 27 | 2 6 | Northern Illinois Belhaven | D–1 in '14 FA in '10 |
| 20 | Keith Reaser | CB | 5-10 6-0 | 197 | 24 | 1 | Florida Atlantic | D–5B in '14 |
| 28 | Carlos Hyde | RB | 6-0 | 235 | 25 | 2 | Ohio State | D–2 in '14 |
| 29 | Jaquiski Tartt | S | 6–1 | 221 | 23 | R | Samford | D–2 in '15 |
| 31 | L.J. McCray | S | 6-0 | 210 | 24 | 2 | Catawba | FA in '14 |
| 35 36 | Eric Reid Dontae Johnson | S CB | 6–1 6–2 | 213 200 | 23 23 | 3 2 | Louisiana State North Carolina State | D–1 in '13 D–4B in '14 |
| 38 | Jarryd Hayne | RB | 6-2 | 200 | 23 | Ř | No College | FA in '15 |
| 41 | Antoine Bethea | S | 5–11 | 206 | 31 | 10 | Howard | FA in '14 |
| 49 | Bruce Miller | FB | 6-2 | 248 | 28 | 5 | Central Florida | D–7A in '11 |
| 50 | Nick Bellore | LB | 6–1 | 250 | 26 | 5 | Central Michigan | FA in '15 |
| 51 53 | Gerald Hodges NaVorro Bowman | LB LB | 6–2 6–0 | 236 242 | 24 27 | 3 6 | Penn State Penn State | TR in '15 (Min.) D–3 in '10 |
| 53 55 | Ahmad Brooks | LB | 6–0 6–3 | 242 | 31 | 0 10 | Virginia | W in '08 (Cin.) |
| 56 | Shavne Skov | LB | 6-3 | 247 | 25 | 1 | Stanford | FA in '14 |
| 57 | Michael Wilhoite | LB | 6-0 | 240 | 28 | 4 | Washburn | FA in '11 |
| 58 | Eli Harold | LB | 6-3 | 247 | 21 | R | Virginia | D-3 in '15 |
| 59 | Aaron Lynch | LB | 6-6 | 270 | 22 | 2 | South Florida | D-5A in '14 |
| 60 61 | Brandon Thomas Andrew Tiller | G G | 6–3 6–4 | 317 324 | 24 26 | 1 3 | Clemson Syracuse | D–3C in '14 FA in '14 |
| 62 | lan Silberman | 0L | 0-4 6-5 | 306 | 23 | R | Boston College | D-6 in '15 |
| 63 | Tony Jerod–Eddie | DT | 6–5 | 301 | 25 | 3 | Texas A&M | FA in '12 |
| 64 | Mike Purcell | NT | 6–3 | 303 | 24 | 2 | Wyoming | FA in '13 |
| 65 | Jordan Devey | 0L | 6-6 | 320 | 27 | 2 | Memphis Courthours Collifornia | TR in '15 (NE) |
| 66 71 | Marcus Martin Erik Pears | C G/T | 6–3 6–8 | 321 316 | 21 33 | 2 10 | Southern California Colorado State | D–3A in '14 FA in '15 |
| 74 | Joe Staley | T | 0–0 6–5 | 315 | 31 | 9 | Central Michigan | D–1B in '07 |
| 75 | Alex Boone | Ġ/T | 6-8 | 300 | 28 | 6 | Ohio State | FA in '09 |
| 77 | Trent Brown | 0L | 6–8 | 355 | 22 | R | Florida | D–7A in '15 |
| 81 | Anquan Boldin | WR | 6-1 | 220 | 35 | 13 | Florida State | TR in '13 (Bal.) |
| 82 84 | Torrey Smith Blake Bell | WR TE | 6–0 6–6 | 205 252 | 26 24 | 5 R | Maryland Oklahoma | FA in '15 D–4A in '15 |
| 85 | Vernon Davis | TE | 0–0 6–3 | 252 | 31 | 10 | Maryland | D-1A in '06 |
| 86 | Kyle Nelson | ŤĒ/LS | 6–2 | 240 | 29 | 4 | New Mexico State | FA in '14 |
| 88 | Garrett Celek | TE | 6–5 | 252 | 27 | 4 | Michigan State | FA in '12 |
| 89 | Vance McDonald | TE | 6-4 | 267 | 25 | 3 | Rice | D-2B in '13 |
| 90 91 | Glenn Dorsey Arik Armstead | DL DL | 6–1 6–7 | 297 292 | 30 20 | 8 P | Louisiana State | FA in '13 D–1 in '15 |
| 92 | Quinton Dial | DT | 6-5 | 318 | 25 | R 3 | Oregon Alabama | D=5 in '13 |
| 93 | lan Williams | NT | 6–1 | 305 | 26 | 3 5 | Notre Dame | FA in '11 |
| 95 | Tank Carradine | DT | 6-4 | 295 | 25 | 3 | Florida State | D–2A in '13 |
| 96 | Corey Lemonier | LB | 6–3 | 255 | 23 | 3 | Auburn | D–3 in '13 |
| Roco | rve/Non–Football Injury List | | | | | | | |
| 15 | DeAndre Smelter | WR | 6–2 | 227 | 23 | R | Georgia Tech | D-4C in '15 |
| Dooo | ve/Physically Unable to Perfor | m Liet | | | | | | |
| 67 | Daniel Kilgore | m List G/C | 6–3 | 308 | 27 | 5 | Appalachian State | D–5 in '11 |
| Deer | õ | | | | | | | |
| 14 | r ve/Suspended List Jerome Simpson | WR | 6–2 | 190 | 29 | 6 | Coastal Carolina | FA in '15 |
| | | | 0 2 | 100 | 20 | Ū | | |
| Injure 17 | ed Reserve List Dres Anderson | WR | 6–2 | 190 | 23 | R | Utah | FA in '15 |
| 48 | Busta Anderson | TE | 6–2 6–4 | 246 | 23 | R | South Carolina | D–7B in '15 |
| τU | Buola Anation | | U T | 240 | LL | 11 | | |
| | ice Squad | | | | | _ | | |
| 13 | Dylan Thompson | QB | 6-3 | 218 | 23 | R | South Carolina | FA in '15 |
| 19 30 | DiAndre Campbell Kendall Gaskins | WR RB | 6–2 6–1 | 206 238 | 23 24 | R 1 | Washington Richmond | FA in '15 FA in '14 |
| 30 33 | Jermaine Whitehead | S | 6–1 5–11 | 238 193 | 24 22 | R | Auburn | FA in '14 FA in '15 |
| 45 | Marcus Rush | LB | 6-3 | 251 | 24 | R | Michigan State | FA in '15 |
| 47 | Marcus Cromartie | CB | 6-0 | 195 | 24 | 2 | Wisconsin | FA in '14 |
| 68 | Kaleb Ramsey | DT | 6-3 | 285 | 26 | 2 | Boston College | D–7A in '14 |
| 76 | Tanner Hawkinson | T | 6-5 | 300 | 25 | 3 | Kansas | FA in '15 |
| 78 | Garrison Smith | NT | 6–1 | 300 | 23 | 1 | Georgia | FA in '14 |

2015 SAN FRANCISCO 49ERS ALPHABETICAL ROSTER

| NO | OCTOBER 13, 2015 PLAYER | POS | HT | WT | Birthdate | EXP | COLLEGE | HOMETOWN |
|----------|---------------------------------------|-----------|-------------|------------|----------------------|-----------------------|--------------------------------------|-------------------------------------|
| 20 91 | Acker, Kenneth Armstead, Arik | CB DL | 6–0 6–7 | 195 292 | 2–6–92 11–15–94 | 2 R | Southern Methodist Oregon | Portland, OR Elk Grove, CA |
| 84 | Bell, Blake | TE | 6–6 | 252 | 8-7-91 | R | Oklahoma | Wichita, KS |
| 50 | Bellore, Nick | LB | 6–1 | 250 | 5-12-89 | 5 | Central Michigan | Whitefish Bay, WI |
| 41 | Bethea, Antoine | S | 5-11 | 206 | 7-27-84 | 10 | Howard | Newport News, VA |
| 81 | Boldin, Anquan | WR G/T | 6–1 6–8 | 220 300 | 10–3–80 5–4–87 | 13 | Florida State | Pahokee, FL |
| 75 53 | Boone, Alex Bowman, NaVorro | LB | 6–0 6–0 | 242 | 5-28-88 | 6 6 | Ohio State Penn State | Cleveland, OH Forestville, MD |
| 26 | Brock, Tramaine | CB | 5–10 | 197 | 8-20-88 | 6 | Belhaven | Long Beach, MS |
| 55 | Brooks, Ahmad | LB | 6–3 | 259 | 3-14-84 | 10 | Virginia | Woodbridge, VA |
| 77 | Brown, Trent | 0L | 6–8 6–0 | 355 | 4-13-93 | R 10 | Florida Southarn California | Albany, GÅ |
| 23 95 | Bush, Ŕeggie Carradine, Tank | RB DT | 6–0 6–4 | 205 295 | 3–2–85 2–18–90 | 3 | Southern California Florida State | La Mesa, CA Cincinnati, OH |
| 88 | Celek, Garrett | TE | 6–5 | 252 | 5-29-88 | 4 | Michigan State | Cincinnati, OH |
| 22 | Davis, Mike | RB | 5–9 | 217 | 2-19-93 | R | South Carolina | Stone Mountain, GA |
| 85 | Davis, Vernon | TE K | 6–3 5–11 | 250 200 | 1-31-84 | 10 17 | Maryland | Washington, DC |
| 9 65 | Dawson, Phil Devey, Jordan | 0L | 5–11 6–6 | 320 | 1–23–75 1–11–88 | 2 | Texas Memphis | Dallas, TX American Fork, UT |
| 92 | Dial, Quinton | DT | 6–5 | 318 | 7-21-90 | 3 | Alabama | Clay, AL |
| 90 | Dorsey, Glenn | DL | 6–1 | 297 | 8-1-85 | 8 | Louisiana State | Gonzalez, LA |
| 10 | Ellington, Bruce | WR | 5–9 6–4 | 197 | 8–22–91 10–15–89 | 2 5 | South Carolina | Moncks Corner, SC |
| 2 58 | Gabbert, Blaine Harold, Eli | QB LB | 6–4 6–3 | 235 247 | 1-20-94 | э R | Missouri Virginia | Ballwin, MO Virginia Beach, VA |
| 38 | Hayne, Jarryd | RB | 6–2 | 220 | 2-15-88 | R | No College | Minto, NSW, Australia |
| 51 | Hodges, Gerald | LB | 6–2 | 236 | 1-17-91 | 3 | Penn State | Paulsboro, NJ |
| 28 | Hyde, Carlos | RB | 6-0 | 235 | 9-20-90 | 3 2 3 2 5 | Ohio State | Naples, FL |
| 63 36 | Jerod–Eddie, Tony Johnson, Dontae | DT CB | 6–5 6–2 | 301 200 | 3–29–90 12–1–91 | 3 2 | Texas A&M North Carolina State | DeSoto, TX Pennington, NJ |
| 7 | Kaepernick, Colin | QB | 6-4 | 230 | 11-3-87 | 5 | Nevada | Turlock, CA |
| 96 | Lemonier, Corey | LB | 6–3 | 255 | 11-19-91 | 3 | Auburn | Hialeah, FL |
| 59 | Lynch, Aaron | LB | 6-6 | 270 | 3-8-93 | 2 | South Florida | Cape Coral, FL |
| 66 31 | Martin, Marcus McCray, L.J. | C S | 6-3 6-0 | 321 210 | 11–29–93 6–18–91 | 2 2 3 | Southern California Catawba | Crenshaw, CA Charlotte, NC |
| 89 | McDonald, Vance | TE | 6-4 | 267 | 6-13-90 | 3 | Rice | Winnie, TX |
| 49 | Miller, Bruce | FB | 6-2 | 248 | 8-6-87 | 5 | Central Florida | Woodstock, GA |
| 86 | Nelson, Kyle | TE/LS | 6-2 | 240 | 10-3-86 | 4 | New Mexico State | China Springs, TX |
| 11 71 | Patton, Quinton Pears, Erik | WR G/T | 6–0 6–8 | 204 316 | 8–9–90 6–25–82 | 3 10 | Louisiana Tech Colorado State | Lavergne, TN Denver, CO |
| 5 | Pinion, Bradley | P | 6–5 | 229 | 6-1-94 | R | Clemson | Concord, NC |
| 64 | Purcell, Mike | NT | 6-3 | 303 | 4-20-91 | 2 | Wyoming | Highlands Ranch, CO |
| 27 | Reaser, Keith | CB | 6-0 | 190 | 7-31-91 | 1 | Florida Atlantic | Miami, FL |
| 35 62 | Reid, Eric Silberman. Ian | S OL | 6–1 6–5 | 213 306 | 12–10–91 10–10–92 | 3 R | Louisiana State Boston College | Geismar, LA Orange Park, FL |
| 56 | Skov, Shayne | LB | 6–3 | 247 | 7-9-90 | 1 | Stanford | Pawling, NY |
| 82 | Smith, Torrey | WR | 6–0 | 205 | 1-26-89 | 5 | Maryland | Falmouth, VA |
| 74 | Staley, Joe | T | 6-5 | 315 | 8-30-84 | 9 | Central Michigan | Rockford, MI |
| 29 60 | Tartt, Jaquiski Thomas, Brandon | S G | 6–1 6–3 | 221 317 | 2–12–92 2–8–91 | R 1 | Samford Clemson | Mobile, AL Spartanburg, SC |
| 61 | Tiller, Andrew | G | 6-4 | 324 | 3-13-89 | 3 | Syracuse | Central Islip, NY |
| 25 | Ward, Jimmie | DB | 5–11 | 193 | 7–18–91 | 2 | Northern Illinois | Mobile, AL |
| 18 | White, DeAndrew | WR | 6-0 | 192 | 10-16-91 | R | Alabama | Houston, TX |
| 57 93 | Wilhoite, Michael Williams, Ian | LB NT | 6–0 6–1 | 240 305 | 12—7—86 8—31—89 | 4 5 | Washburn Notre Dame | Topeka, KS Longwood, FL |
| | | N1 | 0 1 | 000 | 0 01 00 | 0 | Notic Dame | Longwood, I L |
| | ve/Non–Football Injury List | | C O | 007 | 10 0 01 | D | Osernis Tesh | Maaaa 04 |
| 15 | Smelter, DeAndre | WR | 6–2 | 227 | 12–3–91 | R | Georgia Tech | Macon, GA |
| | ve/Physically Unable to Perform | | C O | 000 | 10 10 07 | r | Annalashian Otata | Kin non ort TN |
| 67 | Kilgore, Daniel | G/C | 6–3 | 308 | 12–18–87 | 5 | Appalachian State | Kingsport, TN |
| | ve/Suspended List | | C O | 100 | 0 1 00 | 0 | Os s stal Os valia s | |
| 14 | Simpson, Jerome | WR | 6–2 | 190 | 2-4-86 | 6 | Coastal Carolina | Reidsville, NC |
| | ed Reserve List | тг | C 4 | 0.40 | 10 0 00 | D | Courth Courting | Davidan Casiman OA |
| 48 17 | Anderson, Busta | TE WR | 6–4 6–2 | 246 190 | 10–2–92 7–20–92 | R R | South Carolina | Powder Springs, GA Riverside, CA |
| 17 | Anderson, Dres | WH | 0-2 | 190 | 7-20-92 | ĥ | Utah | Riverside, CA |
| | ice Squad | | 6 0 | 000 | 10 10 01 | П | Washington | Optional CA |
| 19 47 | Campbell, DiAndre | WR CB | 6–2 6–0 | 206 195 | 12–19–91 12–3–90 | R 2 | Washington Wisconsin | Oakland, CA Mansfield, TX |
| 47 30 | Cromartie, Marcus Gaskins, Kendall | RB | 6–0 6–1 | 238 | 12-3-90 | 2 | Richmond | Woodberry Forest, VA |
| 76 | Hawkinson, Tanner | Т | 6–5 | 300 | 5-14-90 | 3 | Kansas | McPherson, KS |
| 68 | Ramsey, Kaleb | DT | 6–3 | 285 | 6-20-89 | 2 | Boston College | Uniontown, PA |
| 45 78 | Rush, Marcus Smith Carrison | LB NT | 6–3 6–1 | 251 300 | 6-19-91 | R 1 | Michigan State | Cincinnati, OH |
| 78 13 | Smith, Garrison Thompson, Dylan | QB | 6–1 6–3 | 218 | 10–9–91 10–25–91 | R | Georgia South Carolina | Atlanta, GA Boiling Springs, SC |
| 33 | Whitehead, Jermaine | S | 5–11 | 193 | 3-12-93 | R | Auburn | Greenwood, MS |
| | | | | | | | | - |

2015 SAN FRANCISCO 49ERS POSITIONAL ROSTER

| AS OF OCTOBER 13, 2015 No player | POS | нт | WT | DOB | EXP | COLLEGE | HOMETOWN | ACQUIRED |
|---|--|--|---|---|-------------------|--|---|---|
| Quarterbacks (2) 2 Gabbert, Blaine 7 Kaepernick, Coli | QB | 6–4 6–4 | 235 230 | 10-15-89 | | Missouri Nevada | Ballwin, MO Turlock, CA | TR in '14 (Jax) D–2 in '11 |
| Running Backs (5)22Davis, Mike23Bush, Reggie28Hyde, Carlos38Hayne, Jarryd49Miller, Bruce | RB RB RB RB FB | 5–9 6–0 6–2 6–2 6–2 | 217 205 235 220 248 | 2–19–93 3–2–85 9–20–90 2–15–88 8–6–87 | R 10 | South Carolina Southern California Ohio State No College Central Florida | Stone Mountain, GA La Mesa, CA Naples, FL Minto, NSW, Australia Woodstock, GA | D–4B in '15 FA in '15 D–2 in '14 FA in '15 D–7A in '11 |
| Wide Receivers (5)10Ellington, Bruce11Patton, Quinton18White, DeAndrey81Boldin, Anquan82Smith, Torrey | WR WR WR WR WR | 5–9 6–0 6–0 6–1 6–0 | 197 204 192 220 205 | 8–22–91 8–9–90 10–16–9 ⁻ 10–3–80 1–26–89 | | South Carolina Louisiana Tech Alabama Florida State Maryland | Moncks Corner, SC Lavergne, TN Houston, TX Pahokee, FL Falmouth, VA | D–4 in '14 D–4A in '13 FA in '15 TR in '13 (Bal) FA in '15 |
| Tight Ends (5) 84 Bell, Blake 85 Davis, Vernon 86 Nelson, Kyle 88 Celek, Garrett 89 McDonald, Vanc | TE TE/LS TE/LS e TE | 6–6 6–3 6–2 6–5 6–4 | 252 250 240 252 267 | 8–7–91 1–31–84 10–3–86 5–29–88 6–13–90 | R 10 4 3 | Oklahoma Maryland New Mexico State Michigan State Rice | Wichita, KS Washington, DC China Springs, TX Cincinnati, OH Winnie, TX | D–4A in '15 D–1A in '06 FA in '14 FA in '12 D–2B in '13 |
| Offensive Line (9) 60 Thomas, Brando 61 Tiller, Andrew 62 Silberman, Ian 65 Devey, Jordan 66 Martin, Marcus 71 Pears, Erik 74 Staley, Joe 75 Boone, Alex 77 Brown, Trent | n G G OL C G/T T G/T OL | | 317 324 306 320 321 316 315 300 355 | 2-8-91 3-13-89 10-10-92 1-11-88 11-29-93 6-25-82 8-30-84 5-4-87 4-13-93 | 2 3 2 10 | Clemson Syracuse Boston College Memphis Southern California Colorado State Central Michigan Ohio State Florida | Spartanburg, SC Central Islip, NY Orange Park, FL American Fork, UT Crenshaw, CA Denver, CO Rockford, MI Cleveland, OH Albany, GA | D–3C in '14 FA in '14 D–6 in '15 TR in '15 (NE) D–3A in '14 FA in '15 D–1B in '07 FA in '09 D–7A in '15 |
| Defensive Line (7) 63 Jerod–Eddie, To 64 Purcell, Mike 90 Dorsey, Glenn 91 Armstead, Arik 92 Dial, Quinton 93 Williams, Ian 95 Carradine, Tank | ny DT NT DL DL DT NT DT | 6–5 6–3 6–1 6–7 6–5 6–1 6–4 | 301 303 297 292 318 305 295 | 3–29–90 4–20–91 8–1–85 11–15–94 7–21–90 8–31–89 2–18–90 | | Texas A&M Wyoming Louisiana State Oregon Alabama Notre Dame Florida State | DeSoto, TX Highlands Ranch, CO Gonzalez, LA Elk Grove, CA Clay, AL Longwood, FL Cincinnati, OH | FA in '12 FA in '13 FA in '13 D–1 in '15 D–5 in '13 FA in '11 D–2A in '13 |
| Linebackers (8) 50 Bellore, Nick 53 Bowman, NaVor 55 Brooks, Ahmad 56 Skov, Shayne 57 Wilhoite, Michae 58 Harold, Eli 59 Lynch, Aaron 96 Lemonier, Corey | LB LB LB LB LB | | 250 242 259 247 240 247 270 255 | 5-12-89 5-28-88 3-14-84 7-9-90 12-7-86 1-20-94 3-8-93 11-19-91 | 1 4 R 2 | Central Michigan Penn State Virginia Stanford Washburn Virginia South Florida Auburn | Whitefish Bay, Wisconsin Forestville, MD Woodbridge, VA Pawling, NY Topeka, KS Virginia Beach, VA Cape Coral, FL Hialeah, FL | FA in '15 D–3 in '10 W in '08 (Cin) FA in '14 FA in '11 D–3 in '15 D–5A in '14 D–3 in '13 |
| Defensive Backs (9) 20 Acker, Kenneth 25 Ward, Jimmie 26 Brock, Tramaine 27 Reaser, Keith 29 Tartt, Jaquiski 31 McCray, L.J. 35 Reid, Eric 36 Johnson, Dontae 41 Bethea, Antoine | CB S S S | 6-0 5-11 5-10 6-0 6-1 6-0 6-1 6-2 5-11 | 195 193 197 190 221 210 213 200 206 | 2-6-92 7-18-91 8-20-88 7-31-91 2-12-92 6-18-91 12-10-91 7-27-84 | 2 | Southern Methodist Northern Illinois Belhaven Florida Atlantic Samford Catawba Louisiana State North Carolina State Howard | Portland, OR Racine, WI Long Beach, MS Miami, FL Mobile, AL Charlotte, NC Geismar, LA Pennington, NJ Newport News, VA | D–6 in '14 FA in '14 FA in '10 D–5B in '14 D–2 in '15 FA in '14 D–1 in '13 D–4B in '14 FA in '14 |
| Specialists (3) 5 Pinion, Bradley 9 Dawson, Phil 86 Nelson, Kyle | P K TE/LS | 6–5 5–11 6–2 | 229 200 240 | 6–1–94 1–23–75 10–3–86 | R 17 4 | Clemson Texas New Mexico State | Concord, NC Dallas, TX Norman, OK | D–5 in '15 FA in '13 FA in '14 |
| Reserve/Non–Footbal 15 Smelter, DeAndr | l Injury List (1) e WR | 6–2 | 227 | 12–3–91 | R | Georgia Tech | Macon, GA | D-4C in '15 |
| Reserve/Physically Ur 67 Kilgore, Daniel | able to Perform G/C | List (1) 6–3 | 308 | 12-18-87 | 75 | Appalachian State | Kingsport, TN | D–5 in '11 |
| Reserve/Suspended L 14 Simpson, Jerom | | 6–2 | 190 | 2-4-86 | 6 | Coastal Carolina | Reidsville, NC | FA in '15 |
| Injured Reserve List (217Anderson, Dres48Anderson, Busta | WR | 6–2 6–4 | 190 246 | 7–20–92 10–2–92 | R R | Utah South Carolina | Riverside, CA Powder Springs, GA | FA in '15 D–7B in '15 |

2015 SAN FRANCISCO 49ERS ROSTER BREAKDOWN

| | ROSTER BY EXF | PERIENCE | | 1 | HOW THEY WERE BUILT | |
|--------------------------|----------------------|----------|---------|------|---------------------|------------|
| PLAYER | EXP | GP/GS | W/ SF | YEAR | PLAYER | ACQ |
| Dawson, Phil | 17 | 252/0 | 37/0 | 2006 | Vernon Davis | D1a |
| Boldin, Anquan | 13 | 177/174 | 37/37 | 2007 | Joe Staley | D1b |
| Bush, Reggie | 10 | 119/94 | 3/0 | 2008 | Ahmad Brooks | W |
| Pears, Erik | 10 | 106/91 | 5/5 | 2009 | Alex Boone | FA |
| Bethea, Antoine | 10 | 144/144 | 21/21 | 2010 | NaVorro Bowman | D3 |
| Brooks, Ahmad | 10 | 107/73 | 94/66 | | Tramaine Brock | FA |
| Davis, Vernon | 10 | 136/134 | 136/134 | 2011 | Colin Kaepernick | D2 |
| Staley, Joe | 9 | 119/119 | 119/119 | _ | Daniel Kilgore# | D5 |
| <u>Dorsey, Glenn</u> | 8 | 87/82 | 21/17 | _ | Bruce Miller | D7a |
| Boone, Alex | 6 | 69/51 | 69/51 | | lan Williams | FA |
| <u>Bowman, NaVorro</u> | 6 | 69/54 | 69/54 | | Michael Wilhoite | FA |
| Brock, Tramaine | 6 | 54/14 | 54/14 | 2012 | Garrett Celek | FA |
| <u>Simpson, Jerome'</u> | 6 | 57/36 | 0/0 | 2013 | Tony Jerod–Eddie | FA |
| Smith, Torrey | 5 | 69/64 | 5/2 | | Anquan Boldin | TR |
| <u>Gabbert, Blaine</u> | 5 | 29/27 | 1/0 | | Glenn Dorsey | FA |
| <u>Kaepernick, Colin</u> | 5 | 53/44 | 53/44 | | Phil Dawson | FA |
| Miller, Bruce | 5 | 66/44 | 66/44 | | Eric Reid | D1 |
| <u>Williams, lan</u> | 5 | 20/14 | 20/14 | | Tank Carradine | D2a |
| Bellore, Nick | 5 | 69/0 | 5/0 | | Vance McDonald | D2b |
| Kilgore, Daniel# | 5 | 40/7 | 40/7 | | Corey Lemonier | D3 |
| <u>Celek, Garrett</u> | 4 | 33/6 | 33/6 | | Quinton Patton | D4a |
| <u>Nelson, Kyle</u> | 4 | 38/0 | 21/0 | _ | Quinton Dial | D5 |
| <u>Wilhoite, Michael</u> | 4 | 42/23 | 42/23 | _ | Mike Purcell | FA |
| <u>Carradine, Tank</u> | 3 | 14/0 | 14/0 | 2014 | Antoine Bethea | FA |
| <u>Dial, Quinton</u> | 3 | 22/11 | 22/11 | | Jimmie Ward | D1 |
| <u>Jerod–Eddie, Tony</u> | 3 | 37/4 | 37/4 | | Carlos Hyde | D2 |
| Lemonier, Corey | 3 | 35/2 | 35/2 | | Marcus Martin | D3a |
| McDonald, Vance | 3 | 27/11 | 27/11 | | Brandon Thomas | D3c |
| Patton, Quinton | 3 | 15/0 | 15/0 | | Bruce Ellington | D4a |
| Reid, Eric | 3 | 36/36 | 36/36 | | Dontae Johnson | D4b |
| <u>Hodges, Gerald</u> | 3 | 29/10 | 0/0 | | Aaron Lynch | D5a |
| Tiller, Andrew | 3 | 2/0 | 2/0 | | Keith Reaser | D5b |
| Acker, Kenneth | 2 | 5/5 | 5/5 | | Kenneth Acker | D6 |
| Ellington, Bruce | 2 | 16/0 | 16/0 | _ | L.J. McCray | FA |
| Hyde, Carlos | 2 | 19/5 | 19/5 | | Kyle Nelson | FA |
| Johnson, Dontae | 2 | 21/3 | 21/3 | | Shayne Skov | FA |
| Lynch, Aaron | 2 | 21/7 | 21/7 | | Blaine Gabbert | TR |
| Martin, Marcus | 2 | 13/13 | 13/13 | | Andrew Tiller | FA |
| McCray, L.J. | 2 | 19/0 | 19/0 | 2015 | Torrey Smith | FA |
| Purcell, Mike | 2 | 2/0 | 2/0 | | Arik Armstead | <u>D1</u> |
| Ward, Jimmie | 2 | 13/3 | 13/3 | | Jaquiski Tartt | <u>D2</u> |
| Devey, Jordan | 2 | 12/9 | 5/5 | | Eli Harold | <u>D3</u> |
| Reaser, Keith | 1 | 5/0 | 5/0 | | Blake Bell | <u>D4a</u> |
| Skov, Shayne | 1 | 5/0 | 5/0 | | Mike Davis | <u>D4b</u> |
| Thomas, Brandon | 1 | 0/0 | 0/0 | | DeAndre Smelter& | D4c |
| Anderson, Busta* | <u> </u> | 0/0 | 0/0 | | Bradley Pinion | <u>D5</u> |
| Anderson, Dres* | R | 0/0 | 0/0 | _ | lan Silberman | <u>D6</u> |
| Armstead, Arik | <u> </u> | 5/0 | 5/0 | | Trent Brown | <u>D7a</u> |
| Bell, Blake | R | 5/1 | 5/1 | _ | Busta Anderson* | D7b |
| Brown, Trent | R | 2/0 | 2/0 | | Reggie Bush | FA |
| Davis, Mike | R | 2/0 | 2/0 | | Nick Bellore | FA |
| Harold, Eli | R | 5/0 | 5/0 | + | Jerome Simpson' | FA |
| Hayne, Jarryd | R | 5/0 | 5/0 | | Jarryd Hayne | FA |
| Pinion, Bradley | R | 5/0 | 5/0 | + | Erik Pears | FA |
| Silberman, lan | R | 1/0 | 1/0 | | Dres Anderson* | FA |
| Smelter, DeAndre& | R | 0/0 | 0/0 | | DeAndrew White | FA |
| <u>Tartt, Jaquiski</u> | R | 5/0 | 5/0 | + | Jordan Devey | TR TR |
| White, DeAndrew | R | 2/0 | 2/0 | | Gerald Hodges | TR |

*Injured Reserve List

&Reserve/Non-Football Injury List

2015 SAN FRANCISCO 49ERS PARTICIPATION CHART

| PLAYER | MIN 9–14 | | at ARZ 9–27 | GB 10–4 | at NYG BAL 10–11 10–18 | SEA | at STL | ATL 11–8 | at SEA | | | at CLE | CIN 12–20 | at DET 12–27 | | CP | gs dn | |
|--------------------------------------|-------------|-----------|----------------|------------|---------------------------|-------|--------|-------------|--------|-------|------|--------|--------------|-----------------|-----|----------------|------------|-----|
| Acker, Kenneth | RCB | RCB | RCB | RCB | RCB | 10-22 | 11-1 | 11-0 | 11-22 | 11-29 | 12-0 | 12-13 | 12-20 | 12-21 | 1-3 | <u>ur</u> 5 | <u>5</u> 0 | |
| Anderson, Busta* | IR | IR | IR | IR | IR | | | | | | | | | | | 0 | 0 0 | |
| Anderson, Dres* | IR | IR | IR | IR | IR | | | | | | | | | | | Ō | 0 0 | 0 |
| Armstead, Arik | Р | Р | Р | Р | Р | | | | | | | | | | | 5 | 0 0 | |
| Bell, Blake | Р | Р | Р | Р | TE | | | | | | | | | | | 5 | 1 0 | |
| Bellore, Nick | P | P SS | P SS | P | P SS | | | | | | | | | | | 5 | 0 0 | |
| Bethea, Antoine Boldin, Anquan | SS WR | SS WR | SS WR | SS WR | SS WR | | | | | | | | | | | 5 5 | 5 0 5 0 | |
| Boone, Alex | LG | LG | LG | LG | LG | | | | | | | | | | | 5 | 5 0 | |
| Bowman, NaVorro | ILB | ILB | ILB | ILB | ILB | | | | | | | | | | | 5 | 5 0 | |
| Brock, Tramaine | LCB | LCB | LCB | LCB | LCB | | | | | | | | | | | 5 | 5 0 | |
| Brooks, Ahmad | OLB | OLB | OLB | OLB | IA | | | | | | | | | | | 4 | 4 0 | |
| Brown, Trent Bush, Reggie | Р Р | dnp Ia | P IA | DNP P | DNP P | | | | | | | | | | | 2 3 | 0 3 | |
| Campbell, DiAndre | PS | PS | PS | PS | PS | | | | | | | | | | | 0 | 0 0 | |
| Carradine, Tank | P | P | P | P | P | | | | | | | | | | | 5 | 0 0 | |
| Celek, Garrett | TE | TE | Р | TE | TE | | | | | | | | | | | 5 | 4 0 | 0 (|
| Cromartie, Marcus | PS | PS | PS | PS | PS | | | | | | | | | | | 0 | 0 0 | |
| Davis, Mike | IA TE | P TE | P TE | IA | IA | | | | | | | | | | | 2 | 0 0 | |
| Davis, Vernon Dawson, Phil | пс Р | ie P | P | IA P | IA P | | | | | | | | | | | 3 5 | 3 0 0 0 | |
| Devey, Jordan | RG | RG | RG | RG | RG | | | | | | | | | | | 5 | 5 0 | - |
| Dial, Quinton | RDT | RDT | RDT | RDT | RDT | | | | | | | | | | | 5 | 5 0 | |
| Dorsey, Glenn | LDT | LDT | LDT | Р | LDT | | | | | | | | | | | 5 | 4 0 | |
| Easton, Nick | IA | IA | DNP | DNP | NR | | | | | | | | | | | 0 | 0 2 | |
| Ellington, Bruce Gabbert, Blaine | P DNP | ia DNP | ia Dnp | P DNP | P DNP | | | | | | | | | | | 3 0 | 0 0 5 | |
| Gaskins, Kendall | PS | PS | PS | PS | PS | | | | | | | | | | | 0 | 0 0 | |
| Harold, Eli | P | P | P | P | P | | | | | | | | | | | 5 | 0 0 | |
| Hawkinson, Tanner | PS | PS | PS | PS | PS | | | | | | | | | | | 0 | 0 0 | |
| Hayne, Jarryd | Р | Р | Р | Р | Р | | | | | | | | | | | 5 | 0 0 | |
| Hodges, Gerald Hunter, Kendall | NR IR | NR NR | NR NR | NR NR | ia Nr | | | | | | | | | | | 0 0 | 0 0 0 | |
| Hyde, Carlos | RB | RB | RB | RB | RB | | | | | | | | | | | 5 | 5 0 | |
| Jerod–Eddie, Tony | P | P | P | P | P | | | | | | | | | | | 5 | 0 0 | |
| Johnson, Dontae | Р | Р | Р | Р | Р | | | | | | | | | | | 5 | 0 0 | 0 (|
| Kaepernick, Colin | QB | QB | QB | QB | QB | | | | | | | | | | | 5 | 5 0 | |
| Kilgore, Daniel# | PUP | PUP | PUP P | PUP P | PUP OLB | | | | | | | | | | | 0 | 0 0 | |
| Lemonier, Corey Lynch, Aaron | IA P | ia Olb | P OLB | P OLB | OLB | | | | | | | | | | | 3 5 | 1 0 4 0 | |
| Martin, Marcus | Ċ | C | C | C | C | | | | | | | | | | | 5 | 5 0 | - |
| McCray, L.J. | Р | Р | Р | Р | Р | | | | | | | | | | | 5 | 0 0 | 0 (|
| McDonald, Vance | TE | TE | IA | Р | TE | | | | | | | | | | | 4 | 3 0 | |
| Miller, Bruce | Р Р | Р Р | FB P | FB P | Р Р | | | | | | | | | | | 5 5 | 2 0 0 0 | |
| Nelson, Kyle Patton, Quinton | Р Р | Р Р | P | Р Р | P | | | | | | | | | | | 5 5 | 0 0 | - |
| Pears, Erik | RT | RT | RT | RT | RT | | | | | | | | | | | 5 | 5 0 | |
| Pinion, Bradley | Р | Р | Р | Р | Р | | | | | | | | | | | 5 | 0 0 | 0 (|
| Purcell, Mike | IA | IA | IA | IA | IA | | | | | | | | | | | 0 | 0 0 | |
| Ramsey, Kaleb | PS P | PS P | PS P | PS P | PS P | | | | | | | | | | | 0 | 0 0 | |
| Reaser, Keith Reid, Eric | FS | FS | FS | FS | FS | | | | | | | | | | | 5 5 | 0 0 5 0 | |
| Rush, Marcus | PS | PS | PS | PS | PS | | | | | | | | | | | 0 | 0 0 | |
| Silberman, lan | Р | DNP | IA | IA | IA | | | | | | | | | | | 1 | 0 1 | |
| Simpson, Jerome' | SUS | SUS | SUS | SUS | SUS | | | | | | | | | | | 0 | 0 0 | |
| Skov, Shayne | Р | Р | Р | Р | Р | | | | | | | | | | | 5 | 0 0 | |
| Smelter, DeAndre& Smith, Garrison | NFI PS | NFI PS | NFI PS | NFI PS | NFI PS | | | | | | | | | | | 0 0 | 0 0 0 | |
| Smith, Torrey | P | P | WR | WR | P | | | | | | | | | | | 5 | 2 0 | |
| Staley, Joe | LT | LT | LT | LT | LT | | | | | | | | | | | 5 | 5 0 | |
| Tartt, Jaquiski | Р | Р | Р | Р | Р | | | | | | | | | | | 5 | 0 0 | |
| Thomas, Brandon | IA DC | IA DC | IA DC | IA DC | DNP | | | | | | | | | | | 0 | 0 1 | |
| Thompson, Dylan Tiller, Andrew | PS PS | PS PS | PS PS | PS PS | PS P | | | | | | | | | | | 0 1 | 0 0 0 | |
| Ward, Jimmie | NB | P | P | NB | Р | | | | | | | | | | | 5 | 2 0 | |
| White, DeAndrew | IA | Р | Р | IA | IA | | | | | | | | | | | 2 | 0 0 | |
| Whitehead, Jermaine | | PS | PS | PS | PS | | | | | | | | | | | 0 | 0 0 | |
| Wilhoite, Michael | ILB | ILB | ILB | ILB NT | ILB | | | | | | | | | | | 5 | 5 0 | |
| Williams, lan Wright, Shareece | NT IA | nt Ia | NT IA | NT IA | NT NR | | | | | | | | | | | 5 0 | 5 0 0 0 | |
| might, onaroooo | | | | | | | | | | | | | | | | 0 | - 0 | |

Position = Starter, P = Played, DNP = Did Not Play, IA = Inactive, IR = Injured Reserve, IR/DFR = Injured Reserve/Designated For Return, PUP = Physically Unable to Perform, NR = Not on Roster, PS = Practice Squad, NFI = Non-Football Injury, SUS = Suspended, EXP = Roster Exemption, BYE - Week 10

2015 SAN FRANCISCO 49ERS GAME-BY-GAME STARTERS

| | | | | | OF | FENSE | | | | | |
|---------|--|--|--|--|--|---|--|--|---|--|---|
| WR | LT | LG | C | RG | RT | TE | WR | FB | RB | QB | Other |
| | | | | | | | | | | | Celek, McDonald (TE) |
| | | | | | | | T Cmith | Millor | | | Celek, McDonald (TE) |
| | | | | | | | | | | | |
| | , | | | | | | | willer | | | |
| Dolulli | Statey | Doone | | Devey | i cais | WEDDIIalu | | | Tiyue | Касреннск | |
| | | | | | | | | | | | |
| | | | | | | | | | | | |
| | | | | | | | | | | | |
| | | | | | | | | | | | |
| | | | | | | | | | | | |
| | | | | | | | | | | | |
| | | | | | | | | | | | |
| | | | | | | | | | | | |
| | WR Boldin Boldin Boldin Boldin | BoldinStaleyBoldinStaleyBoldinStaleyBoldinStaley | BoldinStaleyBooneBoldinStaleyBooneBoldinStaleyBooneBoldinStaleyBoone | BoldinStaleyBooneMartinBoldinStaleyBooneMartinBoldinStaleyBooneMartinBoldinStaleyBooneMartin | BoldinStaleyBooneMartinDeveyBoldinStaleyBooneMartinDeveyBoldinStaleyBooneMartinDeveyBoldinStaleyBooneMartinDevey | WRLTLGCRGRTBoldinStaleyBooneMartinDeveyPearsBoldinStaleyBooneMartinDeveyPearsBoldinStaleyBooneMartinDeveyPearsBoldinStaleyBooneMartinDeveyPearsBoldinStaleyBooneMartinDeveyPearsBoldinStaleyBooneMartinDeveyPears | BoldinStaleyBooneMartinDeveyPearsV. DavisBoldinStaleyBooneMartinDeveyPearsV. DavisBoldinStaleyBooneMartinDeveyPearsV. DavisBoldinStaleyBooneMartinDeveyPearsV. DavisBoldinStaleyBooneMartinDeveyPearsCelek | WR BoldinLT StaleyLG BooneC MartinRG DeveyRT PearsTE V. DavisWRBoldinStaleyBoone BooneMartin MartinDevey DeveyPears PearsV. DavisV.BoldinStaleyBoone BooneMartin | WR BoldinLT StaleyLG BooneC MartinRG DeveyRT PearsTE V. DavisWR FBBoldinStaleyBoone BooneMartin MartinDevey DeveyPears PearsV. Davis V. DavisFBBoldinStaleyBoone BooneMartin MartinDevey DeveyPears PearsV. Davis V. DavisT. Smith MillerBoldinStaleyBoone BooneMartin MartinDevey DeveyPears PearsCelekT. Smith Miller | WR BoldinLT StaleyLG BooneC MartinRG DeveyRT PearsTE V. DavisWR V. DavisFB HydeBoldinStaleyBoone BooneMartin MartinDevey DeveyPears PearsV. DavisV. DavisHydeBoldinStaleyBoone BooneMartin MartinDevey DeveyPears PearsV. DavisT. Smith MillerMiller HydeBoldinStaleyBooneMartin MartinDevey DeveyPears PearsCelekT. Smith MillerMiller Hyde | WR BoldinLT StaleyLG BooneC MartinRG DeveyRT PearsTE V. DavisWRFB FBRB HydeQB Kaepernick Kaepernick HydeBoldinStaleyBoone BooneMartin MartinDevey DeveyPears PearsV. Davis V. DavisT. Smith MillerHyde HydeKaepernick Kaepernick Kaepernick Kaepernick Kaepernick KaepernickBoldinStaleyBoone BooneMartin MartinDevey DeveyPears PearsV. Davis CelekT. Smith MillerMiller HydeHyde Kaepernick Kaepernick |

at Det StL

| | DEFENSE | | | | | | | | | | | |
|---|--|---|--|--|--|--|---------------------------------------|--|--|---|---|--|
| Opp Min at Pit at Arz GB | LDT Dorsey Dorsey Dorsey | NT Williams Williams Williams Williams | RDT Dial Dial Dial Dial | OLB Brooks Brooks Brooks Brooks | ILB Bowman Bowman Bowman Bowman | ILB Wilhoite Wilhoite Wilhoite Wilhoite | OLB Lynch Lynch Lynch | LCB Brock Brock Brock Brock | RCB Acker Acker Acker Acker | SS Bethea Bethea Bethea Bethea | FS Reid Reid Reid Reid | Other Ward (NB) Ward (NB) |
| at NYG Bal Sea at StL Atl | Dorsey | Williams | Dial | | Bowman | Wilhoite | Lynch | Brock | Acker | Bethea | Reid | ward (ND) |

at Sea Arz at Chi at Cle

Cin at Det StL

INACTIVES

| Opp Min at Pit at Arz GB at NYG Bal | White/M. Davis/Wright/Thomas/Purcell/Easton/Lemonier Ellington/Bush/Wright/Thomas/Purcell/Easton/Lemonier Ellington/Bush/Wright/Thomas/Silberman/Purcell/V. McDonald White/M. Davis/Wright/Thomas/Silberman/Purcell/V. Davis White/Davis/Hodges/Brooks/Silberman/Purcell/V. Davis |
|--|---|
| Sea | |
| at StL Atl | |
| at Sea | |
| Arz at Chi | |
| at Cle | |
| Cin at Det | |

at StL

2015 SAN FRANCISCO 49ERS TRANSACTIONS

- 12–30 Signed the following to Reserve/Future contracts: RB Kendall Gaskins, TE Xavier Grimble, WR Lance Lewis, T Chris Martin and NT Garrison Smith
- 1–2 Signed DL Lawrence Okoye to a Reserve/Future contract.
- 1–9 Signed LB Shayne Skov to a Reserve/Future contract.
- 1–14 Named Jim Tomsula head coach of the San Francisco 49ers.
- 2–9 Announced coaching staff: Geep Chryst (Offensive Coordinator); Eric Mangini (Defensive Coordinator); Thomas McGaughey Jr. (Special Teams Coordinator); D.J. Boldin (Offensive Assistant); Scott Brown (Defensive Line); Ronald Curry (Wide Receivers); Ejiro Evero (Defensive Assistant); Chris Foerster (Offensive Line); Aubrayo Franklin (Defensive Assistant); Adam Henry (Wide Receivers); Richard Hightower (Assistant Special Teams); Tim Lewis (Secondary); Steve Logan (Quarterbacks); Mick Lombardi (Defensive Assistant); Clancy Pendergast (Secondary); Tom Rathman (Running Backs); Kurt Schmidt (Strength, Conditioning and Nutrition Asst.); Tony Sparano (Tight Ends); Mark Uyeyama (Head Strength and Conditioning); Jason Tarver (Senior Defensive Assistant/Linebackers); Eric Wolford (Assistant Offensive Line).
- 3–3 Signed undrafted free agent RB Jarryd Hayne to a three–year deal.
- 3–5 Signed WR Jerome Simpson to a two–year deal.
- 3–6 Signed DT Darnell Dockett to a two–year contract.
- 3–9 Signed TE Derek Carrier to a two–year contract extension through 2017.
- 3–10 LB Patrick Willis announced his retirement from the National Football League.
 - Signed TE/LS Kyle Nelson to a four-year deal.
- 3–11 Signed WR Torrey Smith to a five-year deal, QB Blaine Gabbert to a two-year deal and TE Garrett Celek to a one-year deal. Released WR Stevie Johnson.
- 3–14 Signed CB Chris Cook and CB Shareece Wright to a one–year deal.
- 3–16 LB Chris Borland announced his retirement from the National Football League.
- 3–17 Signed G/T Erik Pears to a two-year deal.
- 3–18 Signed RB Reggie Bush to a one–year deal.
- 3–26 Waived T Jonathan Martin and CB Cameron Fuller.
- 3–31 Signed LB Desmond Bishop to a one–year deal.
- 4–3 Signed LB Nick Bellore to a two–year deal.
- 4–7 Signed DT Tony Jerod–Eddie to a one–year exclusive rights tender.
- 4–30 Signed LB Philip Wheeler to a one-year deal. The team also released WR Trindon Holliday and waived G Fouimalo Fonoti and WR Lance Lewis.

Traded 1st round pick (15) to San Diego for their 1st round pick (17), their 4th round pick (117) and their 5th round pick in 2016.

Selected DL Arik Armstead in the 1st round (17th overall) of the 2015 NFL Draft.

- 5–1 Selected S Jaquiski Tartt in the 2nd round (46th overall) and LB Eli Harold in the 3rd round (79th overall) of the 2015 NFL Draft.
- 5–2 Selected TE Blake Bell (117th overall), RB Mike Davis (126th overall) and WR DeAndre Smelter (132nd overall) in the 4th round of the 2015 NFL Draft.

Selected P Bradley Pinion (165th overall) in the 5th round of the 2015 NFL Draft.

Selected OL Ian Silberman (190th overall) in the 6th round of the 2015 NFL Draft.

Selected OL Trent Brown (244th overall) and TE Busta Anderson (254th overall) in the 7th round of the 2015 NFL Draft.

- 5–4 Waived/Injured LB Chase Thomas.
- 5–5 Signed the following Undrafted Free Agents: WR Dres Anderson, WR Issac Blakeney, WR DiAndre Campbell, WR Darius Davis, OL Patrick Miller, DL Marcus Rush, QB Dylan Thompson, S Jermaine Whitehead and WR DeAndrew White.
- 5–11 The 49ers signed nine of their 10 draft picks, each to four-year deals: S Jaquiski Tartt, LB Eli Harold, TE Blake Bell, RB Mike Davis, WR De-Andre Smelter, P Bradley Pinion, OL Ian Silberman, OL Trent Brown and TE Busta Anderson.

- 5–15 Signed DL Arik Armstead to a four-year deal. With the signing of Armstead, the 49ers now have all 10 of their 2015 draft picks under contract.
- 5–18 DT Justin Smith, a two–time All–Pro and five–time Pro Bowler, retired from the National Football League.

Signed CB Mylan Hicks to a three-year deal and OL Justin Renfrow to a two-year deal.

- 6–5 T Anthony Davis announced his retirement from the National Football League.
- 6–6 Traded P Andy Lee to the Cleveland Browns for an undisclosed 2017 draft pick.
- 6-12 Claimed T Sean Hooey off waivers from the New York Jets.
- 6–15 Signed OL Ben Gottschalk to a two-year deal and K Corey Acosta and WR Mario Hull to three-year deals. The team also waived WR Darius Davis and T Chris Martin.
- 7–28 OL Trent Brown, RB Carlos Hyde, LB Aaron Lynch and WR DeAndre Smelter were placed on the Active/Non–Football Injury List and G/C Daniel Kilgore was placed on the Active/Physically Unable to Perform List.
- 7–29 The 49ers have removed RB Carlos Hyde from the Active/Non–Football Injury List and placed him on the active roster.
- 7–31 LB Aaron Lynch and T Trent Brown were removed from the Active/Non– Football Injury List and placed on the active roster.
- 7-31 Placed LB Michael Wilhoite on the Active/Non–Football Injury List.
- 8–1 Placed LB Nick Bellore on the Active/Illness List.
- 8–5 Released CB Chris Cook and signed WR Nigel King to a two-year deal.
- 8–6 The 49ers waived/injured OL Ben Gottschalk.
- 8–7 Released LB Aldon Smith. Also signed LB Steve Beauharnais to a oneyear deal.
- 8–8 Signed LB Shawn Lemon to a two–year deal.
- 8–18 Traded TE Asante Cleveland to the New England Patriots for OL Jordan Devey.
- 8–19 LB Nick Bellore was removed from the Active/Illness List and placed on the active roster.
- 8–21 Traded TE Derek Carrier to the Washington Redskins for an undisclosed draft pick.
- 8–25 LB Michael Wilhoite has been removed from the Active/Non–Football Injury List and placed on the active roster.
- 8–31 Waived the following players: K Corey Acosta, LB Steve Beauharnais, CB Mylan Hicks, T Sean Hooey, WR Mario Hull, WR Chuck Jacobs, WR Nigel King, LB Shawn Lemon, FB Trey Millard and DL Lawrence Okoye. Placed G/C Daniel Kilgore on the Reserve/Physically Unable to Perform List and WR DeAndre Smelter on the Reserve/Non–Football Injury List. The team also placed WR Dres Anderson and LB Desmond Bishop on the Injured Reserve List.

9–4 Released the following six players: WR Issac Blakeney, S Craig Dahl, DT Darnell Dockett, G Joe Looney, OL Patrick Miller and LB Philip Wheeler.

9–5 Released the following 14 players: WR DiAndre Campbell, CB Marcus Cromartie, G/C Dillon Farrell, RB Kendall Gaskins, TE Xavier Grimble, CB Leon McFadden, LB Nick Moody, DT Kaleb Ramsey, OL Justin Renfrow, LB Marcus Rush, NT Garrison Smith, QB Dylan Thompson, G Andrew Tiller and S Jermaine Whitehead.

The team also placed TE Busta Anderson and RB Kendall Hunter on the Injured Reserve List. WR Jerome Simpson was also placed on the Reserve/Suspended List.

- 9–6 Signed nine players to the team's practice squad: WR DiAndre Campbell, CB Marcus Cromartie, RB Kendall Gaskins, DT Kaleb Ramsey, LB Marcus Rush, NT Garrison Smith, QB Dylan Thompson, G Andrew Tiller and S Jermaine Whitehead.
- 9–7 Signed T Tanner Hawkinson to the team's practice squad.
- 9–17 Reached an injury settlement agreement with RB Kendall Hunter.
- 10–6 Executed a trade with the Minnesota Vikings, acquiring LB Gerald Hodges in exchange for C Nick Easton and an undisclosed draft choice.
- 10–10 Promoted G Andrew Tiller from the team's practice squad and relased CB Shareece Wright.

| 20 | 15 9 | 5AN | FR | ANC | ISC | 04 | 9 | ERS REC | GULA | R | SE/A | 50N | STA | TI | 5TI | CS |
|----------------------|--------------------------------|----------------|-----------------|---------------------------|-----------------|----------------|-----------------------|--------------------------------------|----------------|----------|-----------------|---------------------------|------------|----------------|------------|---------------|
| Date | W/L | Score | | pponent | | Attend | | Rushing | No | | Yds | Avg 4.5 | | Long | | TD |
| 9/14 9/20 | WL | 20-3 18-43 | | linnesota t Pittsburgh | | 70 | 0,799 6,472 | C. Hyde C. Kaepernick | 83 36 | | 375 218 | 4.5 6.1 | | 22 15 | | 3 1 |
| 9/27 | Ĺ | 7–47 | | t Arizona | | 63 | 3,663 | J. Hayne | 8 | | 25 | 3.1 | | 9 | | 0 |
| 10/4 | L | 3-17 | | reen Bay | lianta | | 0,799 | M. Davis | 14 | | 20 | 1.4 | | 5 | | 0 |
| 10/11 10/18 | L | 27–30 | | t New York altimore | alants | 10 | 8,515 | <u>R. Bush</u> 49ers | 4 145 | | 7 645 | <u>1.8</u> 4.4 | | 8 22 | | <u>0</u> 4 |
| 10/22 | | | S | eattle | | | | Opponents | 133 | | 540 | 4.4 | | 30 | | 6 |
| 11/1 11/8 | | | | t St. Louis tlanta | | | | Receiving | No | | Yds | Avg | | Long | | TD |
| 11/22 | | | a | t Seattle | | | | A. Boldin | 23 | | 231 | 10.0 | | 37 | | 2 |
| 11/29 | | | | rizona | | | | G. Celek T. Smith | 14 11 | | 131 227 | 9.4 20.6 | | 20 75t | | 1 |
| 12/6 12/13 | | | | t Chicago t Cleveland | | | | Q. Patton | 9 | | 91 | 10.1 | | 40 | | Ó |
| 12/20 | | | С | incinnati | | | | C. Hyde | 9 | | 48 | 5.3 | | 11 | | 0 |
| 12/27 1/3 | | | | t Detroit t. Louis | | | | V. Davis B. Ellington | 8 4 | | 109 44 | 13.6 11.0 | | 43 30 | | 0 0 |
| Team Sta | atistics | | 0 | 49ers | | Oppor | nente | V. McDonald | 4 | | 21 | 5.3 | | 7 | | 0 |
| | st Downs | | | 92 | | ophoi | 114 | B. Miller | 3 | | 30 | 10.0 | | 19 | | 0 |
| Rus | | | | 37 | | | 35 | B. Bell M. Davis | 3 | | 17 9 | 5.7 3.0 | | 11 5 | | 0 0 |
| Pass Pena | | | | 47 8 | | | 71 8 | D. White | 2 | | 18 | 9.0 | | 10 | | Ō |
| 3rd | Down: Mac | le/Att | | 28/68 | | | 27/61 | J. Hayne | 1 | | 7 | 7.0 | | 7 | | 0 |
| 3rd | Down Pct. Down: Mad | lo/Att | | 41.2% 3/6 | | 4 | 4.3% 3/5 | R. Bush 49ers | <u>1</u> 95 | | <u>6</u> 989 | <u>6.0</u> 10.4 | | 6 75t | | <u>0</u> 4 |
| 4th | Down Pct. | IC/All | | 50.0% | | 6 | 0.0% | Opponents | 127 | | 1,576 | 12.4 | | 59 | | 9 |
| Possess | | | | 28:59 | | | 31:01 | Interceptions | No | | Yds | Ava | | Lona | | TD |
| Total Net | Per Game | | | 1,536 307.2 | | | 2,034 406.8 | T. Brock | 2 | | 26 | 13.0 | | 26 | | 0 |
| Tota | l Plays | | | 312 | | | 319 | K. Acker 49ers | <u>1</u> 3 | | 0 26 | 0.0 8.7 | | <u>0</u> 26 | | <u> </u> |
| | . Per Play s Rushing | | | 4.9 645 | | | 6.4 540 | Opponents | 3 5 | | 20 71 | 0.7 14.2 | | 20 33t | | 2 |
| | Per Game | | | 129.0 | | | 108.0 | Puntina | No | Yds | Avg | Net | ТВ | In | Lg | В |
| Tota | l Rushes | | | 145 | | | 133 | B. Pinion | 22 | 979 | 44.5 | 40.7 | 0 | 8 | 5 9 | 0 |
| | s Passing Per Game | | | 891 178.2 | | | 1,494 298.8 | 49ers | 22 | 979 | 44.5 | 40.7 | 0 | 8 | 59 | 0 |
| Sačl | ked/Yards L | ost | | 16/98 | | 4 | 9/82 | Opponents | 19 | 761 | 40.1 | 35.0 | 1 | 8 | 62 | 0 |
| | s Yards | lationa | | 989 | | | 1,576 | Punt Returns | R | et | FC | Yds | Avg | L | ong | TD |
| | mpts/Comp pletion Pct | | | 151/95 62.9% | | | 7/127 '1.8% | J. Hayne | | 7 | 4 | 72 | 10.3 | | 37 | 0 |
| Had | Intercepte | | | 5 | | | 3 | D. White B. Ellington | | 1 | 0 1 | 4 0 | 4.0 0.0 | | 4 0 | 0 0 |
| Punts/Av Net Punt | verage | | | 22/44.5 40.7 | | 19 | /40.1 35.0 | 49ers | | 9 | 5 | 76 | 8.4 | | 37 | 0 |
| Penalties | s/Yards | | | 29/206 | | 30 |)/237 | Opponents | 1 | 12 | 3 | 84 | 7.0 | | 16 | 0 |
| Fumbles Touchdo | Ball Lost | | | 9/2 8 | | | 2/0 17 | Kickoff Returns | No | | Yds | Avg | | Long | | TD |
| Rusi | | | | 4 | | | 6 | D. White | 6 | | 142 | 23.7 | | 30 | | 0 |
| Pass | sing | | | 4 | | | 9 2 | B. Ellington T. Jerod–Eddie | 2 1 | | 42 11 | 21.0 11.0 | | 22 11 | | 0 0 |
| Retu | | | | 0 | | | | B. Miller | i | | 3 | 3.0 | | 3 | | 0 |
| | / Periods | Q1 3 | Q2 23 | Q3 10 | Q4 39 | 0T 0 | Pts | 49ers | 10 | | 198 | 19.8 | | 30 | | 0 |
| 49ers Opponen | ts | 32 | | 26 | 39 34 | 0 | 75 140 | Opponents | 4 | | 89 | 22.3 | | 24 | | 0 |
| | | | | 20 | | | | Field Goals | 1–19 | | 20–29 | 30-39 | 4 | 0-49 | | 50+ |
| Scoring | | D Ru | Pa R | | FG | 2Pt | Pts | P. Dawson | 0/0 | | 2/3 | 2/2 | | 2/2 | | 0/0 |
| P. Dawso C. Hyde | n | 0 0 3 3 | | D 7/7 D 0/0 | 6/7 0/0 | 0 0 | 25 18 | 49ers Opponents | 0/ 0 0/ 0 | | 2/ 3 3/ 3 | 2/2 2/2 | | 2/2 1/3 | | 0/ 0 0/ 0 |
| A. Boldin | | 2 0 | | D 0/0 | 0/0 | 0 | 12 | •• | | | | <i>L</i> <i>L</i> | | 1/ 3 | | 0/ 0 |
| T. Smith | | 1 0 | 1 (| 0/0 | 0/0 | 1 | 8 | Dawson: (28B, 30 Opponents: (44N, | | | | 16 246) | | | | |
| G. Celek C. Kaepe | rnick | 1 0 1 1 | | 0/0 0 0/0 | 0/0 0/0 | 0 0 | 6 6 | opponents: (44N, | 570) (220) | (4411, 3 | 10) (220, 4 | 10, 240) | | | | |
| <u>49ers</u> | IIIGK | 8 4 | 4 (| 0 7/7 | 6/7 | 1 | 75 | | | | | | | | | |
| Opponer | nts 1 | 76 | | 2 14/15 | 6/8 | 2 | 140 | | | | | | | | | |
| | | | | | | | | | | | | | | | | |

Opponents

Sacks: 49ers: A. Lynch 3.0, A. Armstead 1.0, A. Bethea 1.0, N. Bowman 1.0, A. Brooks 1.0, T. Carradine 1.0, J. Tartt 1.0 Total: 9.0, Opponents: 16.0

2-Pt. Converstions: 49ers 1/1, Opponents 2/2

Fumbles Lost: J. Hayne 1, C. Kaepernick 1 Total: 2 Opponent Fumble Recoveries: None Total: 0

| Passing | Att | Cmp | Yds | Cmp% | Yds/Att | TD | TD% | Int | Int% | Long | Sack/Lost | Rating |
|---------------|-----|------------|------------|-------|---------|-----------|------------|-----|------|------|-----------|--------|
| C. Kaepernick | 151 | 95 | 989 | 62.9% | 6.5 | 4 | 2.6% | 5 | 3.3% | 75t | 16/98 | 76.8 |
| 49ers | 151 | 95 | 989 | 62.9% | 6.5 | 4 | 2.6% | 5 | 3.3% | 75t | 16/98 | 76.8 |
| Opponents | 177 | 127 | 1,576 | 71.8% | 8.9 | 9 | 5.1% | 3 | 1.7% | 59 | 9/82 | 108.9 |

2015 DEFENSIVE & SPECIAL TEAMS STATISTICS

DEFENSIVE STATISTICS

| | | TACKLES | ; | For | Quarterback | | | | |
|----------------|-------|---------|-----|------|-------------|-----|----|----|----|
| PLAYER | Total | Solo | Ast | Loss | Sacks | INT | PD | FF | FR |
| N. Bowman | 46 | 37 | 9 | 1 | 1.0 | 0 | 0 | 0 | 0 |
| A. Bethea | 44 | 35 | 9 | 2 | 1.0 | 0 | 2 | 0 | 0 |
| M. Wilhoite | 36 | 30 | 6 | 0 | 0.0 | 0 | 0 | 0 | 0 |
| K. Acker | 28 | 24 | 4 | 1 | 0.0 | 1 | 2 | 0 | 0 |
| T. Brock | 28 | 21 | 7 | 1 | 0.0 | 2 | 3 | 0 | 0 |
| G. Dorsey | 22 | 12 | 10 | 0 | 0.0 | 0 | 0 | 0 | 0 |
| E. Reid | 20 | 13 | 7 | 0 | 0.0 | 0 | 1 | 0 | 0 |
| Q. Dial | 19 | 12 | 7 | 0 | 0.0 | 0 | 0 | 0 | 0 |
| A. Lynch | 18 | 15 | 3 | 8 | 3.0 | 0 | 1 | 0 | 0 |
| I. Williams | 17 | 14 | 3 | 0 | 0.0 | 0 | 0 | 0 | 0 |
| J. Ward | 16 | 12 | 4 | 0 | 0.0 | 0 | 1 | 0 | 0 |
| A. Brooks | 15 | 10 | 5 | 1 | 1.0 | 0 | 0 | 0 | 0 |
| T. Carradine | 11 | 6 | 5 | 1 | 1.0 | 0 | 0 | 1 | 0 |
| T. Jerod–Eddie | 9 | 2 | 7 | 0 | 0.0 | 0 | 0 | 0 | 0 |
| C. Lemonier | 8 | 4 | 4 | 0 | 0.0 | 0 | 0 | 0 | 0 |
| J. Tartt | 8 | 8 | 0 | 2 | 1.0 | 0 | 0 | 0 | 0 |
| D. Johnson | 7 | 5 | 2 | 0 | 0.0 | 0 | 2 | 0 | 0 |
| A. Armstead | 5 | 4 | 1 | 1 | 1.0 | 0 | 0 | 0 | 0 |
| K. Reaser | 2 | 2 | 0 | 0 | 0.0 | 0 | 0 | 0 | 0 |
| TOTALS | 359 | 266 | 93 | 18 | 9.0 | 3 | 12 | 1 | 0 |

SPECIAL TEAMS

| PLAYER | Tot | Solo | Ast | FF | FR |
|-------------|-----|------|-----|----|----|
| N. Bellore | 5 | 3 | 2 | 0 | 1 |
| L. McCray | 4 | 3 | 1 | 0 | 0 |
| B. Miller | 3 | 3 | 0 | 0 | 0 |
| V. McDonald | 2 | 2 | 0 | 0 | 0 |
| J. Ward | 1 | 1 | 0 | 0 | 0 |
| J. Hayne | 1 | 1 | 0 | 0 | 0 |
| E. Reid | 1 | 1 | 0 | 0 | 0 |
| K. Nelson | 1 | 0 | 1 | 0 | 0 |
| D. Johnson | 1 | 1 | 0 | 0 | 1 |
| S. Skov | 1 | 1 | 0 | 0 | 0 |
| TOTALS | 20 | 16 | 4 | 0 | 2 |

SACKS (9.0)

A. Lynch (3.0) – 1.0 vs. Min., 2.0 vs. GB **A. Armstead (1.0)** – 1.0 at Arz. **A. Bethea (1.0)** – 1.0 vs. Min. **N. Bowman (1.0)** – 1.0 vs. Min. **A. Brooks (1.0)** – 1.0 vs. GB **T. Carradine (1.0)** – 1.0 vs. Min.

J. Tartt (1.0) – 1.0 vs. Min.

INTERCEPTIONS (3)

T. Brock (2) - 1-26 vs. Min., 1-0 at NYG

K. Acker (1) - 1-0 at Arz.

SINGLE-GAME BESTS

Tackles: 15 by NaVorro Bowman & Michael Wilhoite at NYG Tackles For Loss: 4 by Aaron Lynch vs. GB Sacks: 2.0 by Aaron Lynch vs. GB Passes Defensed: 2, two times, last by Dontae Johnson at Arz. Forced Fumbles: 1 by Tank Carradine at Arz. Interceptions: 1, three times, last by Tramaine Brock at NYG Special Teams Tackles: 2 by Nick Bellore at NYG

2015 49ERS OFFENSIVE GAME-BY-GAME TEAM STATISTICS

| | Min | @Pit | @Arz | GB | @NYG | Bal | Sea | @StL | Atl | @Sea | Arz | @Chi | @Cle | Cin | @Det | StL | Totals |
|-------------------------|-----------------|-----------------|----------------|-----------------|-----------------|-----|-----|------|-----|------|-----|------|------|------|------|-----|------------------|
| First Downs | | Writ | WAIZ | GD | entu | Dai | Jea | WOIL | Au | WJCd | AIZ | wom | WUIC | UIII | WDCI | SIL | IUIdis |
| Total | 25 | 27 | 10 | 8 | 22 | | | | | | | | | | | | <u>92</u> |
| Rushing | 14 | 7 | 7 | 1 | 8 | | | | | | | | | | | | 37 |
| Passing | 8 | 18 | 3 | 7 | 11 | | | | | | | | | | | | 47 |
| Penalty | 3 | 2 | 0 | 0 | 3 | | | | | | | | | | | | 8 |
| Third Down | | | | | | | | | | | | | | | | | |
| Conversions | 5 | 7 | 4 | 4 | 8 | | | | | | | | | | | | 28 |
| Attempts | 12 | 17 | 12 | 13 | 14 | | | | | | | | | | | | 68 |
| Percentage | 41.7 | 41.2 | 33.3 | 30.8 | 57.1 | | | | | | | | | | | | 41.2 |
| 4th Down | | | | | | | | | | | | | | | | | |
| Conversions | 0 | 3 | 0 | 0 | 0 | | | | | | | | | | | | 3 |
| Attempts | 0 | 5 | 0 | 1 | 0 | | | | | | | | | | | | 6 |
| Time of Possess | len | | | | | | | | | | | | | | | | |
| 49ers | 33:02 | 26.50 | 00.00 | 00.00 | 20.02 | | | | | | | | | | | | 28:59 |
| 49015 | 33:02 | 30:59 | 23:28 | 23:26 | 28:02 | | | | | | | | | | | | 28:39 |
| Total Net Yards | | | | | | | | | | | | | | | | | |
| Plays | 66 | 82 | 50 | 50 | 64 | | | | | | | | | | | | 312 |
| Yards | 395 | 409 | 156 | 196 | 380 | | | | | | | | | | | | 1,536 |
| Average | 6.0 | 5.0 | 3.1 | 3.9 | 5.9 | | | | | | | | | | | | 4.9 |
| | | | | | | | | | | | | | | | | | |
| Rushing | | | | | | | | | | | | | | | | | |
| Attempts | 39 | 31 | 29 | 19 | 27 | | | | | | | | | | | | 145 |
| Yards | 230 | 111 | 103 | 77 | 124 | | | | | | | | | | | | 645 |
| Average | 5.9 | 3.6 | 3.6 | 4.1 | 4.6 | | | | | | | | | | | | 4.4 |
| _ | | | | | | | | | | | | | | | | | |
| Passing | 105 | 000 | 50 | 110 | 050 | | | | | | | | | | | | 001 |
| <u>Net</u> | <u>165</u> 1 | 298 | <u>53</u> 2 | 119 | 256 | | | | | | | | | | | | <u>891</u> |
| Sacks | 0 | <u>5</u> 37 | <u> </u> | <u>6</u> 41 | 2 | | | | | | | | | | | | <u>16</u> |
| Yards | | | 67 | | 6 | | | | | | | | | | | | 98 |
| Gross | 165 | 335 | | 160 | 262 | | | | | | | | | | | | 989 |
| Attempts Completions | <u>26</u> 17 | <u>46</u> 33 | <u>19</u> 9 | <u>25</u> 13 | <u>35</u> 23 | | | | | | | | | | | | <u>151</u> 95 |
| <u>Percentage</u> | 65.4 | 71.7 | 47.4 | 52.0 | 65.7 | | | | | | | | | | | | |
| Interceptions | 05.4 | 0 | 47.4 | <u> </u> | 05.7 | | | | | | | | | | | | <u>62.9</u> 5 |
| | 0 | 0 | 4 | 1 | 0 | | | | | | | | | | | | j |
| Punting | | | | | | | | | | | | | | | | | |
| Number | 3 | 4 | 6 | 6 | 3 | | | | | | | | | | | | 22 |
| Average | 46.7 | 42.8 | 47.2 | 41.2 | 46.0 | | | | | | | | | | | | 44.5 |
| Net | 43.7 | 38.8 | 44.8 | 38.8 | 35.7 | | | | | | | | | | | | 40.7 |
| | | | | | | | | | | | | | | | | | |
| Penalties | | | | | | | | | | | | | | | | | |
| Number | 8 | 7 | 6 | 4 | 4 | | | | | | | | | | | | 29 |
| Yards | 57 | 46 | 45 | 30 | 28 | | | | | | | | | | | | 206 |
| Fumbles | | | | | | | | | | | | | | | | | |
| Number | 1 | 2 | 1 | 3 | 2 | | | | | | | | | | | | 0 |
| Lost | 1 | 1 | 0 | 0 | 0 | | | | | | | | | | | | <u>9</u> 2 |
| LUSI | I | I | 0 | 0 | 0 | | | | | | | | | | | | <u>∠</u> |
| Red Zone | | | | | | | | | | | | | | | | | |
| Number | 5 | 4 | 1 | 2 | 4 | | | | | | | | | | | | 16 |
| Touchdowns | 2 | 1 | 1 | 0 | 3 | | | | | | | | | | | | 7 |
| Field Goals | 2 | 1 | 0 | 1 | 1 | | | | | | | | | | | | 5 |
| | | | | | | | | | | | | | | | | | |
| Touchdowns | | | | | | | | | | | | | | | | | |
| Rushing | 2 | 0 | 1 | 0 | 1 | | | | | | | | | | | | 4 |
| Passing | 0 | 2 | 0 | 0 | 2 | | | | | | | | | | | | 4 |
| Returns | 0 | 0 | 0 | 0 | 0 | | | | | | | | | | | | 0 |

2015 49ERS DEFENSIVE GAME-BY-GAME TEAM STATISTICS

| | Min | @Pit | @Arz | GB | @NYG | Bal | Sea | @StL | Atl | @Sea | Arz | @Chi | @Cle | Cin | @Det | StL | Totals |
|-------------------------|-------|--------------------|-------|-------|-------|-----|-----|------|-----|------|-----|------|------|------|------|-----|---------------|
| First Downs | | ern | CAIL | ub. | entu | Dai | oca | COL | Au | eoca | | eom | eoic | UIII | eDu | OIL | 101015 |
| Total | 17 | 21 | 28 | 18 | 30 | | | | | | | | | | | | 114 |
| Rushing | 5 | 6 | 9 | 9 | 6 | | | | | | | | | | | | 35 |
| Passing | 11 | 14 | 15 | 8 | 23 | | | | | | | | | | | | 71 |
| Penalty | 1 | 1 | 4 | 1 | 1 | | | | | | | | | | | | 8 |
| Third Down | | | | | | | | | | | | | | | | | |
| Conversions | 1 | 6 | 6 | 5 | 9 | | | | | | | | | | | | 27 |
| Attempts | 9 | 10 | 13 | 15 | 14 | | | | | | | | | | | | 61 |
| Percentage | 11.1 | 60.0 | 46.2 | 33.3 | 64.3 | | | | | | | | | | | | 44.3 |
| Ath Daven | | | | | | | | | | | | | | | | | |
| 4th Down Conversions | 0 | 0 | 1 | 0 | 0 | | | | | | | | | | | | 2 |
| Attempts | 0 | <u> 0 </u> 0 | 1 | 2 | 0 | | | | | | | | | | | | <u>3</u> 5 |
| Milempie | | | | | 0 | | | | | | | | | | | | |
| Time of Posses | | | | | | | | | | | | | | | | | |
| <u>Opponents</u> | 26:58 | 23:01 | 36:32 | 36:34 | 31:58 | | | | | | | | | | | | <u>31:01</u> |
| | | | | | | | | | | | | | | | | | |
| Total Net Yards | 5.4 | 50 | 70 | | 75 | | | | | | | | | | | | |
| Plays | 54 | 52 | 70 | 68 | 75 | | | | | | | | | | | | 319 |
| Yards | 248 | 453 | 446 | 362 | 525 | | | | | | | | | | | | 2,034 |
| Average | 4.6 | 8.7 | 6.4 | 5.3 | 7.0 | | | | | | | | | | | | 6.4 |
| Rushing | | | | | | | | | | | | | | | | | |
| Attempts | 17 | 25 | 37 | 33 | 21 | | | | | | | | | | | | 133 |
| Yards | 71 | 84 | 139 | 162 | 84 | | | | | | | | | | | | 540 |
| Average | 4.2 | 3.4 | 3.8 | 4.9 | 4.0 | | | | | | | | | | | | 4.1 |
| | | | | | | | | | | | | | | | | | |
| Passing | | | | | | | | | | | | | | | | | |
| Net | 177 | 369 | 307 | 200 | 441 | | | | | | | | | | | | 1,494 |
| Sacks | 5 | 0 | 1 | 3 | 0 | | | | | | | | | | | | 9 |
| Yards | 54 | 0 | 4 | 24 | 0 | | | | | | | | | | | | 82 |
| Gross | 231 | 369 | 311 | 224 | 441 | | | | | | | | | | | | 1,576 |
| Attempts | 32 | 27 | 32 | 32 | 54 | | | | | | | | | | | | 177 |
| <u>Completions</u> | 23 | 21 | 20 | 22 | 41 | | | | | | | | | | | | 127 |
| Percentage | 71.9 | 77.8 | 62.5 | 68.8 | 75.9 | | | | | | | | | | | | 71.8 |
| Interceptions | 1 | 0 | 1 | 0 | 1 | | | | | | | | | | | | 3 |
| Punting | | | | | | | | | | | | | | | | | |
| Number | 4 | 3 | 4 | 6 | 2 | | | | | | | | | | | | 19 |
| Average | 37.5 | 47.3 | 36.0 | 39.2 | 45.0 | | | | | | | | | | | | 40.1 |
| Net | 37.5 | 43.7 | 21.8 | 37.2 | 37.0 | | | | | | | | | | | | 35.0 |
| NOL | 07.0 | 40.1 | 21.0 | 01.2 | 07.0 | | | | | | | | | | | | |
| Penalties | | | | | | | | | | | | | | | | | |
| Number | 5 | 7 | 4 | 8 | 6 | | | | | | | | | | | | 30 |
| Yards | 25 | 58 | 24 | 65 | 65 | | | | | | | | | | | | 237 |
| | | | | | | | | | | | | | | | | | |
| Fumbles | - | - | - | | | | | | | | | | | | | | - |
| Number | 0 | 0 | 2 | 0 | 0 | | | | | | | | | | | | 2 |
| Lost | 0 | 0 | 0 | 0 | 0 | | | | | | | | | | | | 0 |
| Red Zone | | | | | | | | | | | | | | | | | |
| Number | 1 | 5 | 5 | 4 | 6 | | | | | | | | | | | | 21 |
| Touchdowns | 0 | 5 | 4 | 2 | 3 | | | | | | | | | | | | 14 |
| Field Goals | 1 | 0 | 1 | 1 | 2 | | | | | | | | | | | | 5 |
| | 1 | 0 | 1 | 1 | ۷. | | | | | | | | | | | | |
| Touchdowns | | | | | | | | | | | | | | | | | |
| Rushing | 0 | 3 | 2 | 1 | 0 | | | | | | | | | | | | 6 |
| Passing | 0 | 3 | 2 | 1 | 3 | | | | | | | | | | | | 9 |
| Returns | 0 | 0 | 2 | 0 | 0 | | | | | | | | | | | | 2 |
| | | | | | | | | | | | | | | | | | |

2015 SAN FRANCISCO 49ERS TEAM HIGHS & LOWS

| | | SAN FR | ANCISCO | 49ERS | | |
|----------------------------|-------------|----------------------|----------|-------------|-----------------------|----------|
| | Bests/Highs | Opponent | Date | Worsts/Lows | Opponent | Date |
| First Downs | 27 | at Pittsburgh | 9/20/15 | 8 | vs. Green Bay | 10/4/15 |
| Third–Down % | 8-14-57% | at New York Giants | 10/11/15 | 4-13-31% | vs. Green Bay | 10/4/15 |
| Total Net Yards | 409 | at Pittsburgh | 9/20/15 | 156 | at Arizona | 9/27/15 |
| Offensive Plays | 82 | at Pittsburgh | 9/20/15 | 50 | 2 times, last vs. GB | 10/4/15 |
| Avg. Per Play | 6.0 | vs. Minnesota | 9/14/15 | 3.1 | at Arizona | 9/27/15 |
| Rushing Yards | 230 | vs. Minnesota | 9/14/15 | 77 | vs. Green Bay | 10/4/15 |
| Rushes | 39 | vs. Minnesota | 9/14/15 | 19 | vs. Green Bay | 10/4/15 |
| Rushing Avg. | 5.9 | vs. Minnesota | 9/14/15 | 3.6 | 2 times, last at Arz. | 9/27/15 |
| Net Passing Yards | 298 | at Pittsburgh | 9/20/15 | 53 | at Arizona | 9/27/15 |
| Completions | 33 | at Pittsburgh | 9/20/15 | 9 | at Arizona | 9/27/15 |
| Attempts | 46 | at Pittsburgh | 9/20/15 | 19 | at Arizona | 9/27/15 |
| Completions % | 71.7 | at Pittsburgh | 9/20/15 | 47.4 | at Arizona | 9/27/15 |
| Avg. Gain Per Passing Play | 6.9 | at New York Giants | 10/11/15 | 2.5 | at Arizona | 9/27/15 |
| Interceptions Thrown | 0 | 3 times, last at NYG | 10/11/15 | 4 | at Arizona | 9/27/15 |
| Fumbles Lost | 0 | 3 times, last at NYG | 10/11/15 | 1 | 2 times, last at Pit. | 9/20/15 |
| Turnovers | 0 | at New York Giants | 10/11/15 | 4 | at Arizona | 9/27/15 |
| Penalties | 4 | 2 times, last at NYG | 10/11/15 | 8 | vs. Minnesota | 9/14/15 |
| Penalty Yards | 28 | at New York Giants | 10/11/15 | 57 | vs. Minnesota | 9/14/15 |
| Gross Punting Avg. | 47.2 | at Arizona | 9/27/15 | 41.2 | vs. Green Bay | 10/4/15 |
| Net Punting Avg. | 44.8 | at Arizona | 9/27/15 | 35.7 | at New York Giants | 10/11/15 |
| Time of Poss. | 36:59 | at Pittsburgh | 9/20/15 | 23:26 | vs. Green Bay | 10/4/15 |

| | | | PPONENTS | 5 | | |
|----------------------------|-------------|----------------------|----------|-------------|-----------------------|----------|
| | Worsts/Lows | Opponent | Date | Bests/Highs | Opponent | Date |
| First Downs | 17 | vs. Minnesota | 9/14/15 | 30 | at New York Giants | 10/11/15 |
| Third–Down % | 1-9-11% | vs. Minnesota | 9/14/15 | 9-14-64% | at New York Giants | 10/11/15 |
| Total Net Yards | 248 | vs. Minnesota | 9/14/15 | 525 | at New York Giants | 10/11/15 |
| Offensive Plays | 52 | at Pittsburgh | 9/20/15 | 75 | at New York Giants | 10/11/15 |
| Avg. Per Play | 4.6 | vs. Minnesota | 9/14/15 | 8.7 | at Pittsburgh | 9/20/15 |
| Rushing Yards | 71 | vs. Minnesota | 9/14/15 | 162 | vs. Green Bay | 10/4/15 |
| Rushes | 17 | vs. Minnesota | 9/14/15 | 37 | at Arizona | 9/27/15 |
| Rushing Avg. | 3.4 | at Pittsburgh | 9/20/15 | 4.9 | vs. Green Bay | 10/4/15 |
| Net Passing Yards | 177 | vs. Minnesota | 9/14/15 | 441 | at New York Giants | 10/11/15 |
| Completions | 20 | at Arizona | 9/27/15 | 41 | at New York Giants | 10/11/15 |
| Attempts | 27 | at Pittsburgh | 9/20/15 | 54 | at New York Giants | 10/11/15 |
| Completions % | 62.5 | at Arizona | 9/27/15 | 77.8 | at Pittsburgh | 9/20/15 |
| Avg. Gain Per Passing Play | 4.8 | vs. Minnesota | 9/14/15 | 13.7 | at Pittsburgh | 9/20/15 |
| Interceptions Thrown | 1 | 3 times, last at NYG | 10/11/15 | 0 | 2 times, last vs. GB | 10/4/15 |
| Fumbles Lost | 0 | 5 times, last at NYG | 10/11/15 | 0 | 5 times, last vs. NYG | 10/11/15 |
| Turnovers | 1 | 3 times, last at NYG | 10/11/15 | 0 | 2 times, last vs. GB | 10/4/15 |
| Penalties | 8 | vs. Green Bay | 10/4/15 | 4 | at Arizona | 9/27/15 |
| Penalty Yards | 65 | 2 times, last at NYG | 10/11/15 | 24 | at Arizona | 9/27/15 |
| Gross Punting Avg. | 36.0 | at Arizona | 9/27/15 | 47.3 | at Pittsburgh | 9/20/15 |
| Net Punting Avg. | 21.8 | at Arizona | 9/27/15 | 43.7 | at Pittsburgh | 9/20/15 |
| Time of Poss. | 23:01 | at Pittsburgh | 9/20/15 | 36:34 | vs. Green Bay | 10/4/15 |

2015 SAN FRANCISCO 49ERS INDIVIDUAL HIGHS

| Long Plays | | Player | Opponent | Date |
|--|-----|-----------------------------------|--------------------|----------|
| Longest Run (yards) | 22 | Carlos Hyde | at New York Giants | 10/11/15 |
| Longest TD Run (yards) | 17t | Carlos Hyde | vs. Minnesota | 9/14/15 |
| Longest Pass Completion (yards) | 75t | Colin Kaepernick – Torrey Smith | at Pittsburgh | 9/20/15 |
| Longest TD Pass (yards) | 75t | Colin Kaepernick – Torrey Smith | at Pittsburgh | 9/20/15 |
| Longest Punt Return (yards) | 37 | Jarryd Hayne | at Arizona | 9/27/15 |
| Longest Kickoff Return (yards) | 30 | DeAndrew White | at Arizona | 9/27/15 |
| Longest Interception Return (yards) | 26 | Tramaine Brock | vs. Minnesota | 9/14/15 |
| Longest Punt (yards) | 59 | Bradley Pinion | vs. Green Bay | 10/4/15 |
| Longest Field Goal (yards) | 47 | Phil Dawson | at Pittsburgh | 9/20/15 |
| Single-Game Highs | | Player | Opponent | Date |
| Most Points Scored | 12 | Carlos Hyde | vs. Minnesota | 9/14/15 |
| Most Touchdowns | 2 | Carlos Hyde | vs. Minnesota | 9/14/15 |
| Most Field Goals | 2 | Two times, most recently | | |
| | | Phil Dawson | at New York Giants | 10/11/15 |
| Most Field Goal Attempts | 3 | Phil Dawson | vs. Minnesota | 9/14/15 |
| Most Rushing Yards | 168 | Carlos Hyde | vs. Minnesota | 9/14/15 |
| Most Rushing Attempts | 26 | Carlos Hyde | vs. Minnesota | 9/14/15 |
| Highest Rushing Avg. (Min. 10 att.) | 6.5 | Carlos Hyde | vs. Minnesota | 9/14/15 |
| Most Pass Completions | 33 | Colin Kaepernick | at Pittsburgh | 9/20/15 |
| Most Pass Attempts | 46 | Colin Kaepernick | at Pittsburgh | 9/20/15 |
| Most Gross Passing Yards | 335 | Colin Kaepernick | at Pittsburgh | 9/20/15 |
| Highest Avg. Yards/Per Att. (Min. 10 att.) | 6.9 | Colin Kaepernick | at New York Giants | 10/11/15 |
| Fewest Interceptions Thrown (Min. 10 att.) | 0 | Two times, most recently | | |
| | | Colin Kaepernick | at New York Giants | 10/11/15 |
| Fewest Times Sacked (Min. 10 att.) | 1 | Colin Kaepernick | vs. Minnesota | 9/14/15 |
| Most Receptions | 8 | Anquan Boldin | at New York Giants | 10/11/15 |
| Most Receiving Yards | 120 | Torrey Smith | at Pittsburgh | 9/20/15 |
| Most Punt Returns | 3 | Jarryd Hayne | vs. Green Bay | 10/4/15 |
| Most Punt Return Yardage | 37 | Jarryd Hayne | at Arizona | 9/27/15 |
| Most Kickoff Returns | 4 | DeAndrew White | at Arizona | 9/27/15 |
| Most Kickoff Return Yardage | 95 | DeAndrew White | at Arizona | 9/27/15 |
| Most Interceptions | 1 | Three times, most recently | | |
| | | Tramaine Brock | at New York Giants | 10/11/15 |
| Most Interception Return Yardage | 26 | Tramaine Brock | vs. Minnesota | 9/14/15 |
| Most Tackles | 15 | NaVorro Bowman & Michael Wilhoite | at New York Giants | 10/11/15 |
| Most Sacks | 2.0 | Aaron Lynch | vs. Green Bay | 10/4/15 |

2015 SAN FRANCISCO 49ERS TURNOVER BREAKDOWN

TAKEAWAYS

| | | | Starting | Point of | Resulting | | |
|-------------|----------|-------------------------------|----------|----------|-----------|------|------------------|
| Date | Opponent | Turnover | L.0.S. | Turnover | L.O.S. | Qtr. | Result (pts) |
| <u>9/14</u> | vs. Min. | T. Brock INT (T. Bridgewater) | MIN 33 | SF 44 | MIN 30 | 4 | Field Goal (3) |
| 9/20 | at Pit. | None | | | | | |
| 9/27 | at Arz. | K. Acker INT (C. Palmer) | SF 44 | SF 19 | SF 19 | 2 | Interception (0) |
| 10/4 | vs. GB | None | | | | | |
| 10/11 | at NYG | T. Brock INT (E. Manning) | SF 14 | Endzone | SF 20 | 2 | Halftime (0) |

Regular Season Totals: 3 takeaways resulted in 3 points

| | | | GIVEAWAYS | | | | |
|-------------|----------|--------------------------------|--------------------|----------------------|---------------------|------|----------------|
| Date | Opponent | Turnover | Starting L.O.S. | Point of Turnover | Resulting L.O.S. | Qtr. | Result (pts) |
| 9/14 | vs. Min. | J. Hayne FUMBLE (ST) | MIN 3 | MIN 42 | MIN 42 | 1 | Downs (0) |
| 9/20 | at Pit. | C. Kaepernick FUMBLE | SF 45 | SF 42 | SF 42 | 2 | Touchdown (7) |
| 9/27 | at Arz. | C. Kaepernick INT (J. Bethel) | SF 12 | SF 21 | Endzone | 1 | Touchdown (7) |
| | | C. Kaepernick INT (T. Mathieu) | SF 31 | SF 33 | Endzone | 1 | Touchdown (7) |
| | | C. Kaepernick INT (T. Mathieu) | SF 26 | SF 42 | SF 25 | 2 | Field Goal (3) |
| | | C. Kaepernick INT (J. Powers) | SF 20 | ARZ 42 | ARZ 42 | 3 | Touchdown (7) |
| <u>10/4</u> | vs. GB | C. Kaepernick INT (S. Shields) | SF 27 | GB 24 | GB 24 | 4 | Punt (0) |
| 10/11 | at NYG | None | | | | | |

Regular Season Totals: 7 giveaways resulted in 31 points

L.O.S. – Line of scrimmage * – Red zone play ST – Special teams play (TB) – Touchback

GAME-BY-GAME TURNOVER DIFFERENTIAL

| Date | <u> Opp</u> | <u>Takeways</u> | <u>Giveaways</u> | Game Total | <u>Total</u> |
|-------|-------------|-----------------|------------------|------------|--------------|
| 9/14 | Min. | 1 | 1 | 0 | 0 |
| 9/20 | at Pit. | 0 | 1 | -1 | -1 |
| 9/27 | at Arz. | 1 | 4 | -3 | -4 |
| 10/4 | GB | 0 | 1 | -1 | -5 |
| 10/11 | at NYG | 1 | 0 | +1 | -4 |
| 10/18 | Bal. | | | | |
| 10/22 | Sea. | | | | |
| 11/1 | at StL | | | | |
| 11/8 | Atl. | | | | |
| 11/22 | at Sea. | | | | |
| 11/29 | Arz. | | | | |
| 12/6 | at Chi. | | | | |
| 12/13 | at Cle. | | | | |
| 12/20 | Cin. | | | | |
| 12/27 | at Det. | | | | |
| 1/3 | StL | | | | |

2015 SAN FRANCISCO 49ERS THIRD DOWN EFFICIENCY

| 49ERS THIRD-AND | | | | | | | | | | | | | |
|-------------------------------|---------|------|------|------|------|------|------|------|------|-----|------|------|---------------|
| Date | Орр | 1 | 2 | 3 | 4 | 5 | 6 | 7 | 8 | 9 | 10 | 10+ | Totals |
| 9/14 | Min. | 2/3 | 0/0 | 0/0 | 1/1 | 0/1 | 1/2 | 0/1 | 0/0 | 0/1 | 0/0 | 1/3 | 5/12 |
| 9/20 | at Pit. | 2/3 | 1/2 | 3/4 | 0/0 | 0/1 | 0/0 | 0/2 | 0/0 | 0/0 | 0/1 | 1/4 | 7/17 |
| 9/27 | at Arz. | 2/3 | 2/2 | 0/1 | 0/0 | 0/2 | 0/0 | 0/0 | 0/0 | 0/0 | 0/0 | 0/4 | 4/12 |
| 10/4 | GB | 0/0 | 0/0 | 1/1 | 0/2 | 0/1 | 0/0 | 1/1 | 1/2 | 0/1 | 1/1 | 0/4 | 4/13 |
| 10/11 | at NYG | 2/3 | 1/1 | 0/1 | 2/2 | 1/1 | 1/1 | 1/1 | 0/1 | 0/0 | 0/0 | 0/3 | 8/14 |
| 10/18 | Bal. | | | | | | | | | | | | |
| 10/22 | Sea. | | | | | | | | | | | | |
| 11/1 | at StL | | | | | | | | | | | | |
| 11/8 | Atl. | | | | | | | | | | | | |
| 11/22 | at Sea. | | | | | | | | | | | | |
| 11/29 | Arz. | | | | | | | | | | | | |
| 12/6 | at Chi. | | | | | | | | | | | | |
| 12/13 | at Cle. | | | | | | | | | | | | |
| 12/20 | Cin. | | | | | | | | | | | | |
| 12/27 | at Det. | | | | | | | | | | | | |
| 1/3 | StL | | | | | | | | | | | | |
| Regular Season Totals: | | 8/12 | 4/5 | 4/7 | 3/5 | 1/6 | 2/3 | 2/5 | 1/3 | 0/2 | 1/2 | 2/18 | 28/68 |
| | | 66.7 | 80.0 | 57.1 | 60.0 | 16.7 | 66.7 | 40.0 | 33.3 | 0.0 | 50.0 | 11.1 | 41.2 |

| OPPONENTS THIRD-AND | | | | | | | | | | | | | |
|-------------------------------|---------|------|------|------|------|------|------|------|------|------|------|-----|---------------|
| Date | Орр | 1 | 2 | 3 | 4 | 5 | 6 | 7 | 8 | 9 | 10 | 10+ | Totals |
| 9/14 | Min. | 1/1 | 0/0 | 0/0 | 0/1 | 0/1 | 0/1 | 0/0 | 0/2 | 0/0 | 0/1 | 0/2 | 1/9 |
| 9/20 | at Pit. | 0/0 | 1/1 | 1/1 | 0/0 | 1/1 | 1/2 | 1/1 | 0/0 | 0/0 | 1/2 | 0/2 | 6/10 |
| 9/27 | at Arz. | 4/5 | 0/0 | 0/0 | 0/2 | 0/0 | 0/0 | 0/2 | 1/1 | 0/1 | 1/1 | 0/1 | 6/13 |
| 10/4 | GB | 2/4 | 1/2 | 0/1 | 0/1 | 0/0 | 0/0 | 1/3 | 0/1 | 1/2 | 0/1 | 0/0 | 5/15 |
| 10/11 | at NYG | 2/3 | 3/3 | 1/2 | 1/2 | 0/0 | 0/0 | 1/2 | 0/0 | 0/1 | 1/1 | 0/0 | 9/14 |
| 10/18 | Bal. | | | | | | | | | | | | |
| 10/22 | Sea. | | | | | | | | | | | | |
| 11/1 | at StL | | | | | | | | | | | | |
| 11/8 | Atl. | | | | | | | | | | | | |
| 11/22 | at Sea. | | | | | | | | | | | | |
| 11/29 | Arz. | | | | | | | | | | | | |
| 12/6 | at Chi. | | | | | | | | | | | | |
| 12/13 | at Cle. | | | | | | | | | | | | |
| 12/20 | Cin. | | | | | | | | | | | | |
| 12/27 | at Det. | | | | | | | | | | | | |
| 1/3 | StL | | | | | | | | | | | | |
| Regular Season Totals: | | 9/13 | 5/6 | 2/4 | 1/6 | 1/2 | 1/3 | 3/8 | 1/4 | 1/4 | 3/6 | 0/5 | 27/61 |
| | | 69.2 | 83.3 | 50.0 | 16.7 | 50.0 | 33.3 | 37.5 | 25.0 | 25.0 | 50.0 | 0.0 | 44.3 |

2015 SAN FRANCISCO 49ERS RED ZONE PRODUCTION

| | SAN FRANCISCO 49ERS | | | | | | | | | | | | | | | |
|--------|---------------------|------|----|-----|-------|----|-------------|-----|-----|---------------|----|----|-----|--------|---------------|--------------|
| Date | Орр | Poss | TD | PAT | 2-Pt. | FG | MFG/ BFG | INT | FUM | DWNS/ Punt | HF | GM | PTS | TD% | SCORE PCT. | PTS/ POSS |
| 9/14 | Min. | 5 | 2 | 2 | 0 | 2 | 1 | 0 | 0 | 0 | 0 | 0 | 20 | 40.0% | 80.0% | 4.0 |
| 9/20 | at Pit. | 4 | 1 | 1 | 0 | 1 | 0 | 0 | 0 | 2 | 0 | 0 | 10 | 25.0% | 50.0% | 2.5 |
| 9/27 | at Arz. | 1 | 1 | 1 | 0 | 0 | 0 | 0 | 0 | 0 | 0 | 0 | 7 | 100.0% | 100.0% | 7.0 |
| 10/4 | GB | 2 | 0 | 0 | 0 | 1 | 0 | 0 | 0 | 1 | 0 | 0 | 3 | 0.0% | 50.0% | 1.5 |
| 10/11 | at NYG | 4 | 3 | 3 | 0 | 1 | 0 | 0 | 0 | 0 | 0 | 0 | 24 | 75.0% | 100.0% | 6.0 |
| 10/18 | Bal. | | | | | | | | | | | | | | | |
| 10/22 | Sea. | | | | | | | | | | | | | | | |
| 11/1 | at StL | | | | | | | | | | | | | | | |
| 11/8 | Atl. | | | | | | | | | | | | | | | |
| 11/22 | at Sea. | | | | | | | | | | | | | | | |
| 11/29 | Arz. | | | | | | | | | | | | | | | |
| 12/6 | at Chi. | | | | | | | | | | | | | | | |
| 12/13 | at Cle. | | | | | | | | | | | | | | | |
| 12/20 | Cin. | | | | | | | | | | | | | | | |
| 12/27 | at Det. | | | | | | | | | | | | | | | |
| 1/3 | StL | | | | | | | | | | | | | | | |
| TOTALS | | 16 | 7 | 7 | 0 | 5 | 1 | 0 | 0 | 3 | 0 | 0 | 64 | 43.8% | 75.0% | 4.0 |

| | OPPONENTS | | | | | | | | | | | | | | | |
|--------|-----------|------|----|-----|-------|----|-------------|-----|-----|---------------|----|----|-----|--------|---------------|--------------|
| Date | Орр | Poss | TD | PAT | 2-Pt. | FG | MFG/ BFG | INT | FUM | DWNS/ Punt | HF | GM | PTS | TD% | SCORE PCT. | PTS/ Poss |
| 9/14 | Min. | 1 | 0 | 0 | 0 | 1 | 0 | 0 | 0 | 0 | 0 | 0 | 3 | 0.0% | 100.0% | 3.0 |
| 9/20 | at Pit. | 5 | 5 | 3 | 2 | 0 | 0 | 0 | 0 | 0 | 0 | 0 | 37 | 100.0% | 100.0% | 7.4 |
| 9/27 | at Arz. | 5 | 4 | 4 | 0 | 1 | 0 | 0 | 0 | 0 | 0 | 0 | 31 | 80.0% | 100.0% | 6.2 |
| 10/4 | GB | 4 | 2 | 2 | 0 | 1 | 1 | 0 | 0 | 0 | 0 | 0 | 17 | 50.0% | 75.0% | 4.3 |
| 10/11 | at NYG | 6 | 3 | 3 | 0 | 2 | 0 | 1 | 0 | 0 | 0 | 0 | 27 | 50.0% | 83.3% | 4.5 |
| 10/18 | Bal. | | | | | | | | | | | | | | | |
| 10/22 | Sea. | | | | | | | | | | | | | | | |
| 11/1 | at StL | | | | | | | | | | | | | | | |
| 11/8 | Atl. | | | | | | | | | | | | | | | |
| 11/22 | at Sea. | | | | | | | | | | | | | | | |
| 11/29 | Arz. | | | | | | | | | | | | | | | |
| 12/6 | at Chi. | | | | | | | | | | | | | | | |
| 12/13 | at Cle. | | | | | | | | | | | | | | | |
| 12/20 | Cin. | | | | | | | | | | | | | | | |
| 12/27 | at Det. | | | | | | | | | | | | | | | |
| 1/3 | StL | | | | | | | | | | | | | | | |
| TOTALS | | 21 | 14 | 12 | 2 | 5 | 1 | 1 | 0 | 0 | 0 | 0 | 115 | 66.7% | 90.5% | 5.5 |

2015 SAN FRANCISCO 49ERS BIG PLAYS

Rushes of 10-yards or more; Pass completions of 20-yards or more; Returns of 30-yards or more

9/14/15 VS. MINNESOTA

| | | VIKINGS | | 49ERS | | | | | |
|------|------|------------------------------------|---|---|---|---|--|--|--|
| Pass | Ret. | Description | Run | Pass | Ret. | Description | | | |
| | 44 | Marcus Sherels blocked punt return | 12 | | | Carlos Hyde run | | | |
| | | Jerick McKinnon run | 10 | | | Carlos Hyde run | | | |
| 27 | | Teddy Bridgewater to Jarius Wright | 12 | | | Colin Kaepernick run | | | |
| | | Teddy Bridgewater run | | 20 | | Colin Kaepernick to Garrett Celek | | | |
| 21 | | Teddy Bridgewater to Matt Asiata | 10t | | | Carlos Hyde run | | | |
| | | | 12 | | | Colin Kaepernick run | | | |
| | | | | 20 | | Colin Kaepernick to Vernon Davis | | | |
| | | | 18 | | | Carlos Hyde run | | | |
| | | | 17t | | | Carlos Hyde run | | | |
| | | | 14 | | | Carlos Hyde run | | | |
| | 27 | 44 27 | VIKINGS Pass Ret. Description 44 Marcus Sherels blocked punt return Jerick McKinnon run 27 Teddy Bridgewater to Jarius Wright Teddy Bridgewater run | VIKINGS Ret. Description Run 44 Marcus Sherels blocked punt return 12 Jerick McKinnon run 10 27 Teddy Bridgewater to Jarius Wright 12 Teddy Bridgewater run 12 21 Teddy Bridgewater to Matt Asiata 10t 12 12 12 13 Teddy Bridgewater to Matt Asiata 10t 14 Teddy Bridgewater to Matt Asiata 10t 15 Teddy Bridgewater to Matt Asiata 10t 16 Teddy Bridgewater to Matt Asiata 10t 17 Teddy Bridgewater to Matt Asiata 10t 18 17t 18 | VIKINGS Run Pass Pass Ret. Description Run Pass 44 Marcus Sherels blocked punt return Jerick McKinnon run 12 12 27 Teddy Bridgewater to Jarius Wright Teddy Bridgewater run 12 20 21 Teddy Bridgewater to Matt Asiata 10t 12 20 12 20 12 11 Teddy Bridgewater to Matt Asiata 10t 12 20 18 17t 17t | VIKINGS Run Pass Ret. Description Run Pass Ret. 44 Marcus Sherels blocked punt return Jerick McKinnon run 12 12 12 12 27 Teddy Bridgewater to Jarius Wright Teddy Bridgewater run 12 20 12 21 Teddy Bridgewater to Matt Asiata 10t 12 20 21 Teddy Bridgewater to Matt Asiata 10t 12 20 21 Teddy Bridgewater to Matt Asiata 10t 12 20 21 Teddy Bridgewater to Matt Asiata 10t 12 12 20 18 17t 17t 18 | | | |

| | 9/20/15 AT PITTSBURGH | | | | | | | | | |
|-----|-----------------------|------|----------------------------------|-----|----------|------|---|--|--|--|
| | | | 49ERS | | STEELERS | | | | | |
| Run | Pass | Ret. | Description | Rur | Pass | Ret. | Description | | | |
| 10 | | | Carlos Hyde run | | 28 | | Ben Roethlisberger to Antonio Brown | | | |
| 14 | | | Colin Kaepernick run | | 41 | | Ben Roethlisberger to Darrius Heyward–Bey | | | |
| 10 | | | Colin Kaepernick run | | 59 | | Ben Roethlisberger to Antonio Brown | | | |
| | 43 | | Colin Kaepernick to Vernon Davis | | 35t | | Ben Roethlisberger to Darrius Heyward–Bey | | | |
| | 75t | | Colin Kaepernick to Torrey Smith | 16 | | | DeAngelo Williams run | | | |
| | | | | | 48 | | Ben Roethlisberger to Markus Wheaton | | | |
| | | | | | 56 | | Ben Roethlisberger to Antonio Brown | | | |
| | | | | 10 | | | DeAngelo Williams run | | | |
| | | | | 11 | | | Jordan Todman run | | | |

9/27/15 AT ARIZONA

| | | 49ERS | | CARDINALS | | | | | |
|-----|----------|-------------------------------|-----|-----------|------|-----------------------------------|--|--|--|
| Pas | iss Ret. | Description | Run | Pass | Ret. | Description | | | |
| | | Carlos Hyde run | | 21 | | Carson Palmer to Larry Fitzgerald | | | |
| | | Carlos Hyde run | | | 33t | Tyrann Mathieu INT return | | | |
| | 30 | DeAndrew White kickoff return | | 23 | | Carson Palmer to Larry Fitzgerald | | | |
| 2 | | Carlos Hyde run | 15 | | | Chris Johnson run | | | |
| | 37 | Jarryd Hayne punt return | 30 | | | Chris Johnson run | | | |
| 2t | | Colin Kaepernick run | | 27 | | Carson Palmer to John Brown | | | |
| | | | | 22 | | Carson Palmer to John Brown | | | |
| | | | | 40 | | Carson Palmer to Chris Johsnon | | | |
| | | | | 23 | | Carson Palmer to Larry Fitzgerald | | | |
| | | | | 22 | | Carson Palmer to Jermaine Gresham | | | |

14

Chris Johnson run

10/4/15 VS. GREEN BAY

| | | | PACKERS | | | | 49ERS |
|-----|------|------|------------------------------|-----|------|------|------------------------------------|
| Run | Pass | Ret. | Description | Run | Pass | Ret. | Description |
| 2 | | | Aaron Rodgers run | 12 | | | Colin Kaepernick run |
| | 36 | | Aaron Rodgers to James Jones | | 40 | | Colin Kaepernick to Quinton Patton |
| 10 | | | Eddie Lacy run | 10 | | | Colin Kaepernick run |
| | 38 | | Aaron Rodgers to James Jones | | 47 | | Colin Kaepernick to Torrey Smith |
| 7 | | | Aaron Rodgers run | | | | |
| 12 | | | Eddie Lacy run | | | | |
| 5 | | | Eddie Lacy run | | | | |
| 10 | | | Eddie Lacy run | | | | |

2015 SAN FRANCISCO 49ERS BIG PLAYS

Rushes of 10-yards or more; Pass completions of 20-yards or more; Returns of 30-yards or more

10/11/15 AT NEW YORK GIANTS

| | | 49ERS | | | | GIANTS |
|--------|------|-------------------------------------|-----|------|------|----------------------------------|
| n Pass | Ret. | Description | Run | Pass | Ret. | Description |
| 30 | | Colin Kaepernick to Bruce Ellington | | 49 | | Eli Manning to Odell Beckham Jr. |
| | | Colin Kaepernick run | | 31 | | Eli Manning to Odell Beckham Jr. |
| 37 | | Colin Kaepernick to Anguan Boldin | 10 | | | Shane Vereen run |
| | | Carlos Hyde run | | 24 | | Eli Manning to Dwayne Harris |
| | | Carlos Hyde run | 11 | | | Eli Manning run |
| 25 | | Colin Kaepernick to Torrey Smith | | 24 | | Eli Manning to Shane Vereen |
| 26 | | Colin Kaepernick to Anguan Boldin | | | | - |
| | | Carlos Hyde run | | | | |

TEAM TOTALS

Won in Overtime

| By 49ers: | 11/9/14 | 49ers win at New Orleans, 27–24 |
|--------------|----------|--|
| By Opponent: | 12/20/14 | Chargers win vs. San Diego, 38–35 |
| | 1/22/12 | Giants win vs. New York, 20–17 – NFC–C |

Won by Scoring in the Last Two Minutes of Regulation

| By 49ers: | 12/29/13 | 49ers win at Arizona, 23–20 (last sore at 0:00) |
|--------------|----------|---|
| - | 1/5/14 | 49ers win at Green Bay, 23–20 (last score at 0:00) – NFC–WC |
| By Opponent: | 10/11/15 | Giants win at New York, 30–27 (last score at 0:21) |
| | 1/20/91 | Giants win vs. New York, 15–13 (last score at 0:00) – NFC–C |
| | | |

Tied Game by Scoring in the Last Two Minutes of Regulation

| 11/9/14 12/20/14 | 49ers win at New Orleans, 27–24 (OT) (tied game at 0:49) Chargers win vs. San Diego, 38–35 (OT) (tied game at 0:29) |
|---------------------|--|
| | |
| 9/30/12 | 49ers win at New York Jets, 34–0 |
| 12/29/96 | <i>49ers win vs. Philadelphia, 14–0 – NFC–WC</i> Buccaneers win vs. Tampa Bay, 21–0 |
| | 12/20/14 9/30/12 <i>12/29/96</i> |

Won by 20-or-More Points

| By 49ers: | 11/25/13 | 49ers win at Washington, 27–6 |
|--------------|----------|---|
| - | 1/29/95 | 49ers win at San Diego, 49–26 – SB XXIX |
| By Opponent: | 9/27/15 | Cardinals win at Arizona, 47–7 |
| | 1/12/03 | Buccaneers win at Tampa Bay, 31–6 – NFC–D |

Won After Trailing by 20-or-More Points

| By 49ers: | 10/2/11 | 49ers win at Philadelphia, 24–23 (Eagles ahead 23–3 in 3rd Q) |
|--------------|----------|--|
| | 1/5/03 | 49ers win vs. New York, 39–38 (Giants ahead 38–14 in 3rd Q) – NFC–WC |
| By Opponent: | 12/20/14 | Chargers win vs. San Diego, 38–35 (OT) (49ers ahead 28–7 in 2nd Q) |

Held a 28-or-More Point Lead

| 10/27/13 | 49ers win at Jacksonville, 42–10 (49ers ahead 42–10 in 4th Q) |
|----------|--|
| 1/29/95 | 49ers win vs. San Diego, 49–26 (49ers ahead 49–18 in 4th Q) – SB XXIX |
| 9/27/15 | Cardinals win at Arizona, 47–7 (Cardinals ahead 47–7 in 4th Q) |
| 1/4/87 | Giants win at New York, 49–3 (46) – NFC–D (Giants ahead 49–3 in 4th Q) |
| | <i>1/29/95</i> 9/27/15 |

Held a 21-or-More Point Lead

| By 49ers: | 12/20/14 | 49ers loss vs. San Diego, 35–38 (OT) (49ers ahead 28–7, 2nd Q) |
|--------------|----------|---|
| | 1/12/13 | 49ers win vs. Green Bay, 45–31 (49ers ahead 45–24 in 4th Q) – NFC–D |
| By Opponent: | 9/27/15 | Cardinals win at Arizona, 47–7 (Cardinals ahead 47–7 in 4th Q) |
| | 2/3/13 | Ravens win vs. Baltimore, 34–31 (Ravens ahead 28–6 in 3rd Q) – SB XLVII |

Scored 20-or-More Points in a Quarter

| By 49ers: | 12/20/14 | 49ers loss vs. San Diego, 35–38 (OT) (21 points, 2nd Q) |
|--------------|----------|--|
| | 1/15/94 | 49ers win vs. Dallas, 38–28 (21 points, 1st Q) – NFC–D |
| By Opponent: | 9/20/15 | Steelers win at Pittsburgh, 43–18 (21 points, 2nd Q) |
| | 1/12/03 | Buccaneers win at Tampa Bay, 31–6 (21 points, 2nd Q) – NFC–D |

Scored 20-or-More Points in a Half

| By 49ers: | 10/11/15 | 49ers loss at New York Giants, 27–30 (21 points, 2nd half) |
|--------------|----------|--|
| | 2/3/13 | 49ers loss vs. Baltimore, 31–34 (25 points, 2nd half) – SB XLVII |
| By Opponent: | 9/27/15 | Cardinals win at Arizona, 47–7 (31 points in first half) |
| | 1/19/14 | Seahawks win at Seattle, 23–17 (20 points, 2nd half) – NFC– C |

Held Opponent without a Touchdown

| By 49ers: | 9/14/15 | 49ers win vs. Minnesota, 20–3 (1 FG) |
|--------------|----------|--|
| | 12/29/96 | 49ers win vs. Philadelphia, 14–0 – NFC–WC |
| By Opponent: | 10/4/15 | Packers win vs. Green Bay, 17–3 (1 FG) |
| | 1/12/03 | Buccaneers win at Tampa Bay, 31–6 (2 FG) – NFC–D |

Touchdowns Scored by Offense and Defense

| By 49ers: | 12/20/14 | 49ers loss vs. San Diego, 35–38 (OT) (4 offense, 1 defense) |
|--------------|----------|--|
| | 1/3/98 | 49ers win vs. Minnesota, 38–22 (5 offense, 1 defense) – NFC–D |
| By Opponent: | 9/27/15 | Cardinals win at Arizona, 47–7 (4 offense, 2 defense) |
| | 1/13/12 | Packers loss vs. Green Bay, 31–45 (3 offense, 1 defense) – NFC–D |

TEAM TOTALS

Touchdowns Scored by Offense, Defense and Special Teams

| By 49ers: | 10/4/09 | 49ers win vs. St. Louis, 35–0 (2 offense, 2 defense, 1 special teams) |
|---------------------------------|---------------|--|
| By Opponent: | 9/23/07 | Steelers win at Pittsburgh, 37–16 (2 offense, 1 defense, 1 special teams) |
| Safety Scored | 10/13/13 | Corey Lemonier sacked QB Carson Palmer in the end zone vs. Arizona |
| By 49ers: | <i>2/3/13</i> | Sam Koch OB in end zone, forced by Chris Culliver vs. Baltimore – SB XLVII |
| By Opponent: | 9/27/15 | Carlos Hyde tackled by Kevin Minter in end zone at Arizona |
| Successful Two Point Conversion | | |

| By 49ers: | 9/20/15 | Colin Kaepernick to Torrey Smith at Pittsburgh |
|--------------|---------|--|
| - | 1/5/03 | Jeff Garcia pass to Terrell Owens vs. New York Giants – NFC–WC |
| By Opponent: | 9/20/15 | Ben Roethlisberger to Antonio Brown & Ben Roethlisberger to Heath Miller at Pittsburgh |
| | 1/14/12 | Drew Brees pass to Darren Sproles vs. New Orleans – NFC–D |

Failed Two Point Conversion Attempt

| By 49ers: | 11/23/08 <i>2/3/13</i> | Pass failed from Shaun Hill to Isaac Bruce at Dallas Pass failed from Colin Kaepernick to Randy Moss vs. Baltimore – SB XLVII |
|--------------|----------------------------|---|
| By Opponent: | 10/13/13 <i>1/13/02</i> | Pass failed from Patrick Peterson to Larry Fitzgerald vs. Arizona Pass failed from Brett Favre to Bubba Franks at Green Bay – NFC–WC |

OFFENSIVE TOTALS

500-or-More Total Net Yards of Offense

| By 49ers: | 10/7/12 | 49ers win vs. Buffalo, 45–3 (621; 311 rushing, 310 passing) |
|--------------|----------|--|
| | 1/12/13 | 49ers win vs. Green Bay, 45–31 (579; 323 rushing, 256 passing) – NFC–D |
| By Opponent: | 10/11/15 | Giants win at New York, 30-27 (525; 84 rushing, 441 passing) |

400-or-More Total Net Yards of Offense

| By 49ers: | 9/20/15 | 49ers loss at Pittsburgh, 18–43 (409; 111 rushing, 298 passing) |
|--------------|----------|---|
| | 2/3/13 | 49ers loss vs. Baltimore, 31–34 (468; 182 rushing, 286 passing) |
| By Opponent: | 10/11/15 | Giants win at New York, 30–27 (525; 84 rushing, 441 passing) |
| | 1/20/13 | Falcons loss at Atlanta, 24–28 (477; 81 rushing, 396 passing) – NFC–C |

300-or-More Net Yards Rushing by Team

| By 49ers: | 12/20/14 | 49ers loss vs. Chargers, 35–38 (OT) (355) |
|--------------|----------|--|
| | 1/12/13 | 49ers win vs. Green Bay, 45–31 (323) – NFC–D |
| By Opponent: | 10/8/72 | Rams win at Los Angeles, 31–7 (302) |

200-or-More Net Yards Rushing by Team

| By 49ers: | 9/14/15 | 49ers win vs. Minnesota, 20–3 (230) |
|--------------|---------|--|
| - | 1/12/13 | 49ers win vs. Green Bay, 45–31 (323) – NFC–D |
| By Opponent: | 9/26/10 | Chiefs win at Kansas City, 31–10 (207) |
| | 1/4/87 | Giants win at New York, 49–3 (216) – NFC–D |

Individual 200-Yard Rushing Game

| By 49ers: | 9/20/09 | Frank Gore (16–207–2 TDs) vs. Seattle |
|--------------|---------|---------------------------------------|
| By Opponent: | Never | |

Individual 150-Yard Rushing Game

| By 49ers: | 9/14/15 | Carlos Hyde (26–168–2 TDs) vs. Minnesota |
|--------------|---------|---|
| - | 1/12/13 | Colin Kaepernick (16–181–2 TDs) vs. Green Bay – NFC–D |
| By Opponent: | 11/7/04 | Shaun Alexander (26–160–2 TDs) at Seattle |
| | 1/4/87 | Joe Morris (24–159–2 TDs) at New York Giants – NFC–D |

Individual 100-Yard Rushing Game

| By 49ers: | 9/14/15 | Carlos Hyde (26–168–2 TDs) vs. Minnesota |
|--------------|---------|---|
| - | 1/19/14 | Colin Kaepernick (11–130) at Seattle – NFC–C |
| By Opponent: | 9/27/15 | Chris Johnson, (22–110–2 TDs) at Arizona |
| | 1/19/14 | Marshawn Lynch (22–109–1 TD) at Seattle – NFC–C |

Two 100-Yard Rushers in the Same Game

| By 49ers: | 12/20/14 | Frank Gore (26–158–1 TD) & Colin Kaepernick (7–151–1 TD) vs. San Diego |
|--------------|----------|--|
| | 1/12/13 | Colin Kaepernick (16–181–2 TDs) and Frank Gore (23–119–1 TD) vs. Green Bay – NFC–D |
| By Opponent: | 11/8/53 | Skeets Quinlan (11–119) & Tank Younger (12–101–1 TD) at Los Angeles Rams |

OFFENSIVE TOTALS

| By 49ers:122014-9/14/15Frank Gore (26-158-11D) & Colin Kaepernick (7-151-11D) ye. San Diego, Frank Gor Arizona, Carlos Myel (26-168-21D) ye. MinnesotaBy Opponent:11/22/14-11/27/14Alfred Morris (21-125-11D) ye. Detord - MrC-D; John Riggins (36-123-21Ds) at MarsCombined 200-Yard Rushing by Two Players9/14/15209 by Carlos Hyde (26-168-21Ds) and Colin Kaepernick (7-11) vs. Minnesota (7/21/3)By Opponent:10/27/3200 by Carlos Hyde (26-168-21Ds) and Colin Kaepernick (7-11) vs. Green Bay - MrC By Opponent:10/27/3Individual with 30-or-More Carries By Opponent:10/27/3Steven Jackon (32-108) at SL Louis (7/27/3)10/27/3By Opponent:1/22/108Steven Jackon (32-108) at SL Louis (7/28/4John Riggins (36-123) at Washington - MrC-CIndividual with 25-or-More Carries By 49ers:9/14/15Carlos Hyde (26-168-2 TDs) vs. Minnesota (7/28/4By Opponent:1/29/07Kate Carlos (25-115) vs. Minnesota (7/28/4By Opponent:1/29/07Kate Carlos (25-115) vs. Minnesota (7/39/8By 49ers:1/2/20/149/14/15By 0pponent:1/29/07By 0pponent:1/29/07By 0pponent:1/29/07By 49ers:1/2/20/14By 0pponent:1/29/07By 0pponent:1/29/07By 0pponent:1/29/07By 0pponent:1/29/07By 0pponent:1/29/07By 0pponent:1/29/07By 0pponent:1/29/07By 0pponent:1/29/07By 0pponent:1/29/07By 0pponent:1/29/07< | |
|--|-----------------|
| By Opponent: 11/23/14 - 11/27/14 Affred Morris ($2^{1-1}25 - 17D$) vs. Washington: Marshaw Nggins ($36-123-27Ds$) at Was Combined 200-Yard Rushing by Two Players By 49ers: 9/14/15 209 by Carlos Hyde ($26-168-27Ds$) and Colin Kaepernick ($7-41$) vs. Minnesota 17/27/3 300 by Colin Kaepernick ($16-181-27Ds$) and Frank Gore ($23-119-17D$) vs. Green Bay – NFCI Individual with 30-or-More Carries By 49ers: 10/30/11 Frank Gore ($31-134$) vs. Cleveland By Opponent: 1028/17 Streve Jackson ($32-108$) at St. Louis 1/28/24 John Riggins ($36-123$) at Washington – NFC-C Individual with 25-or-More Carries By 49ers: 10/30/11 Frank Gore ($31-134$) vs. Cleveland By Opponent: 122/108 Steven Jackson ($32-108$) at St. Louis 1/28/24 John Riggins ($36-123$) at Washington – NFC-C Individual with 25-or-More Carries By 49ers: 9/14/15 Carlos Hyde ($26-168-27Ds$) vs. Minnesota 1/3/36 Terry Krby ($25-120$) vs. Minnesota 1/3/36 Terry Krby ($25-120$) vs. Minnesota 1/3/36 Terry Krby ($25-120$) vs. Minnesota 1/3/30 Tik Barber ($26-115$) vs. New York Glants – NFC-D By Opponent: 11/9/14 Mark Ingram ($27-120$) at New York Glants – NFC-D By Opponent: 12/20/14 90t by Colin Kaepernick vs. San Diego 1/1/39 80t by Pager Craig vs. Minnesota Rushing Play of 60-or-More Yards By 49ers: 12/20/14 90t by Colin Kaepernick vs. San Diego 1/1/39 80t by Yoger Craig vs. Minnesota Rushing Play of 40-or-More Yards By 49ers: 12/20/14 90t by Colin Kaepernick vs. San Diego 1/1/39 40t by Colin Kaepernick vs. San Diego 1/1/30 Kaepernick vs. San Diego 1/1/30 43 by Louis Murphy vs. Oakland 1/20/13 Frank Gore ($21-90-2$ TDs) at Afirzon 1/20/13 Frank Gore ($21-90-2$ TDs) at Afirzon 1/20/13 Krak Gore ($21-90-2$ TDs) at Afirzon 1/20/13 Krak Gore ($21-90-2$ TDs) at Afirzon 1/20/13 Frank Gore ($21-90-2$ TDs) at Afirzon 1/20/13 Frank Gore ($21-90-2$ TDs) at Afirzon 1/20/13 Krak Gore ($21-90-2$ TDs) a | e (25–144) vs. |
| By 49ers:9/14/15200 by Carlos Hyde (26–168–2 TDs) and Colin Kaepernick (7–41) vs. Minnesota 10/272300 by Colin Kaepernick (16–181–2 TDs) and Frank Gore (23–119–1 TD) vs. Green Bay – NFC–1By Opponent:10/87/2211 by Bob Thomas (19–142) and Larry Smith (2–69–1 TD) at Los AngelesIndividual with 30–or-More Carries By 49ers:10/201/11Frank Gore (31–134) vs. Cleveland By Opponent:By Opponent:10/27/10Steven Jackson (32–100) at St. Louis 1/8/84John Riggins (36–123) at Washington – NFC–CIndividual with 25–or-More Carries By 49ers:9/14/15Carlos Hyde (26–168–2 TDs) vs. Minnesota 1/8/84John Riggins (36–123) at Washington – NFC–CIndividual with 25–or-More Carries By 49ers:By 49ers:9/14/15Carlos Hyde (26–168–2 TDs) vs. Minnesota 1/3/30Tik Barber (26–115) vs. Minnesota 1/3/30Tik Barber (26–115) vs. Minnesota 1/3/30By 49ers:12/201/490 to by Colin Kaepernick vs. San Diego 1/1/8980 thy Pager Carig vs. Minnesota 200 poponent:12/2017490 to by Colin Kaepernick vs. San Diego 1/1/8980 thy Mager Carig vs. Minnesota 200 poponent:12/2017490 to by Colin Kaepernick vs. San Diego 1/1/8980 thy Dy Ager Carig vs. Minnesota 200 poponent:12/2017490 to by Colin Kaepernick vs. San Diego 1/1/8980 thy Mager Carig vs. Minnesota 1/1/8980 thy Mager Carig vs. Minnesota 1/1/8980 thy Colin Kaepernick vs. San Diego 1/1/8980 thy Colin Kaepernick vs. San Diego 1/1/8980 to by Colin Kaeper | hington – NFC–C |
| 1/12/13300 by Colin Kaepernick (16–181–2 TDs) and Frank Gore (23–119–1 TD) vs. Green Bay – NFC-1By Opponent:10/8/72211 by Bob Thomas (19–142) and Larry Smith (2–69–1 TD) at Los AngelesIndividual with 30-or-More Carries10/8/72211 by Bob Thomas (19–142) and Larry Smith (2–69–1 TD) at Los AngelesBy Opponent:12/21/08Steven Jackson (32–108) at St. Louis1/8/84John Riggins (36–123) at Washington – NFC–CIndividual with 25-or-More CarriesBy Opponent:9/14/15Carlos Hyde (26–168–2 TDs) vs. Minnesota1/3/38Terry Kinby (26–1720) vs. Minnesota – NFC–DBy Opponent:11/8/14Marking (27–120) vs. Minnesota – NFC–WCRushing Play of 80-or-More YardsBy 49ers:12/20/1490 to polity Kaper Craig vs. Minnesota1/1/39801 by Roger Craig vs. MinnesotaW 49ers:12/20/1490 to polity Colin Kaepernick vs. San Diego1/1/89801 by Roger Craig vs. MinnesotaRushing Play of 60-or-More YardsBy 49ers:12/20/07841 by Colin Kaepernick vs. San Diego1/1/89801 by Roger Craig vs. MinnesotaRushing Play of 40-or-More YardsBy 49ers:12/20/1490 to by Colin Kaepernick vs. San Diego1/1/8/4401 by Marshawn Lynch at Seattle – NFC–CIndividual with Two-or-More Rushing TouchdownsBy 49ers:12/20/1490 to by Colin Kaepernick vs. San Diego1/1/9/14401 by Marshawn Lynch at Seattle – NFC–CIndividual with Two-or-More Rushing Touchdowns | |
| By Opponent:10/8/72211 by Bob Thomas (19–142) and Larry Smith (2–69–1 TD) at Los AngelesIndividual with 30-or-More CarriesTrank Gore (31–134) vs. ClevelandBy Opponent:10/21/10Steven Jackson (32–108) at St. LouisJ2/21/08Steven Jackson (32–108) at St. LouisJ2/8/44John Riggins (36–123) at Washington – NFC–CIndividual with 25-or-More CarriesCarlos Hyde (26–168–2 TDs) vs. MinnesotaJ7/398Terry Krity (25–120) vs. MinnesotaJ7/399Terry Krity (25–120) vs. MinnesotaJ7/303Tiki Barber (26–115) vs. New York Giants – NFC–WCRushing Play of 80-or-More YardsBy Agers:12/20/14By Opponent:12/20/17Sty Opponent:12/20/17By Opponent:10/17/10Abs tract Carles Hyde (26–168–2 | |
| Individual with 30-or-More Carries By 49ers:10/30/11Frank Gore (31-134) vs. Cleveland By 0pponent:12/21/08Steven Jackson (32-108) at St. Louis $1/8/84$ John Riggins (36-123) at Washington – NFC-CIndividual with 25-or-More Carries By 49ers:By 49ers:9/14/15Carlos Hyde (26-168-2 TDs) vs. Minnesota $1/8/98$ By 0pponent:11/9/14Mark Ingram (27-120) at New Orleans $1/5/03$ Tiki Barber (26-115) vs. New York Giants – NFC-UCRushing Play of 80-or-More Yards By 94ers:By 49ers:12/20/1490t by Colin Kaepernick vs. San Diego $1/7/89$ By 49ers:12/9/0784t by Chester Taylor vs. MinnesotaRushing Play of 60-or-More Yards By 94ers:By 49ers:12/20/1490t by Colin Kaepernick vs. San Diego $1/7/89$ By 49ers:12/20/1784t by Chester Taylor vs. MinnesotaRushing Play of 60-or-More Yards By 94ers:By 49ers:12/20/1490t by Colin Kaepernick vs. San Diego $1/7/9/14$ 40t by Marshawn Lynch at Seattle – NFC-CIndividual with Two-or-More Rushing Touchdowns By 49ers:By 49ers:9/14/15Carlos Hyde (26-168-2 TDs) vs. Minnesota17/19/1440t by Marshawn Lynch at Seattle – NFC-CIndividual with Two-or-More Rushing Touchdowns By 49ers:By 49ers:9/14/15Carlos Hyde (26-168-2 TDs) vs. Minnesota17/19/1440t by Marshawn Lynch at Seattle – NFC-CIndividual with Two-or-Core Rushing Touchdowns By 49ers: <tr< td=""><td>)</td></tr<> |) |
| By 49ers:10/30/11 12/21/08Frank Gore (31–134) vs. Cleveland Steven Jackson (32–108) at St. Louis J78/84Individual with 25-or-More CarriesBy 49ers:9/14/15 17/398Carlos Hyde (26–168–2 TDs) vs. Minnesota 17/397By 0pponent:11/9/14Mark Ingran (27–120) at NW Orleans 17/503By 0pponent:12/20/1490t by Colin Kaepernick vs. San Diego | |
| By Opponent: $1/2/21/08$ $1/8/84$ Steven Jackson (32–108) at St. Louis John Rigrins (36–123) at Washington – NFC–CIndividual with 25-or-More CarriesBy 49ers: $9/1475$ Carlos Hyde (26–168–2 TDs) vs. Minnesota $1/3/98$ By Opponent: $11/9/14$ Mark Ingram (27–120) at New Orleans $175/03$ By Opponent: $11/9/14$ Mark Ingram (27–120) at New Orleans $175/03$ By Opponent: $11/9/14$ Mark Ingram (27–120) at New Orleans $176/03$ By 49ers: $12/20/14$ 90t by Colin Kaepernick vs. San Diego $17/189$ By Opponent: $12/9/07$ 84t by Chester Taylor vs. MinnesotaRushing Play of 60-or-More Yards By 49ers: $12/20/14$ 90t by Colin Kaepernick vs. San Diego $17/189$ By Opponent: $12/9/07$ 84t by Chester Taylor vs. MinnesotaRushing Play of 40-or-More Yards By 49ers: $12/20/14$ 90t by Colin Kaepernick vs. San Diego $17/189$ By Opponent: $12/9/07$ 84t by Chester Taylor vs. MinnesotaBy 49ers: $12/20/14$ 90t by Colin Kaepernick vs. San Diego $17/18/9$ By 49ers: $12/20/14$ 90t by Colin Kaepernick vs. San Diego $17/9/4$ By 49ers: $12/9/07$ 84t by Colin Kaepernick vs. San Diego $17/9/4$ By 49ers: $12/9/07$ 84t by Louis Murphy vs. Oakland $17/9/14$ By 49ers: $9/14/15$ Carlos Hyde (26–168–2 TDs) vs. Minnesota $17/20/3$ By 49ers: $9/14/15$ Carlos Hyde (26–168–2 TDs) vs. Minnesota $17/20/3$ By 49ers: $9/14/15$ Carlos Hyde (26–168–2 TDs) vs. Minnesota $17/20/3$ < | |
| 1/8/84John Riggins ($36-123$) at Washington – NFC–CIndividual with 25-or-More CarriesBy 49ers:9/14/15Carlos Hyde ($26-168-2$ TDs) vs. Minnesota – NFC–DBy Opponent:11/9/14Mark Ingram ($27-120$) at New Orleans1/5/03Tiki Barber ($26-115$) vs. New York Giants – NFC–WCRushing Play of 80-or-More YardsBy 49ers:12/20/1490t by Colin Kaepernick vs. San Diego1/1/8980t by Roger Craig vs. Minnesota – NFC–DBy 0pponent:12/90/784t by Chester Taylor vs. MinnesotaRushing Play of 60-or-More YardsBy 49ers:12/20/1490t by Colin Kaepernick vs. San Diego1/1/8980t by Roger Craig vs. MinnesotaRushing Play of 60-or-More YardsBy 49ers:12/20/1490t by Colin Kaepernick vs. San Diego1/1/8980t by Roger Craig vs. MinnesotaRushing Play of 40-or-More YardsBy 49ers:12/20/1490t by Colin Kaepernick vs. San Diego1/19/1440 by Colin Kaepernick vs. San Diego1/19/1490t by Colin Kaepernick vs. San Diego1/19/1440 by Marshawn Lynch at Seattle – NFC-CIndividual with Two-or-More Rushing TouchdownsBy 49ers:9/14/15By 49ers:9/14/15Carlos Hyde ($26-168-2$ TDs) vs. Minnesota1/20/13Frank Gore ($21-90-2$ TDs) vs. Minnesota1/20/13Frank Gore ($21-90-2$ TDs) vs. Minnesota1/20/14Yers win vs. Green Bay, 34-28 (404)By 49ers:9/14/15Garlos Hyde ($26-168-$ | |
| By 49ers:9/14/15Carlos Hyde (26–168–2 TDs) vs. Minnesota Trry Kitby (25–120) vs. Minnesota HCC-DBy 0pponent:11/9/14Mark Ingram (27–120) at. Multicov Orleans Tiki Barber (26–115) vs. New York Giants – NFC–WCRushing Play of 80-or-More YardsBy 49ers:12/20/1490t by Colin Kaepernick vs. San Diego 11//89By 0pponent:12/20/1490t by Colin Kaepernick vs. San Diego 11//89By 0pponent:12/20/1490t by Colin Kaepernick vs. San Diego 11//89By 49ers:12/20/1490t by Colin Kaepernick vs. San Diego 11//89By 49ers:12/20/1490t by Colin Kaepernick vs. San Diego 11//89By 49ers:12/20/1490t by Colin Kaepernick vs. San Diego 11/9/14By 49ers:12/20/1357 ank Kaepernick vs. San Diego 11/9/14By 49ers:12/20/1490t by Colin Kaepernick vs. San Diego 11/9/14By 49ers:91/4/15Carlos Hyde (26–168–2 TDs) vs. Minnesota 11/9/14By 49ers:91/4/15Carlos Hyde (26–168–2 TDs) vs. MinnesotaBy 49ers:91/4/15Carlos Hyde (26–168–2 TDs) vs. Minnesota 11/9/14By 49ers:91/4/15Carlos Hyde (26–168–2 | |
| By 49ers:9/14/15Carlos Hyde (26–168–2 TDs) vs. Minnesota Trry Kitby (25–120) vs. Minnesota HCC-DBy 0pponent:11/9/14Mark Ingram (27–120) at. Multicov Orleans Tiki Barber (26–115) vs. New York Giants – NFC–WCRushing Play of 80-or-More YardsBy 49ers:12/20/1490t by Colin Kaepernick vs. San Diego 11//89By 0pponent:12/20/1490t by Colin Kaepernick vs. San Diego 11//89By 0pponent:12/20/1490t by Colin Kaepernick vs. San Diego 11//89By 49ers:12/20/1490t by Colin Kaepernick vs. San Diego 11//89By 49ers:12/20/1490t by Colin Kaepernick vs. San Diego 11//89By 49ers:12/20/1490t by Colin Kaepernick vs. San Diego 11/9/14By 49ers:12/20/1357 ank Kaepernick vs. San Diego 11/9/14By 49ers:12/20/1490t by Colin Kaepernick vs. San Diego 11/9/14By 49ers:91/4/15Carlos Hyde (26–168–2 TDs) vs. Minnesota 11/9/14By 49ers:91/4/15Carlos Hyde (26–168–2 TDs) vs. MinnesotaBy 49ers:91/4/15Carlos Hyde (26–168–2 TDs) vs. Minnesota 11/9/14By 49ers:91/4/15Carlos Hyde (26–168–2 | |
| 1/3/98Terry Kirby (25–120) vs. Minnesota – NFC–DBy Opponent:11/9/14Mark Ingram (27–120) at New Orleans 1/5/03Tiki Barber (26–115) vs. New York Giants – NFC–WCRushing Play of 80-or-More Yards 1/1/8990t by Colin Kaepernick vs. San Diego 1/1/89By Opponent:12/9/0784t by Chester Taylor vs. Minnesota – NFC–DBy Opponent:12/9/0784t by Chester Taylor vs. MinnesotaRushing Play of 60-or-More Yards By 49ers:12/20/1490t by Colin Kaepernick vs. San Diego 1/1/89By 49ers:12/20/1490t by Colin Kaepernick vs. San Diego 1/1/94By 49ers:12/20/1490t by Colin Kaepernick vs. San Diego 1/19/14By 49ers:12/20/1490t by Colin Kaepernick vs. San Diego 1/19/14By 49ers:9/14/15Carlos Hyde (26–168–2 TDs) vs. Minnesota 1/19/14By 49ers:9/14/15Carlos Hyde (26–168–2 TDs) vs. Minnesota 1/20/13By 49ers:9/14/15Carlos Hyde (26–10–2 TDs) at Atizona 1/20/3By 49ers:9/27/15Chris Johnson (22–110–2 TDs) at Arizona 1/12/03By 49ers:9/8/1349ers win vs. Green Bay, 34–28 (404) By Opponent:By 49ers:9/8/1349ers win at New York, 30–27 (441) 1/14/12By 49ers:10/13/1449ers win at St. Louis, 31–17 (343) 1/363By 49ers:10/13/1 | |
| By Opponent:11/9/14 1/5/03Mark Ingram (27–120) at New Orleans Tiki Barber (26–115) vs. New York Giants – NFC–WCRushing Play of 80-or-More Yards By Agers:12/20/1490 by Do by Colin Kaepernick vs. San Diego 1//29By Opponent:12/9/0784t by Chester Taylor vs. Minnesota – NFC–DRushing Play of 60-or-More Yards By 49ers:12/20/1490 tby Colin Kaepernick vs. San Diego 1//29By 49ers:12/20/1490 tby Colin Kaepernick vs. San Diego 1//29By 49ers:12/20/1490 tby Colin Kaepernick vs. San Diego 1//29By 49ers:12/20/1784t by Chester Taylor vs. MinnesotaRushing Play of 40-or-More Yards 1/19/14Sa by Colin Kaepernick vs. San Diego 1/19/14By 49ers:12/20/1490 tby Colin Kaepernick vs. San Diego 1/19/14By 49ers:10/17/1043 by Louis Murphy vs. Oakland 1/19/14Individual with Two-or-More Rushing Touchdowns By 49ers:9/27/15By Opponent:9/27/15Chris Johnson (22–110–2 TDs) at Afizona 1/20/13By 49ers:9/8/1349ers win vs. Green Bay, 34–28 (404) By Opponent:By 49ers:9/8/1349ers win at New York, 30–27 (441) 1/14/12By 49ers:9/8/1349ers win at St. Louis, 31–17 (343) 1/14/12By 49ers:10/13/1449ers win at St. Louis, 30–17 (343) 1/5/03By 60ponent:10/11/15Giants win at New York, 30–27 (441)By 60ponent:10/11/15Giant at New York, 30–27 (441)By 49ers:10/13/1449ers win at St. Louis, 31–17 (343) 1/5/03By 60ponent: <t< td=""><td></td></t<> | |
| Rushing Play of 80-or-More YardsBy 49ers:12/20/1490t by Colin Kaepernick vs. San Diego1/1/8980t by Roger Craig vs. Minnesota $NFC-D$ By Opponent:12/9/0784t by Chester Taylor vs. MinnesotaRushing Play of 60-or-More YardsBy 49ers:12/20/1490t by Colin Kaepernick vs. San Diego1/1/8980t by Roger Craig vs. Minnesota $NFC-D$ By Opponent:12/9/0784t by Chester Taylor vs. MinnesotaRushing Play of 40-or-More YardsBy 49ers:12/20/1490t by Colin Kaepernick vs. San Diego1/1/9/1458 by Colin Kaepernick at Seattle - NFC-CBy Opponent:10/17/1043 by Louis Murphy vs. Oakland1/19/1440t by Marshawn Lynch at Seattle - NFC-CIndividual with Two-or-More Rushing TouchdownsBy 49ers:9/27/15By Opponent:9/27/15Carlos Hyde (26-168-2 TDs) vs. MinnesotaHyders:9/8/13Frank Gore (21-90-2 TDs) at Atlanta - NFC-CBy Opponent:9/27/15Chris Johnson (22-110-2 TDs) at Arizona1/12/03Mike Alstott (17-60-2 TDs) at Tampa Bay - NFC-D400 Net Yards Passing by TeamBy 49ers:9/8/1349ers win vs. Green Bay, 34-28 (A04)By Opponent:10/11/15Giants win at New York, 30-27 (441)1/14/12Saints loss vs. New Orleans, 32-36 (435) - NFC-D300 Net Yards Passing by TeamBy 49ers:10/13/1449ers win at St. Louis, 31-17 (343)1/5/0349ers win at St | |
| By 49ers:12/20/1490t by Colin Kaepernick vs. San Diego $T/T/89$ 80t by Roger Craig vs. Minnesota – NFC–DBy 0pponent:12/9/0784t by Chester Taylor vs. Minnesota Rushing Play of 60-or-More Yards By 49ers:12/20/1490t by Colin Kaepernick vs. San Diego $T/T/89$ 80t by Roger Craig vs. Minnesota – NFC–DBy 0pponent:12/9/0784t by Chester Taylor vs. Minnesota Rushing Play of 40-or-More Yards By 49ers:12/20/1490t by Colin Kaepernick vs. San Diego $T/19/14$ 58 by Colin Kaepernick vs. San Diego $T/19/14$ 90 by Louis Murphy vs. Oakland $T/19/14$ 40 by Marshawn Lynch at Seattle – NFC–CBy 0pponent:9/14/15Carlos Hyde (26–168–2 TDs) vs. Minnesota $T/20/13$ Frank Gore (21–90–2 TDs) at Atlanta – NFC–CBy 0pponent:9/27/15Chris Johnson (22–110–2 TDs) at Atlanta – NFC–D 400 Net Yards Passing by Team By 49ers:9/8/1349ers win vs. Green Bay, 34–28 (404)By 0pponent:10/11/15Giants win at New York, 30–27 (441) $T/4/12$ Saints loss vs. New Orleans, 32–36 (435) – NFC–D 300 Net Yards Passing by Team By 49ers:10/13/144 | |
| 1/1/8980t by Roger Craig vs. Minnesota – NFC–DBy Opponent:12/9/0784t by Chester Taylor vs. MinnesotaRushing Play of 60-or-More YardsBy 49ers:12/20/1490t by Colin Kaepernick vs. San Diego1/1/8980t by Roger Craig vs. Minnesota – NFC–DBy Opponent:12/9/0784t by Chester Taylor vs. MinnesotaRushing Play of 40-or-More YardsBy 49ers:12/20/1490t by Colin Kaepernick vs. San Diego1/19/1458 by Colin Kaepernick vs. San Diego1/19/1440 by Marshawn Lynch at Seattle – NFC–CBy Opponent:10/17/1043 by Louis Murphy vs. Oakland1/19/1440 by Marshawn Lynch at Seattle – NFC–CIndividual with Two-or-More Rushing TouchdownsBy 49ers:9/14/15Carlos Hyde (26–168–2 TDs) at Atlanta – NFC–CBy Opponent:9/27/15Chris Johnson (22–110–2 TDs) at Arizona1/12/03Mike Alstott (17–60–2 TDs) at Tampa Bay – NFC–D400 Net Yards Passing by TeamBy 49ers:9/8/1349ers win vs. Green Bay, 34–28 (404)By Opponent:10/11/15Giants win at New York, 30–27 (441)1/14/12Saints loss vs. New Orleans, 32–36 (435) – NFC–D300 Net Yards Passing by TeamBy 49ers:10/13/1449ers win at St. Louis, 31–17 (343)1/5/0349ers win at New York, 30–27 (441) <t< td=""><td></td></t<> | |
| By Opponent:12/9/0784t by Chester Taylor vs. MinnesotaRushing Play of 60-or-More Yards By 49ers:00 by Colin Kaepernick vs. San Diego 1/1/89By Opponent:12/20/1490t by Colin Kaepernick vs. San Diego 1/1/89By Opponent:12/9/0784t by Chester Taylor vs. MinnesotaRushing Play of 40-or-More Yards By 49ers:12/20/1490t by Colin Kaepernick vs. San Diego 1/19/14By Opponent:12/20/1490t by Colin Kaepernick vs. San Diego 1/19/14NFC-CBy Opponent:10/17/1043 by Louis Murphy vs. Oakland 1/19/14Individual with Two-or-More Rushing Touchdowns By 49ers:9/14/15Carlos Hyde (26-168-2 TDs) vs. MinnesotaBy Opponent:9/27/15Chris Johnson (22-110-2 TDs) at Atlanta – NFC-CBy Opponent:9/27/15Chris Johnson (22-110-2 TDs) at Atlanta – NFC-D400 Net Yards Passing by Team By 49ers:9/8/1349ers win vs. Green Bay, 34-28 (404)By Opponent:10/11/15Giants win at New York, 30-27 (441) 1/14/12By 49ers:10/13/1449ers win at St. Louis, 31-17 (343) 1/5/03By 49ers:10/13/1449ers win at St. Louis, 31-17 (343) 1/5/03By 49ers:10/13/1449ers win at New York, 30-27 (441)By 49ers:10/13/1449ers win at St. Louis, 31-17 (343) 1/5/03By 40ponent:10/11/15Giants win at New York, 30-27 (441) | |
| Rushing Play of 60-or-More YardsBy 49ers:12/20/1490t by Colin Kaepernick vs. San Diego17/8980t by Roger Craig vs. Minnesota – NFC-DBy 0pponent:12/9/0784t by Chester Taylor vs. MinnesotaRushing Play of 40-or-More YardsBy 49ers:12/20/1490t by Colin Kaepernick vs. San Diego17/19/1458 by Colin Kaepernick at Seattle – NFC-CBy 0pponent:10/17/1043 by Louis Murphy vs. Oakland17/19/1440t by Marshawn Lynch at Seattle – NFC-CIndividual with Two-or-More Rushing TouchdownsBy 49ers:9/14/15Carlos Hyde (26-168-2 TDs) vs. Minnesota1/20/13Frank Gore (21-90-2 TDs) at Atlanta – NFC-CBy 0pponent:9/27/15Chris Johnson (22-110-2 TDs) at Arizona1/12/03Mike Alstott (17-60-2 TDs) at Tampa Bay – NFC-D400 Net Yards Passing by TeamBy 49ers:9/8/1349ers win vs. Green Bay, 34-28 (404)By 0pponent:10/11/15Giants win at New York, 30-27 (441)1/14/12Saints loss vs. New Orleans, 32-36 (435) – NFC-D300 Net Yards Passing by TeamBy 49ers:10/13/1449ers win vs. New York Giants, 39-38 (556) – NFC-WCBy 0pponent:10/11/15Giants win at New York, 30-27 (441)10/11/15Giants win at New York, 30-27 (441) | |
| By 49ers: $12/20/14$ 90t by Colin Kaepernick vs. San Diego $1/1/89$ By Opponent: $12/9/07$ 84t by Chester Taylor vs. MinnesotaRushing Play of 40-or-More Yards By 49ers: $12/20/14$ 90t by Colin Kaepernick vs. San Diego $1/19/14$ By Opponent: $10/17/10$ 90t by Colin Kaepernick at Seattle - NFC-CBy Opponent: $10/17/10$ 43 by Louis Murphy vs. Oakland $1/19/14$ Hotividual with Two-or-More Rushing Touchdowns By 49ers:91/4/15Carlos Hyde (26-168-2 TDs) vs. Minnesota $1/20/13$ By Opponent: $9/14/15$ Carlos Hyde (26-168-2 TDs) vs. Minnesota $1/20/13$ Minesota Frank Gore (21-90-2 TDs) at Atlanta - NFC-CBy Opponent: $9/27/15$ Chris Johnson (22-110-2 TDs) at Arizona $1/12/03$ Mike Alstott (17-60-2 TDs) at Arizona $1/12/03$ By 49ers: $9/8/13$ 49ers win vs. Green Bay, $34-28$ (404)By 0pponent: $10/11/15$ Giants win at New York, $30-27$ (441) $1/14/12$ By 49ers: $10/13/14$ 49ers win at St. Louis, $31-17$ (343) $1/5/03$ By 49ers: $10/13/14$ 49ers win tst. Louis, $30-38$ (356) - NFC-WCBy Opponent: $10/11/15$ Giants win at New York, $30-27$ (441) | |
| 1/1/8980t by Roger Craig vs. Minnesota – NFC–DBy Opponent:12/9/0784t by Chester Taylor vs. MinnesotaRushing Play of 40-or-More YardsBy 49ers:12/20/1490t by Colin Kaepernick vs. San Diego1/19/1458 by Colin Kaepernick at Seattle – NFC–CBy Opponent:10/17/1043 by Louis Murphy vs. Oakland1/19/1440t by Marshawn Lynch at Seattle – NFC–CIndividual with Two-or-More Rushing TouchdownsBy 49ers:9/14/15Carlos Hyde (26–168–2 TDs) vs. Minnesota1/20/13Frank Gore (21–90–2 TDs) at Atlanta – NFC–CBy Opponent:9/27/15Chris Johnson (22–110–2 TDs) at Atlanta – NFC–D400 Net Yards Passing by TeamBy 49ers:9/8/13Ayers win vs. Green Bay, 34–28 (404)By Opponent:10/11/15Giants win at New York, 30–27 (441)1/14/12Saints loss vs. New Orleans, 32–36 (435) – NFC–D300 Net Yards Passing by TeamBy 49ers:10/13/14Ayers win vs. New York Giants, 39–38 (356) – NFC–WCBy Opponent:10/13/14Sy Opponent:10/11/15Giants win at New York, 30–27 (441) | |
| By Opponent:12/9/0784t by Chester Taylor vs. MinnesotaRushing Play of 40-or-More YardsBy 49ers:12/20/1490t by Colin Kaepernick vs. San Diego17/9/1458 by Colin Kaepernick at Seattle – NFC-CBy Opponent:10/17/1043 by Louis Murphy vs. Oakland1/19/1440t by Marshawn Lynch at Seattle – NFC-CIndividual with Two-or-More Rushing TouchdownsBy 49ers:9/14/15Carlos Hyde (26–168–2 TDs) vs. Minnesota1/20/13Frank Gore (21–90–2 TDs) at Atlanta – NFC-CBy Opponent:9/27/15Chris Johnson (22–110–2 TDs) at Arizona1/12/03Mike Alstott (17–60–2 TDs) at Tampa Bay – NFC-D400 Net Yards Passing by TeamBy 49ers:9/8/13By 0pponent:10/11/15Giants win at New York, 30–27 (441)1/14/12Saints loss vs. New Orleans, 32–36 (435) – NFC-D300 Net Yards Passing by TeamBy 49ers:10/13/14By 49ers:10/13/1449ers win vs. Kew York Giants, 39–38 (356) – NFC-WCBy 0pponent:10/11/15Giants win at New York, 30–27 (441)1/5/0349ers win vs. New York, 30–27 (441) | |
| Rushing Play of 40-or-More YardsBy 49ers: $1/2/20/14$ 90t by Colin Kaepernick vs. San Diego $1/19/14$ 58 by Colin Kaepernick at Seattle – NFC-CBy Opponent: $10/17/10$ 43 by Louis Murphy vs. Oakland $1/19/14$ 40t by Marshawn Lynch at Seattle – NFC-CIndividual with Two-or-More Rushing TouchdownsBy 49ers: $9/14/15$ Carlos Hyde (26-168-2 TDs) vs. Minnesota $1/20/13$ Frank Gore (21-90-2 TDs) at Atlanta – NFC-CBy Opponent: $9/27/15$ Chris Johnson (22-110-2 TDs) at Arizona $1/12/03$ Mike Alstott (17-60-2 TDs) at Arizona $1/12/03$ Mike Alstott (17-60-2 TDs) at Tampa Bay – NFC-D400 Net Yards Passing by TeamBy 49ers: $9/8/13$ By 49ers: $9/8/13$ 49ers win vs. Green Bay, 34-28 (404)By Opponent: $10/11/15$ Giants win at New York, 30-27 (441) $1/14/12$ Saints loss vs. New Orleans, $32-36$ (435) – NFC-D300 Net Yards Passing by TeamBy 49ers: $10/13/14$ By 49ers: $10/13/14$ 49ers win at St. Louis, $31-17$ (343) $1/5/03$ 49ers win st. New York Giants, $39-38$ (356) – NFC-WCBy Opponent: $10/11/15$ Giants win at New York, $30-27$ (441) | |
| By 49ers: $12/20/14$ 90t by Colin Kaepernick vs. San Diego $1/19/14$ 58 by Colin Kaepernick at Seattle $-$ NFC-CBy 0pponent: $10/17/10$ $10/17/10$ 43 by Louis Murphy vs. 0akland $1/19/14$ $40t$ by Marshawn Lynch at Seattle $-$ NFC-CIndividual with Two-or-More Rushing TouchdownsBy 49ers: $9/14/15$ By 49ers: $9/14/15$ Carlos Hyde (26–168–2 TDs) vs. Minnesota $1/20/13$ Frank Gore ($21-90-2$ TDs) at Atlanta $-$ NFC-CBy 0pponent: $9/27/15$ Chris Johnson ($22-110-2$ TDs) at Arizona $1/12/03$ Mike Alstott ($17-60-2$ TDs) at Tampa Bay $-$ NFC-D400 Net Yards Passing by TeamBy 49ers: $9/8/13$ By 0pponent: $10/11/15$ Giants win at New York, $30-27$ (441) $1/14/12$ Saints loss vs. New Orleans, $32-36$ (435) $-$ NFC-D300 Net Yards Passing by TeamBy 49ers: $10/13/14$ By 49ers: $10/13/14$ 49ers win vs. New York, $30-27$ (441) $1/5/03$ 49ers win vs. New York Giants, $39-38$ (356) $-$ NFC-WCBy 0pponent: $10/11/15$ Giants win at St. Louis, $31-17$ (343) $1/5/03$ 49ers win vs. New York, $30-27$ (441) | |
| 1/19/1458 by Colin Kaepernick at Seattle – NFC–CBy Opponent:10/17/1043 by Louis Murphy vs. Oakland1/19/1440t by Marshawn Lynch at Seattle – NFC–CIndividual with Two–or–More Rushing TouchdownsBy 49ers:9/14/15Carlos Hyde (26–168–2 TDs) vs. Minnesota1/20/13Frank Gore (21–90–2 TDs) at Atlanta – NFC–CBy Opponent:9/27/15Chris Johnson (22–110–2 TDs) at Arizona1/12/03Mike Alstott (17–60–2 TDs) at Tampa Bay – NFC–D400 Net Yards Passing by TeamBy 49ers:9/8/13By Opponent:10/11/15Giants win at New York, 30–27 (441)1/14/12Saints loss vs. New Orleans, 32–36 (435) – NFC–D300 Net Yards Passing by TeamBy 49ers:10/13/14By 49ers:10/13/1449ers win at St. Louis, 31–17 (343)1/5/0349ers win vs. New York Giants, 39–38 (356) – NFC–WCBy Opponent:10/11/15Giants win at New York, 30–27 (441) | |
| By Opponent:10/17/10 1/19/1443 by Louis Murphy vs. Oakland 40t by Marshawn Lynch at Seattle – NFC–CIndividual with Two-or-More Rushing TouchdownsBy 49ers:9/14/15Carlos Hyde (26–168–2 TDs) vs. Minnesota 1/20/13By 0pponent:9/27/15Chris Johnson (22–110–2 TDs) at Atianta – NFC–CBy 0pponent:9/27/15Chris Johnson (22–110–2 TDs) at Arizona 1/12/03By 49ers:9/8/1349ers win vs. Green Bay, 34–28 (404)By 0pponent:10/11/15Giants win at New York, 30–27 (441) 1/14/12By 49ers:10/13/1449ers win vs. Streen Bay, 32–36 (435) – NFC–D300 Net Yards Passing by Team By 49ers:10/13/14By 49ers:10/13/1449ers win at St. Louis, 31–17 (343) 1/5/031/5/0349ers win vs. New York Giants, 39–38 (356) – NFC–WCBy 0pponent:10/11/15Giants win at New York, 30–27 (441) | |
| 1/19/1440t by Marshawn Lynch at Seattle – NFC–CIndividual with Two–or–More Rushing TouchdownsBy 49ers: $9/14/15$ Carlos Hyde (26–168–2 TDs) vs. Minnesota $1/20/13$ Frank Gore (21–90–2 TDs) at Atlanta – NFC–CBy Opponent: $9/27/15$ Chris Johnson (22–110–2 TDs) at Arizona $1/12/03$ Mike Alstott (17–60–2 TDs) at Arizona $1/12/03$ Mike Alstott (17–60–2 TDs) at Tampa Bay – NFC–D400 Net Yards Passing by TeamBy 49ers: $9/8/13$ By 0pponent: $10/11/15$ Giants win at New York, 30–27 (441) $1/14/12$ Saints loss vs. New Orleans, 32–36 (435) – NFC–D300 Net Yards Passing by TeamBy 49ers: $10/13/14$ 49ers win at St. Louis, 31–17 (343) $1/5/03$ 49ers win vs. New York Giants, 39–38 (356) – NFC–WCBy Opponent: $10/11/15$ Giants win at New York, 30–27 (441) | |
| By 49ers: $9/14/15$ Carlos Hyde (26-168-2 TDs) vs. Minnesota $1/20/13$ Frank Gore (21-90-2 TDs) at Atlanta - NFC-CBy 0pponent: $9/27/15$ Chris Johnson (22-110-2 TDs) at Arizona $1/12/03$ Mike Alstott (17-60-2 TDs) at Tampa Bay - NFC-D 400 Net Yards Passing by Team By 49ers: $9/8/13$ By 0pponent: $10/11/15$ Giants win at New York, $30-27$ (441) $1/14/12$ Saints loss vs. New Orleans, $32-36$ (435) - NFC-D 300 Net Yards Passing by Team By 49ers: $10/13/14$ 49ers win at St. Louis, $31-17$ (343) $1/5/03$ 49ers win vs. New York Giants, $39-38$ (356) - NFC-WCBy 0pponent: $10/11/15$ Giants win at New York, $30-27$ (441) | |
| By 49ers: $9/14/15$ Carlos Hyde (26-168-2 TDs) vs. Minnesota $1/20/13$ Frank Gore (21-90-2 TDs) at Atlanta - NFC-CBy Opponent: $9/27/15$ Chris Johnson (22-110-2 TDs) at Arizona $1/12/03$ Mike Alstott (17-60-2 TDs) at Tampa Bay - NFC-D 400 Net Yards Passing by Team By 49ers: $9/8/13$ By Opponent: $10/11/15$ Giants win at New York, $30-27$ (441) $1/14/12$ Saints loss vs. New Orleans, $32-36$ (435) - NFC-D 300 Net Yards Passing by Team By 49ers: $10/13/14$ 49ers win at St. Louis, $31-17$ (343) $1/5/03$ 49ers win vs. New York Giants, $39-38$ (356) - NFC-WCBy Opponent: $10/11/15$ Giants win at New York, $30-27$ (441) | |
| 1/20/13Frank Gore $(21-90-2 TDs)$ at Atlanta - NFC-CBy Opponent: $9/27/15$ Chris Johnson $(22-110-2 TDs)$ at Arizona $1/12/03$ Mike Alstott $(17-60-2 TDs)$ at Tampa Bay - NFC-D 400 Net Yards Passing by Team By 49ers: $9/8/13$ By Opponent: $10/11/15$ Giants win vs. Green Bay, $34-28$ (404)By Opponent: $10/11/15$ Giants win at New York, $30-27$ (441) $1/14/12$ Saints loss vs. New Orleans, $32-36$ (435) - NFC-D 300 Net Yards Passing by Team By 49ers: $10/13/14$ 49ers win at St. Louis, $31-17$ (343) $1/5/03$ 49ers win vs. New York Giants, $39-38$ (356) - NFC-WCBy Opponent: $10/11/15$ Giants win at New York, $30-27$ (441) | |
| By Opponent: $9/27/15$ $1/12/03$ Chris Johnson $(22-110-2 \text{ TDs})$ at Arizona Mike Alstott $(17-60-2 \text{ TDs})$ at Tampa Bay $-NFC-D$ 400 Net Yards Passing by Team By 49ers:9/8/13 $10/11/15$ 49ers win vs. Green Bay, $34-28$ (404) Giants win at New York, $30-27$ (441) $1/14/12$ 300 Net Yards Passing by Team By 49ers:10/11/15 $1/14/12$ Giants win at New York, $32-36$ (435) $-NFC-D$ 300 Net Yards Passing by Team By 49ers:10/13/14 $1/5/03$ 49ers win at St. Louis, $31-17$ (343) $1/5/03$ 49ers win at St. Louis, $39-38$ (356) $-NFC-WC$ By Opponent:10/11/15 Giants win at New York, $30-27$ (441) | |
| 1/12/03Mike Alstott $(17-60-2 TDs)$ at Tampa Bay - NFC-D400 Net Yards Passing by TeamBy 49ers:9/8/1349ers win vs. Green Bay, 34-28 (404)By 0pponent:10/11/15Giants win at New York, 30-27 (441)1/14/12Saints loss vs. New Orleans, 32-36 (435) - NFC-D300 Net Yards Passing by TeamBy 49ers:10/13/1449ers win at St. Louis, 31-17 (343)1/5/0349ers win vs. New York Giants, 39-38 (356) - NFC-WCBy 0pponent:10/11/15Giants win at New York, 30-27 (441) | |
| By 49ers: $978/13$ 49ers win vs. Green Bay, $34-28$ (404) By 0pponent: $10/11/15$ Giants win at New York, $30-27$ (441) $1/14/12$ Saints loss vs. New Orleans, $32-36$ (435) – NFC–D 300 Net Yards Passing by Team By 49ers: $10/13/14$ 49ers win at St. Louis, $31-17$ (343) $1/5/03$ 49ers win vs. New York Giants, $39-38$ (356) – NFC–WC By 0pponent: $10/11/15$ Giants win at New York, $30-27$ (441) | |
| By Opponent: 10/11/15 Giants win at New York, 30–27 (441) 1/14/12 Saints loss vs. New Orleans, 32–36 (435) – NFC–D 300 Net Yards Passing by Team By 49ers: 10/13/14 1/5/03 49ers win at St. Louis, 31–17 (343) 1/5/03 49ers win vs. New York Giants, 39–38 (356) – NFC–WC By Opponent: 10/11/15 Giants win at New York, 30–27 (441) | |
| 1/14/12 Saints loss vs. New Orleans, 32–36 (435) – NFC–D 300 Net Yards Passing by Team By 49ers: 10/13/14 49ers win at St. Louis, 31–17 (343) 1/5/03 49ers win vs. New York Giants, 39–38 (356) – NFC–WC By 0pponent: 10/11/15 Giants win at New York, 30–27 (441) | |
| 300 Net Yards Passing by Team By 49ers: 10/13/14 49ers win at St. Louis, 31–17 (343) 1/5/03 49ers win vs. New York Giants, 39–38 (356) – NFC–WC By Opponent: 10/11/15 Giants win at New York, 30–27 (441) | |
| By 49ers: 10/13/14 49ers win at St. Louis, 31–17 (343) 1/5/03 49ers win vs. New York Giants, 39–38 (356) – NFC–WC By 0pponent: 10/11/15 Giants win at New York, 30–27 (441) | |
| 1/5/03 49ers win vs. New York Giants, 39–38 (356) – NFC–WC By Opponent: 10/11/15 Giants win at New York, 30–27 (441) | |
| By Opponent: 10/11/15 Giants win at New York, 30–27 (441) | |
| | |
| | |
| Individual with 50-or-More Pass Attempts | |
| By 49ers: 10/10/04 Tim Rattay (57–38–417–0 INTs–2 TDs) at Arizona | |
| 1/6/96 Steve Young (65–32–328–2 INTs–0 TDs) vs. Green Bay – NFC–D | |
| By Opponent: 10/11/15 Eli Manning (54–41–441–1 INT–3 TDs) at New York Giants 1/22/12 Eli Manning (58–32–316–0 INTs–2 TDs) vs. New York Giants – NFC–C | |
| | |
| Individual with 40-or-More Pass Attempts | |
| By 49ers: 9/20/15 Colin Kaepernick (46–33–335–0 INTs–2 TDs) at Pittsburgh | |
| 1/14/12 Alex Smith (42–24–299–0 INTs–3 TDs) vs. New Orleans – NFC–D By Opponent: 10/11/15 Eli Manning (54–41–441–1 INT–3 TDs) at New York Giants | |
| 1/20/13 Matt Ryan (42–30–396–1 INT–3 TDs) at Atlanta – NFC–C | |

OFFENSIVE TOTALS

Individual with 30-or-More Pass Completions

| By 49ers: | 9/20/15 | Colin Kaepernick (46–33–335–0 INTs–2 TDs) at Pittsburgh |
|--------------|----------|---|
| - | 1/6/96 | Steve Young (65–32–328–2 INTs–0 TD) vs. Green Bay – NFC–D |
| By Opponent: | 10/11/15 | Eli Manning (54–41–441–1 INT–3 TDs) at New York Giants |
| | 1/20/13 | Matt Ryan (42–30–396–1 INT–3 TDs) at Atlanta – NFC–C |

Individual with 25-or-More Pass Completions

| By 49ers: | 9/20/15 | Colin Kaepernick (46–33–335–0 INTs–2 TDs) at Pittsburgh |
|--------------|----------|--|
| - | 1/5/03 | Jeff Garcia (44–27–331–1 INT–3 TDs) vs. New York Giants – NFC–WC |
| By Opponent: | 10/11/15 | Eli Manning (54–41–441–1 INT–3 TDs) at New York Giants |
| | 1/20/13 | Matt Ryan (42–30–396–1 INT–3 TDs) at Atlanta – NFC–C |

No Sacks Allowed

| By 49ers: | 10/13/14 | 49ers win at St. Louis, 31–17 (36 attempts – Colin Kaepernick) |
|--------------|----------|---|
| - | 1/5/03 | 49ers win vs. New York Giants, 39–38 (44 attempts – Jeff Garcia) – NFC–WC |
| By Opponent: | 10/11/15 | Giants win at New York, 30–27 (54 attempts – Eli Manning) |
| | 1/7/95 | Bears loss vs. Chicago, 15–44 (19 attempts – Steve Walsh) – NFC–D |

Individual 300-Yard Passing Game

| By 49ers: | 9/20/15 | Colin Kaepernick (46–33–335–0 INTs–2 TDs) at Pittsburgh |
|--------------|----------|--|
| | 2/3/13 | Colin Kaepernick (28–16–302–1 INT–1 TD) vs. Baltimore – SB XLVII |
| By Opponent: | 10/11/15 | Eli Manning (54–41–441–1 INT–3 TDs) at New York Giants |
| | 1/20/13 | Matt Ryan (42–30–396–1 INT–3 TDs) at Atlanta – NFC–C |

Consecutive 300–Yard Passing Games

| By 49ers: | 12/10/00-12/17/00 | Jeff Garcia (38–25–305–2 INTs–2 TDs) vs. New Orleans; Garcia (44–36–402–0 INTs–2 TDs) vs. |
|--------------|-------------------|---|
| | | Chicago |
| By Opponent: | 9/20/15-9/27/15 | Ben Roethlisberger (27–21–369–0 INTs–3 TDs) at Pittsburgh; Carson Palmer (32–20–311–1 INT–2 TDs) at |
| | | Arizona |
| | 1/14/12–1/22/12 | Drew Brees (63–40–462–2 INTs–4 TDs) vs. New Orleans – NFC–D; Eli Manning (58–32–316–0 INTs–2 |
| | | TDs) vs. New York Giants – NFC–C |

Individual with Four-or-More Touchdown Passes

| By 49ers: | 12/16/12 | Colin Kaepernick (25–14–216–1 INT–4 TDs) at New England |
|--------------|----------|---|
| | 1/29/95 | Steve Young (36–24–325–0 INT–6 TDs) at San Diego – SB XXIX |
| By Opponent: | 12/20/14 | Philip Rivers (54–33–356–3 INTs–4 TDs) vs. San Diego |
| | 1/14/12 | Drew Brees (63–40–462–2 INTs–4 TDs) vs. New Orleans – NFC–D |

Individual with Three-or-More Touchdown Passes

| By 49ers: | 10/13/14 | Colin Kaepernick (36–22–343–0 INTs–3 TDs) at St. Louis |
|--------------|----------|--|
| - | 1/14/12 | Alex Smith (42–24–299–0 INTs–3 TDs) vs. New Orleans – NFC–D |
| By Opponent: | 10/11/15 | Eli Manning (54–41–441–1 INT–3 TDs) at New York Giants |
| | 2/3/13 | Joe Flacco (33–22–287–0 INTs–3 TDs) vs. Baltimore – SB XLVII |

Individual with 10-or-More Receptions

| By 49ers: | 9/21/14 | Michael Crabtree (10–80–1 TD) at Arizona |
|--------------|----------|---|
| | 1/6/96 | Jerry Rice (11–117) vs. Green Bay – NFC–D |
| By Opponent: | 12/20/14 | Eddie Royal (10–94–1 TD) vs. San Diego |
| | 1/20/13 | Julio Jones (11–182–2 TDs) at Atlanta – NFC–C |

Individual with 150-Yard Receiving Game

| 10/13/13 | Vernon Davis (8–180–2 TDs) vs. Arizona |
|----------|--|
| 1/14/12 | Vernon Davis (7–180–2 TDs) vs. New Orleans – NFC–D |
| 9/20/15 | Antonio Brown (9–195–1 TD) at Pittsburgh |
| 1/20/13 | Julio Jones (11–182–2 TDs) at Atlanta – NFC–C |
| | <i>1/14/12</i> 9/20/15 |

Individual with 100-Yard Receiving Game

| By 49ers: | 10/11/15 | Anguan Boldin (8–107–1 TD) at New York Giants |
|--------------|----------|---|
| - | 1/12/14 | Anguan Boldin (8–136) at Carolina – NFC–D |
| By Opponent: | 10/11/15 | Odell Beckham Jr. (7–121–1 TD) at New York Giants |
| | 1/19/14 | Doug Baldwin (6–106) at Seattle – NFC–C |

Two 100-Yard Receivers in the Same Game

| s (5–106) vs. Buffalo |
|-------------------------------------|
| is (6–104) vs. Baltimore – SB XLVII |
| ′–108–1 TD) vs. Green Bay |
| 7—100) at Atlanta — NFC—C |
| , |

OFFENSIVE TOTALS

| Consecutive 100 | -Yard Receiving | 1 Games | | | |
|-----------------------------|--|--|---|--|--|
| By 49ers: | 12/23/13–12/29/13 1/14/12 – 1/12/14 | | Michael Crabtree (5–102) vs. Atlanta; Anquan Boldin (9–149–1 TD) at Arizona Vernon Davis (7–180–2 TDs) vs. New Orleans – NFC–D; V. Davis (3–112–2 TDs) vs. New York Giants – NFC–C; Michael Crabtree (9–119–2 TDs) vs. Green Bay – NFC–D; Vernon Davis (5–106– 1 TD) at Atlanta –NFC–C; Michael Crabtree (5–109–1 TD) & Vernon Davis (6–104) vs. Baltimore – SB XLVII; Michael Crabtree (8–125) at Green Bay – NFC–WC; Anquan Boldin (8–136) at Carolina – NFC–D | | |
| By Opponent: | 9/20/15–9/2 <i>1/12/14–1/1</i> | | Antonio Brown (9–195–1 TD) at Pittsburgh; Larry Fitzgerald (9–134–2 TDs) at Arizona <i>Ted Ginn, Jr. (4–104) at Carolina – NFC–D; Doug Baldwin (6–106) at Seattle – NFC–C</i> | | |
| Pass Play of 80- | or–More Yards | | | | |
| By 49ers: | 10/13/14 | 80t, Coli | n Kaepernick to Brandon Lloyd at St. Louis | | |
| By Opponent: | 10/11/09 | 90t, Mat | t Ryan to Roddy White vs. Atlanta | | |
| Pass Play of 60- | or–More Yards | | | | |
| By 49ers: | 9/20/15 | | n Kaepernick to Torrey Smith at Pittsburgh | | |
| | 1/22/12 | | (Smith to Vernon Davis vs. New York Giants – NFC–C | | |
| By Opponent: | 11/27/14 <i>1/14/12</i> | | ell Wilson to Tony Moeaki vs. Seattle w Brees to Jimmy Graham vs. New Orleans – NFC–D | | |
| | | | | | |
| Pass Play of 40- | | 47.0.1 | | | |
| By 49ers: | 10/4/15 <i>1/12/14</i> | | n Kaepernick to Torrey Smith & 40, Colin Kaepernick to Quinton Patton vs. Green Bay In Kaepernick to Anguan Boldin at Carolina – NFC–D | | |
| By Opponent: | 10/11/15 | | lanning to Odell Beckham Jr. at New York Giants | | |
| by opponenti | 1/19/14 | | sell Wilson to Doug Baldwin at Seattle – NFC–C | | |
| Individual with T | hree_or_More 1 | Touchdown | Receptions | | |
| By 49ers: | 10/25/09 | | Davis (7–93–3 TDs) at Houston | | |
| | 1/29/95 | | Jerry Rice (10–149–3 TDs) at San Diego – SB XXIX | | |
| By Opponent: | 9/14/14 <i>1/5/03</i> | Brandon Marshall (5–48–3 TDs) vs. Chicago Amani Toomer (8–136–3 TDs) vs. New York Giants – NFC–WC | | | |
| | | | | | |
| Individual with T | wo–or–More To 9/7/14 | | | | |
| By 49ers: | 9/7/14 1/12/13 | | Davis (4–44–2 TDs) at Dallas Crahtree (9–119–2 TDs) vs. Green Bay – NEC–D | | |
| By Opponent: | 9/27/15 | <i>Michael Crabtree (9–119–2 TDs) vs. Green Bay – NFC–D</i> Larry Fitzgerald (9–134–2 TDs) at Arizona | | | |
| 2 11 | 1/20/13 | | nes (11–182–2 TDs) at Atlanta – NFC–D | | |
| Led Team in Both | h Rushing and R | eceiving Ya | ards in the Same Game | | |
| By 49ers: | 10/18/12 | | pre (16–131 rushing, 5–51 receiving) vs. Seattle | | |
| | 1/15/94 | - | atters (24–118 rushing, 5–46 receiving) vs. New York Giants – NFC–D | | |
| By Opponent: | 10/12/08 | Correll B | uckhalter (18–93–1 TD rushing, 7–85 receiving) vs. Philadelphia | | |
| 100–Yard Rushe | r & Receiver in t | the Same G | ame | | |
| By 49ers: | 10/13/13 | | ore (25–101) & Vernon Davis (8–180–2 TDs) vs. Arizona | | |
| Du One en ent | 2/3/13 | | ore (19–110–1 TD), Michael Crabtree (5–109–1 TD) & Vernon Davis (6–104) vs. Baltimore – SB XLVII | | |
| By Opponent: | 9/27/15 <i>1/19/14</i> | | hnson (22–110–2 TDs) & Larry Fitzgerald (9–134–2 TDs) at Arizona <i>vn Lynch (22–109–1 TD) & Doug Baldwin (6–106) at Seattle – NFC–C</i> | | |
| | | | | | |
| 100–Yard Rushe By 49ers: | r, 100–Yard Rec 10/7/12 | | – Yard Passer in the Same Game ore (14–106–1 TD), Michael Crabtree (6–113–1 TD), Vernon Davis (5–106) & Alex Smith (24–18– | | |
| Dy 49615. | 10/7/12 | | NTS-3 TDS) vs. Buffalo | | |
| | 2/3/13 | Frank Go | ore (19–110–1 TD), Michael Crabtree (5–109–1 TD), Vernon Davis (6–104) & Colin Kaepernick | | |
| By Opponent: | 0/07/15 | | -302–1 INT–1 TD) vs. Baltimore – SB XLVII heren (22, 110, 2 TDe) Lerry Eitzgereld (0, 124, 2 TDe) & Cereen Delmer (22, 20, 211, 1 INT, 2 TDe) et Arizone | | |
| ву орронени: | 9/27/15 <i>1/5/03</i> | | hnson (22–110–2 TDs), Larry Fitzgerald (9–134–2 TDs) & Carson Palmer (32–20–311–1 INT–2 TDs) at Arizona er (26–115–1 TD), Amani Toomer (8–136–3 TDs), & Kerry Collins (43–29–342–1 INT–4 TDs) vs. New | | |
| | 170/00 | | nts – NFC–WC | | |
| Individual with a | t l east Ane Ruc | hing and O | ne Receiving Touchdown in the Same Game | | |
| By 49ers: | 12/20/14 | | lington (3–12–1 TD rushing, 1–8–1 TD receiving) vs. San Diego | | |
| , | 1/29/95 | | atters (15–47–1 TD rushing, 3–61–2 TDs receiving) at San Diego – SB XXIX | | |
| By Opponent: | 9/15/13 | | vn Lynch (28–98–2 TDs rushing, 3–37–1 TD receiving) at Seattle | | |
| | 1/23/01 | Emmitt (| Smith (23_88_1 TD rushing 7_85_1 TD receiving) at Dallas – NFC_C | | |

By Opponent:9/15/13Marshawn Lynch (28–98–2 TDs rushing, 3–37–1 TD receiving) at Seattle1/23/94Emmitt Smith (23–88–1 TD rushing, 7–85–1 TD receiving) at Dallas – NFC–C

OFFENSIVE TOTALS

Individual with at Least One Rushing Touchdown and One Touchdown Pass in the Same Game

| By 49ers: | 12/20/14 | Colin Kaepernick (24–15–114–0 INTs–1 TD passing, 7–151–1 TD rushing) vs. San Diego |
|--------------|----------|---|
| | 1/12/14 | Colin Kaepernick (28–15–196–0 INTs–1 TD passing, 8–15–1 TD rushing) at Carolina – NFC–D |
| By Opponent: | 12/16/12 | Tom Brady (65–36–443–2 INTs–1 TD passing, 3–11–1 TD rushing) at New England |

No Turnovers

| By 49ers: | 10/11/15 | 49ers loss at New York Giants, 27–30 |
|--------------|----------|---|
| | 1/12/14 | 49ers win at Carolina, 23–10 – NFC–D |
| By Opponent: | 10/4/15 | Packers win vs. Green Bay, 17–3 |
| | 1/5/14 | Packers loss at Green Bay, 20–23 – NFC–WC |

Touchdown Scored on First Drive

| By 49ers: | 12/28/14 | 49ers win vs. Arizona, 20–17 |
|--------------|----------|---|
| - | 1/5/03 | 49ers win vs. New York Giants, 39–38 – NFC–WC |
| By Opponent: | 10/4/15 | Packers win vs. Green Bay, 17–3 |
| | 2/3/13 | Ravens win vs. Baltimore, 34–31 – SB XLVII |

DEFENSIVE TOTALS

Held Opponent Under 200 Net Yards of Total Offense

| By 49ers: | 11/2/14 | 49ers loss vs. St. Louis, 10–13 (193; 91 rushing, 102 passing) |
|--------------|---------|--|
| | 1/15/94 | 49ers win vs. New York Giants, 44–3 (194; 41 rushing, 153 passing) – NFC–D |
| By Opponent: | 10/4/15 | Packers win vs. Green Bay, 17–3 (196; 77 rushing, 119 passing) |
| | 1/4/97 | Packers win at Green Bay, 35–14 (196; 68 rushing, 128 passing) – NFC–D |

Held Opponent Under 300 Net Yards of Total Offense

| By 49ers: | 9/14/15 | 49ers win vs. Minnesota, 20–3 (248; 71 rushing, 177 passing) |
|--------------|---------|--|
| | 1/5/14 | 49ers win at Green Bay, 23–20 (281; 124 rushing, 157 passing) – NFC–WC |
| By Opponent: | 10/4/15 | Packers win vs. Green Bay, 17–3 (196; 77 rushing, 119 passing) |
| | 1/12/03 | Buccaneers win at Tampa Bay, 31–6 (228; 62 rushing, 166 passing) – NFC–D |

Held Opponent Under 50 Yards Rushing

| By 49ers: | 9/28/14 | 49ers win vs. Philadelphia, 26–21 (22) |
|--------------|---------|---|
| | 1/14/12 | 49ers win vs. New Orleans, 36–32 (37) – NFC–D |
| By Opponent: | 9/26/10 | Chiefs win at Kansas City, 31–10 (43) |
| | 1/11/98 | Packers win vs. Green Bay, 23–10 (33) – NFC–C |

Held Opponent Under 75 Yards Rushing

| By 49ers: | 9/14/15 | 49ers win vs. Minnesota, 20–3 (71) |
|--------------|----------|---|
| | 1/14/12 | 49ers win vs. New Orleans, 36–32 (37) – NFC–D |
| By Opponent: | 11/27/14 | Seahawks win vs. Seattle, 19–3 (64) |
| | 1/12/03 | Buccaneers win vs. Tampa Bay, 31–6 (62) – NFC–D |

Held Opponent Under 100 Yards Rushing

| By 49ers: | 10/11/15 | 49ers loss at New York Giants, 27–30 (84) |
|--------------|----------|---|
| | 1/12/14 | 49ers win at Carolina, 23–10 (93) – NFC–D |
| By Opponent: | 10/4/15 | Packers win vs. Green Bay, 17–3 (77) |
| | 1/12/03 | Buccaneers win vs. Tampa Bay, 31–6 (62) – NFC–D |

Held Opponent Under 100 Net Yards Passing

| By 49ers: | 11/23/14 | 49ers win vs. Washington, 17–13 (77) |
|--------------|----------|---|
| - | 1/4/97 | 49ers loss at Green Bay, 35–14 (71) – NFC–D |
| By Opponent: | 9/27/15 | Cardinals win at Arizona, 47–7 (53) |

Held Opponent Under 150 Net Yards Passing

| By 49ers: | 12/14/14 | 49ers loss at Seattle, 7–17 (138) |
|--------------|----------|--|
| | 1/4/97 | 49ers loss at Green Bay, 14–35 (71) – NFC–D |
| By Opponent: | 9/27/15 | Cardinals win at Arizona, 47–7 (53) |
| | 1/19/14 | Seahawks win at Seattle, 23–17 (147) – NFC–C |

Interception Return for a Touchdown

| By 49ers: | 12/20/14 | Antoine Bethea, 49 (QB Philip Rivers) vs. San Diego |
|--------------|----------|---|
| | 1/3/98 | Ken Norton, 23 (QB Randall Cunningham) vs. Minnesota – NFC–D |
| By Opponent: | 9/27/15 | Justin Bethel, 21 (QB Colin Kaepernick) & Tyrann Mathieu, 33 (QB Colin Kaepernick) at Arizona |
| | 1/12/13 | Sam Shields, 52 (QB Colin Kaepernick) vs. Green Bay – NFC–D |
| | | |

DEFENSIVE TOTALS

Individual with Three-or-More Interceptions

By 49ers: By O

Walt Harris (1-Andrew Walter, 2-Marcus Tuiasosopo) vs. Oakland s Rams

| 49ers: | 10/8/06 | Walt Harris (1-Andrew Walter, 2-Marcus Tuiasosopo) vs. Oa |
|-----------|----------|---|
| Opponent: | 11/20/77 | Bill Simpson (1–Scott Bull, 2–Jim Plunkett) vs. Los Angeles |

Individual with Two-or-More Interceptions

| By 49ers: | 11/16/14 | Chris Borland (2 – QB Eli Manning) at New York Giants |
|--------------|----------|---|
| | 1/15/95 | Eric Davis (2 – QB Troy Aikman) vs. Dallas – NFC–C |
| By Opponent: | 9/27/15 | Tyrann Mathieu (2 – QB Colin Kaepernick) at Arizona |
| | 1/9/99 | William White (2 – QB Steve Young) at Atlanta – NFC–D |
| | | |

Seven-or-More Sacks by Team

| By 49ers: | 1/3/10 | 49ers win at St. Louis, 28–6 (8) |
|--------------|---------|---|
| | 1/6/85 | 49ers win vs. Chicago, 23–0 (9) – NFC–C |
| By Opponent: | 11/2/14 | Rams win vs. St. Louis, 13-10 (8) |

Six-or-More Sacks by Team

| By 49ers: | 11/25/13 | 49ers win at Washington, 27–6 (6) |
|--------------|----------|--|
| | 1/22/12 | 49ers loss vs. New York Giants, 17–20 (OT) (6) – NFC–C |
| By Opponent: | 10/4/15 | Packers win vs. Green Bay, 17–3 (6) |

Five-or-More Sacks by Team

| By 49ers: | 9/14/15 | 49ers win vs. Minnesota, 20–3 (5) |
|--------------|---------|--|
| | 1/12/14 | 49ers win at Carolina, 23–10 (5) – NFC–D |
| By Opponent: | 10/4/15 | Packers win vs. Green Bay, 17–3 (6) |

Individual with Three-or-More Sacks

| By 49ers: | 11/19/12 | Aldon Smith (5.5 of QB Jason Campbell) vs. Chicago |
|--------------|----------|--|
| | 1/9/93 | Pierce Holt (3.0 of QB Mark Rypien) vs. Washington – NFC–D |
| By Opponent: | 10/18/14 | Demarcus Ware (3.0 of QB Colin Kaepernick) at Denver |
| | 1/17/93 | Tony Casillas (3.0 of QB Steve Young) vs. Dallas – NFC–C |

Individual with Two-or-More Sacks

| By 49ers: | 12/14/14 | Tank Carradine (2.0 of QB Russell Wilson) at Seattle |
|--------------|----------|---|
| | 1/19/14 | Aldon Smith (2.0 of QB Russell Wilson) at Seattle – NFC–C |
| By Opponent: | 10/11/15 | Damontre Moore (2.0 of QB Colin Kaepernick) at New York Giants |
| | 2/3/13 | Paul Kruger (2.0 of QB Colin Kaepernick) vs. Baltimore – SB XLVII |

Fumble Recovered for Touchdown

| 9/7/14 | Chris Culliver recovered a Demarco Murray fumble and returned it 35 yards at Dallas |
|----------|---|
| 12/26/71 | Bob Hoskins recovered a Bruce Gossett fumble in end zone vs. Washington – NFC–D |
| 12/20/14 | Corey Liuget recovered a Colin Kaepernick fumble in the end zone vs. San Diego |
| 1/4/97 | Antonio Freeman recovered an Edgar Bennet fumble in end zone at Green Bay – NFC–D |
| | <i>12/26/71</i> 12/20/14 |

SPECIAL TEAMS TOTALS

Kickoff Return for a Touchdown

| By 49ers: | 9/11/11 | Ted Ginn Jr., 102 yards vs. Seattle |
|--------------|----------|--|
| | 1/11/98 | Chuck Levy, 95 yards vs. Green Bay – NFC–C |
| By Opponent: | 12/12/10 | Leon Washington, 92 yards vs. Seattle |
| | 2/3/13 | Jacoby Jones, 108 yards vs. Baltimore – SB XLVII |

Kickoff Return for a Touchdown on the Opening Kickoff

| By 49ers: | 11/10/08 | Allen Rossum, 104 yards at Arizona |
|--------------|----------------|---|
| | 12/23/72 | Vic Washington, 97 yards vs. Dallas – NFC–D |
| By Opponent: | (could not fin | d an instance when it occurred) |

Punt Return for a Touchdown

| By 49ers: | 9/11/11 | Ted Ginn Jr., 55 yards vs. Seattle |
|--------------|---------|---|
| By Opponent: | 9/28/14 | Darren Sproles, 82 yards vs. Philadelphia |
| | 1/4/97 | Desmond Howard, 71 yards at Green Bay – NFC–D |

SPECIAL TEAMS TOTALS

Blocked Punt Recovered for Touchdown By 49ers: 10/3/10 Taylo

9/28/14

By 49ers: By Opponent: Taylor Mays recovered Michael Koenen's punt (blocked by Dominique Zeigler) in the end zone at Atlanta Brad Smith recovered Andy Lee's punt (blocked by Trey Burton) in the end zone vs. Philadelphia

| Blocked Punt | | |
|---------------------------|-----------------|--|
| By 49ers: | 9/14/14 | Aaron Lynch blocked Patrick O'Donnell's punt vs. Chicago |
| - | 1/6/90 | Spencer Tillman blocked Bucky Scribner's punt vs. Minnesota – NFC–D |
| By Opponent: | 9/28/14 | Trey Burton blocked Andy Lee's punt vs. Philadelphia |
| | 12/16/71 | Jon Jaqua blocked Steve Spurrier's punt vs. Washington – NFC–D |
| Blocked PAT | | |
| By 49ers: | 12/14/09 | Ray McDonald blocked a PAT attempt by Neil Rackers vs. Arizona |
| By Opponent: | 11/2/03 | Tyoka Jackson blocked a PAT attempt by Todd Peterson vs. St. Louis |
| | | |
| Missed (not blocke | | |
| By 49ers: | 10/12/03 | Owen Pochman at Seattle |
| By Opponent: | 9/20/15 | Josh Scobee at Pittsburgh |
| Blocked Field Goal | | |
| By 49ers: | 10/14/12 | Tarell Brown blocked a 40–yard attempt by Lawrence Tynes vs. New York Giants |
| By Opponent: | 9/14/15 | Andrew Sendejo blocked a 28-yard attempt by Phil Dawson vs. Minnesota |
| Blocked Field Goal | roturned for a | τη |
| By 49ers: | 9/27/09 | Nate Clements, 59–yard return after Ray McDonald blocked a 44–yard attempt by Ryan Longwell at |
| Dy 43013. | 5/21/05 | Manesota |
| By Opponent: | 12/23/12 | Richard Sherman, 90–yard return after Red Bryant blocked a 21–yard attempt by David Akers at Seattle |
| | | |
| Individual with Five | | |
| By 49ers: | 10/5/14 | Phil Dawson (5–5) vs. Kansas City |
| By Opponent: | 10/2/05 | Neil Rackers (6–6) at Arizona |
| | 1/20/91 | Matt Bahr (5–6) vs. New York Giants – NFC–C |
| Individual with Fou | Ir-or-More Fiel | ld Goals |
| By 49ers: | 10/5/14 | Phil Dawson (5–5) vs. Kansas City |
| 5 | 1/24/82 | Ray Wersching (4–4) at Cincinnati – SB XVI |
| By Opponent: | 11/27/14 | Steven Hauschka (4-4) vs. Seattle |
| | 1/20/91 | Matt Bahr (5–6) vs. New York Giants – NFC–C |
| Individual with Thr | ee_or_More Fi | ald Goals |
| By 49ers: | 11/16/14 | Phil Dawson (3–3) at New York |
| by 40010. | 1/12/14 | Phil Dawson (3–3) at Carolina – NFC–D |
| By Opponent: | 10/11/15 | Josh Brown (3–3) at New York Giants |
| by opponenti | 1/19/14 | Steven Hauschka (3–3) at Seattle – NFC–C |
| Our sector On 11 | | |
| Successful Onsides | | David Alexa Liele resourced by 40are Delania Walker ve New York Ciente (and a) |
| By 49ers: | 11/13/11 | David Akers kick recovered by 49ers Delanie Walker vs. New York Giants (2nd Q) |
| By Opponent: | 11/16/14 | Josh Brown kick recovered by Giants Mark Herzlich at New York Giants (3rd Q) |
| E. 1. 1. 0 1 | | |

Failed Onsides Kick Attempt

| By 49ers: | 11/8/09 | Joe Nedney kick recovered by Gerald McRath vs. Tennessee (4th Q) |
|--------------|----------|---|
| By Opponent: | 10/13/14 | Johnny Hekker kick recovered by Stevie Johnson at St. Louis (4th Q) |
| | 1/12/13 | Mason Crosby kick recovered by Delanie Walker vs. Green Bay (4th Q) – NFC–D |



KENNETH ACKER

ŴЛ

195

COLLEGE 🎢 👘

СВ

SOUTHERN METHODIST

BORN 2.6.92 // PORTLAND, OR // GRANT HS, PORTLAND, OR 2ND YEAR // ACQUIRED D-6 IN '14

2015 HIGHLIGHTS

- Made his NFL debut and first career start vs. Min. (9/14).
- Registered a career-high 9 tackles and the first INT and PD of his career at Arz. (9/27), picking off Cardinals QB Carson Palmer late in the first half.

6-0

GOLDMINE

- Like many other members on the 49ers roster, Acker's body features meaningful tattoos. One of them in particular is very important to him. "The one of myself and my deceased brother [Karlos]. He watches over me as my guardian angel. It says playing for two, his eyes watch over me."
- Acker enjoyed a tremendously successful high school athletic career. A versatile athlete on the football field, Acker spent time lined up at quarterback, slot receiver, outside receiver, cornerback, punt returner, kick returner and kicker. He was named both Offensive and Defensive Player of the Year twice at Grant High School (2008 and 2009), while also returning 11 kick and punt returns for TDs in his senior season alone.

ACKER'S GOLDEN NUGGETS

- Prior to WrestleMania 31 held at Levi's[®] Stadium, joined 49ers teammates and WWE Superstars in visiting the Ronald Mc-Donald House at Stanford. The 49ers players served ice cream, played games with kids, did arts and crafts and threw the football around.
- Earned all-state recognition at both defensive back and quarterback in high school.

ACKER'S GAME-BY-GAME

| 2015 | | | | | | | | | | | | | | |
|--------|--------|-----|-----|-----|-----|-----|-----|-----|-----|-----|----|----|----|------------|
| Date | Орр | W/L | P/S | Tot | Sol | Ast | Sk | Yds | Int | Yds | PD | FF | FR | <u>Yds</u> |
| Sep 14 | Min | W | 1/1 | 6 | 4 | 2 | 0.0 | 0.0 | 0 | 0 | 0 | 0 | 0 | 0 |
| Sep 20 | at Pit | L | 1/1 | 5 | 4 | 1 | 0.0 | 0.0 | 0 | 0 | 0 | 0 | 0 | 0 |
| Sep 27 | at Arz | L | 1/1 | 9 | 9 | 0 | 0.0 | 0.0 | 1 | 0 | 1 | 0 | 0 | 0 |
| Oct 4 | GB | L | 1/1 | 5 | 4 | 1 | 0.0 | 0.0 | 0 | 0 | 0 | 0 | 0 | 0 |
| Oct 11 | at NYG | L | 1/1 | 3 | 3 | 0 | 0.0 | 0.0 | 0 | 0 | 1 | 0 | 0 | 0 |
| Oct 18 | Bal | | | | | | | | | | | | | |
| Oct 22 | Sea | | | | | | | | | | | | | |
| Nov 1 | at StL | | | | | | | | | | | | | |
| Nov 8 | Atl | | | | | | | | | | | | | |
| Nov 22 | at Sea | | | | | | | | | | | | | |
| Nov 29 | Arz | | | | | | | | | | | | | |
| Dec 6 | at Chi | | | | | | | | | | | | | |
| Dec 13 | at Cle | | | | | | | | | | | | | |
| Dec 20 | Cin | | | | | | | | | | | | | |
| Dec 27 | at Det | | | | | | | | | | | | | |
| Jan 3 | StL | | | | | | | | | | | | | |
| TOTALS | | | 5/5 | 28 | 24 | 4 | 0.0 | 0.0 | 1 | 0 | 2 | 0 | 0 | 0 |

ACKER'S CAREER STATISTICS

| | | | | | TACKLES | | | INTERCEPTIONS FUMBLES | | | | | | | | |
|--------|------|-----------|-----------|------------|------------|------------|--------------|-----------------------|-----|------------|-----------|-----------|-----------|-----------|----|------------|
| YEAR | TEAM | <u>GP</u> | <u>GS</u> | <u>T0T</u> | <u>SOL</u> | <u>AST</u> | SACKS | <u>YDS</u> | INT | <u>YDS</u> | <u>LG</u> | <u>TD</u> | <u>PD</u> | <u>FF</u> | FR | <u>YDS</u> |
| 2014 | SF | _ | _ | - | INJU | JRED RES | SERVE (Foot) | - | - | _ | - | - | - | - | _ | _ |
| 2015 | SF | 5 | 5 | 28 | 24 | 4 | 0.0 | 0.0 | 1 | 0 | 0 | 0 | 2 | 0 | 0 | 0 |
| TOTALS | | 5 | 5 | 28 | 24 | 4 | 0.0 | 0.0 | 1 | 0 | 0 | 0 | 2 | 0 | 0 | 0 |

Milestones:

NFL Debut: vs. Min. (9/14/15); First Start: vs. Min. (9/14/15); First INT: at Arz. (9/27/15 - QB Carson Palmer).

ACKER'S CAREER HIGHS

Total Tackles: 9 at Arz. (9/27/15) **Solo:** 9 at Arz. (9/27/15) **Assists:** 2 vs. Min. (9/14/15) Passes Defensed: 1 (2 Times) Last at NYG (10/11/15) Interceptions: 1 at Arz. (9/27/15)

ACKER'S TRANSACTIONS

Originally a 6th-round (180th overall) draft choice by SF in 2014...Placed on the Injured Reserve List on 8/30/14.



BUSTA ANDERSON

ŴТ

246

COLLEGE

TE

SOUTH CAROLINA

BORN 10.2.92 // POWDER SPRINGS, GA // McEACHERN HS, POWDER SPRINGS, GA ROOKIE // ACQUIRED D-7B IN '15

GOLDMINE

 During his time at South Carolina, Anderson developed a close relationship with college quarterback and current teammate Dylan Thompson. The two bonded as freshman, both fighting their way up the depth chart. Before Anderson's triceps surgery in 2014, Thompson showed up at 5:00 a.m. to wish him well at the hospital.

6-4

COLLEGE

Played in 48 games (19 starts) and registered 61 recepts. for 954 yds. and 9 TDs. As a senior, played in 10 games (6 starts) and notched 22 recepts. for 260 yds. and 1 TD. In 2013, played in 12 games (9 starts) and had 17 recepts. for 235 yds. As a sophomore, played in 13 games (2 starts) and tallied 14 recepts. for 271 yds. and 5 TDs. In 2011, played in 13 games (2 starts) and recorded 8 recepts. for 188 yds. and 3 TDs.

PERSONAL

- Majored in retail management.
- Attended McEachern (Powder Springs, GA) and had 38 recepts. and 6 TDs as a senior.
- Also played basketball and helped his team to the state 5A quarterfinals as a junior in high school.

ANDERSON'S GOLDEN NUGGETS

- After his pro football career, he wants to go into business for himself by starting a men's clothing store after earning a degree in retail management at the University of South Carolina.
- Born Rory Anderson after his father, he was given the nickname 'Busta' by his mother. "A lot of people back home don't even know my real name," said Anderson. "Everybody knows me as "Busta" back home."

INJURY REPORT

2015: Placed on the Injured Reserve List on 9/5 with an ankle injury.

ANDERSON'S TRANSACTIONS

Originally the second of two 7th-round (254th overall) draft choices by SF in 2015...Placed on the Injured Reserve List on 9/5/15.



DRES ANDERSON

ŴТ

190

COLLEGE 🎽 📜

UTAH



BORN 7.20.92 // RIVERSIDE, CA // JOHN W. NORTH HS, RIVERSIDE, CA ROOKIE // ACQUIRED FA IN '15

GOLDMINE

His father, Flipper, played WR in the NFL from 1988-97 for the Denver Broncos, Washington Redskins, Indianapolis Colts and Los Angeles Rams and currently holds the NFL record for receiving yards in a game with 336. His uncle, Paco Craig, played one season for the Detroit Lions in 1988.

6-2

COLLEGE

Finished his career ranked fifth in Utah school history with 2,077 rec. yds. In 2014, earned honorable mention Academic All-Pac 12 honors. Started all seven games in which he appeared and recorded 22 recepts. for 355 yds. and 4 TDs. As a junior, named honorable mention All-Pac-12 and Academic All-Pac-12. Played in 12 games and registered 53 recepts. for 1,002 yds. and 7 TDs. In 2012, earned honorable mention Academic All-Pac 12 honors. Played 12 games and led the Utes with 36 recepts. for 365 yds. As a freshman, named honorable mention Academic All-Pac 12. Appeared in all 13 games, finishing second on the team in recepts. (23), receiving yds. (355) and TDs (3).

ANDERSON'S GOLDEN NUGGETS

- Finished his college career ranked fifth in Utah school history with 2,077 receiving yards.
- Son of former NFL WR Flipper Anderson, who currently holds the NFL record for receiving yards in a game with 336.

PERSONAL

- Majored in communications.
- Attended John W. North (Riverside, CA) HS, where he help lead his team to the CIF Division II football championship, as a junior.
- Born Dres Anderson (7/20/92) in Riverside, CA.

INJURY REPORT

2015: Placed on the Injured Reserve List on 8/31 with a knee injury.

ANDERSON'S TRANSACTIONS

Originally signed by SF as an undrafted free agent on 5/5/15...Placed on the Injured Reserve List on 8/31/15.



ARIK ARMSTEAD

292

COLLEGE

0

0

0

OREGON

BORN 11.15.94 // SACRAMENTO, CA // PLEASANT GROVE HS, ELK GROVE, CA **ROOKIE // ACQUIRED D-1 IN '15**

2015 HIGHLIGHTS

- Made his NFL debut vs. Min (9/14).
- Registered 3 tackles and the first sack of his NFL career at Arz. (9/27), bringing down QB Carson Palmer for a 4-yd. loss.

6-7

GOLDMINE

- · Armstead's brother, Armond, was forced to retire before ever playing a down in the NFL. After playing collegiately at USC, Armond became an All-Star for the Toronto Argonauts of the Canadian Football League, helping the team win the league's 100th Grey Cup. He went on to sign with the New England Patriots in 2013, but medical issues forced him to hang up his cleats. "The biggest thing he has told me through this process is, 'at the end of the day, it's just football.' Having a brother who played at this level makes everything less overwhelming."
- If Armstead wasn't in the NFL, he would be playing basketball. He was a three-year starter in basketball at Pleasant Grove High School in Sacramento and played two years at the University of Oregon before focusing solely on football for the 2014 season. He entered his high school senior season listed as the number three prospect in NorCalPrep.com's Top 40 rankings for the class of 2012. "A big part of the recruiting pitch from Oregon was they were going to let me play two sports. We only lost 5 games during my time there. I wanted to go somewhere with the chance to win and be a part of something special."
- For Armstead, the NFL Draft process was a whirlwind tour. He went straight from the National Championship Game to San Diego to prepare for the NFL Combine and then to Sacramento for the Draft itself. However, his favorite part of the process was being drafted by a team so close to his hometown. "It's a dream come true. I'm blessed to be in this situation. Not a lot of other people are that close to home. Being able to play home games in front of my family is perfect for me."

ARMSTEAD'S GOLDEN NUGGETS

- Lists his parents, Gus and Christa, as the most influential people in his life. He also gives credit to his grandfather, Willie B. Armstead, an Air Force veteran, for instilling the value of integrity that his parents have passed along to him. "A lot of things he instilled in my dad have carried down to me. Having a family member who is more courageous than you can imagine and who served his country is a huge honor."
- Played both basketball and football at Oregon before focusing only on football in 2014.

ARMSTEAD'S GAME-BY-GAME 2015 Date W/L P/S Tot Sol Ast Sk Yds | Int Yds PD | FF FR Yds Opp Min 0.0 0.0 0 Sep 14 W 1/00 0 0 0 0 0 0 Sep 20 at Pit 1/0 0 0 0 0.0 0.0 0 0 0 0 0 L 3 0 1.0 4.0 0 0 0 0 0 Sep 27 at Arz Т 1/0 3 Oct 4 GB 1/0 2 1 0.0 0.0 0 0 0 0 0 0 L 1 at NYG L 1/00 0 0 0.0 0.0 0 0 0 0 Oct 11 0 0 Ral Sea at StL Atl at Sea Arz

1 1.0 4.0 0

0

0 0 0 0

Oct 18 Oct 22 Nov 1 Nov 8 Nov 22 Nov 29 Dec 6 at Chi Dec 13 at Cle Dec 20 Cin Dec 27 at Det Jan 3 StL

TOTALS

| | | | | | | ARMS | read's | CAREE | R STA | TISTIC | CS | | | | | |
|-------------|-------------|-----------|-----------|------------|------------|------------|---------------------|------------|-------|------------|----|-----------|-----------|-----------|-----------|------------|
| | | | | | TACKLES | 1 | INTERCEPTIONS FUMBL | | | | | | UMBLES | 5 | | |
| YEAR | TEAM | <u>GP</u> | <u>GS</u> | <u>T0T</u> | <u>SOL</u> | <u>AST</u> | SACKS | YDS | INT | YDS | LG | <u>TD</u> | <u>PD</u> | <u>FF</u> | <u>FR</u> | <u>YDS</u> |
| 2015 | SF | 5 | 0 | 5 | 4 | 1 | 1.0 | 4.0 | 0 | 0 | - | 0 | 0 | 0 | 0 | 0 |
| TOTALS | | 5 | 0 | 5 | 4 | 1 | 1.0 | 4.0 | 0 | 0 | - | 0 | 0 | 0 | 0 | 0 |

Milestones:

NFL Debut: vs. Min. (9/14/15); First Sack: at Arz. (9/27/15 – QB Carson Palmer)

ARMSTEAD'S CAREER HIGHS

Total Tackles: 3 at Arz. (9/27/15) Solo: 3 at Arz. (9/27/15)

Assists: 1 vs. GB (10/4/15) Sacks: 1.0 at Arz. (9/27/15)

5/0

5 4

ARMSTEAD'S TRANSACTIONS

Originally a 1st-round (17th overall) draft choice by SF in 2015.



BLAKE BELL

6-6

ŴЛ

252

COLLEGE

OKLAHOMA



BORN 8.7.91 // WICHITA, KS // BISHOP CARROLL HS, WICHITA, KS ROOKIE // ACQUIRED D-4A IN '15

2015 HIGHLIGHTS

- Made his NFL debut vs. Min (9/14).
- Recorded the first reception of his NFL career, hauling in an 11-yd. pass from QB Colin Kaepernick at Pit. (9/20).

GOLDMINE

- After a deadly tornado swept through the Oklahoma city suburb of Moore, OK in 2013, Bell used social media to spread the word about housing spaces and volunteered at a local church, passing out food and drinks to those affected by the tornado.
- Blake earned the nickname the "BellDozer" after starring in packages specifically designed for his ability to produce in goal-line and short-yardage situations.
- Bell was selected by the Detroit Tigers in the 43rd round (1,303rd overall) in the 2010 Major League Baseball Draft. Bell joins QB Colin Kaepernick and fellow 2015 NFL Draft pick WR DeAndre Smelter as one of three players on the current roster to be drafted in both the NFL and MLB.
- Named the Bob Kalsu Award winner for the University of Oklahoma football team as a senior in 2014. Kalsu was an All-American offensive tackle in 1967 who courageously gave his life in 1970 serving the U.S. Army. The award is bestowed annually upon the player who "personifies Kalsu's spirit of leadership, serving as a motivator and role model for his teammates."

BELL'S GOLDEN NUGGETS

- Converted from quarterback to tight end before his senior season at Oklahoma.
- Football runs in his family, as his father, Mark, played TE/DE in the NFL from 1979-84 and his uncle, Mike, was the 2nd overall selection in the 1979 NFL Draft and played 12 seasons with the Kansas City Chiefs.
- Earned the nickname the "BellDozer" in college after being featured in packages specifically designed for his ability to produce in goal-line and short-yardage situations.
- Joins QB Colin Kaepernick and fellow 2015 NFL Draft selection, WR DeAndre Smelter, as one of three players on the current roster to be drafted in both the NFL and MLB.

BELL'S GAME-BY-GAME

| 2015 Date | Opp | W/L | P/S | Rec | Yds | Avg | Lg | TD |
|--------------|--------|-----|-----|-----|-----|------|----|----|
| Sep 14 | Min | W | 1/0 | 0 | 0 | 0.0 | 0 | 0 |
| | at Pit | L | 1/0 | 1 | 11 | 11.0 | 11 | 0 |
| Sep 27 | at Arz | L | 1/0 | 1 | 0 | 0.0 | 0 | 0 |
| Oct 4 | GB | L | 1/0 | 0 | 0 | 0.0 | 0 | 0 |
| Oct 11 | at NYG | L | 1/1 | 1 | 6 | 6.0 | 6 | 0 |
| Oct 18 | Bal | | | | | | | |
| Oct 22 | Sea | | | | | | | |
| Nov 1 | at StL | | | | | | | |
| Nov 8 | Atl | | | | | | | |
| Nov 22 | at Sea | | | | | | | |
| Nov 29 | Arz | | | | | | | |
| Dec 6 | at Chi | | | | | | | |
| Dec 13 | at Cle | | | | | | | |
| Dec 20 | Cin | | | | | | | |
| Den 27 | at Det | | | | | | | |
| Jan 3 | StL | | | | | | | |
| TOTALS | | | 5/0 | 3 | 17 | 5.7 | 11 | 0 |
| | | | | | | | | |

| | | | | | BELL'S | CAREE | R STAT | ISTICS | | | | | |
|-------------------|------|-----------|-----------|----|------------|-------|-----------|-----------|------------|------------|-----|----|-----------|
| RECEIVING RUSHING | | | | | | | | | | | | | |
| YEAR | TEAM | <u>GP</u> | <u>GS</u> | NO | <u>YDS</u> | AVG | <u>LG</u> | <u>TD</u> | <u>ATT</u> | <u>YDS</u> | AVG | LG | <u>TD</u> |
| 2015 | SF | 5 | 1 | 3 | 17 | 5.7 | 11 | 0 | 0 | 0 | _ | - | 0 |
| TOTALS | | 5 | 1 | 3 | 17 | 5.7 | 11 | 0 | 0 | 0 | - | - | 0 |

Milestones:

NFL Debut: vs. Min. (9/14/15); First Recept.: at Pit. (9/20/15 - 11-yd. pass from QB Colin Kaepernick); First Start: at NYG (10/27/15);

BELL'S CAREER HIGHS

 $\begin{array}{l} \textbf{Receptions: 1 (3 Times) Last} - at NYG (10/11/15) \\ \textbf{Receiving Yards: 11 at Pit. (9/20/15)} \end{array}$

Long Reception: 11 at Pit. (9/20/15)

BELL'S TRANSACTIONS

Originally the first of three 4th-round (117th overall) draft choices by SF in 2015.



NICK BELLORE

ŴТ

250

. COLLEGE 🎽 🏢



CENTRAL MICHIGAN

BORN 5.12.89 // WHITEFISH BAY, WI // WHITEFISH BAY HS, WHITEFISH BAY, WI 5TH YEAR // ACQUIRED FA IN '15

CAREER HIGHLIGHTS

 Has appeared in all 64 games throughout his 4-year career (2011-14).

6-1

- As a member of the New York Jets, led the team in special teams tackles in each of his first 3 seasons [2011 (31), 2012 (17), 2013 (27)] and finished 2nd on the team in 2014 (15).
- Registered his first career recept. vs. Ind. (10/14/12) on a 23-yd. fake punt pass by former Jets QB Tim Tebow.

GOLDMINE

- As a member of the New York Jets, Bellore hosted 'Jets Huddle' on CBS2 in New York. On the show, he would act as host and ask fansubmitted questions to his teammates. "I enjoy talking about football and even more so learning more about my teammates and the fun stuff they might be involved with off the field. And that's what the show's goal is, to show people a different side of things besides the X's and O's."
- With the Jets, Bellore lived with then teammate and lockermate K Nick Folk and his family. He served as the family's "Manny," helping the Folk's raise their twin boys by playing with them, cooking meals and changing diapers.

BELLORE'S GOLDEN NUGGETS

- Has made his name as a special teams ace, recording 90 tackles on special teams over the last four seasons with the New York Jets.
- Earned First-Team All-MAC recognition as a senior at Central Michigan.
- Enjoys spending time with his dog, a husky named Mya, playing golf and ice hockey in the offseason back home in Wisconsin.

BELLORE'S GAME-BY-GAME

| 2015 | | | | | | | | | | | | | | |
|--------|--------|-----|-----|-----|-----|-----|-----|-----|-----|-----|----|----|----|------------|
| Date | Орр | W/L | P/S | Tot | Sol | Ast | Sk | Yds | Int | Yds | PD | FF | FR | <u>Yds</u> |
| Sep 14 | Min | W | 1/0 | 0 | 0 | 0 | 0.0 | 0.0 | 0 | 0 | 0 | 0 | 0 | 0 |
| Sep 20 | at Pit | L | 1/0 | 0 | 0 | 0 | 0.0 | 0.0 | 0 | 0 | 0 | 0 | 0 | 0 |
| Sep 27 | at Arz | L | 1/0 | 0 | 0 | 0 | 0.0 | 0.0 | 0 | 0 | 0 | 0 | 0 | 0 |
| Oct 4 | GB | L | 1/0 | 0 | 0 | 0 | 0.0 | 0.0 | 0 | 0 | 0 | 0 | 0 | 0 |
| Oct 11 | at NYG | L | 1/0 | 0 | 0 | 0 | 0.0 | 0.0 | 0 | 0 | 0 | 0 | 0 | 0 |
| Oct 18 | Bal | | | | | | | | | | | | | |
| Oct 22 | Sea | | | | | | | | | | | | | |
| Nov 1 | at StL | | | | | | | | | | | | | |
| Nov 8 | Atl | | | | | | | | | | | | | |
| Nov 22 | at Sea | | | | | | | | | | | | | |
| Nov 29 | Arz | | | | | | | | | | | | | |
| Dec 6 | at Chi | | | | | | | | | | | | | |
| Dec 13 | at Cle | | | | | | | | | | | | | |
| Dec 20 | Cin | | | | | | | | | | | | | |
| Dec 27 | at Det | | | | | | | | | | | | | |
| Jan 3 | StL | | | | | | | | | | | | | |
| TOTALS | | | 5/0 | 0 | 0 | 0 | 0.0 | 0.0 | 0 | 0 | 0 | 0 | 0 | 0 |

Special Teams Tackles – 5

BELLORE'S CAREER STATISTICS

| | TACKLES | | | | | | | INTERCEPTIONS | | | | | FUMBLES | | | |
|--------|---------|-----------|-----------|-----|------------|------------|--------------|---------------|-----|-----|----|-----------|---------|----|----|------------|
| YEAR | TEAM | GP | <u>GS</u> | TOT | <u>SOL</u> | <u>AST</u> | SACKS | YDS | INT | YDS | LG | <u>TD</u> | PD | FF | FR | <u>YDS</u> |
| 2011 | NYJ | 16 | 0 | 2 | 1 | 1 | 0.0 | 0.0 | 0 | 0 | - | 0 | 0 | 0 | 0 | 0 |
| 2012 | NYJ | 16 | 0 | 0 | 0 | 0 | 0.0 | 0.0 | 0 | 0 | _ | 0 | 0 | 0 | 0 | 0 |
| 2013 | NYJ | 16 | 0 | 0 | 0 | 0 | 0.0 | 0.0 | 0 | 0 | - | 0 | 0 | 0 | 0 | 0 |
| 2014 | NYJ | 16 | 0 | 1 | 0 | 1 | 0.0 | 0.0 | 0 | 0 | _ | 0 | 0 | 0 | 0 | 0 |
| 2015 | SF | 5 | 0 | 0 | 0 | 0 | 0.0 | 0.0 | 0 | 0 | - | 0 | 0 | 0 | 0 | 0 |
| TOTALS | | 69 | 0 | 3 | 1 | 2 | 0.0 | 0.0 | 0 | 0 | - | 0 | 0 | 0 | 0 | 0 |

Additional Statistics:

Special Teams Tackles – 95: 2011 (31); 2012 (17); 2013 (27); 2014 (15); 2015 (5) **Receptions – 1:** 2012 (1) [23–yd. fake punt pass from QB Tim Tebow vs. Ind. (10/14)] **Own Fumble Recoveries – 1:** 1 in 2015

Milestones:

NFL Debut: vs. Dal. (9/11/11)

BELLORE'S CAREER HIGHS

Total Tackles: 2 vs. KC (12/11/11) **Solo:** 1 vs. KC (12/11/11) Assists: 1 (2 times) Last at SD (10/5/14)

BELLORE'S TRANSACTIONS

Originally signed by NYJ as an undrafted rookie FA on 7/27/11...As a restricted free agent, re-signed with NYJ to a one-year contract on 3/31/14...Signed a two-year contract with SF on 4/3/15.



NTOINE BETHEA

ŴТ

COLLEGE



5-11 206

HOWARD

BORN 7.27.84 // NEWPORT NEWS, VA // DENBIGH HS, NEWPORT NEWS, VA 10TH YEAR // ACQUIRED FA IN '14

AWARDS & HONORS

2007: AFC Pro Bowl

- 2009: AFC Pro Bowl
- 2012: Ed Block Courage Award Recipient
- 2013: Colts Man of the Year
- 2014: Bill Walsh Award, Pro Bowl, NFC Defensive Player of the Week (Week 4)

CAREER HIGHLIGHTS

- Has started all 144 games he's appeared in since PROBOWL 2006, including every game since the start of the 2008 season.
- According to TruMedia statistics, he has recorded the second tackles most (666) all active among defensive backs since 2006.
- Has recorded 100-ormore tackles in 8 of his 9 seasons.
- **MOST TACKLES IN THE NFL AMONG ACTIVE DBs SINCE 2006 Player Tackles** Antrel Rolle 1. 667 **Antoine Bethea** 666 2. 3. Eric Weddle 657 4. Donte Whitner 585
- 5. Roman Harper 578 *According to TruMedia Statistics

2015 HIGHLIGHTS

Recorded 8 tackles, 1.0 sack and one PD vs. Min. (9/14).



- Was inducted into the Mid-Eastern Athletic Conference (MEAC) Hall of Fame in February of 2015.
- Has started every game in which he has appeared in during his nine-year NFL career, a span that covers 143 games.
- Started the Antoine Bethea Safe Coverage Foundation in 2011, which provides access and resources for students to achieve their dreams of higher education.
- His Foundation facilitates annual youth football camps held in Virginia and Washington D.C.
- Went back to Howard University to complete his degree in administration of justice in May of 2011.
- In high school, Bethea lettered in his first love and favorite sport, basketball, where he earned all-area and all-conference honors as a senior at Denbigh HS in Newport News, VA.
- Has his own website, AntoineBethea.com, that features Safe Coverage Foundation information, upcoming events, AB41 gear and Bethea's personal blog.

BETHEA'S GAME-BY-GAME

| 2015 | | | | | | | | | | | | | | |
|--------|--------|-----|-----|-----|-----|-----|-----|------|-----|-----|----|----|----|------------|
| Date | Орр | W/L | P/S | Tot | Sol | Ast | Sk | Yds | Int | Yds | PD | FF | FR | <u>Yds</u> |
| Sep 14 | Min | W | 1/1 | 8 | 8 | 0 | 1.0 | 10.0 | 0 | 0 | 1 | 0 | 0 | 0 |
| Sep 20 | at Pit | L | 1/1 | 7 | 7 | 0 | 0.0 | 0.0 | 0 | 0 | 0 | 0 | 0 | 0 |
| Sep 27 | at Arz | L | 1/1 | 10 | 7 | 3 | 0.0 | 0.0 | 0 | 0 | 0 | 0 | 0 | 0 |
| Oct 4 | GB | L | 1/1 | 8 | 7 | 1 | 0.0 | 0.0 | 0 | 0 | 0 | 0 | 0 | 0 |
| 0ct 11 | at NYG | L | 1/1 | 11 | 6 | 5 | 0.0 | 0.0 | 0 | 0 | 1 | 0 | 0 | 0 |
| Oct 18 | Bal | | | | | | | | | | | | | |
| Oct 22 | Sea | | | | | | | | | | | | | |
| Nov 1 | at StL | | | | | | | | | | | | | |
| Nov 8 | Atl | | | | | | | | | | | | | |
| Nov 22 | at Sea | | | | | | | | | | | | | |
| Nov 29 | Arz | | | | | | | | | | | | | |
| Dec 6 | at Chi | | | | | | | | | | | | | |
| Dec 13 | at Cle | | | | | | | | | | | | | |
| Dec 20 | Cin | | | | | | | | | | | | | |
| Dec 27 | at Det | | | | | | | | | | | | | |
| Jan 3 | StL | | | | | | | | | | | | | |
| TOTALS | | | 5/5 | 44 | 35 | 9 | 1.0 | 10.0 | 0 | 0 | 2 | 0 | 0 | 0 |





GOLDMINE

 As the founder of the Safe Coverage Foundation in 2011, Bethea has made it a goal to help youth stay in school and receive a strong education. The foundation's mission statement reads, "The Antoine Bethea Safe Coverage Foundation is committed to providing access and



resources for students to achieve their dreams of a higher education. We believe providing exposure opportunities, enrichment experiences and the tools needed to succeed, we can change communities, one child at a time."

- Bethea spent July 4, 2015 on the athletic fields of his alma mater, Denbigh HS, VA, hosting his inaugural "Community Day" where local kids had a chance to enjoy some bounce houses, cotton candy, and participate in a kickball game with Bethea and other NFL players. "My message to the kids is that you can't do it without the community. I want to give back to my community and have everybody come out here and have a good time. This is just my way of showing them I appreciate them for their support."
- Bethea was inducted into the Mid-Eastern Athletic Conference (MEAC) Hall of Fame in February of 2015. The MEAC Hall of Fame highlights former student-athletes, coaches, university coaches and special contributors who have enriched the legacy of the conference since its inception in 1970.



Bethea has teamed up with PETA (People for the Ethical Treatment of Animals) to spread the message about a few of their different campaigns. One was the "Ink, Not Mink" movement, in which Antoine talked about his tattoo and said no to fur. Another was the "Don't Chain Dogs" campaign, where Bethea spoke about his love for dogs and how animals that are dependent on humans shouldn't be left alone and mistreated.

| | | | | | | BETH | IEA'S C | AREER | STATI | STICS | | | | | | |
|-------------|-------------|-----------|-----------|-------|------------|------------|--------------|------------|---------------|------------|------------|-----------|-----------|---------|----|------------|
| TACKLES | | | | | | | | | INTERCEPTIONS | | | | | FUMBLES | | |
| YEAR | TEAM | <u>GP</u> | <u>GS</u> | TOT | <u>SOL</u> | <u>AST</u> | SACKS | YDS | INT | YDS | <u>LG</u> | <u>TD</u> | <u>PD</u> | FF | FR | YDS |
| 2006 | IND | 14 | 14 | 105 | 64 | 41 | 0.0 | 0.0 | 1 | 38 | 38 | 0 | 5 | 0 | 0 | 0 |
| 2007 | IND | 13 | 13 | 95 | 47 | 48 | 0.0 | 0.0 | 4 | 47 | 30 | 0 | 8 | 0 | 0 | 0 |
| 2008 | IND | 16 | 16 | 126 | 83 | 43 | 0.0 | 0.0 | 2 | 0 | 0 | 0 | 4 | 0 | 1 | 0 |
| 2009 | IND | 16 | 16 | 120 | 75 | 45 | 0.0 | 0.0 | 4 | 19 | 19 | 0 | 5 | 2 | 1 | 0 |
| 2010 | IND | 16 | 16 | 106 | 77 | 29 | 0.5 | 1.0 | 1 | 31 | 31 | 0 | 5 | 1 | 0 | 0 |
| 2011 | IND | 16 | 16 | 139 | 80 | 59 | 0.0 | 0.0 | 0 | 0 | - | 0 | 7 | 2 | 1 | 0 |
| 2012 | IND | 16 | 16 | 123 | 83 | 40 | 2.0 | 8.0 | 0 | 0 | - | 0 | 7 | 0 | 0 | 0 |
| 2013 | IND | 16 | 16 | 110 | 80 | 30 | 1.0 | 12.0 | 2 | 48 | 46 | 0 | 6 | 0 | 1 | 0 |
| 2014 | SF | 16 | 16 | 121 | 85 | 36 | 1.0 | 5.0 | 4 | 71 | 49t | 1 | 10 | 1 | 0 | 0 |
| 2015 | SF | 5 | 5 | 44 | 35 | 9 | 1.0 | 10.0 | 0 | 0 | - | 0 | 2 | 0 | 0 | 0 |
| TOTALS | | 144 | 144 | 1,089 | 709 | 380 | 5.5 | 36.0 | 18 | 254 | 49t | 1 | 59 | 6 | 4 | 0 |

PLAYOFFS

| | | | | | TACKLES | | | | | 11 | ITERCEP | TIONS | | F | UMBLES | • |
|--------|------|-----------|-----------|------------|------------|-----|--------------|-----|-----|-----|----------------|-------|----|-----------|--------|------------|
| YEAR | TEAM | <u>GP</u> | <u>GS</u> | <u>T0T</u> | <u>SOL</u> | AST | SACKS | YDS | INT | YDS | LG | TD | PD | <u>FF</u> | FR | YDS |
| 2006 | IND | 4 | 4 | 18 | 17 | 1 | 0.0 | 0.0 | 2 | 16 | 16 | 0 | 4 | 0 | 0 | 0 |
| 2007 | IND | 1 | 1 | 7 | 4 | 3 | 0.0 | 0.0 | 0 | 0 | - | 0 | 0 | 0 | 0 | 0 |
| 2008 | IND | 1 | 1 | 5 | 3 | 2 | 0.0 | 0.0 | 1 | 36 | 36 | 0 | 1 | 0 | 0 | 0 |
| 2009 | IND | 3 | 3 | 12 | 11 | 1 | 0.0 | 0.0 | 1 | 0 | - | 0 | 2 | 0 | 0 | 0 |
| 2010 | IND | 1 | 1 | 7 | 7 | 0 | 0.0 | 0.0 | 0 | 0 | _ | 0 | 0 | 1 | 0 | 0 |
| 2012 | IND | 1 | 1 | 10 | 6 | 4 | 0.0 | 0.0 | 0 | 0 | _ | 0 | 0 | 0 | 0 | 0 |
| 2013 | IND | 2 | 2 | 16 | 11 | 5 | 0.0 | 0.0 | 0 | 0 | - | 0 | 2 | 0 | 0 | 0 |
| TOTALS | | 13 | 13 | 75 | 59 | 16 | 0.0 | 0.0 | 4 | 52 | 36 | 0 | 9 | 1 | 0 | 0 |

Additional Statistics:

Special Teams Tackles - 1: 2006 (1)

Milestones:

NFL Debut: at NYG (9/10/06); First Career Start: at NYG (9/10/06); First FR: vs. Det. (12/14/08 – RB Kevin Smith); First FF: at Ten. (10/11/09 – TE Alge Crumpler); First Sack: vs. SD (11/28/10 – QB Philip Rivers); First INT: at NE (11/5/06 – QB Tom Brady); First INT Returned for a TD: vs. SD (12/20/14 – QB Philip Rivers)

BETHEA'S CAREER HIGHS

Total Tackles: Regular Season -17 at Cin. (12/8/13); Postseason -11 vs. KC (1/4/14)

Solo: Regular Season – 11 at NO (11/17/13); Postseason – 7 (2 times) Last vs. KC (1/4/14)

Assists: Regular Season – 11 at Det. (10/16/11); Postseason – 7 (3 times) Last at Car. (1/12/14)

Passes Defensed: Regular Season - 3 at Car. (10/28/07); Postseason - 2 vs. Bal. (1/16/10)

Fumble Recoveries: 1 (4 times) Last vs. Den. (10/20/13)

Forced Fumbles: Regular Season – 1 (6 times) Last vs. Phi. (9/28/14);
Postseason – 1 vs. NYJ (1/8/11)
Sacks: Regular Season – 1.0 (3 times) Last vs. Hou. (12/15/13)
Interceptions: Regular Season – 1 (17 times) Last vs. SD (12/20/14);
Postseason – 1 (4 times) Last vs. Bal. (1/16/10)
Interception Yards: Regular Season – 49t vs. SD (12/20/14); Postseason – 36 at SD (1/3/09)
Long Interception Return: Regular Season – 46 vs. Jax. (12/29/13);
Postseason – 36 at SD (1/3/09)

BETHEA'S TRANSACTIONS

Originally drafted in the 6th round (207th overall) by Ind. in the 2006 NFL Draft...As a restricted free agent, re-signed with Ind. to a four-year contract on 6/11/10...Signed a four-year contract with SF on 3/11/14.



ANOUAN BOLDIN

220

6-1

COLLEGE

FLORIDA STATE



BORN 10.3.80 // PAHOKEE, FL // PAHOKEE HS, PAHOKEE, FL 13TH YEAR // ACQUIRED TR IN '13 - BAL

AWARDS & HONORS

- 2003: NFL Offensive Rookie of the Year, NFC Pro Bowl
- 2006: NFC Pro Bowl
- 2008: NFC Pro Bowl
- 2010: AFC Offensive Player of the Week (Week 3)
- 2013: Bill Walsh Award, NFC Offensive Player of the Week (Week 1)
- 2014: Blue Collar Player of the Year Offense



- Registered his first TD of 2015 and 71st of his career at HAWAIN Pit. (9/20), as he found the end zone on a 14-yd. pass from QB Colin Kaepernick. He finished the game with 6 recepts. for 60 yds. and 1 TD.
- Recorded the 2 recepts. for 16 yds. at Arz. (9/27), giving him 952 for his career and moving him past Andre Reed (951) for 13th alltime on the NFL career recepts. list.
- Registered 8 recepts. for 107 yds. and 1 TD at NYG (10/11). It marked his 37th career game with 100-or-more rec. yds. and first since 11/23/14 vs. Was. (137 yds.).

BOLDIN'S GOLDEN NUGGETS

- In 2014, he and his wife, Dionne, announced a \$1 million endowment to the Q81 Foundation for continued distribution of college scholarships. Additionally in 2014, The NFLPA awarded Boldin and his foundation \$100,000 for winning the prestigious Byron "Whizzer" White Award.
- Was named one of three finalists for the Walter Payton NFL Man of the Year Award in 2014. In 2015, he was a finalist for the ESPN Sports Humanitarian of the Year Award.
- Established the Anguan Boldin Foundation (Q81 Foundation) in 2004, which is dedicated to expanding the educational and life opportunities of underprivileged children. In April of 2015, he hosted the 11th Annual Q-Festival with proceeds benefiting his foundation.
- Joined Jerry Rice as the 2nd WR in NFL history to record 600-or-more yards receiving in each of his first 12 seasons.
- Set the 49ers franchise record with 168 receptions in his first 2 seasons with the team.

BOLDIN'S GAME-BY-GAME

| 2015 | | | | | | | | |
|--------|--------|-----|-----|-----|-----|------|----|----|
| Date | Орр | W/L | P/S | Rec | Yds | Avg | Lg | TD |
| Sep 14 | Min | W | 1/1 | 4 | 36 | 9.0 | 15 | 0 |
| Sep 20 | at Pit | L | 1/1 | 6 | 60 | 10.0 | 14 | 1 |
| Sep 27 | at Arz | L | 1/1 | 2 | 16 | 8.0 | 14 | 0 |
| Oct 4 | GB | L | 1/1 | 3 | 12 | 4.0 | 8 | 0 |
| Oct 11 | at NYG | L | 1/1 | 8 | 107 | 13.4 | 37 | 1 |
| Oct 18 | Bal | | | | | | | |
| Oct 22 | Sea | | | | | | | |
| Nov 1 | at StL | | | | | | | |
| Nov 8 | Atl | | | | | | | |
| Nov 22 | at Sea | | | | | | | |
| Nov 29 | Arz | | | | | | | |
| Dec 6 | at Chi | | | | | | | |
| Dec 13 | at Cle | | | | | | | |
| Dec 20 | Cin | | | | | | | |
| Den 27 | at Det | | | | | | | |
| Jan 3 | StL | | | | | | | |
| TOTALS | | | 5/5 | 23 | 231 | 10.0 | 37 | 2 |





CAREER HIGHLIGHTS

 Became the only player in 49ers history to register 1,000-or-more rec. yds. in each of his first two seasons with the team.

| | MOST RECEPT | | MOST RECEIVING YARDS IN NFL HISTORY | | | | | | |
|-----|----------------------|-----------------|--|--------------|--|--|--|--|--|
| | <u>Player</u> | <u>Recepts.</u> | <u>Player</u> | <u>Yards</u> | | | | | |
| 11. | Randy Moss | 982 | 18. Art Monk | 12,721 | | | | | |
| 12. | Jason Witten | 973 | 19. Larry Fitzgerald | 12,641 | | | | | |
| 13. | Anquan Boldin | 963 | 20. Anquan Boldin | 12,637 | | | | | |
| 14. | Andre Reed | 951 | 21. Jimmy Smith | 12,287 | | | | | |
| 15. | Steve Smith | 944 | 22. Charlie Joiner | 12,146 | | | | | |

ANQUAN BOLDIN'S MILESTONE RECEPTIONS

Boldin reached 400, 500 and 600 receptions faster than anyone else in NFL history. He also was the 3rd fastest to reach 700 receptions (WR Marvin Harrison - 114 games; WR Andre Johnson - 120 games), 4th fastest to 800 receptions (Harrison - 131 games; Johnson - 137; WR Torry Holt - 142 games), and the 3rd fastest to 900 receptions (Harrison - 149 games; Johnson - 150).

| <u>Milestone</u> | <u>Games</u> | <u>Date</u> | <u>NFL Rank</u> |
|------------------|--------------|---------------------|-----------------|
| 400 Receptions | 67 | vs. Atl. (12/23/07) | 1st |
| 500 Receptions | 80 | vs. Min. (12/14/08) | 1st |
| 600 Receptions | 98 | vs. Cle. (9/26/10) | 1st |
| 700 Receptions | 123 | at Cle. (12/4/11) | 3rd |
| 800 Receptions | 146 | vs. Arz. (10/13/13) | 4th |
| 900 Receptions | 164 | vs. StL (11/2/14) | 3rd |

- In his first two seasons with the 49ers, registered 168 recepts. and 2,241 rec. yds. His 168 recepts. ranks 1st in franchise history for most recepts. in their first two seasons with team, while his 2,241 rec. yds. ranks 2nd.
- There have been only three 10-or-more recept., 200-or-more rec. yd. performances on Kickoff Weekend in NFL history and Boldin

| 600+ REC. YDS. IN E | ACH OF FIRST |
|---------------------|--------------|
| 12 SEASONS, NF | L HISTORY |
| <u>Player</u> | <u>Years</u> |
| Anquan Boldin | 2003-14 |
| Jerry Rice | 1985-96 |

has two of them. In his NFL debut with the Cardinals, Boldin had 10 recepts. for 217 yds. and 2 TDs at Det. (9/7/03), and in his first game with the 49ers he registered 13 recepts. for 208 yds. vs. GB (9/8). The only other player with such a game on Kickoff Weekend is former Dallas WR Frank Clarke, who had 10 recepts. for 241 yds. and 3 TDs on 9/16/62.

- In his first home game as a member of the Baltimore Ravens, registered 8 recepts. for 142 yds. and 3 TDs vs. Cle. (9/26/10).
 Boldin joined Pro Football Hall-of-Famer James Lofton (1978) and Terrell Owens (2004) as the only players in NFL history with 3 TD recepts. in the first home game of a season with a new team.
- Earned AFC Offensive Player of the Week honors following his performance vs. Cle. (9/26/10). It marked his first AFC Player of the Week Award and became the first Baltimore wide receiver to win Offensive Player of the Week since Qadry Ismail in 1999 (Week 14).

- Became the only player in 49ers history to register 1,000-or-more rec. yds. in each of his first two seasons with the team.
- In his first two seasons with the 49ers, registered 168 recepts. and 2,241 rec. yds. His 168 recepts. ranks 1st in franchise history for most recepts. in their first two seasons with team, while his 2,241 rec. yds. ranks 2nd.

| MOST RECEPTS. I TWO SEASONS WI | | MOST REC. YDS. IN FIRST TWO SEASONS WITH 49ERS | | | | | | |
|-----------------------------------|-----------------|---|--------------|--|--|--|--|--|
| <u>Player</u> | <u>Recepts.</u> | <u>Player</u> | <u>Yards</u> | | | | | |
| 1. Anquan Boldin | 168 | 1. Jerry Rice | 2,497 | | | | | |
| 2. Jerry Rice | 135 | 2. Anquan Boldin | 2,241 | | | | | |
| 3. Earl Cooper | 134 | 3. Dave Parks | 2,047 | | | | | |
| 4. Charlie Garner | 124 | 4. Gene Washington | 1,811 | | | | | |
| 5. Roger Craig | 119 | 5. Terrell Owens | 1,456 | | | | | |

- There have been only three 10-or-more recept., 200-or-more rec. yd. performances on Kickoff Weekend in NFL history and Boldin has two of them. In his NFL debut with the Cardinals, Boldin had 10 recepts. for 217 yds. and 2 TDs at Det. (9/7/03), and in his first game with the 49ers he registered 13 recepts. for 208 yds. vs. GB (9/8). The only other player with such a game on Kickoff Weekend is former Dallas WR Frank Clarke, who had 10 recepts. for 241 yds. and 3 TDs on 9/16/62.
- In his first home game as a member of the Baltimore Ravens, registered 8 recepts. for 142 yds. and 3 TDs vs. Cle. (9/26/10). Boldin joined Pro Football Hall-of-Famer James Lofton (1978) and Terrell Owens (2004) as the only players in NFL history with 3 TD recepts. in the first home game of a season with a new team.
- Earned AFC Offensive Player of the Week honors following his performance vs. Cle. (9/26/10). It marked his first AFC Player of the Week Award and became the first Baltimore wide receiver to win Offensive Player of the Week since Qadry Ismail in 1999 (Week 14).
- Is the Ravens all-time playoff leader in recepts. (38) rec. yds. (616) and TD recepts. (6).
- Finished his Cardinals career as the franchise's all-time recepts. leader (586, since broken by WR Larry Fitzgerald). Also ranks 4th in rec. yds. (7,520) and 5th in rec. TDs (44).
- In 2003, set NFL rookie records for the most pass recepts. (101) and most rec. yds. in the first game of a career (217) en route to Offensive Rookie of the Year honors.
- Despite missing two games in the middle of the 2005 season, caught 102 passes, breaking his previous personal best and franchise record of 101 (2003).
- Boldin ranks 14th in NFL history with 944 career recepts. and 19th with 12,406 rec. yds.
- In 2014, became the only player in NFL history to start his career with 12 consecutive seasons (2003-14) with at least 50 recepts. His 12 seasons with at least 50 receptions is the 2nd-longest streak in NFL history [TE Tony Gonzalez - 16 seasons (1998-2013)].
- He is one of 12 players in NFL history to register 12 seasons with 600-or-more rec. yds. He is also one of five players to reach that mark in 12 straight seasons and one of only two players to do it in each of his first 12 seasons (Hall of Fame WR Jerry Rice).
- Has registered 36, 100-yd. receiving game in his career, ranking 7th among all active wide receivers.
- Set the 49ers franchise record for most rec. yds. on opening day with 208 yds. vs. GB (9/8). The previous mark of 169 rec. yds. was held by WR Jerry Rice vs. LA (9/5/94).

GOLDMINE

Boldin established the Anauan Boldin Foundation (O81 Foundations) in 2004, which is dedicated to expanding the educational and life opportunities of underprivileged children. Core



services of the foundation support after-school programs, fulltime scholarships with the support of the University of Phoenix, and dental care and food programs. "For me it was something that I always wanted to do," said Boldin. "Even if I didn't make it into the NFL, giving back is something that is close to my heart." More information on the Anguan Boldin Foundation is available at www.Q81.org.

- Over the course of 11 years of hard work and an increase in partnerships and resources, the Q81 Foundation has showcased charitable activities in Phoenix, Baltimore, South Florida and the San Francisco Bay Area. Education is the main focus. The Foundation conducts an annual, eight-week, Q81 Summer Enrichment Program in partnership with Florida Crystals. It also serves the community by awarding great scholastic and community achievement in youth, distributing over 10 four-year college scholarships to date.
- In April of 2015, Boldin hosted the 11th Annual Q-Festival with proceeds benefiting his foundation. The weekend-long event took place at the world-renowned PGA National Resort & Spa located in Palm Beach Gardens, FL. This year's activities included a golf tournament, a celebrity basketball game at his alma mater, Pahokee High School, and a "Fun Day in the Park." "Q-Fest is more than just a fun time for me; it is also dear to my heart, because I always wanted to give back to my community that was kind to me when growing up," said Boldin.
- He was named one of three finalists for the Walter Payton NFL Man of the Year Award in 2014. The Walter Payton NFL Man of the Year Award is the only league award that recognizes a player's off-the-field



community service as well as his playing excellence. He was the 49ers Walter Payton Man of the Year in 2014, the Baltimore Ravens Walter Payton Man of the Year in 2010 and 2012, as well as the Arizona Cardinals Walter Payton Man of the Year in 2004.

- In November of 2014, Boldin and his wife, Dionne, announced a \$1 million endowment to the Q81 Foundation for continued distribution of college scholarships.
- The Foundation conducts annual Thanksgiving and Holiday Shopping sprees as well as col-



laborative efforts in supporting football camps, tournaments, and the annual Q-Festival Weekend held in South Florida each April.

- The NFL Players Association awarded Boldin \$100,000 to the Anquan Boldin Foundation for winning the prestigious Byron "Whizzer" White Award, the highest honor given to a player by the NFL-PA. The award honors the player who serves his team, community and country in the spirit of Byron Raymond "Whizzer" White.
- In March of 2013, Boldin went on a trip to Senegal with Arizona Cardinals WR Larry Fitzgerald to try to help understand and change the mining policies that stripped the natives of their land and left them with nothing. "We wanted to go over there, see the entire process, see how things are run and just come back to the U.S. and advocate for the people who really don't have a voice. We have a trip scheduled to Washington D.C. so that we can actually talk to congress and try to get the policies changed."
- Boldin was inducted into the Palm Beach County Sports Hall of Fame on March 25, 2012, and was honored as a 2012 Distinguished Alumni by the Education Foundation of Palm Beach County, Inc. Another special honor that Boldin has earned in his hometown of Pahokee, FL, is the name of Pahokee High School's football stadium, Anguan Boldin Stadium.



- In April of 2012, Boldin made a mission trip to Ethiopia along with Arizona Cardinals WR Larry Fitzgerald to bring attention to the horrible drought in East Africa. "One of the villages that we went to had a canal around their crops and they had a huge problem with hippos," he said. "So they needed some kind of protection to keep the hippos out. We went there, bought fences, and built fences around the crops so that the hippos couldn't damage the crops anymore." He also helped build retaining walls in one village so that when it did eventually rain, the villagers could catch the water and grow vegetation.
- After the destruction of Hurricane Katrina in 2005, Boldin, along with several teammates, visited displaced hurricane refugees in Phoenix, AZ. He served food and drinks to the Louisiana residents, while donating money to the Hurricane Relief Disaster Fund.

| | BOLDIN'S CAREER STATISTICS | | | | | | | | | | | | |
|-------------|----------------------------|-----------|-----------|-----|------------|------------|------------|-----------|-----|------------|--------|-----------|-----------|
| | | | | | F | ECEIVING | | | | R | USHING | | |
| YEAR | TEAM | <u>GP</u> | <u>GS</u> | NO | <u>YDS</u> | <u>AVG</u> | <u>LG</u> | <u>TD</u> | ATT | <u>YDS</u> | AVG | <u>LG</u> | <u>TD</u> |
| 2003 | ARZ | 16 | 16 | 101 | 1,377 | 13.6 | 71t | 8 | 5 | 40 | 8.0 | 23 | 0 |
| 2004 | ARZ | 10 | 9 | 56 | 623 | 11.1 | 31t | 1 | 1 | 3 | 3.0 | 3 | 0 |
| 2005 | ARZ | 14 | 14 | 102 | 1,402 | 13.7 | 54t | 7 | 12 | 45 | 3.8 | 11 | 0 |
| 2006 | ARZ | 16 | 16 | 83 | 1,203 | 14.5 | 64 | 4 | 5 | 28 | 5.6 | 18 | 0 |
| 2007 | ARZ | 12 | 11 | 71 | 853 | 12.0 | 44t | 9 | 1 | 14 | 14.0 | 14 | 0 |
| 2008 | ARZ | 12 | 11 | 89 | 1,038 | 11.7 | 79t | 11 | 9 | 67 | 7.4 | 30 | 0 |
| 2009 | ARZ | 15 | 15 | 84 | 1,024 | 12.2 | 44 | 4 | 3 | 12 | 4.0 | 5t | 1 |
| 2010 | BAL | 16 | 16 | 64 | 837 | 13.1 | 61 | 7 | 2 | 2 | 1.0 | 3 | 0 |
| 2011 | BAL | 14 | 14 | 57 | 887 | 15.6 | 56 | 3 | 0 | 0 | - | - | 0 |
| 2012 | BAL | 15 | 15 | 65 | 921 | 14.2 | 43 | 4 | 1 | 3 | 3.0 | 3 | 0 |
| 2013 | SF | 16 | 16 | 85 | 1,179 | 13.9 | 63 | 7 | 2 | 11 | 5.5 | 11 | 0 |
| 2014 | SF | 16 | 16 | 83 | 1,062 | 12.8 | 76t | 5 | 1 | 4 | 4.0 | 4 | 0 |
| 2015 | SF | 5 | 5 | 23 | 231 | 10.0 | 37 | 2 | 0 | 0 | 0 | - | 0 |
| TOTALS | | 177 | 174 | 963 | 12,637 | 13.1 | 79t | 72 | 42 | 229 | 5.5 | 30 | 1 |

PLAYOFFS

| | | | | | R | ECEIVING | | | | R | USHING | | |
|--------|------|----|----|----|------------|--------------|--------|----|-----|-----|--------|----|----|
| YEAR | TEAM | GP | GS | NO | <u>YDS</u> | AVG | LG | TD | ATT | YDS | AVG | LG | TD |
| 2008 | ARZ | 3 | 3 | 14 | 190 | 13.6 | 71t | 1 | 0 | 0 | - | - | 0 |
| 2009 | ARZ | _ | - | - | INAC | TIVE (Ankle/ | (Knee) | - | - | _ | - | - | _ |
| 2010 | BAL | 2 | 2 | 6 | 62 | 10.3 | 27 | 1 | 0 | 0 | - | - | 0 |
| 2011 | BAL | 2 | 2 | 10 | 174 | 17.4 | 37 | 1 | 0 | 0 | - | - | 0 |
| 2012 | BAL | 4 | 4 | 22 | 380 | 17.3 | 50 | 4 | 0 | 0 | - | - | 0 |
| 2013 | SF | 3 | 3 | 16 | 227 | 14.2 | 45 | 1 | 0 | 0 | _ | - | 0 |
| TOTALS | | 14 | 14 | 68 | 1,033 | 15.2 | 71t | 8 | 0 | 0 | - | - | 0 |

Additional Statistics:

Punt Returns – 20: 2003 (20)

Punt Return Yards - 130: 2003 (130)

Fumbles – Lost – 17–12: 3–3 in 2003, 1–1 in 2004, 2–1 in 2005, 1–0 in 2006, 2–1 in 2007, 4–3 in 2008, 3–2 in 2009, 1–1 in 2010 **Passing – 4–1–(–6)–1–0 TDs:** 2003 (1–0–0–1–0 TDs); 2005 (1–0–0–0–0 TDs); 2010 (1–1–(–6)–0–0 TDs); 2014 (1–0–0–0–0); Postseason – 2013 (1–0–0–0–0 TDs)

Milestones:

NFL Debut: at Det. (9/7/03); First Start: at Det. (9/7/03); 150th Start: vs. Sea. (12/8/13); First Reception: at Det. (9/7/03 – 20–yd. pass from QB Jeff Blake); First TD Reception: at Det. (9/7/03 – 7–yd. pass from QB Jeff Blake); 100–yd. Games: 36, Last vs. Was. (11/23/14 – 137 yds.); 200–yd. Games: 2, Last vs. GB (9/8/13 – 208 yds.); 1,000–yd. Seasons: 7, Last in 2014 (1,062)

BOLDIN'S CAREER HIGHS

Receptions: Regular Season – 14 at Bal. (9/23/07); Postseason – 8 (2 times) Last at Car. (1/12/14) **Receiving Yards:** Regular Season – 217 at Det. (9/7/03); Postseason – 145 vs. Ind. (1/6/13)

Long Reception: 79t vs. Mia. (9/14/08); Postseason - 71t vs. Atl. (1/3/09)

TD Receptions: Regular Season -3 (2 times) Last vs. Cle. (9/26/10); Postseason -2 (3 times) Last at GB (1/9/05) **Rushes:** 2 at NE (1/20/13) **Rushing Yards:** 30 at Car. (10/26/08) **Long Rush:** 30 at Car. (10/26/08)

BOLDIN'S TRANSACTIONS

Originally selected in the 2nd round (54th overall) by Arz. in the 2003 NFL Draft...Signed a six-year contract extension with Arz. on 7/31/05...Traded to Bal. on 3/5/10 and signed a four-year contract extension with the Ravens...Traded to SF on 3/12/13...Re-signed with SF on a two-year contract on 3/3/14.



ALEX BOONE

6-8

300

COLLEGE

OHIO STATE

BORN 5.4.87 // CLEVELAND, OH // ST. EDWARD HS, CLEVELAND, OH 6TH YEAR // ACQUIRED FA IN '09

AWARDS & HONORS

- 2011: Madden Most Valuable Protectors Award (Week 5)
- 2012: 2012 Madden Most Valuable Protectors of the Year Award, Madden Most Valuable Protectors Award (Week 5), Madden Most Valuable Protectors Award (Week 7), Madden Most Valuable Protectors Award (Week 12)
- 2013: Bobb McKittrick Award

2015 HIGHLIGHTS

Part of an offensive line group that helped the team rush for 230 total yds. vs. Min (9/14), the most in franchise history during a season opening game. The O-Line helped pave the way for RB Carlos Hyde as he rushed for a NFL Week 1-high of 168 yds. and 2 TDs.

GOLDMINE

• For fans traveling to the San Francisco Zoo, they can keep an eye out for the zoo's endangered black rhinoceros named Boone, whom the zoo chose to name after the 49ers quard. In January of 2013. the San Francisco Zoo invited Alex to be the zookeeper for a day, where he fed giraffes, polar bears and other animals, learned the tools of the trade



and met the black rhino who now shares his name. The black rhinos are the most aggressive species of rhinoceros. Black rhinos are known for their power in plowing through and running over things, which matches Boone's playing style on the gridiron. "We're very similar. It's very fitting. I'm very humbled and very honored to have a rhino named after me," Boone said. "I got to feed him, got to pet him, a very soft face, the horn, unbelievable to touch that. It's an honor and a blessing to have such a beautiful animal named after me." This also earned Boone the nickname "The Rhino."

BOONE'S GOLDEN NUGGETS

- A rhinoceros at the San Francisco Zoo was named after him, Boone.
- Earned the Bobb McKittrick Award in 2013, awarded to the offensive lineman who best displays the qualities of the former 49ers offensive line coach.

GOLDMINE (CONTINUED)

- Boone remains very active in the Bay Area community. In late November of 2013, Boone participated in the 7th Annual tree lighting ceremony in San Francisco.
- In the offseason following his rookie season, Boone returned home to Lakewood, OH, where he began working out with former NFL O-Lineman LeCharles Bentley. With Bentley's help and guidance, Alex returned for training in the best shape of his life. He dropped 40 pounds of fat before putting 25 pounds of muscle back on. "LeCharles helped me realize what it takes to be successful in the NFL," Boone said. "He has helped me with my footwork, my initial burst and my quickness. I know I'll be ready for whatever the coaches throw at me this season."
- The one person Boone always admired and wanted to be like was his grandfather. "My grandfather raised my brother and I with good morals and good values," said Boone. "He was always there for us." Alex saw him as a smart person who everyone looked up to. A very religious man, the two of them prayed together regularly and attended church every Sunday. His grandfather passed away when he was young, which left a void in his life. "It crushed me. I never really had to be by myself." Boone vividly remembers the moment he heard the news. "I remember I was eating pizza and I was 13 years old." Talking to his grandmother about him has been a breath of fresh air, reassuring Boone that his grandfather will always be with him. "He was a funny guy who loved to laugh. He was a real jokester. I try to be like him every day."

BOONE'S CAREER STATISTICS

GAMES/STARTS - 69/51; 2010 (1/0); 2011 (16/0); 2012 (16/16); 2013 (16/16); 2014 (15/14); 2015 (5/5). POSTSEASON GAMES/STARTS - 8/6; 2011 (2/0); 2012 (3/3); 2013 (3/3)

Milestones:

NFL Debut: vs. Arz. (1/2/11); First Start: at GB (9/9/12)

BOONE'S TRANSACTIONS

Originally signed as an undrafted free agent by SF on 4/30/09...Waived by SF on 9/3/09...Signed to the practice squad by SF on 9/6/09...Signed by SF to a Reserve/Future contract on 1/6/10...Signed a four-year contract extension through 2015 on 12/8/11...Placed on the Injured Reserve List on 12/26/14.



NAVORRO BOWMAN

WT

242

6-0

COLLEGE

PENN STATE



BORN 5.28.88 // FORESTVILLE, MD // SUITLAND HS, FORESTVILLE, MD 6TH YEAR // ACQUIRED D-3 IN '10

AWARDS & HONORS

2011: AP First-Team All-Pro, All-Pro Team by *Sports Illustrated's* Peter King, Defensive Player of the Year & All-Pro Team by *Dallas Morning News'* Rick Gosselin, USA Football All-Fundamentals Team



WAII 01.27,13

2012: AP First-Team All-Pro, NFC Pro Bowl

2013: AP First-Team All-Pro, Pro Bowl, Len Eshmont Award, NFC Defensive Player of the Month (December), Midseason All-Pro by ESPN's John Clayton

PROBOWL

CAREER HIGHLIGHTS

• Late in the 4th qtr. vs. Atl. (12/23/13), Bowman intercepted Falcons QB Matt Ryan and returned it 89 yds. for a TD to seal the victory in the final regular season game at Candlestick Park. It marked the longest INT return by a LB in franchise history.

| LONGEST INT RETURN BY A LINEBACKER IN FRANCHISE HISTORY | | | | | | | | | | | |
|--|----------------|-------------|-------------|-------------|--|--|--|--|--|--|--|
| | <u>Player</u> | <u>Date</u> | <u>Opp.</u> | <u>Yds.</u> | | | | | | | |
| 1. | NaVorro Bowman | 12/23/13 | Atl. | 89t | | | | | | | |
| 2. | Patrick Willis | 9/14/08 | Sea. | 86t | | | | | | | |
| 3. | John Johnson | 9/6/92 | NYG | 56t | | | | | | | |
| 4. | Lee Woodall | 12/15/97 | Den. | 55 | | | | | | | |
| 5. | Ahmad Brooks | 11/25/12 | NO | 50t | | | | | | | |

 Named NFC Defensive Player of the Month in December of 2013. During that stretch, Bowman registered 56 tackles, 3.0 sacks, 2 INTs, one of which was returned 89 yds. for a TD, 2 FFs and 1 FR. No other player accomplished the feat in the entire 2013 season.

2015 HIGHLIGHTS

• Registered 8 tackles and 1.0 sack vs. Min. (9/14), giving him 10.0 sacks for his career.

BOWMAN'S GOLDEN NUGGETS

- Participates in charitable events that support his hometown, the Bay Area, and also sponsors events for the Bayview Hunters Point YMCA.
- Recently established the "4th and Goal Foundation," which aims to impact the lives of children throughout the San Francisco Bay Area.
- In 2013, traveled to Africa to participate in the Pros for Africa program, which partners with the Starkey Hearing Foundation to provide more than 4,100 customized hearing devices for those in need.
- Is a three-time First-Team All-Pro and two-time NFC Pro-Bowl selection who led the 49ers defense in tackles in 2011, 2012 and 2013.

BOWMAN'S GAME-BY-GAME

| 2015 Date | Орр | W/L | P/S | Tot | Sol | Ast | Sk | Yds | Int | Yds | PD | FF | FR | Yds |
|--------------|--------|-----|-----|-----|-----|-----|-----|-----|-----|-----|----|----|----|-----|
| Sep 14 | Min | W | 1/1 | 8 | 8 | 0 | 1.0 | 6.0 | 0 | 0 | 0 | 0 | 0 | 0 |
| Sep 20 | at Pit | L | 1/1 | 3 | 3 | 0 | 0.0 | 0.0 | 0 | 0 | 0 | 0 | 0 | 0 |
| Sep 27 | at Arz | L | 1/1 | 8 | 6 | 2 | 0.0 | 0.0 | 0 | 0 | 0 | 0 | 0 | 0 |
| Oct 4 | GB | L | 1/1 | 12 | 9 | 3 | 0.0 | 0.0 | 0 | 0 | 0 | 0 | 0 | 0 |
| Oct 11 | at NYG | L | 1/1 | 15 | 11 | 4 | 0.0 | 0.0 | 0 | 0 | 0 | 0 | 0 | 0 |
| Oct 18 | Bal | | | | | | | | | | | | | |
| Oct 22 | Sea | | | | | | | | | | | | | |
| Nov 1 | at StL | | | | | | | | | | | | | |
| Nov 8 | Atl | | | | | | | | | | | | | |
| Nov 22 | at Sea | | | | | | | | | | | | | |
| Nov 29 | Arz | | | | | | | | | | | | | |
| Dec 6 | at Chi | | | | | | | | | | | | | |
| Dec 13 | at Cle | | | | | | | | | | | | | |
| Dec 20 | Cin | | | | | | | | | | | | | |
| Dec 27 | at Det | | | | | | | | | | | | | |
| Jan 3 | StL | | | | | | | | | | | | | |
| TOTALS | | | 5/5 | 46 | 37 | 9 | 1.0 | 6.0 | 0 | 0 | 0 | 0 | 0 | 0 |

GOLDMINE

 Established the "4th & Goal Foundation," which aims to impact the lives of children through the San Francisco Bay Area. Bowman's goal for his foundation is to build play zones around the Bay Area that will



provide state-of-the-art playgrounds to low-income elementary schools so that their students will have a safe outdoor environment to increase social, emotional and cognitive skills as well as a space for increased physical activity. The first play zone will be installed in the summer of 2016 and the hope is to impact the lives of 10,000 children by the end of 2017.

 Bowman hosted his 2nd Annual NaVorro Bowman Football Camp, a free youth camp for local children in his home community of Forestville, MD in June of 2015. He partnered with the District Height Boys and Girls Club, a group in which Bowman was a member while growing up.



- Bowman and other NFL Players joined the Wounded Warriors Amputee Softball Team (WWAST) for a game of softball at Bowie Baysox Stadium in Maryland to raise funds for Veterans Amputee Charities. This marked the third year of the event, but the first time NFL players participated. Bowman and teammate DT Darnell Dockett served as team captains for the game that ended in a 14-14 tie.
- In June of 2015, Bowman hosted the innaugural "Celebrity Steak-Out", raising money for underprivileged youth in the community. "I wasn't too privileged growing up," Bowman said. "I had to scratch and claw and find things to do as a child.



And me being where I am today, I'm able to provide something, especially for kids who don't have as much as the next kid. So I really want to provide inner-city, low-income students in the Bay Area with a safe place to play."

Bowman works with the Bayview Hunters Point YMCA and recently received an award for his efforts in the program. He has participated in numerous events, including a night of bowling to benefit children, and a toy drive during the holiday season. In 2013, Bowman traveled to Africa to participate in the Pros for Africa program, which partners with the Starkey Hearing Foundation to provide more than 4,100 customized hearing devices for those in need. NaVorro and other NFL players helped fit patients with hearing aids. "By giving hearing aids, we have blessed these people and put smiles on their faces. We were able to give them a whole new life."



- Bowman was born and raised just outside of Washington D.C. in a high-crime area. It was a tough environment to avoid, but sports became his outlet from the streets and drugs. "My parents had been with me since day one. Also, having a support system like my high school coach. He really let me know early on that I had something special and I shouldn't mess it up."
- Two important and influential people in Bowman's life abruptly passed away. His father passed away from a blood clot that reached his heart, while his high school coach died in a car accident before Penn State's bowl game in 2009. "Dealing with as much adversity as I have in a short period of time has made me the man I am today. It's made me stay on track and strive to do those things that will possibly help me be successful, not just on the football field, but off the field also."
- He earned his degree in criminal law and justice and one day would like to use that to help out his hometown. With all of the violence and drugs in District Heights, MD, he believes being from the area will help others listen to him. "That's one of the reasons I got in that field - to open doors and possibly be able to get into a young child's head from my neighborhood."

| | BOWMAN'S CAREER STATISTICS | | | | | | | | | | | | | | | |
|--------|----------------------------|-----------|-----------|------------|----------------|------------|--------------|------------|-----|------------|-----------|-----------|-----------|-----------|--------|------------|
| | | | | | TACKLES | | | | | | NTERCEP | TIONS | | F | UMBLES | |
| YEAR | TEAM | <u>GP</u> | <u>GS</u> | <u>T0T</u> | <u>SOL</u> | <u>AST</u> | SACKS | YDS | INT | YDS | <u>LG</u> | <u>TD</u> | <u>PD</u> | FF | FR | YDS |
| 2010 | SF | 16 | 1 | 35 | 22 | 13 | 0.0 | 0.0 | 0 | 0 | - | 0 | 0 | 0 | 0 | 0 |
| 2011 | SF | 16 | 16 | 173 | 81 | 92 | 2.0 | 11.0 | 0 | 0 | _ | 0 | 8 | 0 | 3 | 0 |
| 2012 | SF | 16 | 16 | 183 | 93 | 90 | 2.0 | 9.0 | 1 | 11 | 11 | 0 | 6 | 1 | 0 | 0 |
| 2013 | SF | 16 | 16 | 192 | 118 | 74 | 5.0 | 45.0 | 2 | 93 | 89t | 1 | 9 | 4 | 2 | 0 |
| 2014 | SF | - | - | - | INJU | RED RES | SERVE (Knee) | - | - | _ | - | _ | - | - | _ | - |
| 2015 | SF | 5 | 5 | 46 | 37 | 9 | 1.0 | 6.0 | 0 | 0 | _ | 0 | 0 | 0 | 0 | 0 |
| TOTALS | • | 69 | 54 | 629 | 351 | 278 | 10.0 | 71.0 | 3 | 104 | 89t | 1 | 23 | 5 | 5 | 0 |
| PLAYOF | FS | | | | TACKLES | | | | | | NTERCEP | TIONS | | F | UMBLES | |
| YEAR | TEAM | GP | <u>GS</u> | TOT | <u>SOL</u> | AST | SACKS | YDS | INT | YDS | LG | TD | PD | FF | FR | YDS |
| 2011 | SF | 2 | 2 | 27 | 13 | 14 | 0.5 | 3.5 | 0 | 0 | - | 0 | 0 | 0 | 0 | 0 |
| 2012 | SF | 3 | 3 | 30 | 16 | 14 | 0.0 | 0.0 | 0 | 0 | _ | 0 | 3 | 0 | 0 | 0 |

Additional Statistics:

SF

3

8

3

8

40

97

20

49

Special Teams Tackles: Regular Season - 43: 2010 (26), 2011 (9), 2012 (6); 2013 (2); Postseason - 1: 2011 (1)

20

48

2.0

2.5

Milestones:

2013

TOTALS

NFL Debut: vs. Sea. (9/12/10); First Career Start: vs. Arz. (1/2/11); First FR: at Phi. (10/2/11 – RB Ronnie Brown); First FF: at NE (12/16/12 – RB Shane Vereen); First Sack: at Sea. (12/24/11 – QB Tarvaris Jackson); First INT: at GB (9/9/12 – QB Aaron Rodgers); First INT Return for a TD: vs. Atl. (12/23/13 – QB Matt Ryan – 89 yds.)

19.0

22.5

0

0

0

0

0

0

0

3

2

2

0

0

0

0

BOWMAN'S CAREER HIGHS

Total Tackles: Regular Season - 19 at Sea. (12/23/12); Postseason - 15 at Forced Fumbles: 1 (5 times) Last at Arz. (12/29/13); Postseason - 1 (2 times) Last at Sea. (1/19/14) Sea. (1/19/14) Solo: Regular Season - 11 at NO (11/17/13); Postseason - 9 at Sea. Sacks: Regular Season - 2.0 at StL (9/26/13); Postseason - 1.0 (2 times) Last at Sea. (1/19/14) (1/19/14)Assists: Regular Season – 11 at Det. (10/16/11); Postseason – 7 (3 times) Interceptions: 1 (3 times) Last at Arz. (12/29/13) Last at Car. (1/12/14) Interception Yards: 89 vs. Atl. (12/23/13) Passes Defensed: Regular Season - 2 (3 times) Last vs. Ind. (9/22/13); Long Interception Return: 89t vs. Atl. (12/23/13) Postseason - 2 vs. GB (1/12/13) Interception Returns For TD: 1 vs. Atl. (12/23/13) Fumble Recoveries: 1 (5 times) Last at Arz. (12/29/13)

BOWMAN'S TRANSACTIONS

Originally a 3rd-round (91st overall) draft choice by SF in 2010...Signed a five-year contract extension through 2018 on 11/27/12...Placed on the Reserve/ Physically Unable To Perform List on 8/25/14...Activated from the Reserve/PUP List on 12/9/14...Placed on the Injured Reserve List on 12/13/14.



RAMAINE BROCK

ŴЛ

197

COLLEGE

BELHAVEN

BORN 8.20.88 // LONG BEACH, MS // LONG BEACH SENIOR HS, LONG BEACH, MS 6TH YEAR // ACQUIRED FA IN '10

AWARDS & HONORS

2013: USA Today All-Joe Team, NFC Defensive Player of the Week (Week 5)

5-10

2015 HIGHLIGHTS

- Registered 4 tackles, 1 INT and 2 PD vs. Min. (9/14), picking off Vikings QB Teddy Bridgewater and returning it 26-yds.
- Recorded a career-high 10 total tackles and 1 INT at NYG (10/11), picking off QB Eli Manning for his 9th career INT.

GOLDMINE

- Brock's path to the NFL was not an easy one by any means. From the small country town of Gulfport, MS, he traveled 30 miles north to Mississippi Gulf Coast Community College in Perkinston, MS, where he spent two seasons before transferring to the University of Minnesota. Why would a southern boy decide on Minnesota? "I wanted to see what a big city felt like," Brock said. After one year, he transferred back down south to Belhaven University in Jackson, MS, a small Christian NAIA school.
- In February of 2011, Belhaven retired Brock's jersey for his accomplishments on both the collegiate and professional levels. He is the only player in the history of the school's program to have played in the NFL.



Brock's passion for sports was developed at an early age and he would like to remain in athletics either as a coach or personal trainer after his playing career is through. "I want to teach people what I know and watch them perform and compete," Brock said. His father encouraged him to join a football league in elementary school, and he also played basketball and ran track for his school's team. Recreationally, he played kick ball and baseball in his neighborhood. "My friends were all competitive with each other," he said. "We all wanted to be the best in the group."

BROCK'S GOLDEN NUGGETS

- Is the first player in Belhaven University's history to play in the NFL. The University also retired his jersey in 2011.
- Had a variety of part-time jobs growing up in Gulfport, MS. He worked at Sparkle Car Cleaning, a Krispy Kreme shop and a Sonic fast food restaurant.
- In 2013, finished t-5th in the NFL with 5 INTs.

BROCK'S GAME-BY-GAME

| 2015 Date | Орр | W/L | P/S | Tot | Sol | Ast | Sk | Yds | Int | Yds | PD | FF | FR | Yds |
|--------------|--------|-----|-----|-----|-----|-----|-----|-----|-----|-----|----|----|----|-----|
| Sep 14 | Min | W | 1/1 | 4 | 3 | 1 | 0.0 | 0.0 | 1 | 26 | 2 | 0 | 0 | 0 |
| Sep 20 | at Pit | L | 1/1 | 4 | 3 | 1 | 0.0 | 0.0 | 0 | 0 | 0 | 0 | 0 | 0 |
| Sep 27 | at Arz | L | 1/1 | 8 | 6 | 2 | 0.0 | 0.0 | 0 | 0 | 0 | 0 | 0 | 0 |
| Oct 4 | GB | L | 1/1 | 2 | 2 | 0 | 0.0 | 0.0 | 0 | 0 | 0 | 0 | 0 | 0 |
| Oct 11 | at NYG | L | 1/1 | 10 | 7 | 3 | 0.0 | 0.0 | 1 | 0 | 1 | 0 | 0 | 0 |
| Oct 18 | Bal | | | | | | | | | | | | | |
| Oct 22 | Sea | | | | | | | | | | | | | |
| Nov 1 | at StL | | | | | | | | | | | | | |
| Nov 8 | Atl | | | | | | | | | | | | | |
| Nov 22 | at Sea | | | | | | | | | | | | | |
| Nov 29 | Arz | | | | | | | | | | | | | |
| Dec 6 | at Chi | | | | | | | | | | | | | |
| Dec 13 | at Cle | | | | | | | | | | | | | |
| Dec 20 | Cin | | | | | | | | | | | | | |
| Dec 27 | at Det | | | | | | | | | | | | | |
| Jan 3 | StL | | | | | | | | | | | | | |
| TOTALS | | | 5/5 | 28 | 21 | 7 | 0.0 | 0.0 | 2 | 26 | 3 | 0 | 0 | 0 |

| | BROCK'S CAREER STATISTICS | | | | | | | | | | | | | | | |
|-------------|---------------------------|-----------|-----------|------------|------------|------------|--------------|------------|------|------------|-----------|-----------|-----------|-----------|-----------|------------|
| | | | | | TACKLES | | | | | | NTERCEP | TIONS | | | FUMBLES | j |
| YEAR | TEAM | <u>GP</u> | <u>GS</u> | <u>T0T</u> | <u>SOL</u> | <u>AST</u> | SACKS | YDS | INT | YDS | <u>LG</u> | <u>TD</u> | <u>PD</u> | <u>FF</u> | <u>FR</u> | YDS |
| 2010 | SF | 3 | 0 | 3 | 3 | 0 | 0.0 | 0.0 | 0 | 0 | - | 0 | 0 | 0 | 0 | 0 |
| 2011 | SF | 11 | 0 | 5 | 5 | 0 | 0.0 | 0.0 | 2 | 18 | 18 | 0 | 4 | 0 | 0 | 0 |
| 2012 | SF | 16 | 0 | 3 | 2 | 1 | 0.0 | 0.0 | 0 | 0 | - | 0 | 1 | 0 | 0 | 0 |
| 2013 | SF | 16 | 7 | 44 | 36 | 8 | 0.0 | 0.0 | 5 | 82 | 41 | 1 | 15 | 0 | 0 | 0 |
| 2014 | SF | 3 | 2 | 9 | 7 | 2 | 0.0 | 0.0 | 0 | 0 | _ | 0 | 0 | 0 | 0 | 0 |
| 2015 | SF | 5 | 5 | 28 | 21 | 7 | 0.0 | 0.0 | 2 | 26 | 26 | 0 | 3 | 0 | 0 | 0 |
| TOTALS | 5 | 54 | 14 | 92 | 74 | 18 | 0.0 | 0.0 | 9 | 126 | 41 | 1 | 23 | 0 | 0 | 0 |
| PLAYOF | FS | | | | TACKLES | | | | | I | NTERCEP | TIONS | | | FUMBLES | |
| VEAD | TEAM | CD | 00 | TOT | 001 | ACT | CAOVO | VDC | INIT | VDC | 1.0 | TD | 00 | | ED. | VDC |

| | TACKLES | | | | | | | | INTERCEPTIONS | | | | | | FUMBLES | | |
|--------|---------|-----------|-----------|------------|------------|------------|--------------|-----|---------------|-----|----|-----------|----|-----------|---------|-----|--|
| YEAR | TEAM | <u>GP</u> | <u>GS</u> | <u>T0T</u> | <u>SOL</u> | <u>AST</u> | SACKS | YDS | INT | YDS | LG | <u>TD</u> | PD | <u>FF</u> | FR | YDS | |
| 2011 | SF | 2 | 0 | 5 | 4 | 1 | 0.0 | 0.0 | 0 | 0 | — | 0 | 0 | 0 | 0 | 0 | |
| 2012 | SF | 3 | 0 | 3 | 3 | 0 | 0.0 | 0.0 | 0 | 0 | - | 0 | 0 | 0 | 0 | 0 | |
| 2013 | SF | 3 | 3 | 13 | 11 | 2 | 0.0 | 0.0 | 0 | 0 | - | 0 | 0 | 0 | 0 | 0 | |
| TOTALS | | 8 | 3 | 21 | 18 | 3 | 0.0 | 0.0 | 0 | 0 | _ | 0 | 0 | 0 | 0 | 0 | |

Additional Statistics:

Special Teams Tackles: Regular Season – 22: 2010 (3); 2011 (2); 2012 (15); 2013 (2); Postseason – 2: 2011 (1); 2012 (1) **Special Teams Forced Fumbles – 1:** 2012 (1)

Milestones:

NFL Debut: vs. Den. (10/31/10); First Start: vs. Hou. (10/6/13); First INT: vs. Sea. (9/11/11 – QB Tarvaris Jackson); First INT Return for a TD: vs. Hou. (10/6/13 – QB Matt Schaub – 18 yds.)

BROCK'S CAREER HIGHS

Total Tackles: Regular Season – 10 at NYG (10/11/15); Postseason – 6 at Sea. (1/19/14) **Solo:** Regular Season – 7 at NYG (10/11/15); Postseason – 5 at Sea. (1/19/14) **Assists:** 3 (2 Times) Last at NYG (10/11/15) Interceptions: 2 vs. Hou. (10/6/13) Interception Yards: 41 vs. Car. (11/10/13) Long Interception Return: 41 vs. Car. (11/10/13) Interception Returns for TD: 1 vs. Hou. (10/6/13) Passes Defensed: 2 (5 times) Last vs. Min (9/14/15)

BROCK'S TRANSACTIONS

Originally signed as an undrafted rookie FA by SF on 4/26/10...Waived by SF on 9/14/10...Signed to SF practice squad on 9/15/10...Promoted to SF active roster on 9/20/10...Waived by SF on 10/12/10...Signed to SF practice squad on 10/14/10...Promoted to SF active roster on 10/27/10...Re-signed a one-year contract as exclusive rights free agent on 4/20/12...Was tendered a one-year contract by SF on 3/7/13...Re-signed one-year contract on 4/15/13...Signed a four-year contract extension on 11/22/13.



AHMAD BROOKS

ŴТ

259

6-3

COLLEGE

VIRGINIA



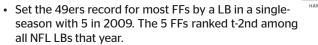
BORN 3.14.84 // WOODBRIDGE, VA // C.D. HYLTON HS, WOODBRIDGE, VA 10TH YEAR // ACQUIRED WAI. IN '08 - CIN.

AWARDS & HONORS:

- **2012:** AP Second-Team All-Pro, First-Team All-Pro by *Sports Illustrated's* Peter King, NFC Pro Bowl
- 2013: AP Second-Team All-Pro, Pro Bowl, PFWA All-NFC Team

CAREER HIGHLIGHTS

• Registered a career-high 8.5 sacks in 2013.



• Ranks t-2nd in team postseason history with 6.5 sacks.

2015 HIGHLIGHTS

• Brought down Packers QB Aaron Rodgers for his first sack of the season vs. GB (10/4/15). He now has 42.0 sacks for his career.

GOLDMINE

- Hosted his first youth football camp in June of 2014. His USA Football FUNdamentals clinic for area youth ages 6-17 in Woodbridge, VA introduced football by teaching basic skills in a fun and energetic environment. FB Bruce Miller and other 49ers teammates joined Brooks in Virginia for the event.
- Brooks is no stranger to the NFL. His father, Perry Brooks, played in 92 games at DT for the Wash-

ington Redskins from 1978-84. Perry ran a barber shop since Ahmad was a freshman in college, which was left to his family after he passed away.

- In 2013, Brooks returned to Woodbridge, VA, where he attended high school at C.D. Hylton High School, and was inducted into their Hall of Fame.
- Brooks was originally a 3rd-round selection in the 2006 supplemental draft by the Cincinnati Bengals. In 2008, the 49ers claimed the linebacker off of waivers, where he worked his way into a fulltime starting role by 2011.

BROOKS' GOLDEN NUGGETS

- Ranks t-2nd in 49ers postseason history with 6.5 sacks.
- Has recorded 5.0-or-more sacks in six consecutive seasons. His 40.0 sacks as a member of the 49ers ranks 2nd in franchise history among linebackers.
- His father, Perry, played 92 games with the Washington Redskins from 1978-84.
- Originally entered the NFL as a supplemental draft pick in 2006 by Cincinnati.
- In 2004, while at the University of Virginia, was one of three finalists for the Butkus Award, given annually to the nation's top linebacker.
- Hosted his first youth football camp in June of 2014. His USA Football FUNdamentals clinic for area youth ages 6-17 in Woodbridge, VA introduced football by teaching basic skills in a fun and energetic environment.

BROOKS' GAME-BY-GAME

| 2015 | | | | | | | | | | | | | | |
|--------|--------|-----|-----|-----|-----|-----|------|-----|-----|-----|----|----|----|------------|
| Date | Орр | W/L | P/S | Tot | Sol | Ast | Sk | Yds | Int | Yds | PD | FF | FR | <u>Yds</u> |
| Sep 14 | Min | W | 1/1 | 3 | 2 | 1 | 0.0 | 0.0 | 0 | 0 | 0 | 0 | 0 | 0 |
| Sep 20 | at Pit | L | 1/1 | 2 | 1 | 1 | 0.0 | 0.0 | 0 | 0 | 0 | 0 | 0 | 0 |
| Sep 27 | at Arz | L | 1/1 | 3 | 2 | 1 | 0.0 | 0.0 | 0 | 0 | 0 | 0 | 0 | 0 |
| Oct 4 | GB | L | 1/1 | 7 | 5 | 2 | 1.0 | 9.0 | 0 | 0 | 0 | 0 | 0 | 0 |
| Oct 11 | at NYG | L | - | _ | _ | IN | ACTI | VE | - | - | _ | - | _ | _ |
| Oct 18 | Bal | | | | | | | | | | | | | |
| Oct 22 | Sea | | | | | | | | | | | | | |
| Nov 1 | at StL | | | | | | | | | | | | | |
| Nov 8 | Atl | | | | | | | | | | | | | |
| Nov 22 | at Sea | | | | | | | | | | | | | |
| Nov 29 | Arz | | | | | | | | | | | | | |
| Dec 6 | at Chi | | | | | | | | | | | | | |
| Dec 13 | at Cle | | | | | | | | | | | | | |
| Dec 20 | Cin | | | | | | | | | | | | | |
| Dec 27 | at Det | | | | | | | | | | | | | |
| Jan 3 | StL | | | | | | | | | | | | | |
| TOTALS | | | 4/4 | 15 | 10 | 5 | 1.0 | 9.0 | 0 | 0 | 0 | 0 | 0 | 0 |

PRO BOWL

and energetic environmen

BROOKS' CAREER STATISTICS

| | TACKLES <u>Year team gp gs tot sol ast sacks yds</u> | | | | | | | | INTERCEPTIONS FUMBLES | | | | | | | ; ; |
|--------|---|-----------|-----------|------------|------------|------------|--------------|------------|-----------------------|------------|-----|-----------|----|-----------|----|------------|
| YEAR | TEAM | <u>GP</u> | <u>GS</u> | <u>T0T</u> | <u>SOL</u> | <u>AST</u> | SACKS | YDS | INT | YDS | LG | <u>TD</u> | PD | <u>FF</u> | FR | YDS |
| 2006 | CIN | 11 | 5 | 46 | 29 | 17 | 1.0 | 6.0 | 0 | 0 | - | 0 | 2 | 0 | 0 | 0 |
| 2007 | CIN | 2 | 2 | 8 | 6 | 2 | 1.0 | 7.0 | 0 | 0 | - | 0 | 0 | 1 | 0 | 0 |
| 2008 | SF | 0 | 0 | 0 | 0 | 0 | 0.0 | 0.0 | 0 | 0 | - | 0 | 0 | 0 | 0 | 0 |
| 2009 | SF | 14 | 0 | 23 | 18 | 5 | 6.0 | 33.0 | 0 | 0 | _ | 0 | 2 | 5 | 0 | 0 |
| 2010 | SF | 15 | 1 | 33 | 27 | 6 | 5.0 | 33.0 | 1 | 32 | 32 | 0 | 2 | 0 | 0 | 0 |
| 2011 | SF | 16 | 16 | 59 | 41 | 18 | 7.0 | 44.0 | 0 | 0 | _ | 0 | 3 | 1 | 0 | 0 |
| 2012 | SF | 16 | 16 | 74 | 50 | 24 | 6.5 | 49.5 | 1 | 50 | 50t | 1 | 6 | 2 | 0 | 0 |
| 2013 | SF | 16 | 16 | 74 | 60 | 14 | 8.5 | 72.5 | 1 | 22 | 22 | 0 | 7 | 1 | 1 | 0 |
| 2014 | SF | 13 | 13 | 42 | 30 | 12 | 6.0 | 21.0 | 0 | 0 | - | 0 | 3 | 1 | 1 | 0 |
| 2015 | SF | 4 | 4 | 15 | 10 | 5 | 1.0 | 9.0 | 0 | 0 | _ | 0 | 0 | 0 | 0 | 0 |
| TOTALS | | 107 | 73 | 374 | 271 | 103 | 42.0 | 275.0 | 3 | 104 | 50t | 1 | 25 | 11 | 2 | 0 |

PLAYOFFS

| | | | | | TACKLES | | | | INTERCEPTIONS FUMBLES | | | | | | | ; |
|--------|------|----|----|------------|------------|-----|--------------|------------|-----------------------|-----|----|-----------|----|-----------|----|------------|
| YEAR | TEAM | GP | GS | <u>T0T</u> | <u>SOL</u> | AST | SACKS | YDS | INT | YDS | LG | <u>TD</u> | PD | FF | FR | YDS |
| 2011 | SF | 2 | 2 | 9 | 4 | 5 | 1.0 | 7.0 | 0 | 0 | - | 0 | 1 | 0 | 0 | 0 |
| 2012 | SF | 3 | 3 | 11 | 8 | 3 | 1.0 | 8.0 | 0 | 0 | - | 0 | 2 | 0 | 0 | 0 |
| 2013 | SF | 3 | 3 | 25 | 18 | 7 | 4.5 | 21.0 | 0 | 0 | - | 0 | 0 | 1 | 0 | 0 |
| TOTALS | | 8 | 8 | 45 | 30 | 15 | 6.5 | 36.0 | 0 | 0 | - | 0 | 3 | 1 | 0 | 0 |

Additional Statistics:

Special Teams Tackles - 9: 2010 (9)

Milestones:

NFL Debut: at Pit. (9/24/06); First Start: at TB (10/15/06); First Sack: vs. Car. (10/22/06 – QB Jake Delhomme); First FF: vs. Bal. (9/10/07 – QB Steve McNair); First FR: at NO (11/17/13 – own recovery); First INT: vs. Arz. (1/2/11 – QB John Skelton); First INT Returned for a TD: at NO (11/25/12 – QB Drew Brees)

BROOKS' CAREER HIGHS

 $\begin{array}{l} \textbf{Total Tackles: } 14 \mbox{ at TB (10/15/06); Postseason - 11 \mbox{ at Car. (1/12/14)} \\ \textbf{Solo: } 10 \mbox{ at TB (10/15/06); Postseason - 8 (2 \mbox{ times}) \mbox{ Last at Car. (1/12/14)} \\ \textbf{Assists: } 5 \mbox{ vs. Pit. (12/19/11); Postseason - 4 \mbox{ vs. NYG (1/22/12)} \\ \textbf{Interception: } 1 \mbox{ (3 \mbox{ times}) \mbox{ Last at N0 (11/17/13)} \\ \textbf{Interception Returns For TD: } 1 \mbox{ at N0 (11/17/13)} \\ \textbf{Sacks: } \mbox{ Regular Season - 3.0 \mbox{ vs. Arz. (12/14/09); Postseason - 2.5 \mbox{ at Car. (1/12/14)} \\ \end{array}$

Passes Defensed: 3 vs. StL (11/11/12); Postseason – 2 at Atl. (1/20/13) Forced Fumbles: 2 (2 times) Last vs. Det. (12/27/09); Postseason – 1 at GB (1/5/14)

Fumble Recoveries: 1 (2 times) Last vs. Was. (11/23/14)

BROOKS' TRANSACTIONS

Originally a 3rd-round selection in the 2006 supplemental draft by Cin. on 7/13/06...Waived by Cin. on 8/30/08...Claimed off waivers by SF on 8/31/08...Waived by SF on 11/29/08...Signed by SF on 12/2/08...Re-signed with SF as a restricted free agent on a two-year contract on 4/2/10...Signed a six-year contract extension through 2017 on 2/28/12.



RENT BROWN

ŴТ

355

I CUT

6-8

COLLEGE

FLORIDA

BORN 4.13.93 // ALBANY, GA // WESTOVER HS, ALBANY, GA ROOKIE // ACQUIRED D-7A IN '15

2015 HIGHLIGHTS

• Made his NFL debut vs. Min. (9/14).

GOLDMINE

• Between the Senior Bowl and the NFL Combine, Brown dropped 30 lbs. in three weeks. "I didn't have the funds to really eat healthy so that was the reason my weight was so high. It fluctuated. But, now that I have the funds and the means of income to eat healthy, I can maintain a healthy playing weight."

BROWN'S GOLDEN NUGGETS

- Measured as the largest offensive lineman at the 2015 NFL Combine in height, weight and arm length and tied with two other participants with 10 7/8" hands.
- Started his collegiate career by playing two years at Georgia • Military College before transferring to Florida.
- Played with fellow 2015 49ers draft pick Ian Silberman as a junior at Florida in 2013.

BROWN'S CAREER STATISTICS

GAMES/STARTS - 1/0; 2015 (1/0)

Milestones:

NFL Debut: vs. Min (9/14).

BROWN'S TRANSACTIONS

Originally the first of two 7th-round (244th overall) draft choices by SF in 2015.



REGGIE BUSH

6-0

ŴТ

205

COLLEGE



SOUTHERN CALIFORNIA

BORN 3.2.85 // LA MESA, CA // HELIX HS, LA MESA, CA 10TH YEAR // ACQUIRED FA IN '15

AWARDS & HONORS

- **2006:** PFW/PFWA All-Rookie Team, Diet Pepsi Rookie of the Week (Week 1), NFC Special Teams Player of the Week (Week 5), NFC Offensive Player of the Week (Week 13), NFC Offensive Rookie of the Month (December),
- **2008:** The Sporting News All-Pro, NFC Special Teams Player of the Week (Week 5)

CAREER HIGHLIGHTS

- Is the leader among active running backs in recepts. (467) and ranks 3rd in rec. TDs (18) and rec. yds. (3,495).
- Has registered at least one regular season TD against 26 of 32 NFL teams.

| MOST RECEPTS. AMONG ACTIVE RBs | | | | | | | | | | | |
|-----------------------------------|----------------|-----------------|--|--|--|--|--|--|--|--|--|
| | <u>Player</u> | <u>Recepts.</u> | | | | | | | | | |
| 1. | Reggie Bush | 467 | | | | | | | | | |
| 2. | Matt Forte | 461 | | | | | | | | | |
| 3. | Darren Sproles | 434 | | | | | | | | | |
| 4. | Frank Gore | 351 | | | | | | | | | |
| 5. | Fred Jackson | 327 | | | | | | | | | |

- In 2013, registered his second 1,000-yd. season in three years as he led Det. with 1,006 yds. on 223 carries and 4 TDs. Also added 506 rec. yds. and 3 rec. TDs.
- Registered the longest TD recept. of his career with a 77-yd. TD vs. Min. (9/8/13).
- Rushed for 117 yds. on 20 carries (5.9 avg.) vs. GB (11/28/13), reaching 5,000 yds. rushing in his career.
- Led Mia. in rushing for the second consecutive season in 2012 with 98d yds. and 6 TDs on 227 carries.
- Recorded a career-high 1,086 rushing yds. on 216 carries including 6 TDs in 2011. It marked the first time in his career to register 1,000-or-more rushing yds.
- Registered a single game career-high 203 rushing yds. on 25 carries (8.1 avg.) at Buf. (12/18/11).
- Won Super Bowl XLIV as a member of the New Orleans Saints.
- Reached the end zone on the ground for the third consecutive game vs. Atl. (11/2/09) for the first time in his career.
- Earned NFC Special Teams Player of the Week for his Week 5 performance vs. Min. (10/6/08) where he returned 5 punts for 176 yds. (35.2 avg.) and 2 TDs.
- Recorded his first game with 100-or-more rushing yds. at NYG (12/24/06), finishing with 126 yds. and 1 TD on 20 atts. (6.3 avg.).
- Was named NFC Offensive Player of the Week for his Week 13 performance vs. SF (12/3/06) where he registered a career-high 3 rushing TDs and added 131 rec. yds. and 1 TD on 9 recepts.
- Had 7 recepts. for 132 yds. and 1 TD at Chi. (1/21/07 NFC-C).

BUSH'S GOLDEN NUGGETS

- Has registered at least one regular season TD against 26 of the 32 NFL teams (Arz., Det., Hou., NO, NYJ, SD).
- Is the leader among active running backs in receptions with 467.
- Helped set a world record of cooking 500 steaks simultaneously to show appreciation for local police and firefighters in May of 2014.
- Participated in the "Futbol meets Football" campaign during the 2010 Soccer World Cup in South Africa, where he put on a full soccer uniform and David Beckham donned the football shoulder pads and helmet.
- Partnered with Ralphs and Tide to put on the Unplug and Play Reggie Bush ProCamp in La Mesa, CA during July of 2015 where he highlighted the finer points of football while campers experienced stations of fundamental football skills and participated in touch football games.
- Twice served as a guest co-host with Kelly Ripa on her national morning show, "LIVE! With Kelly."

BUSH'S GAME-BY-GAME

| 2015 | | | | | | | | | | | |
|--------|--------|-----|-----|-----|-----|---------|-------|----|-----|-----|----|
| Date | Opp | W/L | P/S | Rsh | Yds | Avg | Lg | TD | Rec | Yds | TD |
| Sep 14 | Min | W | 1/0 | 2 | 8 | 4.0 | 8 | 0 | 0 | 0 | 0 |
| Sep 20 | at Pit | L | - | _ | INA | CTIVE (| Calf) | _ | - | - | - |
| Sep 27 | at Arz | L | - | - | INA | CTIVE (| Calf) | _ | - | - | _ |
| Oct 4 | GB | L | 1/0 | 1 | 0 | 0.0 | Ó | 0 | 1 | 6 | 0 |
| Oct 11 | at NYC | ΞL | 1/0 | 1 | -1 | -1.0 | -1 | 0 | 0 | 0 | 0 |
| Oct 18 | Bal | | | | | | | | | | |
| Oct 22 | Sea | | | | | | | | | | |
| Nov 1 | at StL | | | | | | | | | | |
| Nov 8 | Atl | | | | | | | | | | |
| Nov 22 | at Sea | l | | | | | | | | | |
| Nov 29 | Arz | | | | | | | | | | |
| Dec 6 | at Chi | | | | | | | | | | |
| Dec 13 | at Cle | | | | | | | | | | |
| Dec 20 | Cin | | | | | | | | | | |
| Dec 27 | at Det | | | | | | | | | | |
| Jan 3 | StL | | | | | | | | | | |
| TOTALS | | | 3/0 | 4 | 7 | 1.8 | 8 | 0 | 1 | 6 | 0 |

GOLDMINE

Prior to the 2012 season, Bush twice served as guest co-host with Kelly Ripa on her national morning TV show, "LIVE! With Kelly." Bush made his first appearance on the show in January as the guests included movie star Mark Wahlberg. He returned to the show on May 18, where he interviewed fellow USC alumnus and "Blue Bloods" star, Tom Selleck.



During his time in Detroit, Bush teamed up with Carhartt, a clothing brand that is the designer of workwear, lifestyle, men's women's, kids', footwear and personal protective clothing, in an effort to give appreciation to local police and firefighters. He attended an appreciation barbeque that included the cooking of 500 steaks simultaneously, which set a world record. Said Bush, "We are honoring the men and women, the true heroes of our community; police officers and firefighters. These people, every time they step out of the house they're putting their life on the line to make our community a safer place. My mom was actually a police officer, so this one is near and dear to my heart for me and we really appreciate the work that they do for us and making the community a safer place."

As a member of the Dolphins in 2010, Bush visited South Africa to cheer on the U.S. national soccer team in the World Cup. In the "Futbol Meets Football" campaign, Reggie and soccer star David Beckham matched skills in a great series of ads that featured Reggie taking penalty kicks and Beckham in a helmet and shoulder pads. Bush said, "That was cool. He was



with Real Madrid at the time, before he came to L.A. It was cool, getting the chance to meet him and talk to him. I was kind of sizing him up a little bit."

- Following his selection by the Saints in the 2006 NFL Draft, Bush became heavily involved in the community. He donated \$86,000 to resurface the field at Tad Gormley Stadium so high school athletics could be played again at the stadium. He also donated 12 vehicles to New Orleans, state and government agencies, served as a regional spokesman for the Make-A-Wish Foundation.
- Bush partnered with Ralphs and Tide to put on the "Unplug and Play Reggie Bush ProCamp" in La Mesa, CA during July of 2015.
 He highlighted the finer points of football as campers experienced various stations specializing in fundamental football skills and participated in touch football games.

| | BUSH'S CAREER STATISTICS | | | | | | | | | | | | |
|--------|--------------------------|-----------|-----------|-------|------------|--------|-----|-----------|-----|------------|----------|-----------|----|
| | | | | | R | USHING | | | | RI | ECEIVING | | |
| YEAR | TEAM | <u>GP</u> | <u>GS</u> | ATT | YDS | AVG | LG | <u>TD</u> | NO | YDS | AVG | <u>LG</u> | TD |
| 2006 | NO | 16 | 7 | 155 | 565 | 3.6 | 18 | 6 | 88 | 742 | 8.4 | 74 | 2 |
| 2007 | NO | 12 | 10 | 157 | 581 | 3.7 | 22 | 4 | 73 | 417 | 5.7 | 25 | 2 |
| 2008 | NO | 10 | 9 | 106 | 404 | 3.8 | 43 | 2 | 52 | 440 | 8.5 | 42t | 4 |
| 2009 | NO | 14 | 8 | 70 | 390 | 5.6 | 55 | 5 | 47 | 335 | 7.1 | 29 | 3 |
| 2010 | NO | 8 | 6 | 36 | 150 | 4.2 | 23 | 0 | 34 | 208 | 6.1 | 20 | 1 |
| 2011 | MIA | 15 | 15 | 216 | 1,086 | 5.0 | 76t | 6 | 43 | 296 | 6.9 | 34 | 1 |
| 2012 | MIA | 16 | 16 | 227 | 986 | 4.3 | 65t | 6 | 35 | 292 | 8.3 | 25 | 2 |
| 2013 | DET | 14 | 14 | 223 | 1,006 | 4.5 | 39 | 4 | 54 | 506 | 9.4 | 77t | 3 |
| 2014 | DET | 11 | 9 | 76 | 297 | 3.9 | 26t | 2 | 40 | 253 | 6.3 | 28 | 0 |
| 2015 | SF | 3 | 0 | 4 | 7 | 1.8 | 8 | 0 | 1 | 6 | 6.0 | 6 | 0 |
| TOTALS | | 119 | 94 | 1,270 | 5,472 | 4.3 | 76t | 35 | 467 | 3,495 | 7.5 | 77t | 18 |

PLAYOFFS

| | | | | | R | USHING | | | RECEIVING | | | | | | |
|--------|------|----|----|-----|------------|--------|-----|-----------|-----------|------------|------|-----|----|--|--|
| YEAR | TEAM | GP | GS | ATT | <u>YDS</u> | AVG | LG | <u>TD</u> | NO | YDS | AVG | LG | TD | | |
| 2006 | NO | 2 | 1 | 16 | 71 | 4.4 | 25 | 1 | 10 | 154 | 15.4 | 88t | 1 | | |
| 2009 | NO | 3 | 2 | 17 | 117 | 6.9 | 46t | 1 | 10 | 95 | 9.5 | 28 | 1 | | |
| 2010 | NO | 1 | 1 | 5 | 12 | 2.4 | 4 | 0 | 5 | 37 | 7.4 | 14 | 0 | | |
| 2014 | DET | 1 | 1 | 8 | 37 | 4.6 | 18t | 1 | 3 | 10 | 3.3 | 9 | 0 | | |
| TOTALS | | 7 | 5 | 46 | 237 | 5.2 | 46t | 3 | 28 | 296 | 10.6 | 88t | 2 | | |

Additional Statistics:

Fumbles-Lost - 32-18: 2-2 in 2006, 8-3 in 2007, 3-2 in 2008, 4-2 in 2009, 2-1 in 2010, 4-2 in 2011, 4-2 in 2012, 5-4 in 2013; Postseason - 3: 1-0 in 2006, 1-1 in 2009, 1-0 in 2014

Fumble Recoveries - 12: 2006 (1); 2007 (3); 2009 (2); 2010 (2); 2011 (3); 2013 (1)

Fumble Recovery Yards – 5: 2006 (5)

Punt Returns: Regular Season - 98: 2006 (28); 2007 (3); 2008 (20); 2009 (27); 2010 (14); 2011 (6); Postseason - 11; 2006 (6); 2009 (5)

Punt Return Yards: Regular Season – 772: 2006 (216); 2007 (12); 2008 (270); 2009 (130); 2010 (92); 2011 (52); Postseason – 144; 2006 (31); 2009 (113) Kickoff Returns: Regular Season – 1: 2010 (1)

Kickoff Return Yards: Regular Season - 32: 2010 (32)

Special Teams TDs: Regular Season - 4: 2006 (1); 2008 (3); Postseason - 1; 2009 (1)

Milestones:

NFL Debut: at Cle. (9/10/06); First Start: at GB (9/17/06); 100th Career Game: at Pit. (11/17/13); First Rushing TD: at Pit. (11/12/06 – 15–yd. run); 25th Rushing TD: vs. 0ak. (9/16/12 – 65–yd. run); First Receiving TD: vs. SF (12/3/06 – 5–yd. pass from QB Drew Brees); 100–yd. Games: 11, Last vs. GB (11/28/13 – 117 yds.); 200–yd. Games: 1, at Buf. (12/18/11 – 203 yds.); 5,000 Career Rushing Yds: vs. GB (11/28/13); 2 TD Games: 4, Last vs. 0ak. (9/16/12); First 100–yd. Receiving Game: vs. SF (12/3/06); 100–yd. Receiving Games: 4, Last vs. Min. (9/8/13)

BUSH'S CAREER HIGHS

| Rushes: Regular Season – 26 vs. Oak. (9/16/12); Postseason – 12 vs. Phi. | Receiving Yards: Regular Season – 131 vs. SF (12/3/06); |
|--|--|
| (1/13/07) | Postseason – 132 at Chi. (1/21/07) |
| Rushing Yards: Regular Season – 203 at Buf. (12/18/11); | Long Reception: Regular Season – 77t vs. Min. (9/8/13); |
| Postseason – 84 vs. Arz. (1/16/10) | Postseason – 88t at Chi. (1/21/07) |
| Long Rush: Regular Season – 76t at Buf. (12/18/11); | TD Receptions: Regular Season – 2 (2 times) Last vs. Buf. (12/23/12); |
| Postseason – 46t vs. Arz. (1/16/10) | Postseason – 1 (2 times) Last vs. Min. (1/24/10) |
| Touchdown Rushes: Regular Season – 3 vs. SF (12/3/06); Postseason – 1 | Punt Returns: Regular Season – 5 (2 times) Last at Mia. (10/25/09); |
| (3 times) Last at Dal. (1/4/15) | Postseason – 3 (3 times) Last vs. Arz. (1/16/10) |
| Receptions: Regular Season – 12 at Hou. (11/18/07); | Punt Return Yards: Regular Season - 176 vs. Min. (10/6/08); Postseason |
| Postseason – 7 at Chi. (1/21/07) | – 109 vs. Arz. (1/16/10) |
| | |

BUSH'S TRANSACTIONS

Originally drafted in the 1st round (2nd overall) by NO in the 2006 NFL Draft...Placed on the Injured Reserve List on 12/17/08...Traded to Mia. on 7/29/11...Declared a FA on 3/12/13...Signed a four-year contract with Det. on 3/13/13...Released by Det. on 2/25/15...Signed a one-year contract with SF on 3/18/15.



TANK CARRADINE

WT

295

COLLEGE

FLORIDA STATE

BORN 2.18.90 // CINCINNATI, OH // TAFT HS, CINCINNATI, OH 3RD YEAR // ACQUIRED D-2A IN '13

2015 HIGHLIGHTS

- Registered 1.0 sack vs. Min. (9/14), giving him 5.0 career sacks.
- Recorded the first FF of his career, knocking the ball loose from QB Carson Palmer at Arz. (9/27)

THE OT

6-4

GOLDMINE

- Carradine grew up in a rough neighborhood in Cincinnati, where many of the people he knew got into bad situations with drugs and violence. He grew up without much money and his family struggled to put food on the table. Through it all, he learned to walk the other way. "I saw how certain situations can end up. Talking to the older people and coaches, they told me to do the right thing," he said. "Good things happen when you try to do the right things. That was the biggest thing I learned." Football was the biggest opportunity which propelled Carradine out of the area, receiving a college scholarship and earning a degree in sociology from Florida State. "People kept telling me, 'Man, I wish I had that opportunity to play this sport.' I'd seen my opportunity and knew the chances I had, knew what I would be doing if I didn't accomplish these goals. That's why I thrive on football. I give it all I've got and I try to play every play like it's my last. I respect this game because of what this game has gotten me through. I take advantage of it by doing the right thing, being a positive player and being good to my teammates and for the organization."
- After going through a rough childhood, Carradine has a passion for telling his story to kids. He volunteers his time at charity foundations and football camps. "If kids can hear the importance of doing the right thing, if I can help them succeed in life, if they can get it when they're young, they'll live up to those things instead of trying to get knowledge as they got older," he said. "Then it might be too late, because they've already been on their own in certain situations."

CARRADINE'S GOLDEN NUGGETS

- Given the nickname "Tank" as a young child from his mom because he always carried a toy tank with him.
- Recorded the first two sacks of his NFL career last season at Sea. (12/14), bringing down Seahawks QB Russell Wilson.
- Visited Haiti in conjunction with Convoy of Hope, working together to teach healthy eating habits and sustainable agriculture techniques to local families.
- Loves unique animals and once owned a large collection of exotic pets, including snakes, lizards, ferrets, a monkey, a bird, piranhas and a shark.
- In 2010, earned First-Team NJCAA All-America, All-Kansas Jayhawk Community College Conference and All-Region VI honors and was named Region VI Defensive Player of the Year.
- Began collegiate career at Butler Community College (KS) before enrolling at Florida State.

CARRADINE'S GAME-BY-GAME

| 2015 | | | | | | | | | | | | | | |
|--------------|--------|-----|-----|------------|-----|------------|-----|------|-----|-----|----|----|----|------------|
| Date | Орр | W/L | P/S | <u>Tot</u> | Sol | <u>Ast</u> | Sk | Yds | Int | Yds | PD | FF | FR | <u>Yds</u> |
| Sep 14 | Min | W | 1/0 | 1 | 0 | 1 | 1.0 | 10.0 | 0 | 0 | 0 | 0 | 0 | 0 |
| Sep 20 | at Pit | L | 1/0 | 1 | 1 | 0 | 0.0 | 0.0 | 0 | 0 | 0 | 0 | 0 | 0 |
| Sep 27 | at Arz | L | 1/0 | 2 | 1 | 1 | 0.0 | 0.0 | 0 | 0 | 0 | 1 | 0 | 0 |
| Oct 4 | GB | L | 1/0 | 6 | 4 | 2 | 0.0 | 0.0 | 0 | 0 | 0 | 0 | 0 | 0 |
| 0ct 11 | at NYG | L | 1/0 | 1 | 0 | 1 | 0.0 | 0.0 | 0 | 0 | 0 | 0 | 0 | 0 |
| Oct 18 | Bal | | | | | | | | | | | | | |
| Oct 22 | Sea | | | | | | | | | | | | | |
| Nov 1 | at StL | | | | | | | | | | | | | |
| Nov 8 | Atl | | | | | | | | | | | | | |
| Nov 22 | at Sea | | | | | | | | | | | | | |
| Nov 29 | Arz | | | | | | | | | | | | | |
| Dec 6 | at Chi | | | | | | | | | | | | | |
| Dec 13 | at Cle | | | | | | | | | | | | | |
| Dec 20 | Cin | | | | | | | | | | | | | |
| Dec 27 | at Det | | | | | | | | | | | | | |
| <u>Jan 3</u> | StL | | | | | | | | | | | | | |
| TOTALS | | | 5/0 | 11 | 6 | 5 | 1.0 | 10.0 | 0 | 0 | 0 | 1 | 0 | 0 |

GOLDMINE (CONTINUED)

Along with 49ers TEs Vance McDonald and Garrett Celek, visited Haiti in conjunction with Convoy of Hope, working together to teach healthy eating habits and sustainable agriculture techniques to local families. The players also visited an orphanage and local schools to spend time with underprivileged youth. "Being able to be around the kids and see the excitement on their face. I see what kind of stuff they go through and I see how they live. I realize they can use a lot of help and I've been more than fortunate to be able to help them."



- Born Cornellius Carradine, he was given the nickname "Tank" from his mom. He always used to have a little toy army tank with him. "I could never go anywhere without that army tank," he said.
 "I just had to have it with me, and I used to always push people over, try to run over people." His mom still has the original toy tank.
- Just prior to entering high school, Carradine, a Cincinnati native, frequented Bengals games every chance he could. "At the time, I was playing Pee-Wee football and I was also a big fan of Justin Smith. I remember many of the players, including Justin, came and painted our youth center, so I got a chance to meet him." Carradine continued, "He was my favorite player, first-round draft pick. It's crazy that I played with him. I always wanted to talk football with him and ask him questions,I'm always asked him about how to identify run or pass, tips that the offensive line give away, things like that." Carradine also believes he helped him learn a great deal about how to make the transition from a speed-rushing defensive end to a power-rushing defensive tackle, a change that Justin Smith had to make earlier in his career as well.
- Carradine loves animals and once owned a large collection of exotic pets, including snakes, lizards, ferrets, a monkey, a bird, piranhas and a shark. "I could see myself doing animal research working in a zoo," he said.

| | CARRADINE'S CAREER STATISTICS | | | | | | | | | | | | | | | |
|--------|-------------------------------|----|----|------------|------------|------------|--------------|-----------------------|-----|------------|----|----|----|----|----|-----|
| | | | | | TACKLES | | | INTERCEPTIONS FUMBLES | | | | | | | | |
| YEAR | TEAM | GP | GS | <u>T0T</u> | <u>SOL</u> | <u>AST</u> | SACKS | <u>YDS</u> | INT | YDS | LG | TD | PD | FF | FR | YDS |
| 2013 | SF | - | _ | - | _ | INJ | IURED RESE | RVE (Knee) | - | _ | - | - | - | - | - | _ |
| 2014 | SF | 9 | 0 | 27 | 16 | 11 | 3.0 | 24.0 | 0 | 0 | - | 0 | 0 | 0 | 0 | 0 |
| 2015 | SF | 5 | 0 | 11 | 6 | 5 | 1.0 | 10.0 | 0 | 0 | - | 0 | 0 | 1 | 0 | 0 |
| TOTALS | | 14 | 0 | 38 | 22 | 16 | 4.0 | 34.0 | 0 | 0 | - | 0 | 0 | 1 | 0 | 0 |

| PLAYOF | FS | | | | | | | | | | | | | | | |
|---------|-------------|-----------|-----------|------------|------------|------------|--------------|------------|-----|------------|----------------|-----------|-----------|-----------|--------|------------|
| TACKLES | | | | | | | | | | 11 | NTERCEP | TIONS | | F | UMBLES | |
| YEAR | TEAM | <u>GP</u> | <u>GS</u> | <u>T0T</u> | <u>SOL</u> | <u>AST</u> | SACKS | <u>YDS</u> | INT | <u>YDS</u> | LG | <u>TD</u> | <u>PD</u> | FF | FR | YDS |
| 2013 | SF | - | - | - | - | IN | JURED RESE | RVE (Knee) | - | - | - | - | - | - | - | - |
| TOTALS | | - | - | - 1 | - | - | - | - | - | - | - | - | - | - 1 | - | - |

Milestones:

NFL Debut: vs. Chi. (9/14/14); First Sack: at Sea. (12/14/14 – QB Russell Wilson); First Multi–Sack Game: at Sea. (12/14/14 – 2.0); First FF: at Arz. (9/27/15 – QB Carson Palmer)

CARRADINE'S CAREER HIGHS

Total Tackles: 7 vs. Sea. (11/27/14) Solo: 4 vs. GB (10/4/15) Assists: 4 vs. Sea. (11/27/14) Sacks: 2 at Sea. (12/14/14) Forced Fumbles: 1 at Arz. (9/27/15)

CARRADINE'S TRANSACTIONS

Originally the first of two 2nd-round (40th overall) draft choices by SF in 2013...Placed on the Reserve/Non-Football Injury List on 8/27/13...Activated from the Reserve/NFI List on 10/29/13...Placed on Injured Reserve on 12/10/13.



GARRETT CELEK

252

COLLEGE

MICHIGAN STATE

BORN 5.29.88 // CINCINNATI, OH // LA SALLE HS, CINCINNATI, OH 4TH YEAR // ACQUIRED FA IN '12

2015 HIGHLIGHTS

 Set a single-season career highs with 14 recepts. for 131 yds. and 1 TD.

6-5

- In the 2015 season opener vs. Min. (9/14), set a career high with 3 recepts. for 40 yds.
- Registered 3 recepts. for 26 yds. and his first career TD at NYG (10/11), hauling in a 5-yd. pass from QB Colin Kaepernick.

GOLDMINE

- Celek has a strong passion for the packaging industry, which he majored in at Michigan State and plans to go into the business after his football career is more complete. The growing industry looks to cut shipping costs on products and is commonplace in the food and medical fields. "There's so many different areas you can get into, it's crazy. I enjoy the science behind it. It was a great major for me to choose and the possibilities are endless."
- Football runs in the bloodlines of the Celek family. Garrett's older brother, Brent, plays tight end for the Philadelphia Eagles. Growing up, the brothers were constantly involved in athletics. "My dad was always pushing us just to be into sports. As long as we were doing something and we were having fun with it, he was the happiest guy in the world," Garrett said. He didn't begin playing football until high school, but Brent's success became a driving motivation for him. "He got a scholarship to Cincinnati my freshman year in high school," Garrett said. "Right then I had my goals set. I've got to do what my brother did. Honestly, I've been trying to follow in his footsteps and because of him I'm here today. I wouldn't be who I am without him."
- Along with fellow 49ers TE Vance McDonald and DT Tank Carradine, visited Haiti in conjunction with Convoy of Hope, working together to teach healthy eating habits and sustainable agriculture techniques to local families. "We've been to an orphanage, we've been to a farm, we've been to schools. It's a beautiful country and these are beautiful people. I'm glad I had this opportunity."



Is the younger brother of Philadelphia Eagles TE Brent Celek.

CELEK'S GOLDEN NUGGETS

 Visited Haiti in conjunction with Convoy of Hope, working together to teach healthy eating habits and sustainable agriculture techniques to local families.

CELEK'S GAME-BY-GAME

| 2015 | | | | | | | | |
|--------|--------|-----|-----|-----|-----|------|----|----|
| Date | Opp | W/L | P/S | Rec | Yds | Avg | Lg | TD |
| Sep 14 | Min | W | 1/1 | 3 | 40 | 13.3 | 20 | 0 |
| Sep 20 | at Pit | L | 1/1 | 2 | 10 | 5.0 | 7 | 0 |
| Sep 27 | at Arz | L | 1/0 | 3 | 29 | 9.7 | 12 | 0 |
| Oct 4 | GB | L | 1/1 | 3 | 26 | 8.7 | 13 | 0 |
| Oct 11 | at NYG | L | 1/1 | 3 | 26 | 8.7 | 15 | 1 |
| Oct 18 | Bal | | | | | | | |
| Oct 22 | Sea | | | | | | | |
| Nov 1 | at StL | | | | | | | |
| Nov 8 | Atl | | | | | | | |
| Nov 22 | at Sea | | | | | | | |
| Nov 29 | Arz | | | | | | | |
| Dec 6 | at Chi | | | | | | | |
| Dec 13 | at Cle | | | | | | | |
| Dec 20 | Cin | | | | | | | |
| Den 27 | at Det | | | | | | | |
| Jan 3 | StL | | | | | | | |
| TOTALS | | | 5/4 | 14 | 131 | 9.4 | 20 | 1 |

| CELEK'S CAREER STATISTICS | | | | | | | | | | | | | |
|---------------------------|-------------|-----------|-----------|----|------------|----------|-----------|-----------|-----|------------|------------|----|-----------|
| | | | | | R | ECEIVING | | | | R | USHING | | |
| YEAR | TEAM | <u>GP</u> | <u>GS</u> | NO | YDS | AVG | <u>LG</u> | <u>TD</u> | ATT | <u>YDS</u> | AVG | LG | <u>TD</u> |
| 2012 | SF | 13 | 0 | 4 | 51 | 12.8 | 35 | 0 | 0 | 0 | - | - | 0 |
| 2013 | SF | 12 | 1 | 2 | 38 | 19.0 | 30 | 0 | 0 | 0 | - | - | 0 |
| 2014 | SF | 3 | 1 | 2 | 53 | 26.5 | 31 | 0 | 0 | 0 | - | - | 0 |
| 2015 | SF | 5 | 4 | 14 | 131 | 9.4 | 20 | 1 | 0 | 0 | - | - | 0 |
| TOTALS | | 33 | 6 | 24 | 273 | 11.4 | 35 | 1 | 0 | 0 | - | - | 0 |
| PLAYOFF | S | | | | | | | | | | | | |
| | | | | | R | ECEIVING | | | | R | USHING | | |
| YEAR | TEAM | <u>GP</u> | <u>GS</u> | NO | YDS | AVG | LG | <u>TD</u> | ATT | YDS | <u>AVG</u> | LG | <u>TD</u> |
| 2012 | SF | 3 | 0 | 0 | 0 | - | - | 0 | 0 | 0 | - | - | 0 |
| 2013 | SF | 3 | 0 | 1 | 6 | 6.0 | 6 | 0 | 0 | 0 | _ | _ | 0 |
| TOTALS | | 6 | 0 | 1 | 6 | 6.0 | 6 | 0 | 0 | 0 | _ | _ | 0 |

Additional Statistics:

Fumble – Lost: Regular Season 1–0: 1–0 in 2013 **Own Fumble Recoveries – 1:** 1 in 2015

Milestones:

NFL Debut: at NYJ (9/30/12); First Start: at Sea. (9/15/13); First Reception: vs. Buf. (10/7/12 – 4–yd. pass from QB Alex Smith); First TD Reception: at NYG (10/11/15 – 5–yd. pass from QB Colin Kaepernick)

CELEK'S CAREER HIGHS

Receptions: 3 (4 times) Last at NYG (10/11/15); Postseason – 1 at GB (1/5/14)

Receiving Yards: 41 at Sea. (12/23/12); Postseason - 6 at GB (1/5/14)

Long Reception: 35 at Sea. (12/23/12); Postseason – 6 at GB (1/5/14) TD Receptions: 1 at NYG (10/11/15)

CELEK'S TRANSACTIONS

Originally signed as an undrafted free agent by SF on 5/4/12...Placed on the Reserve/Physically Unable To Perform List on 8/25/14...Activated from the Reserve/ Physically Unable To Perform List on 11/27/14...Placed on the Injured Reserve List on 12/17/14...Re-signed with SF on a one-year contract on 3/12/15.



MIKE DAVIS

217

5-9

. COLLEGE 🎽 📜

SOUTH CAROLINA

BORN 2.19.93 // ATLANTA, GA // STEPHENSON HS, STONE MOUNTAIN, GA ROOKIE // ACQUIRED D-4B IN '15

2015 HIGHLIGHTS

• Made his NFL debut at Pit. (9/20).

GOLDMINE

- He is the latest member of the University of South Carolina football team to be drafted by the 49ers organization. Davis has developed a strong relationship with former 49ers draft pick and Gamecock RB Marcus Lattimore, who provided him with some words of wisdom about the 49ers. "He told me it's a great place to stay with great people."
- Davis entered the draft early in order to help his family. Early in the draft process, Davis' mother received an eviction notice on her door. "I always wanted to help my mom out. I knew with no one else being able to help her I had to step up," said Davis after being drafted.

DAVIS' GOLDEN NUGGETS

- Finished his college career ranked in the top 10 in South Carolina history in rushing yards (2,440), rushing touchdowns (22), yards per carry (5.4) and total touchdowns (24).
- Reunites with college roommate WR Bruce Ellington on the 49ers.
- His brother, James, played RB at Clemson and was drafted by the Cleveland Browns in the sixth round (195th overall) of the 2009 NFL Draft.

| DAVIS' GAME-BY-GAME | | | | | | | | | | | | |
|---------------------|--------|-----|-----|-----|-----|----------|----|----|-----|-----|----|--|
| 2015 | | | | | | | | | | | | |
| Date | Орр | W/L | P/S | Rsh | Yds | Avg | Lg | TD | Rec | Yds | TD | |
| Sep 14 | Min | W | - | _ | _ | INACTIVE | _ | _ | - | _ | _ | |
| Sep 20 | at Pit | L | 1/0 | 7 | 14 | 2.0 | 5 | 0 | 2 | 4 | 0 | |
| Sep 27 | at Arz | L | 1/0 | 7 | 6 | 0.9 | 4 | 0 | 1 | 5 | 0 | |
| Oct 4 | GB | L | - | _ | _ | INACTIVE | _ | _ | _ | - | - | |
| Oct 11 | at NYC | βL | - | - | - | INACTIVE | - | - | - | - | - | |
| Oct 18 | Bal | | | | | | | | | | | |
| Oct 22 | Sea | | | | | | | | | | | |
| Nov 1 | at StL | | | | | | | | | | | |
| Nov 8 | Atl | | | | | | | | | | | |
| Nov 22 | at Sea | | | | | | | | | | | |
| Nov 29 | Arz | | | | | | | | | | | |
| Dec 6 | at Chi | | | | | | | | | | | |
| Dec 13 | at Cle | | | | | | | | | | | |
| Dec 20 | Cin | | | | | | | | | | | |
| Dec 27 | at Det | | | | | | | | | | | |
| Jan 3 | StL | | | | | | | | | | | |
| TOTALS | | | 2/0 | 14 | 20 | 1.4 | 5 | 0 | 3 | 9 | 0 | |

| | DAVIS' CAREER STATISTICS | | | | | | | | | | | | |
|-------------|--------------------------|-----------|-----------|-----|------------|------------|-----------|-----------|----|------------|----------|-----------|-----------|
| | | | | | R | USHING | | | | R | ECEIVING | | |
| YEAR | TEAM | <u>GP</u> | <u>GS</u> | ATT | YDS | <u>AVG</u> | <u>LG</u> | <u>TD</u> | NO | <u>YDS</u> | AVG | <u>LG</u> | <u>TD</u> |
| 2015 | SF | 2 | 0 | 14 | 20 | 1.4 | 5 | 0 | 3 | 9 | 3.0 | 5 | 0 |
| TOTALS | | 2 | 0 | 14 | 20 | 1.4 | 5 | 0 | 3 | 9 | 3.0 | 5 | 0 |

Milestones:

NFL Debut: at Pit. (9/20/15); First Recept.: at Pit. (9/20/15 – 1–yd. pass from QB Colin Kaepernick)

DAVIS' CAREER HIGHS

Rushes: 7 (2 Times) Last – at Arz. (9/27/15) Rushing Yards: 14 at Pit. (9/20/15) Longest Rush: 5 at Pit. (9/20/15) **Receptions:** 2 at Pit. (9/20/15) **Receiving Yards:** 5 at Arz. (9/27/15) **Long Reception:** 5 at Arz. (9/27/15)

DAVIS' TRANSACTIONS

Originally the second of three 4th-round (126th overall) draft choices by SF in 2015.



VERNON DAVIS

ŴТ

250

6-3

COLLEGE 🎾 📜

MARYLAND



BORN 1.31.84 // WASHINGTON, D.C. // DUNBAR HS, WASHINGTON, D.C. 10TH YEAR // ACQUIRED D-1A IN '06

AWARDS & HONORS

2009: NFC Pro Bowl, Len Eshmont Award2013: AP Second-Team All-Pro, Pro Bowl

CAREER HIGHLIGHTS

- Ranks 1st in franchise history among TEs in TDs (55), recepts. (431) and rec. yds. (5,555). His 55 rec. TDs are the 4th most in 49ers history, while his 431 recepts. are 5th and 5,555 rec. yds. are 7th most in 49ers history.
- Has nine 100-yd. rec. games, which ranks 1st in franchise history among TEs (TE Monty Stickles ranks 2nd with six).
- Since 2009, Davis ranks 4th in the NFL in rec. TDs (46) among all active TEs, and ranks t-9th among all positions.
- Has tallied 600 career postseason rec. yds., ranking 6th most in NFL postseason history among TEs.
- **MOST REC. TDs IN THE NFL BY ACTIVE TES SINCE 2009** Plaver **TDs** Rob Gronkowski, NE 58 1. Jimmy Graham, NO 53 2. 3. Antonio Gates, SD 50 4. Vernon Davis, SF 46 5. Greg Olson, Car. 35
- Compiled 11 career 25-or-more yd. recepts. in 8 career postseason games, which ranks 2nd in 49ers postseason history, trailing WR Jerry Rice (14 recepts. in 23 games).
- Set single-season career highs with 78 recepts., 965 rec. yds. and 13 TD recepts. in 2009. He was one of only two TEs to lead their team in all three categories (Kellen Winlsow, TB). His rec. yds. and TD totals were both single-season records among 49ers TEs alltime.
- He is the only tight end in NFL history to record multiple seasons with 13-or-more TD recepts.
- In 2009, his 13 TD recepts. tied the then-NFL record for most in a season by a TE (Antonio Gates 13 TDs in 2004). Davis' TD recepts. tied for the most in the NFL with former Patriots WR Randy Moss and Cardinals WR Larry Fitzger-

| MOS | T TDs IN A SEASON BY NFL HISTORY | Y A TE IN |
|-------------|-------------------------------------|------------|
| | <u>Player</u> | <u>TDs</u> |
| 1. | Rob Gronkowski, 2011 | 17 |
| 2. | Jimmy Graham, 2013 | 16 |
| 3t . | Vernon Davis, 2013 | 13 |
| | Vernon Davis, 2009 | 13 |
| | Antonio Gates, 2004 | 13 |

ald, making him the third TE (TE Rob Gronkowski - 17; Jimmy Graham - 16) in the Super Bowl era to lead the league (or tie for the lead) in TD recepts.

- Registered his 4th career 100-yd. game in the postseason vs. Bal. (2/3/13) (SB-XLVII). With his performance, he tied TE Keith Jackson for the most 100-yd. rec. games by a tight end in NFL postseason history.
- Tied his single-season career-high with 13 TD recepts. in 2013.



- The two-time Pro-Bowl selection is the 49ers franchise leader in receptions, yards and TDs by a tight end.
- Is the only TE in NFL history to record multiple seasons with 13-or-more TD receptions.
- An entrepeneur, entered the art gallery business and owns a Jamba Juice located in Santa Clara.
- Joined forces with Capes4Heroes in December of 2014 in a visit to El Camino Hospital in Mountain View. Davis interacted with the children at the hospital and laughed with them while running through the hall with super hero capes on.
- Named the recipient of the Len Eshmont Award in 2009, the 49ers most prestigious annual honor. The Len Eshmont Award honors the player who best exemplifies the "inspirational and courageous play" of Len Eshmont and is voted on by the players.

DAVIS' GAME-BY-GAME

| 2015 | | | | | | | | |
|--------|--------|-----|-----|-----|-----------------|------|----|----|
| Date | Opp | W/L | P/S | Rec | Yds | Avg | Lg | TD |
| Sep 14 | Min | W | 1/1 | 4 | 47 | 15.7 | 20 | 0 |
| Sep 20 | at Pit | L | 1/1 | 5 | 62 | 12.4 | 43 | 0 |
| Sep 27 | at Arz | L | 1/1 | 0 | 0 | _ | 0 | 0 |
| Oct 4 | GB | L | _ | _ | INACTIVE (Knee) | _ | - | - |
| Oct 11 | at NYG | L | _ | _ | INACTIVE (Knee) | _ | - | - |
| Oct 18 | Bal | | | | | | | |
| Oct 22 | Sea | | | | | | | |
| Nov 1 | at StL | | | | | | | |
| Nov 8 | Atl | | | | | | | |
| Nov 22 | at Sea | | | | | | | |
| Nov 29 | Arz | | | | | | | |
| Dec 6 | at Chi | | | | | | | |
| Dec 13 | at Cle | | | | | | | |
| Dec 20 | Cin | | | | | | | |
| Den 27 | at Det | | | | | | | |
| Jan 3 | StL | | | | | | | |
| TOTALS | | | 3/3 | 9 | 109 | 12.1 | 43 | 0 |

- Recorded 8 recepts. for a career-high 180 yds. and 2 TDs vs. Arz. (10/13/13). It marked his 6th career multi-TD game, and 2nd of the season. Davis is the only TE in NFL history to tally 180 yds. rec. in both a regular season and postseason game [180 vs. NO (1/14/12 NFC-D)]. He became the first TE in franchise history to record a TD recept. of 60-or-more yds. in consecutive weeks with his 61-yd. TD recept. vs. Arz. (10/13) [64-yd. TD recept. vs. Hou. (10/6)], and the first in the NFL since 1969. Davis registered 7 recepts. for 171 yds. and 2 TDs in the first half, marking the 3rd time in his career he had 100-or-more yds. in a half.
- Pulled in 5 recepts. for 79 yds. and 1 TD at TB (12/15/13), notching his 12th TD recept. of the season. Davis became the 1st TE in NFL history to register at least 12 TD recepts. in two different seasons (13 in 2009).



PRO BOWL HAWAII 01.26.14

GOLDMINE

• During the holiday season in 2014, Davis teamed up with Capes4Heroes to visit children at El Camino Hospital in Mountain View. Capes4Heroes is a non-profit organization that designs capes for children with life threatening illnesses. The capes symbolize strength and courage and empower them to continue fighting. "Any time you give back, you're putting smiles on individual's faces. It's all about helping and lending your services to make things better. "



- Davis opened his own Jamba Juice location in Santa Clara, CA, on March 1, 2013. "Not only are you helping people with a job opportunity, you are helping them to stay healthy and live an active and healthy lifestyle," Davis said about his business.
- On December 10, 2012, Davis celebrated the grand opening of his new art gallery, Gallery 85, which is located in San Jose's upscale Santana Row and features pieces by Davis himself. Vernon has always had an affinity for art and is an avid admirer of Michelangelo and the Renaissance period. In 2010 and 2011, he got the opportunity to give back to his passion for art. Director of Cultural Affairs for the San Francisco Arts Commis-



sion Luis R. Cancel, in conjunction with the Young at Art Festival, a project of the San Francisco Unified School District and the Fine Arts Museum of San Francisco, announced the launch of "Art Impact." Vernon was the inaugural speaker for Art Impact, and the San Francisco Unified School District created a scholarship in Davis' name, called the Vernon Davis Visual Arts Scholarship, which will provide tuition support to a San Francisco youth interested in pursuing a career in the visual arts. In May of 2011, he handed out his first scholarship to San Francisco high school student, Sheryl Quock, a promising fashion designer.

After a breakout season in 2009, Davis was named the recipient of the Len Eshmont Award, the 49ers most prestigious annual honor. The Len Eshmont Award honors the player who best exemplifies the "inspirational and courageous play" of Len Eshmont and is voted on by the players.

- During the 2010 offseason, Davis traveled to Afghanistan with five fellow NFL players as part of the NFL-USO tour. They first stopped at AI Udeid Air Force Base, 40 miles outside of Doha, Qatar, then traveled on to Bagram Air Force Base in Afghanistan. The trip gave him perspective and knowledge of the efforts being put forth by our military in the Middle East.
- Davis is not one to sit back and relax during the offseason. In March of 2010, he joined his younger brother, Vontae, and six other NFL players on a humanitarian trip to Uganda and Rwanda. The crew spent 10 days distributing 22,000 hearing aids throughout the African regions as part of the Pros for Africa organization. "It was amazing. It was breathtaking because you look at these kids who can't hear anything and you plug these hearing aids in their ears and all of a sudden they're responding. You can't do anything but be thankful to be able to help them hear and respond. It brought a lot of emotion. I'm already an emotional guy."
- During the 2010 offseason, Davis and his brother, Vontae, hosted a football and mentoring clinic at Howard University in their native Washington, D.C. "It means a lot to me, because I know how important it is to go out and give back and share some of the lessons and just the gifts that you always wanted as a kid," Davis said. "Growing up in a low-income, poverty area in the inner city of Washington, D.C., I know what it's like. When I think of the kids, it touches me in ways you can't even imagine."
- Davis was named an honorary captain of the USA Curling Team at the 2010 Winter Olympics in Vancouver, BC, Canada. He attended the games and served as an ambassador for the team in order to help gain support for the sport.



When he was a freshman in college, he wanted to honor the person who raised him to be the person he is today, his grandmother, Adaline. He decided to get a tattoo on the inside of his left arm with her name. His grandmother's reaction wasn't a good one at first, but she understood why he did it because in Davis' words, he could look onto the inside of his left arm just to think of her. "She's really influenced me and really pushed me, made me open my eyes and see that besides football, there are other things that I can get involved with if I don't make it." Adaline was the one who raised most of his siblings and gave Vernon direction in his life, teaching him to set goals and molding him into the person he is today.

| | | | | | DAVIS' | CAREE | R STA | TISTICS | | | | | |
|-------------|-------------|-----------|-----------|-----|------------|------------|-------|-----------|-----|------------|--------|----|-----------|
| | | | | | R | ECEIVING | | | | R | USHING | | |
| YEAR | TEAM | <u>GP</u> | <u>GS</u> | NO | YDS | <u>AVG</u> | LG | <u>TD</u> | ATT | YDS | AVG | LG | <u>TD</u> |
| 2006 | SF | 10 | 8 | 20 | 265 | 13.3 | 52t | 3 | 2 | 5 | 2.5 | 9 | 0 |
| 2007 | SF | 14 | 14 | 52 | 509 | 9.8 | 31 | 4 | 0 | 0 | - | - | 0 |
| 2008 | SF | 16 | 16 | 31 | 358 | 11.5 | 57 | 2 | 1 | 11 | 11.0 | 11 | 0 |
| 2009 | SF | 16 | 16 | 78 | 965 | 12.4 | 73t | 13 | 0 | 0 | - | - | 0 |
| 2010 | SF | 16 | 16 | 56 | 914 | 16.3 | 66t | 7 | 0 | 0 | - | - | 0 |
| 2011 | SF | 16 | 16 | 67 | 792 | 11.8 | 44 | 6 | 2 | -5 | -2.5 | -2 | 0 |
| 2012 | SF | 16 | 16 | 41 | 548 | 13.4 | 53 | 5 | 0 | 0 | - | - | 0 |
| 2013 | SF | 15 | 15 | 52 | 850 | 16.3 | 64t | 13 | 0 | 0 | - | - | 0 |
| 2014 | SF | 14 | 14 | 26 | 245 | 9.4 | 29t | 2 | 1 | 4 | 4.0 | 4 | 0 |
| 2015 | SF | 3 | 3 | 9 | 109 | 12.1 | 43 | 0 | 0 | 0 | - | - | 0 |
| TOTALS | | 135 | 133 | 431 | 5,555 | 12.9 | 73t | 55 | 6 | 15 | 2.5 | 11 | 0 |

PLAYOFFS

| | | | | | R | ECEIVING | | | | R | USHING | | |
|--------|------|----|----|----|------------|----------|-----|-----------|-----|-----|--------|----|----|
| YEAR | TEAM | GP | GS | NO | <u>YDS</u> | AVG | LG | <u>TD</u> | ATT | YDS | AVG | LG | TD |
| 2011 | SF | 2 | 2 | 10 | 292 | 29.2 | 73t | 4 | 0 | 0 | - | - | 0 |
| 2012 | SF | 3 | 3 | 12 | 254 | 21.2 | 44 | 1 | 0 | 0 | - | - | 0 |
| 2013 | SF | 3 | 3 | 5 | 54 | 10.8 | 28t | 2 | 0 | 0 | _ | - | 0 |
| TOTALS | | 8 | 8 | 27 | 600 | 22.2 | 73t | 7 | 0 | 0 | - | - | 0 |

Additional Statistics:

Fumbles-Lost - 8-5: 1-1 in 2006, 1-1 in 2007, 2-1 in 2008, 3-1 in 2011, 1-1 in 2013

Milestones:

NFL Debut: at Arz. (9/10/06); **First Start:** at Arz. (9/10/06); **First Reception:** at Arz. (9/10/06 – 31–yd. pass from QB Alex Smith); **100th Reception:** at StL (12/21/08 – 17–yd. pass from QB Shaun Hill); **250th Reception:** at Cin. (9/25/11 – 39–yd. pass from QB Alex Smith); **350th Reception:** vs. GB (9/8/13 – 37– yd. pass from QB Colin Kaepernick); **First TD Reception:** at Arz. (9/10/06 – 31–yd. pass from QB Alex Smith); **25th Career TD Reception:** vs. Oak. (10/17/10 – 17–yd. pass from QB Alex Smith); **50th Career TD Reception:** vs. StL (12/1/13 – 17–yd. pass from QB Colin Kaepernick); **100–Yd. Games:** 9, Last vs. Arz. (10/14/13 – 180 yds.); **Multi–TD Games:** 7, Last at Dal. (9/7/14 – 2 TDs); **100th Career Game:** at StL (12/2/12); **100th Career Start:** at NE (12/16/12)

DAVIS' CAREER HIGHS

Receptions: Regular Season – 10 vs. Ten. (11/8/09); Postseason – 7 vs. NO (1/14/12) **Receiving Yards:** Regular Season – 180 vs. Arz. (10/13/13); Postseason – 180 vs. NO (1/14/12) Long Reception: Regular Season - 73t at StL (1/3/10); Postseason - 73t vs. NYG (1/22/12)

TD Receptions: 3 at Hou. (10/25/09); Postseason - 2 (2 times) Last vs. NYG (1/22/12)

DAVIS' TRANSACTIONS

Originally the first of two 1st-round (6th pick overall) draft choices by SF in 2006...Signed a five-year contract extension through 2015 on 9/11/10.



PHIL DAWSON

ŴТ

200

5-11

College 🎾

TEXAS



BORN 1.23.75 // DALLAS, TX // LAKE HIGHLANDS HS, DALLAS, TX 17TH YEAR // ACQUIRED FA IN '13

AWARDS & HONORS

- 2001: AFC Special Teams Player of the Week (Week 3)
- 2005: AFC Special Teams Player of the Week (Week 15)



- **2013:** NFC Special Teams Player of the Week (Week 14)
- 2014: NFC Special Teams Player of the Week (Week 5)

DAWSON'S GOLDEN NUGGETS

- Holds the highest all-time FG percentage among kickers with 300-or-more FG made in NFL history (84.1%).
- In 2013, set the 49ers franchise record with 27 consecutive FG made.
- Is a perfect 9-for-9 on FGs made and 9-for-9 on XPA in his playoff career.
- Was part of an infamous field goal attempt against the Baltimore Ravens in 2012 that eventually led to a rule dubbed the "Phil Dawson Rule." Dawson kicked a 51-yard field goal on the final play of regulation that bounced off the left upright and caromed off the rear "gooseneck" attachment behind the crossbar. The attempt was originally ruled no good, but the officials reversed the call following a discussion even though the play was not technically reviewable. The next year, a rule change was made to allow certain field goals to be reviewed by instant replay.
- His wife, Shannon, is a professional singer, who performed as a backup singer for Wayne Newton in Las Vegas. She released her country/contemporary Christian mix album titled Redemption on September 11, 2013.

| | D | AWSC | N'S | GAME-I | BY-GAN | IE |
|--------|--------|------|-----|--------|--------|---------------|
| 2015 | | | | | | |
| Date | Орр | W/L | Pts | XP-XPA | FG-FGA | Kick-By-Kick |
| Sep 14 | Min | W | 8 | 2–2 | 2-3 | 28B (30) (25) |
| Sep 20 | at Pit | L | 4 | 1–1 | 1–1 | (47) |
| Sep 27 | at Arz | L | 1 | 1–1 | 0-0 | |
| Oct 4 | GB | L | 3 | 0-0 | 1–1 | (33) |
| Oct 11 | at NYG | L | 9 | 3–3 | 2–2 | (43) (22) |
| Oct 18 | Bal | | | | | |
| Oct 22 | Sea | | | | | |
| Nov 1 | at StL | | | | | |
| Nov 8 | Atl | | | | | |
| Nov 22 | at Sea | | | | | |
| Nov 29 | Arz | | | | | |
| Dec 6 | at Chi | | | | | |
| Dec 13 | at Cle | | | | | |
| Dec 20 | Cin | | | | | |
| Dec 27 | at Det | | | | | |
| Jan 3 | StL | | | | | |
| TOTALS | | | 25 | 7–7 | 6–7 | Long – 47 |

CAREER HIGHLIGHTS

- One of 19 players in NFL history to surpass 1,500 points scored (1,511).
- Has the highest all-time FG percentage, among kickers with 300-or-more FGs made, in NFL history at 84.1%.
- Set the 49ers franchise record with 27 consecutive made FGs in 2013 (10/6/13 - 12/29/13), passing K Joe Nedney's previous mark of 18 in a row (11/26/06 - 9/30/07).

| MOST CONSECUTIVE | |
|------------------|------------|
| <u>Player</u> | <u>FGs</u> |
| 1. Phil Dawson | 27 |
| 2. Joe Nedney | 18 |
| 3. Mike Cofer | 17 |
| 4t. Wade Richey | 16 |
| Gary Anderson | 16 |

- Ranks as the Browns franchise leader in FG percentage with a mark of 84% (305-363).
- Is 1st on the Browns all-time made FGs list with 305 kicks made.
- Ranks 2nd in Browns franchise history with 1,265 career points (Lou Groza 1,349).
- Dawson's total of 33 FGs from 50-or-more yds. ranks 6th in NFL history, while his percentage from the 50-plus yd. range of 68.8% (33 of 48) ranks 4th.
- Holds the Browns franchise single-season record with 30 FGs made in 2008.
- Is the only player in Browns franchise history to account for six 100-point seasons.
- In 2008, he became the first player in Browns franchise history to convert a 50+ yd. FG in three consecutive games.
- In 2004, he established a Browns franchise record with 27 consecutive FGs made [vs. SD (10/19/03) vs. NYJ (11/21/04)], only to one-up his own record in 2012 with 29 consecutive FGs made [vs. Bal. (12/4/11) at Oak. (12/2/12)].
- Finished the 2013 regular season with the 2nd most made FGs (32) and pts. scored (140) in 49ers franchise history.
- According to the Elias Sports Bureau, Dawson, who also holds the Cleveland Browns franchise record for most consecutive made FGs (27), joined K Olindo Mare (Mia. and Sea.) and Neil Rackers (Arz. and Hou.) as the only kickers who currently hold the record for most consecutive made FGs for two different franchises.

GOLDMINE

- During the 2008 and 2011 seasons, Dawson teamed up with the Adoption Network to invite families who have recently adopted children to each Browns home game so they can form new memories as a family. "The reason behind all this is my wife was adopted so we have a pretty special place in our hearts for families trying to adopt," Dawson said.
- Was active in the Cleveland community and founded the "Dawson's 4 Adoption" season ticket program which provided tickets, apparel and food for the Adoption Network Cleveland organization.
- Dawson's two main hobbies now are actually his first two parttime jobs growing up. His first official job in middle school was driving the tractor that picks up the golf balls at the driving range.
 "For every tray of balls I would bring in and pour in the washer, I'd get \$3," said Dawson. "The busier the driving range, the more money I made." His other job was mowing lawns. He and a friend would mow about 30 lawns every week during the summers. "I love golf and I love yard work," he said.

| | | | | DAWSC | N'S CARE | ER STAT | ISTICS | | | | |
|-------------|-------------|----------|-----------|------------|------------|-----------|------------|------------|------------|----|------------|
| YEAR | TEAM | <u>G</u> | <u>XP</u> | <u>XPA</u> | <u>PCT</u> | FG | FGA | PCT | <u>BLK</u> | LG | <u>PTS</u> |
| 1999 | CLE | 15 | 23 | 24 | 95.8 | 8 | 12 | 66.7 | 0 | 49 | 47 |
| 2000 | CLE | 16 | 17 | 17 | 100.0 | 14 | 17 | 82.4 | 0 | 45 | 59 |
| 2001 | CLE | 16 | 29 | 30 | 96.7 | 22 | 25 | 88.0 | 0 | 48 | 95 |
| 2002 | CLE | 16 | 34 | 35 | 97.1 | 22 | 28 | 78.6 | 1 | 52 | 100 |
| 2003 | CLE | 13 | 20 | 21 | 95.2 | 18 | 21 | 85.7 | 0 | 52 | 74 |
| 2004 | CLE | 16 | 28 | 28 | 100.0 | 24 | 29 | 82.8 | 0 | 50 | 100 |
| 2005 | CLE | 16 | 19 | 21 | 90.5 | 27 | 29 | 93.1 | 0 | 44 | 100 |
| 2006 | CLE | 16 | 25 | 25 | 100.0 | 21 | 29 | 72.4 | 0 | 51 | 88 |
| 2007 | CLE | 16 | 42 | 43 | 97.7 | 26 | 30 | 86.7 | 1 | 51 | 120 |
| 2008 | CLE | 16 | 18 | 18 | 100.0 | 30 | 36 | 83.3 | 0 | 56 | 108 |
| 2009 | CLE | 11 | 18 | 19 | 94.7 | 17 | 19 | 89.5 | 0 | 49 | 69 |
| 2010 | CLE | 16 | 28 | 28 | 100.0 | 23 | 28 | 82.1 | 0 | 48 | 97 |
| 2011 | CLE | 16 | 20 | 20 | 100.0 | 24 | 29 | 82.8 | 2 | 54 | 92 |
| 2012 | CLE | 16 | 29 | 29 | 100.0 | 29 | 31 | 93.5 | 1 | 53 | 116 |
| 2013 | SF | 16 | 44 | 44 | 100.0 | 32 | 36 | 88.9 | 0 | 56 | 140 |
| 2014 | SF | 16 | 33 | 33 | 100.0 | 25 | 31 | 80.6 | 1 | 55 | 108 |
| 2015 | SF | 5 | 7 | 7 | 100.0 | 6 | 7 | 80.0 | 1 | 47 | 25 |
| TOTALS | | 252 | 434 | 442 | 98.2 | 368 | 437 | 84.1 | 7 | 56 | 1,538 |
| PLAYOF | FS | | | | | | | | | | |
| YEAR | TEAM | <u>G</u> | <u>XP</u> | <u>XPA</u> | <u>PCT</u> | <u>FG</u> | FGA | <u>PCT</u> | <u>BLK</u> | LG | <u>PTS</u> |
| 2002 | CLE | 1 | 3 | 3 | 100.0 | 2 | 2 | 100.0 | 0 | 31 | 9 |
| 2013 | SF | 3 | 6 | 6 | 100.0 | 7 | 7 | 100.0 | 0 | 49 | 27 |
| TOTALS | | 4 | 9 | 9 | 100.0 | 9 | 9 | 100.0 | 0 | 49 | 36 |

Additional Statistics:

Punting – 8–209: 2002 (2–36 yds.; 18.0 avg; 18.0 net avg.); 2003 (1–29 yds.; 29.0 avg.; 29.0 net avg.); 2005 (2–53 yds.; 26.5 avg.; 26.5 net avg.); 2006 (2–58 yds.; 29.0 avg.; 19.0 net avg.); 2008 (1–33 yds.; 33.0 avg.; 33.0 net avg.)

Passing - 1-1-10-0-0 TDs: 2009 (1-1-10-0-0 TDs)

Rushing – 2–18–1 TD: 1999 (1–4–1 TD); 2003 (1–14)

Special Teams Tackles – 1: 2014 (1)

Milestones:

NFL Debut: at Ten. (9/19/99); First FG: at Ten. (9/19/99); 100th FG Made: at Bal. (11/7/04); 200th FG Made: at Buf. (11/17/08); 300th FG Made: at Oak. (12/2/12); First PAT: at Bal. (9/26/99); 100th PAT Made: at Bal. (12/22/02); 200th PAT Made: vs. Cin. (9/16/07); 300th PAT Made: at Cin. (12/19/10); 400th PAT Made: vs. Chi. (9/14/14); 500th Career Point: vs. Chi. (10/9/05); 1,000th Career Point: at NO (10/24/10); 100–Point Seasons: 7, Last in 2013 (129)

| | | | DAWS | SON'S CA | REER | FIELD G | OAL S | TATISTIC | S | | | |
|-------------|-------------|-------------|------------|--------------|------------|--------------|------------|--------------|------------|------------|------------|------------|
| YEAR | TEAM | <u>1–19</u> | PCT | <u>20–29</u> | PCT | <u>30–39</u> | PCT | <u>40–49</u> | PCT | <u>50+</u> | PCT | <u>T0T</u> |
| 1999 | CLE | 0/0 | - | 2/2 | 100.0 | 3/5 | 60.0 | 3/5 | 60.0 | 0/0 | - | 8/12 |
| 2000 | CLE | 3/3 | 100.0 | 4/4 | 100.0 | 5/5 | 100.0 | 2/5 | 40.0 | 0/0 | - | 14/17 |
| 2001 | CLE | 0/0 | _ | 10/10 | 100.0 | 8/9 | 88.9 | 4/6 | 66.7 | 0/0 | - | 22/25 |
| 2002 | CLE | 0/0 | - | 9/10 | 90.0 | 6/8 | 75.0 | 5/7 | 71.4 | 2/3 | 66.7 | 22/28 |
| 2003 | CLE | 2/2 | 100.0 | 7/7 | 100.0 | 4/5 | 80.0 | 3/5 | 60.0 | 2/2 | 100.0 | 18/21 |
| 2004 | CLE | 0/0 | _ | 11/11 | 100.0 | 6/8 | 75.0 | 6/9 | 66.7 | 1/1 | 100.0 | 24/29 |
| 2005 | CLE | 2/2 | 100.0 | 11/11 | 100.0 | 9/11 | 81.8 | 5/5 | 100.0 | 0/0 | - | 27/29 |
| 2006 | CLE | 0/0 | - | 5/6 | 83.3 | 9/10 | 90.0 | 6/12 | 50.0 | 1/1 | 100.0 | 21/29 |
| 2007 | CLE | 2/2 | 100.0 | 9/10 | 90.0 | 7/8 | 87.5 | 7/8 | 87.5 | 1/2 | 50.0 | 26/30 |
| 2008 | CLE | 0/0 | - | 10/10 | 100.0 | 12/14 | 85.7 | 5/6 | 83.3 | 3/6 | 50.0 | 30/36 |
| 2009 | CLE | 0/0 | - | 7/7 | 100.0 | 5/5 | 100.0 | 5/6 | 83.3 | 0/1 | 0.0 | 17/19 |
| 2010 | CLE | 3/3 | 100.0 | 7/7 | 100.0 | 10/10 | 100.0 | 3/5 | 60.0 | 0/3 | 0.0 | 23/28 |
| 2011 | CLE | 0/0 | - | 7/9 | 77.8 | 3/4 | 75.0 | 7/8 | 87.5 | 7/8 | 87.5 | 24/29 |
| 2012 | CLE | 0/0 | - | 8/9 | 88.9 | 8/9 | 88.9 | 6/6 | 100.0 | 7/7 | 100.0 | 29/31 |
| 2013 | SF | 0/0 | - | 12/13 | 92.3 | 6/6 | 100.0 | 10/11 | 90.9 | 4/6 | 66.7 | 32/36 |
| 2014 | SF | 0/0 | - | 6/6 | 100.0 | 8/9 | 88.9 | 5/7 | 71.4 | 6/9 | 66.7 | 25/31 |
| 2015 | SF | 0/0 | - | 2/3 | 66.7 | 2/2 | 100.0 | 2/2 | 100.0 | 0/0 | - | 6/7 |
| TOTALS | | 12/12 | 100.0 | 127/134 | 94.8 | 111/128 | 86.7 | 83/112 | 74.1 | 34/49 | 69.4 | 368/437 |
| PLAYOFFS | 6 | | | | | | | | | | | |
| YEAR | TEAM | <u>1–19</u> | PCT | <u>20–29</u> | PCT | <u>30–39</u> | <u>PCT</u> | <u>40–49</u> | PCT | <u>50+</u> | PCT | <u>T0T</u> |
| 2002 | CLE | 0/0 | - | 1/1 | 100.0 | 1/1 | 100.0 | 0/0 | - | 0/0 | - | 2/2 |
| 2013 | SF | 0/0 | - | 3/3 | 100.0 | 3/3 | 100.0 | 1/1 | 100.0 | 0/0 | - | 7/7 |
| TOTALS | | 0/0 | - | 4/4 | 100.0 | 4/4 | 100.0 | 1/1 | 100.0 | 0/0 | - | 9/9 |
| | | | | | | | | | | | | |

DAWSON'S TRANSACTIONS

Originally signed as an undrafted free agent with Oak. on 4/24/98...Waived by Oak. on 8/18/98...Claimed by NE via waivers on 8/21/98...Waived by NE on 8/30/98...Signed to NE practice squad on 8/31/98...Signed by Cle. on 3/25/99...Re–signed with Cle. on 4/26/02...Re–signed with Cle. on 7/15/05...Re–signed with Cle. as a franchise player on 7/30/11...Re–signed with Cle. as a franchise player on 3/19/12...Signed with SF on 3/19/13... Re–signed with SF on a two–year contract on 3/11/14.



JORDAN DEVEY

320

COLLEGE 🎾

MEMPHIS

BORN 1.11.89 // AMERICAN FORK, UT // AMERICAN FORK HS, AMERICAN FORK, UT 3RD YEAR // ACQUIRED TR IN '15 - NE

2015 HIGHLIGHTS

Part of an offensive line group that helped the team rush for 230 total yds. vs. Min (9/14), the most in franchise history during a season opening game. The O-Line helped pave the way for RB Carlos Hyde as he rushed for a NFL Week 1-high of 168 yds. and 2 TDs.

6-6

GOLDMINE

- Did not play football in high school after being diagnosed with Osgood-Schlatter disease, an inflammation of the patellar ligament in the knee, in junior high. Instead, he joined the nationally acclaimed marching band at American Fork HS as a tuba player.
- Turned down several music scholarships after performing as a tuba player in the high school band in order to serve a two-year church mission in Costa Rica for The Church of Jesus Christ of Latter-day Saints (LDS). In 2009, after his mission trip, he discovered the disease had subsided and walked on to the football team at Snow Junior College in Ephraim, UT.
- Prior to his mission work, he took a job working security on the graveyard shift for a computer company. For twelve hours a day and five days a week, he checked diesel rigs bringing in shipments.

2014 (NEW ENGLAND)

- Saw action in seven games with the Patriots, including four starts.
- Made his NFL debut and first start at right guard in the season opener for New England at Mia. (9/7).
- Made his first career start at left guard vs. NYJ (10/16).

DEVEY'S GOLDEN NUGGETS

- Did not play football in high school due to being diagnosed with Osgood-Schlatter Disease in junior high.
- Turned down music scholarships as a tuba player in order to serve a two-year church mission in Costa Rica.

2013 (BALTIMORE/NEW ENGLAND)

- Signed with the Baltimore Ravens as an undrafted free agent on 5/3.
- Added to the Baltimore Ravens practice squad on 9/1 and was waived on 9/2.
- Signed to the New England Patriots practice squad on 9/3 where he spent the remainder of the season.

COLLEGE

Played two years at Memphis after transferring from Snow Junior College. Started at left guard for the East team at the 2013 East-West Shrine game. Was on the field for all 1,558 snaps during his two years at Memphis. Named team MVP after his senior season in 2012. Named offensive player of the year in 2010 for Snow Junior College after walking on in 2009.

PERSONAL

- Attended American Fork (UT) High School where he did not play football after suffering from Osgood-Schlatter Disease in junior high.
- Married to Linsey Hodgkiss, a former Snow basketball player.
- Born Jordan Devey (1/11/89) in American Fork, UT.

DEVEY'S CAREER STATISTICS

GAMES/STARTS - 12/9; 2014 (7/4); 2015 (5/5).

Milestones:

NFL Debut: at Mia. (9/7/14); First Start: at Mia. (9/7/14);

DEVEY'S TRANSACTIONS

Originally signed by Bal. as an undrafted free agent on 5/3/13...Waived by Bal. on 8/30/13...Signed to the Bal. practice squad on 9/1/13...Waived by Bal. on 9/2/13...Signed to the NE practice squad on 9/3/13...Traded to SF on 8/18/15.



NTON DIAL

6-5

WI

318

COLLEGE

ALABAMA

BORN 7.21.90 // CLAY, AL // CLAY-CHALKVILLE HS, CLAY, AL 3RD YEAR // ACQUIRED D-5 IN '13

GOLDMINE

In 2014, Dial started his own foundation called "QD Kids." The mission is "to show love and support to underprivileged kids today so they will have the best opportunity to be our leaders of tomorrow." Dial held a fundraiser at a bowling alley that also featured the raffling of autographed jerseys and held a holiday toy drive in December of 2014 to benefit his foundation.



- Dial connected with Alex Fernandez, a 20-year-old 49ers fan who lost his battle with brain cancer in July of 2015. One of the things that Fernandez wanted to do before he passed was to see a 49ers game at Levi's® Stadium. Through "QD Kids," Dial sent Fernandez a package consisting of 49ers items: A team blanket, jerseys from QB Colin Kaepernick and LB Patrick Willis, an autographed football, hats and a poster. Dial included a signed jersey of his own and also included a video message for Fernandez. After he passed, Dial said on Twitter, "I want Alex Fernandez to know that he has made a difference in my life by sharing his story," Dial wrote. "He is my hero, and people like him encourage me to continue our work through our non-profit QD Kids. I lead this non-profit in order to make 'moments' count for all children and adults who are combating challenges in their life. My first game is going to be dedicated to him for being a brave hero and for making a difference in the lives of others."
- In 2015, Dial was very active during the offseason. He spent time at the Bill Wilson Center with underprivileged youth, participated in a Special Olympics basketball game and helped a terminal cancer patient check 'attending a 49ers game' off his bucket list by visiting him in the hospital and supplying him with a bunch of 49ers gear.
- As an event for "QD Kids," Dial helped organize a fundraiser called "Bowling 4 Backpacks" in July of 2015. All of the proceeds from the event went directly to buying school supplies and backpacks for kids in need.
- Dial's church family has played a major role in his life and has positively impacted him, making him the man he is today. "They have supported me a lot throughout the years," said Dial. "They encouraged me and praved with me. I would say my church family is my biggest supporter that I have right now and has helped me to get where I am today."

DIAL'S GOLDEN NUGGETS

- Earned his first career NFL start at NYG (11/16) and first career sack at NO (11/9) during the 2014 season.
- Dial's mother passed away when he was 10. His father fell on difficult times, ultimately unable to support him any longer and he was brought in by the families of his church.

DIAL'S GAME-BY-GAME

| 2015 | | | | | | | | | | | | | | |
|--------|--------|-----|-----|-----|-----|-----|-----|-----|-----|-----|----|----|----|------------|
| Date | Орр | W/L | P/S | Tot | Sol | Ast | Sk | Yds | Int | Yds | PD | FF | FR | <u>Yds</u> |
| Sep 14 | Min | W | 1/1 | 2 | 1 | 1 | 0.0 | 0.0 | 0 | 0 | 0 | 0 | 0 | 0 |
| Sep 20 | at Pit | L | 1/1 | 2 | 2 | 0 | 0.0 | 0.0 | 0 | 0 | 0 | 0 | 0 | 0 |
| Sep 27 | at Arz | L | 1/1 | 3 | 3 | 0 | 0.0 | 0.0 | 0 | 0 | 0 | 0 | 0 | 0 |
| Oct 4 | GB | L | 1/1 | 5 | 4 | 1 | 0.0 | 0.0 | 0 | 0 | 0 | 0 | 0 | 0 |
| Oct 11 | at NYG | L | 1/1 | 7 | 2 | 5 | 0.0 | 0.0 | 0 | 0 | 0 | 0 | 0 | 0 |
| Oct 18 | Bal | | | | | | | | | | | | | |
| Oct 22 | Sea | | | | | | | | | | | | | |
| Nov 1 | at StL | | | | | | | | | | | | | |
| Nov 8 | Atl | | | | | | | | | | | | | |
| Nov 22 | at Sea | | | | | | | | | | | | | |
| Nov 29 | Arz | | | | | | | | | | | | | |
| Dec 6 | at Chi | | | | | | | | | | | | | |
| Dec 13 | at Cle | | | | | | | | | | | | | |
| Dec 20 | Cin | | | | | | | | | | | | | |
| Dec 27 | at Det | | | | | | | | | | | | | |
| Jan 3 | StL | | | | | | | | | | | | | |
| TOTALS | | | 5/5 | 19 | 12 | 7 | 0.0 | 0.0 | 0 | 0 | 0 | 0 | 0 | 0 |

| | | | | | | DI/ | AL'S CAI | REER ST | ratis' | TICS | | | | | | |
|-------------|-------------|----|-----------|-----|------------|------------|--------------|------------|--------|------------|----------------------|--------------|-----------|-----------|--------|------------|
| | | | | | TACKLES | | | | | II | ITERCEP ⁻ | FIONS | | F | UMBLES |) |
| YEAR | TEAM | GP | <u>GS</u> | TOT | <u>SOL</u> | <u>AST</u> | SACKS | <u>YDS</u> | INT | <u>YDS</u> | LG | <u>TD</u> | <u>PD</u> | <u>FF</u> | FR | YDS |
| 2013 | SF | 3 | 0 | 2 | 1 | 1 | 0.0 | 0.0 | 0 | 0 | - | 0 | 0 | 0 | 0 | 0 |
| 2014 | SF | 14 | 6 | 57 | 28 | 29 | 2.0 | 7.0 | 0 | 0 | _ | 0 | 1 | 0 | 0 | 0 |
| 2015 | SF | 5 | 5 | 19 | 12 | 7 | 0.0 | 0.0 | 0 | 0 | - | 0 | 0 | 0 | 0 | 0 |
| TOTALS | | 22 | 11 | 78 | 41 | 37 | 2.0 | 7.0 | 0 | 0 | - | 0 | 1 | 0 | 0 | 0 |
| PLAYOF | FS | | | | | | | | | | | | | | | |
| | | | | | TACKLES | | | | | I | ITERCEP ⁻ | FIONS | | F | UMBLES | |
| YEAR | TEAM | GP | <u>GS</u> | TOT | <u>SOL</u> | <u>AST</u> | SACKS | <u>YDS</u> | INT | YDS | LG | <u>TD</u> | <u>PD</u> | FF | FR | YDS |
| 2013 | SF | 0 | 0 | 0 | 0 | 0 | 0.0 | 0.0 | 0 | 0 | - | 0 | 0 | 0 | 0 | 0 |
| TOTALS | | 0 | 0 | 0 | 0 | 0 | 0.0 | 0.0 | 0 | 0 | - | 0 | 0 | 0 | 0 | 0 |
| | | | | | | | | | | | | | | | | |

Milestones:

NFL Debut: at Ten. (10/20/13); First Start: at NYG (11/16/14); First Career Sack: at NO (11/9/14)

DIAL'S CAREER HIGHS

Total Tackles: 12 vs. Sea. (11/27/14) **Solo:** 7 vs. Sea. (11/27/14) **Assists:** 5 (3 times) at NYG (10/11/15) **Sacks:** 1.0 (2 times) Last vs. SD (12/20/14)

DIAL'S TRANSACTIONS

Originally a 5th-round (157th overall) draft choice by SF in 2013...Placed on the Reserve/Non-Football Injury List on 8/27/13...Activated from the Reserve/Non-Football Injury List on 10/19/13.



ENN DORSEY

ŴТ

297

6-1

COLLEGE

LOUISIANA STATE


BORN 8.1.85 // GONZALEZ, LA // EAST ASCENSION HS, GONZALES, LA 8TH YEAR // ACQUIRED FA IN '13

AWARDS & HONORS

2013: 49ers Blue Collar Player of the Year - Defense

GOLDMINE

• In 2011, Dorsey teamed up with PETA, urging dog owners across the country to protect their pets during harsh weather conditions by bringing them indoors. "I love my dog. I don't have any kids, so he's like my best friend. PETA came to my house and did a photo shoot with myself, and my three-year-old English Bulldog, Bugsy. It was cool. It was a good deal working with PETA. It was for a good cause and it was fun."



- Had the nickname 'Putt' as an infant because he would only get . up and walk when a Putt-Putt commercial would come on TV.
- Growing up, Dorsey's grandmother, Pearl Nabor, introduced him . to the San Francisco 49ers, foreshadowing his future with the team, "I used to watch the 49ers all the time when they had WR Jerry Rice and all of those great players. I used to watch them with my grandma. That was her favorite team. When I came here, it was like, 'Wow, I used to watch these guys all the time.' This was my favorite team and now I get to play for them. My grandmother passed away a few years ago, but she was the person that turned me on to the 49ers."

DORSEY'S GOLDEN NUGGETS

- Registered a career-high 100 tackles during his first season as a member of the 49ers in 2013.
- Started the Glenn Dorsey Foundation which is "Founded on the principle that everyone, regardless of age, socioeconomic background and life circumstance should dream bigger."
- Had to wear metal braces on his legs as a 3-year old due to having severely bowed legs.

DORSEY'S GAME-BY-GAME

| 2015 | _ | | | | | | | | | | | | | |
|--------|--------|-----|-----|-----|-----|-----|-----|-----|-----|-----|----|----|----|------------|
| Date | Орр | W/L | P/S | Tot | Sol | Ast | Sk | Yds | Int | Yds | PD | FF | FR | <u>Yds</u> |
| Sep 14 | Min | W | 1/1 | 4 | 1 | 3 | 0.0 | 0.0 | 0 | 0 | 0 | 0 | 0 | 0 |
| Sep 20 | at Pit | L | 1/1 | 2 | 2 | 0 | 0.0 | 0.0 | 0 | 0 | 0 | 0 | 0 | 0 |
| Sep 27 | at Arz | L | 1/1 | 8 | 4 | 4 | 0.0 | 0.0 | 0 | 0 | 0 | 0 | 0 | 0 |
| Oct 4 | GB | L | 1/0 | 2 | 1 | 1 | 0.0 | 0.0 | 0 | 0 | 0 | 0 | 0 | 0 |
| Oct 11 | at NYG | L | 1/1 | 6 | 4 | 2 | 0.0 | 0.0 | 0 | 0 | 0 | 0 | 0 | 0 |
| Oct 18 | Bal | | | | | | | | | | | | | |
| Oct 22 | Sea | | | | | | | | | | | | | |
| Nov 1 | at StL | | | | | | | | | | | | | |
| Nov 8 | Atl | | | | | | | | | | | | | |
| Nov 22 | at Sea | | | | | | | | | | | | | |
| Nov 29 | Arz | | | | | | | | | | | | | |
| Dec 6 | at Chi | | | | | | | | | | | | | |
| Dec 13 | at Cle | | | | | | | | | | | | | |
| Dec 20 | Cin | | | | | | | | | | | | | |
| Dec 27 | at Det | | | | | | | | | | | | | |
| Jan 3 | StL | | | | | | | | | | | | | |
| TOTALS | | | 5/4 | 22 | 12 | 10 | 0.0 | 0.0 | 0 | 0 | 0 | 0 | 0 | 0 |

DORSEY'S CAREER STATISTICS

| | | | | | TACKLES | | | | | I | ITERCEP | TIONS | | F | UMBLES | ; |
|-------------|-------------|-----------|-----------|------------|------------|------------|--------------|------------|-----|------------|-----------|-----------|-----------|-----------|--------|------------|
| YEAR | TEAM | <u>GP</u> | <u>GS</u> | <u>T0T</u> | <u>SOL</u> | <u>AST</u> | SACKS | YDS | INT | YDS | <u>LG</u> | <u>TD</u> | <u>PD</u> | FF | FR | YDS |
| 2008 | KC | 16 | 16 | 50 | 41 | 9 | 1.0 | 1.0 | 0 | 0 | - | 0 | 1 | 1 | 0 | 0 |
| 2009 | KC | 15 | 14 | 45 | 35 | 10 | 1.0 | 1.0 | 0 | 0 | _ | 0 | 1 | 0 | 3 | 0 |
| 2010 | KC | 16 | 16 | 60 | 38 | 22 | 2.0 | 16.0 | 0 | 0 | - | 0 | 1 | 0 | 1 | 0 |
| 2011 | KC | 15 | 15 | 60 | 41 | 19 | 0.0 | 0.0 | 0 | 0 | _ | 0 | 0 | 0 | 0 | 0 |
| 2012 | KC | 4 | 4 | 7 | 4 | 3 | 0.0 | 0.0 | 0 | 0 | - | 0 | 0 | 0 | 0 | 0 |
| 2013 | SF | 16 | 13 | 100 | 57 | 43 | 2.0 | 11.0 | 0 | 0 | _ | 0 | 0 | 0 | 0 | 0 |
| 2014 | SF | - | - | - | INJ | URED RES | ERVE (Bicep | /Forearm) | - | - | - | _ | - | - | - | - |
| 2015 | SF | 5 | 4 | 22 | 12 | 10 | 0.0 | 0.0 | 0 | 0 | _ | 0 | 0 | 0 | 0 | 0 |
| TOTALS | | 87 | 82 | 344 | 228 | 116 | 6.0 | 29.0 | 0 | 0 | _ | 0 | 3 | 1 | 4 | 0 |

PLAYOFFS

| | | | | | TACKLES | | | | | IN | ITERCEP [®] | TIONS | | F | UMBLES | |
|--------|------|-----------|----|-----|------------|-----|--------------|-----|-----|-----|----------------------|-------|----|----|--------|-----|
| YEAR | TEAM | <u>GP</u> | GS | TOT | <u>SOL</u> | AST | SACKS | YDS | INT | YDS | LG | TD | PD | FF | FR | YDS |
| 2010 | KC | 1 | 1 | 10 | 6 | 4 | 0.0 | 0.0 | 0 | 0 | - | 0 | 0 | 0 | 0 | 0 |
| 2013 | SF | 3 | 2 | 21 | 12 | 9 | 0.0 | 0.0 | 0 | 0 | _ | 0 | 0 | 0 | 0 | 0 |
| TOTALS | | 4 | 3 | 31 | 18 | 13 | 0.0 | 0.0 | 0 | 0 | - | 0 | 0 | 0 | 0 | 0 |

Milestones:

NFL Debut: at NE (9/7/08); First Start: at NE (9/7/08); First Sack: at SD (11/9/08 – QB Philip Rivers); First FF: at Car. (10/5/08 – RB Jonathan Stewart); First FR: vs. NYG (10/4/09 – QB Eli Manning)

DORSEY'S CAREER HIGHS

Total Tackles: Regular Season – 13 vs. StL (12/1/13); Postseason – 10 (2 times) Last at Sea. (1/19/14)

Solo: 8 vs. StL (12/1/13); Postseason – 6 (2 times) Last at Sea. (1/19/14) Assists: 5 (2 times) Last vs. StL (12/1/13); Postseason – 4 (3 times) Last at Sea. (1/19/14)

Sacks: 1.0 (5 times) Last at StL (9/26/13) Passes Defensed: Regular Season - 1 (3 times) Last at StL (12/19/10) Forced Fumbles: 1 at Car. (10/5/08) Fumble Recoveries: 2 vs. Den. (12/6/09)

DORSEY'S TRANSACTIONS

Originally selected in the 1st round (5th overall) by KC in the 2008 NFL Draft...Signed a six-year deal (voidable to five) with KC on 7/26/08...Declared a free agent on 3/12/13...Signed a two-year contract with SF on 3/13/13...Signed a two-year contract extension through the 2016 season on 8/19/14...Placed on the Injured Reserve/Designated for Return List on 9/2/14...Activated from the Injured Reserve/Designated for Return List on 11/17/14...Placed on the Injured Reserve List on 12/13/14.



BRUCE ELLINGTON

ŴТ

197

COLLEGE

WR

SOUTH CAROLINA

BORN 8.22.91 // MONCKS CORNER, SC // BERKELEY HS, MONCKS CORNER, SC 2ND YEAR // ACQUIRED D-4A IN '14

GOLDMINE

• Ellington grew up in Moncks Corner, SC, attended an in-state Division I program, the University of South Carolina, and was drafted by a team in the NFC West, the San Francisco 49ers. His cousin, Andre Ellington, experienced a very similar career path. He grew up in Moncks Corner, SC, attended an in-state Division I school, Clemson, and was drafted by an NFC West team, the Arizona Cardinals.

5-9

- He cites his religion as a major contributor to where he is today.
 "Just taking in every day, praying, asking Him to help me to do things and just going through it and just believing in Him," said Ellington
- Growing up in a very rural area, Ellington believes he is a product of his environment, "I grew up down a dirt road. Nothing but woods around me. A lot of dogs around and that kind of helped me get faster from them chasing after me. Me and my cousin stayed in the backyard or the front yard and played one-on-one football or one-on-one basketball."
- Ellington knows the value of hard work. When he was younger, he would spend his free time cutting lawns during the hot South Carolina summers.
- Participated in the 2nd Annual Tory Dandy Foundation Scholarship Fun Day in Woodruff, SC. Along with 49ers teammate RB Mike Davis and other NFL Players, the athletes signed autographs and raised money to support The Heart Foundation and the ALS Foundation.

ELLINGTON'S GOLDEN NUGGETS

- Is the cousin of Arizona Cardinals RB Andre Ellington. In July of 2015, the two hosted their 2nd Annual "Ellington Elite Football Camp," a free camp held in Moncks Corner, SC.
- Graduated from the University of South Carolina in 3 ½ years with a degree in sociology.
- Also played basketball at South Carolina, playing in 80 games (66 starts) and averaging 11.2 points, 3.0 assists and 2.7 rebounds in his career.

| | | | | | | ELLI | NGTON | N'S G | AME-B | SY-GA | ME | 2 | | | | | | | | | |
|--------|--------|-----|-----|------|-----------------|------|-------|-------|---------|--------|----|-----|------|----|------|-------|----------------|-----|-----|----|----|
| 2015 | | | | | | | | | 2015 Re | turns | | | | | | | | | | | |
| Date | Орр | W/L | P/S | Rec | Yds | Avg | Lg | TD | Date | Орр | KR | Yds | Avg | Lg | TD | PR | FC | Yds | Avg | Lg | TD |
| Sep 14 | Min | W | 1/0 | 2 | 5 | 2.5 | 4 | 0 | Sep 14 | Min | 0 | 0 | 0.0 | _ | 0 | 1 | 1 | 0 | 0.0 | 0 | 0 |
| Sep 20 | at Pit | L | _ | — IN | IACTIVE (Ankle) | _ | _ | _ | Sep 20 | at Pit | _ | - | _ | IN | ACTI | VE (A | nkle) | - | _ | - | _ |
| Sep 27 | at Arz | L | _ | — IN | ACTIVE (Ankle) | _ | - | _ | Sep 27 | at Arz | _ | _ | _ | IN | ACTI | VE (A | nkle) | _ | _ | _ | _ |
| Oct 4 | GB | L | 1/0 | 0 | 0 ` ´ | 0.0 | 0 | 0 | Oct 4 | GB | 1 | 20 | 20.0 | 20 | 0 | Ò | 0 [´] | 0 | 0.0 | _ | 0 |
| Oct 11 | at NYC | ιL | 1/0 | 2 | 39 | 19.5 | 30 | 0 | Oct 11 | at NYG | 1 | 22 | 22.0 | 22 | 0 | 0 | 0 | 0 | 0.0 | _ | 0 |
| Oct 18 | Bal | | | | | | | | Oct 18 | Bal | | | | | | | | | | | |
| Oct 22 | Sea | | | | | | | | Oct 22 | Sea | | | | | | | | | | | |
| Nov 1 | at StL | | | | | | | | Nov 1 | at StL | | | | | | | | | | | |
| Nov 8 | Atl | | | | | | | | Nov 8 | Atl | | | | | | | | | | | |
| Nov 22 | at Sea | | | | | | | | Nov 22 | at Sea | | | | | | | | | | | |
| Nov 29 | Arz | | | | | | | | Nov 29 | Arz | | | | | | | | | | | |
| Dec 6 | at Chi | | | | | | | | Dec 6 | at Chi | | | | | | | | | | | |
| Dec 13 | at Cle | | | | | | | | Dec 13 | at Cle | | | | | | | | | | | |
| Dec 20 | Cin | | | | | | | | Dec 20 | Cin | | | | | | | | | | | |
| Den 27 | at Det | | | | | | | | Dec 27 | at Det | | | | | | | | | | | |
| Jan 3 | StL | | | | | | | | Jan 3 | StL | | | | | | | | | | | |
| TOTALS | | | 3/0 | 4 | 44 | 11.0 | 30 | 0 | TOTALS | | 2 | 42 | 21.0 | 22 | 0 | 1 | 1 | 0 | 0.0 | _ | 0 |
| | | | | | | | | | | | | | | | | | | | | | |

| | | | | ELL | INGTON | 'S CAR | EER ST | ATISTIC | S | | | | |
|-------------|-------------|-----------|-----------|------------|-------------|------------|-----------|-----------|------------|------------|------------|-----------|-----------|
| | | | | | RE | CEIVING | | | | R | USHING | | |
| YEAR | TEAM | <u>GP</u> | <u>GS</u> | NO | <u>YDS</u> | <u>AVG</u> | <u>LG</u> | TD | <u>ATT</u> | <u>YDS</u> | <u>AVG</u> | <u>LG</u> | <u>TD</u> |
| 2014 | SF | 13 | 0 | 6 | 62 | 10.3 | 20t | 2 | 6 | 28 | 4.7 | 15 | 1 |
| 2015 | SF | 3 | 0 | 4 | 44 | 11.0 | 30 | 0 | 0 | 0 | - | _ | 0 |
| TOTALS | | 16 | 0 | 10 | 106 | 10.6 | 30 | 2 | 6 | 28 | 4.7 | 15 | 1 |
| | | | | K | ICKOFF RETU | JRNS | | | | PUNT F | ETURNS | | |
| YEAR | TEAM | | <u>NO</u> | <u>YDS</u> | <u>AVG</u> | <u>LG</u> | <u>TD</u> | <u>NO</u> | <u>FC</u> | <u>YDS</u> | <u>AVG</u> | LG | <u>TD</u> |
| 2014 | SF | | 24 | 614 | 25.6 | 38 | 0 | 23 | 12 | 188 | 8.2 | 23 | 0 |
| 2015 | SF | | 2 | 42 | 21.0 | 22 | 0 | 1 | 1 | 0 | 0.0 | 0 | 0 |
| TOTALS | | | 26 | 656 | 25.2 | 38 | 0 | 24 | 13 | 188 | 7.8 | 23 | 0 |

Additional Statistics:

Fumbles-Lost - 1-0: 1-0 in 2014

Milestones:

NFL Debut: at Dal. (9/7/14); First Reception: vs. KC (10/5/14 – 1–yd. pass from QB Colin Kaepernick); First TD Reception: at Den. (10/19/14 – 20–yd. pass from QB Blaine Gabbert); First Rushing TD: vs. SD (12/20/14 – 1–yd. run)

ELLINGTON'S CAREER HIGHS

Rushes: 3 vs. SD (12/20/14) Rushing Yards: 15 vs. Phi. (9/28/14) Rushing TDs: 1 vs. SD (12/20/14) Long Rush: 15 vs. Phi. (9/28/14) Receptions: 3 at Den. (10/19/14) Receiving Yards: 44 at Den. (10/19/14) **Receiving TDs:** 1 (2 times) Last vs. SD (12/20/14) **Kick Returns:** 4 vs. KC (10/5/14) **Kick Return Yards:** 108 vs. KC (10/5/14) **Kick Return Long:** 38 vs. StL (11/2/14) **Punt Returns:** 4 (2 times) Last at StL (10/13/14) **Punt Return Yards:** 27 at StL (10/13/14)

ELLINGTON'S TRANSACTIONS

Originally the first of two 4th-round (106th overall) draft choices by SF in 2014.



BLAINE GABBERT

ŴТ

235

COLLEGE 🎾 📜

MISSOURI



BORN 10.15.89 // BALLWIN, MO // PARKWAY WEST HS, BALLWIN, MO 5TH YEAR // ACQUIRED TR IN '14 - JAX

GOLDMINE

• Joining the 49ers in 2014, Gabbert was very familiar with the organization. He spent time with 49ers QB Colin Kaepernick during the pre-draft process and even visited Santa Clara prior to draft day. He was also college teammates with the 49ers eventual first selection, LB Aldon Smith.

6-4

- Gabbert has always had a history of standing out in a crowd. In the summer of 2007, following his senior year of high school, Gabbert was invited to the Elite 11 quarterback camp, where he was later named MVP.
- Gabbert participated in and served as captain for McKenzie's Run in Jacksonville in 2012. All of the proceeds for the event went to the McKenzie Noelle Wilson Foundation, a nonprofit organization that 'helps young people recognize their full potential through programs that encourage caring for others, giving to those in need, and growing in their own spirituality.'
- As a member of the Jacksonville Jaguars, Gabbert teamed up with Dignity U Wear to donate clothes and winter coats to the students at Woodland Acres Elementary School. Based in Jacksonville, Dignity U Wear works with nonprofits in over 42 stats to give back to the community by providing clothes to school children, veterans and women and girls in crisis.

GABBERT'S GOLDEN NUGGETS

- Enjoys deep sea fishing and fly fishing in his free time. Has caught a wide variety of fish, from sailfish and redfish, to salmon, gar and bass.
- At the age of 13, began training at Hammer Bodies, a fitness center in Missouri, where he trained like a college and professional athlete. He trained at the same facility as NBA players David Lee as well as Tyler and Ben Hansbrough.

GABBERT'S GAME-BY-GAME

| 2015 Date | Onn | W/L | P/S | Att | Cmp | Pct | Yds | TD | Int | ١a | Sk/Yds | Dta | Rsh | Yds | TD | Total Net Yds. | Pct. Offense |
|--------------|--------|-----|-----|-----|-----|-----|-----|-----|----------|----|---------|-----|-----|-----|----|-------------------|-----------------|
| | Орр | | F/3 | All | omp | FUL | rus | | | Lg | JK/ TUS | Rtg | กรม | TUS | עו | Net rus. | Ullelise |
| Sep 14 | Min | W | - | - | - | - | - | |) NOT PL | | - | - | - | - | - | - | - |
| Sep 20 | at Pit | L | - | - | - | - | - | DIE |) NOT PL | AY | - | - | - | - | - | - | - |
| Sep 27 | at Arz | L | _ | _ | - | - | - | DIE |) NOT PL | AY | - | - | - | - | - | _ | _ |
| Oct 4 | GB | L | - | _ | - | - | - | DIE |) NOT PL | AY | - | - | - | - | - | _ | _ |
| Oct 11 | at NYG | i L | _ | - | _ | _ | _ | DIE |) NOT PL | AY | _ | - | - | _ | _ | _ | _ |
| Oct 18 | Bal | | | | | | | | | | | | | | | | |
| Oct 22 | Sea | | | | | | | | | | | | | | | | |
| Nov 1 | at StL | | | | | | | | | | | | | | | | |
| Nov 8 | Atl | | | | | | | | | | | | | | | | |
| Nov 22 | at Sea | | | | | | | | | | | | | | | | |
| Nov 29 | Arz | | | | | | | | | | | | | | | | |
| Dec 6 | at Chi | | | | | | | | | | | | | | | | |
| Dec 13 | at Cle | | | | | | | | | | | | | | | | |
| Dec 20 | Cin | | | | | | | | | | | | | | | | |
| Dec 27 | at Det | | | | | | | | | | | | | | | | |
| Jan 3 | StL | | | | | | | | | | | | | | | | |
| TOTALS | | | 0/0 | 0 | 0 | 0 | 0 | 0 | 0 | 0 | 0 | 0 | 0 | 0 | 0 | 0 | 0 |

GABBERT'S CAREER STATISTICS

| | | | | | | | | PASSIN | G | | | | | | | RUSHING | ì | |
|--------|------|-----------|-----------|-----|------------|------|------------|--------|-----|-----|-----------|------------|-------|-----|------------|---------|----|----|
| YEAR | TEAM | GP | <u>GS</u> | ATT | <u>CMP</u> | PCT | YDS | TD | INT | LG | <u>SK</u> | <u>LST</u> | RTG | ATT | YDS | AVG | LG | TD |
| 2011 | JAX | 15 | 14 | 413 | 210 | 50.8 | 2,214 | 12 | 11 | 74t | 40 | 293 | 65.4 | 48 | 98 | 2.0 | 12 | 0 |
| 2012 | JAX | 10 | 10 | 278 | 162 | 62.4 | 1,662 | 9 | 6 | 80t | 22 | 158 | 77.4 | 18 | 56 | 3.1 | 10 | 0 |
| 2013 | JAX | 3 | 3 | 86 | 42 | 48.8 | 481 | 1 | 7 | 67t | 12 | 67 | 36.0 | 9 | 32 | 3.6 | 7 | 0 |
| 2014 | SF | 1 | 0 | 7 | 3 | 42.9 | 38 | 1 | 0 | 20t | 0 | 0 | 100.0 | 1 | 5 | 5.0 | 5 | 0 |
| 2015 | SF | 0 | 0 | 0 | 0 | - | 0 | 0 | 0 | - | 0 | 0 | _ | 0 | 0 | - | - | 0 |
| TOTALS | | 29 | 27 | 784 | 417 | 53.2 | 4,395 | 23 | 24 | 80t | 74 | 518 | 66.8 | 76 | 191 | 2.5 | 12 | 0 |

Additional Statistics:

Fumbles-Lost - 21-8: 14-5 in 2011; 5-3 in 2012; 2-0 in 2013

Milestones:

NFL Debut: at NYJ (9/18/11); First Career Start: at Car. (9/25/11); First Passing TD: at Car. (9/25/11 – 36–yd. pass to WR Mike Thomas); 300–yd. Passing Game: at GB (10/28/12 – 303 yds.)

GABBERT'S CAREER HIGHS

Passes Attempted: 49 at GB (10/28/12) Completions: 27 (2 times) Last vs. Det. (11/4/12) Completion Percentage: 78.3 (18 of 23) vs. Mia. (12/9/12) Passing Yards: 303 at GB (10/28/12) Long Pass: 80t at Ind. (9/23/12) **QB Rating:** 123.6 at Oak. (10/21/12) **Passing Touchdowns:** 2 (4 times) Last vs. Det. (11/04/12) **Rushes:** 6 (2 times) Last vs. SD (12/5/11) **Rushing Yards:** 19 (2 times) Last vs. Cin. (9/30/12) **Long Rush:** 12 vs. N0 (10/2/11)

GABBERT'S TRANSACTIONS

Originally a 1st-round (10th overall) draft choice by Jax. in 2011...Traded to SF on 3/11/14... Signed a two-year deal with SF on 3/11/15.



ELI HAROLD

247

6-3

COLLEGE 🎾 💡

VIRGINIA

LB

BORN 1.20.94 // VIRGINIA BEACH, VA // OCEAN LAKES HS, VIRGINIA BEACH, VA ROOKIE // ACQUIRED D-3 IN '15

2015 HIGHLIGHTS

• Made his NFL debut vs. Min. (9/14).

GOLDMINE

- Harold was "Mr. Everything" for his high school team, playing quarterback, running back, wide receiver and defensive end at Ocean Lakes HS. Racking up 1,146 yards and 20 touchdowns in a wildcat offense, he was named first-team All-Tidewater, the Beach District Defensive Player of the Year and a first-team all-district selection at wide receiver and defensive end.
- Late 2010 and early 2011 was an incredibly trying time for the Harold family. In a three-month span, Eli's brother Walter unexpectedly lost his son, Forrest, and Eli's mother, Sheila Korvette, passed away from cancer. In the wake of the family's tragedy, Eli moved in with Walter, the closest thing he had to a father figure. After becoming a highly-touted prospect and recording his first sack at the University of Virginia, Eli dedicated the milestone to his older brother.

HAROLD'S GOLDEN NUGGETS

- Perservered through the unspeakable tragedy of losing his mother, Sheila Korvette, to become a highly sought-after prospect.
- Finished his college career ranking 11th in Virginia school history with 17.5 total sacks.
- First-team all-district selection at Ocean Lakes (Virginia Beach, VA) HS at both wide receiver and defensive end.

HAROLD'S GAME-BY-GAME

| 2015 | | | | | | | | | | | | | | |
|--------|--------|-----|-----|-----|-----|-----|-----|-----|-----|-----|----|----|----|------------|
| Date | Орр | W/L | P/S | Tot | Sol | Ast | Sk | Yds | Int | Yds | PD | FF | FR | <u>Yds</u> |
| Sep 14 | Min | W | 1/0 | 0 | 0 | 0 | 0.0 | 0.0 | 0 | 0 | 0 | 0 | 0 | 0 |
| Sep 20 | at Pit | L | 1/0 | 0 | 0 | 0 | 0.0 | 0.0 | 0 | 0 | 0 | 0 | 0 | 0 |
| Sep 27 | at Arz | L | 1/0 | 0 | 0 | 0 | 0.0 | 0.0 | 0 | 0 | 0 | 0 | 0 | 0 |
| Oct 4 | GB | L | 1/0 | 0 | 0 | 0 | 0.0 | 0.0 | 0 | 0 | 0 | 0 | 0 | 0 |
| Oct 11 | at NYG | L | 1/0 | 0 | 0 | 0 | 0.0 | 0.0 | 0 | 0 | 0 | 0 | 0 | 0 |
| Oct 18 | Bal | | | | | | | | | | | | | |
| Oct 22 | Sea | | | | | | | | | | | | | |
| Nov 1 | at StL | | | | | | | | | | | | | |
| Nov 8 | Atl | | | | | | | | | | | | | |
| Nov 22 | at Sea | | | | | | | | | | | | | |
| Nov 29 | Arz | | | | | | | | | | | | | |
| Dec 6 | at Chi | | | | | | | | | | | | | |
| Dec 13 | at Cle | | | | | | | | | | | | | |
| Dec 20 | Cin | | | | | | | | | | | | | |
| Dec 27 | at Det | | | | | | | | | | | | | |
| Jan 3 | StL | | | | | | | | | | | | | |
| TOTALS | | | 5/0 | 0 | 0 | 0 | 0.0 | 0.0 | 0 | 0 | 0 | 0 | 0 | 0 |

| | | | | | | HAR | DLD'S C | AREER | STAT | ISTICS | | | | | | |
|-------------|-------------|-----------|-----------|------------|------------|------------|--------------|------------|-------------|------------|---------|-------|----|----|--------|------------|
| | | | | | TACKLES | | | | | IN | ITERCEP | TIONS | | F | UMBLES | ; |
| YEAR | TEAM | <u>GP</u> | <u>GS</u> | <u>T0T</u> | <u>SOL</u> | <u>AST</u> | SACKS | YDS | INT | YDS | LG | TD | PD | FF | FR | YDS |
| 2015 | SF | 5 | 0 | 0 | 0 | 0 | 0.0 | 0.0 | 0 | 0 | - | 0 | 0 | 0 | 0 | 0 |
| TOTALS | | 5 | 0 | 0 | 0 | 0 | 0.0 | 0.0 | 0 | 0 | - | 0 | 0 | 0 | 0 | 0 |

HAROLD'S TRANSACTIONS

Originally a 3rd-round (79th overall) draft choice by SF in 2015.



JARRYD HAYNE

ŴТ

220

COLLEGE

NO COLLEGE



BORN 2.15.88 // MINTO, NEW SOUTH WALES, AUSTRALIA // WESTFIELDS SPORTS HS, SYDNEY, AUSTRALIA 1ST YEAR // ACQUIRED FA IN '15

2015 HIGHLIGHTS

Made his NFL debut vs. Min. (9/14) and recorded 4 carries for 13 yds.

6-2

GOLDMINE

- In 2010, he finished third in the Gatorade Bolt, a 100-meter race between the National Rugby League's fastest players. Afterwards, he received an invitation from Olympic gold medalist and world class sprinter Usain Bolt to train with him in Jamaica.
- Additionally, he used his winnings to create a unique scholarship with the goal of putting an Australian sprinter into the 100m final of the 2016 Olympics in Rio de Janero, Brazil. The scholarship put eight sprinters into a year long training program, in a similar style to the UFC's Ultimate Fighter TV show, with one sprinter earning funding towards their dream of competing in the Olympics.
- Grew up in a housing commission in Minto, New South Wales, Australia with his two sisters and single mother, Jodie. After becoming a NRL star, he bought his mother a house. "My whole dream of being a professional athlete was to buy my mum a house and I did that. Everything else is a bonus," said Hayne during his press conference announcing his decision to head to the NFL.
- In 2014, volunteered his time during Easter with his Parramatta Eel's teammates at Westmead Children's Hospital in Sydney, AU and passed out presents and easter eggs to the kids.

HAYNE'S GOLDEN NUGGETS

- Spent the past nine years with the Parramatta Eels of the National Rugby League, where he won numerous accolades, including two Player of the Year awards (2009, 2014).
- Created a unique scholarship to help eight Australian sprinters train with the goal of reaching the 100-meter finals of the 2016 Olympics.
- Once he became a star in the NRL, stayed true to his childhood promise and bought his mother a house.

| | | <mark> </mark> / | AYN | E'S | GAI | ME-BY | -GAM | 2 | | |
|----|----|-------------------|-----|-----|-----|--------|--------|----|------------|-----|
| | | | | | | 2015 R | eturns | | | |
| va | ۱n | ТП | Rec | 2hY | ТЛ | Date | Onn | KR | PhV | Δνα |

| 2015 | | | | | | | | | | | | 2015 Ret | turns | | | | | | | | | | | |
|--------|--------|-----|-----|-----|-----|-----|----|----|-----|-----|----|----------|--------|----|-----|-----|----|----|----|----|-----|------|----|----|
| Date | Opp | W/L | P/S | Rsh | Yds | Avg | Lg | TD | Rec | Yds | TD | Date | Орр | KR | Yds | Avg | Lg | TD | PR | FC | Yds | Avg | Lg | TD |
| Sep 14 | Min | W | 1/0 | 4 | 13 | 3.3 | 9 | 0 | 1 | 7 | 0 | Sep 14 | Min | 0 | 0 | _ | _ | 0 | 1 | 0 | 0 | 0.0 | 0 | 0 |
| Sep 20 | at Pit | L | 1/0 | 2 | 3 | 1.5 | 2 | 0 | 0 | 0 | 0 | Sep 20 | at Pit | 0 | 0 | - | - | 0 | 1 | 1 | 7 | 7.0 | 7 | 0 |
| Sep 27 | at Arz | L | 1/0 | 0 | 0 | _ | _ | 0 | 0 | 0 | 0 | Sep 27 | at Arz | 0 | 0 | - | _ | 0 | 1 | 1 | 37 | 37.0 | 37 | 0 |
| Oct 4 | GB | L | 1/0 | 0 | 0 | _ | _ | 0 | 0 | 0 | 0 | Oct 4 | GB | 0 | 0 | _ | _ | 0 | 3 | 1 | 12 | 4.0 | 6 | 0 |
| Oct 11 | at NYC | ΞL | 1/0 | 2 | 9 | 4.5 | 8 | 0 | 0 | 0 | 0 | Oct 11 | at NYG | 0 | 0 | - | _ | 0 | 1 | 1 | 16 | 16.0 | 16 | 0 |
| Oct 18 | Bal | | | | | | | | | | | Oct 18 | Bal | | | | | | | | | | | |
| Oct 22 | Sea | | | | | | | | | | | Oct 22 | Sea | | | | | | | | | | | |
| Nov 1 | at StL | | | | | | | | | | | Nov 1 | at StL | | | | | | | | | | | |
| Nov 8 | Atl | | | | | | | | | | | Nov 8 | Atl | | | | | | | | | | | |
| Nov 22 | at Sea | l | | | | | | | | | | Nov 22 | at Sea | | | | | | | | | | | |
| Nov 29 | Arz | | | | | | | | | | | Nov 29 | Arz | | | | | | | | | | | |
| Dec 6 | at Chi | | | | | | | | | | | Dec 6 | at Chi | | | | | | | | | | | |
| Dec 13 | at Cle | | | | | | | | | | | Dec 13 | at Cle | | | | | | | | | | | |
| Dec 20 | Cin | | | | | | | | | | | Dec 20 | Cin | | | | | | | | | | | |
| Dec 27 | at Det | | | | | | | | | | | Dec 27 | at Det | | | | | | | | | | | |
| Jan 3 | StL | | | | | | | | | | | Jan 3 | StL | | | | | | | | | | | |
| TOTALS | | | 5/0 | 8 | 25 | 3.1 | 9 | 0 | 1 | 7 | 0 | TOTALS | | 0 | 0 | - | - | 0 | 7 | 4 | 72 | 10.3 | 37 | 0 |

Special Teams Tackles: 1

| | | | | | HAYNE'S | 5 CARE | ER STA | TISTICS | | | | | | | |
|-------------|-------------|-----------|-----------|------------|---------|--------|--------|---------|---|---|----------|---|---|--|--|
| | | | | | R | USHING | | | | R | ECEIVING | | | | |
| YEAR | TEAM | <u>GP</u> | <u>GS</u> | <u>ATT</u> | | | | | | | | | | | |
| 2015 | SF | 5 | 0 | 8 | 25 | 3.1 | 9 | 0 | 1 | 7 | 7.0 | 7 | 0 | | |
| TOTALS | | 5 | 0 | 8 | 25 | 3.1 | 9 | 0 | 1 | 7 | 7.0 | 7 | 0 | | |

Additional Statistics:

Special Teams Tackles: 1; 2015 (1) **Fumble Lost:** 1–1 in 2015

Milestones:

NFL Debut: vs. Min. (9/14); First Recept.: vs. Min. (9/14/15 - 7-yd. pass from QB Colin Kaepernick)

HAYNE'S CAREER HIGHS

Rushes: 4 vs. Min. (9/14/15) Rushing Yards: 13 vs. Min. (9/14/15) Longest Rush: 9 vs. Min. (9/14/15) Receptions: 1 vs. Min. (9/14/15) **Receiving Yards:** 7 vs. Min. (9/14/15) **Long Receptions:** 7 vs. Min. (9/14/15) **Punt Returns:** 3 vs. GB (10/4/15) **Punt Return Yards:** 37 at Arz. (9/27/15)

HAYNE'S TRANSACTIONS

Originally signed by SF as an undrafted free agent on 3/3/15.



GERALD HODGES

ŴТ

236

COLLEGE

PENN STATE



BORN 1.17.91 // PAULSBORO, NJ // PAULSBORO HS, PAULSBORO, NJ 3RD YEAR // ACQUIRED TR IN '15 - MIN

GOLDMINE

 As a freshman at Penn State, Hodges switched positions from safety to linebacker. In his new position group was current teammate NaVorro Bowman, a senior at the time, and Dallas Cowboys LB Sean Lee, both of whom he gives credit to for showing him the way. "I learned so much from Navorro and Sean, seeing how they approached football, and studying film, you couldn't help but to follow in their footsteps."

I CUT

6-2

- Hodges says he learned a lot about himself during his time at Penn State thanks to head coach Joe Paterno. "He was like a father figure. He talked a lot of football but he also talked a lot about respect and it was a blessing to play for him."
- Hodges was one of the top high school wrestlers in New Jersey, advancing as far as the state semifinals during his junior year. He recognizes the grueling three-hour workouts in 115-degree gymnasiums for instilling mental toughness in him.

HODGES' GOLDEN NUGGETS

- Acquired from the Minnesota Vikings on 10/6/15.
- Was teammates with LB NaVorro Bowman at Penn State in 2009.
- Appeared in 29 games over three seasons with Minnesota.

HODGES' GAME-BY-GAME

| 2015 | | | | | | | | | | | | | | |
|--------|--------|-----|-----|------|------|------|------|------|-----|-----|----|----|----|------------|
| Date | Орр | W/L | P/S | Tot | Sol | Ast | Sk | Yds | Int | Yds | PD | FF | FR | <u>Yds</u> |
| | | | | WI | TH M | INN | ESOT | Ά | | | | | | |
| Sep 14 | at SF | L | 1/1 | 8 | 6 | 2 | 0.0 | 0.0 | 0 | 0 | 0 | 0 | 0 | 0 |
| Sep 20 | Det | W | 1/1 | 4 | 4 | 0 | 0.0 | 0.0 | 0 | 0 | 1 | 0 | 0 | 0 |
| Sep 27 | SD | W | 1/1 | 5 | 3 | 2 | 0.0 | 0.0 | 0 | 0 | 0 | 0 | 0 | 0 |
| Oct 4 | GB | L | 1/0 | 2 | 0 | 2 | 0.0 | 0.0 | 0 | 0 | 0 | 0 | 0 | 0 |
| | | | | TRAD | ED T | O SF | ON | 10/6 | | | | | | |
| Oct 11 | at NYG | L | _ | - | _ | IN | ACTI | VE | - | - | _ | - | _ | - |
| Oct 18 | Bal | | | | | | | | | | | | | |
| Oct 22 | Sea | | | | | | | | | | | | | |
| Nov 1 | at StL | | | | | | | | | | | | | |
| Nov 8 | Atl | | | | | | | | | | | | | |
| Nov 22 | at Sea | | | | | | | | | | | | | |
| Nov 29 | Arz | | | | | | | | | | | | | |
| Dec 6 | at Chi | | | | | | | | | | | | | |
| Dec 13 | at Cle | | | | | | | | | | | | | |
| Dec 20 | Cin | | | | | | | | | | | | | |
| Dec 27 | at Det | | | | | | | | | | | | | |
| Jan 3 | StL | | | | | | | | | | | | | |
| TOTALS | | | 4/0 | 19 | 13 | 6 | 0.0 | 0.0 | 0 | 0 | 1 | 0 | 0 | 0 |

HODGES' CAREER STATISTICS

| | | | | | TACKLES | | | | | 11 | NTERCEP | TIONS | | F | UMBLES | |
|--------|--------|----|-----------|-----|------------|-----|--------------|-----|-----|------------|---------|-------|----|-----------|--------|------------|
| YEAR | TEAM | GP | <u>GS</u> | TOT | <u>SOL</u> | AST | SACKS | YDS | INT | YDS | LG | TD | PD | <u>FF</u> | FR | YDS |
| 2013 | MIN | 11 | 0 | 0 | 0 | 0 | 0.0 | 0.0 | 0 | 0 | - | 0 | 0 | 0 | 0 | 0 |
| 2014 | MIN | 14 | 7 | 73 | 53 | 20 | 0.5 | 2.0 | 1 | 27 | 27t | 1 | 7 | 0 | 0 | 0 |
| 2015 | MIN/SF | 4 | 3 | 19 | 13 | 6 | 0.0 | 0.0 | 0 | 0 | - | 0 | 1 | 0 | 0 | 0 |
| TOTALS | | 29 | 10 | 92 | 66 | 26 | 0.5 | 2.0 | 1 | 27 | 27t | 1 | 8 | 0 | 0 | 0 |

Additional Statistics:

Special Teams Tackles - 12: 2013 (9); 2014 (3)

Milestones:

NFL Debut: vs. Atl. (9/28/14); First PD: vs. Det. (10/12/14); First Sack: vs. Chi. (12/28/14 – QB Jay Cutler); First INT: vs. NYJ (12/7/14 – QB Geno Smith); First INT returned for a TD: vs. NYJ (12/7/14 – QB Geno Smith);

HODGES' CAREER HIGHS

Total Tackles: 11 vs. Chi. (12/28/14) Solo: 8 at Det. (12/14/14) Assists: 4 (2 Times) Last – vs. NYJ (12/7/14) Sacks: 0.5 vs. Chi. (12/28/14) Interceptions: 1 vs. NYJ (12/7/14) Interception Yards: 27t vs. NYJ (12/7/14) Passes Defensed: 2 (3 Times) Last at Det. (12/14/14)

HODGES' TRANSACTIONS

Originally drafted in the 4th round (120th overall) by Min. in 2013...Traded to SF on 10/6/15.

2014 (MINNESOTA)

- Made the first start of his NFL career vs. Atl. (9/28).
- Recorded his first career INT vs. NYJ (12/7) as he picked off a pass from QB Geno Smith on the first play from scrimmage and returned it 27-yds. for a TD, marking the fastest defensive TD scored (12 seconds) in Vikings history.
- Registered his first career sack in the season finale vs. Chi. (12/28), taking down QB Jay Cutler.

2013 (MINNESOTA)

- Made his NFL debut vs. Pit. (9/29).
- Recorded mutiple special teams tackles on three occasions (at Dal. (11/3), at GB (11/24), at Bal. (12/8)), and finished the season with 9 tackles on special teams.

COLLEGE

Played in 44 career games, including 24 starts, for the Nittany Lions. As a senior in 2012, earned second-team all-Big Ten honors as he lead Penn St. with 109 tackles. In 2011, was named first-team all-Big Ten after registering a team-high 106 tackles and and ranking fourth in the conference with 4.5 sacks. As a sophomore in 2010, recorded 31 tackles and 2 passes defensed. In 2009, appeared in every game on defense or special teams and recorded three tackles.

PERSONAL

- Attended Paulsboro HS, where he was selected first-team All-South Jersey and first-team all-conference after his junior and senior seasons.
- In highschool, Hodges was the captain of the wrestling and track and field teams, and finished his junior wrestling season third in the state with a 40-1 record.

Tot Sol Ast Sk Yds | Int Yds PD | FF FR Yds

0 0 0 0 0

0

0 0 0 0

0 0 0 0 0 0

0

0 0 2 0 0 0

_ _ _ _ _ _ _

0 0 0

0 0 0 0 0 0

0

1

0 0 2 0 0 0

0 0 0 0 0 0

0 0 0 0 0 0

0 0 0

_

1

7 0

0

0 0

0

27t 2 0 0 0

27t

0

0

_

0 0

0 0

0 0

0 0

0 0 0

_

0

0

0.0 0.0

0.0 0.0

0.0 0.0

0.0 0.0

0.0 0.0

0.0 0.0

0.0 0.0

0.0 0.0

0.0 0.0

0.0 0.0

0.0 0.0

0.0 0.0

0.5 2.0

53 20 0.5 2.0 1

INACTIVE

INACTIVE

• Born Gerald Davon Hodges (1/17/91) in Woodbury, NJ.

4 0

3

7 5

_

8 3

1

2

2

0

4

1 1 0

4

9 7 2

6 4

- -

_

0 0

0 0 0 0.0 0.0 0 0 0 0 0 0

0 0 0

4 3 1

9 5 4

9 8 1

9 7 2

11

73

• Majored in rehabilitation services.

HODGES' GAME-BY-GAME

| 2013 (M | innesot | a Vik | ings) | | | | | | | | | | | 2014 (M | linnesot | a Vik | (ings) |
|---------|---------|-------|-------|-----|-----|-----|---------|-----|-----|----|----|----|-----|---------|----------|-------|--------|
| Date | Орр | W/L | P/S | Tot | Sol | Ast | Sk Yds | Int | Yds | PD | FF | FR | Yds | Date | Орр | W/L | P/S |
| Sep 8 | at Det | L | - | _ | _ | IN | IACTIVE | - | _ | _ | - | _ | _ | Sep 7 | at StL | W | 1/0 |
| Sep 15 | at Chi | L | - | - | _ | IN | IACTIVE | - | - | _ | - | _ | - | Sep 14 | NE | L | 1/0 |
| Sep 22 | Cle | L | _ | _ | _ | IN | IACTIVE | - | _ | _ | - | _ | _ | Sep 21 | at NO | L | 1/0 |
| Sep 29 | Pit | W | 1/0 | 0 | 0 | 0 | 0.0 0.0 | 0 | 0 | 0 | 0 | 0 | 0 | Sep 28 | Atl | W | 1/1 |
| Oct 13 | Car | L | - | - | _ | IN | IACTIVE | - | - | _ | - | _ | - | Oct 2 | at GB | L | 1/1 |
| 0ct 21 | at NYG | L | _ | _ | _ | IN | IACTIVE | - | _ | _ | - | _ | _ | Oct 12 | Det | L | 1/1 |
| Oct 27 | GB | L | 1/0 | 0 | 0 | 0 | 0.0 0.0 | 0 | 0 | 0 | 0 | 0 | 0 | Oct 19 | at Buf | L | _ |
| Nov 3 | at Dal | L | 1/0 | 0 | 0 | 0 | 0.0 0.0 | 0 | 0 | 0 | 0 | 0 | 0 | Oct 26 | at TB | W | _ |
| Nov 7 | Was | W | 1/0 | 0 | 0 | 0 | 0.0 0.0 | 0 | 0 | 0 | 0 | 0 | 0 | Nov 2 | Wsh | W | 1/0 |
| Nov 17 | at Sea | L | 1/0 | 0 | 0 | 0 | 0.0 0.0 | 0 | 0 | 0 | 0 | 0 | 0 | Nov 16 | at Chi | L | 1/0 |
| Nov 24 | at GB | Т | 1/0 | 0 | 0 | 0 | 0.0 0.0 | 0 | 0 | 0 | 0 | 0 | 0 | Nov 23 | GB | L | 1/0 |
| Dec 1 | Chi | W | 1/0 | 0 | 0 | 0 | 0.0 0.0 | 0 | 0 | 0 | 0 | 0 | 0 | Nov 30 | Car | W | 1/0 |
| Dec 8 | at Bal | L | 1/0 | 0 | 0 | 0 | 0.0 0.0 | 0 | 0 | 0 | 0 | 0 | 0 | Dec 7 | NYJ | W | 1/1 |
| Dec 15 | Phi | W | 1/0 | 0 | 0 | 0 | 0.0 0.0 | 0 | 0 | 0 | 0 | 0 | 0 | Dec 14 | at Det | L | 1/1 |
| Dec 22 | at Cin | L | 1/0 | 0 | 0 | 0 | 0.0 0.0 | 0 | 0 | 0 | 0 | 0 | 0 | Dec 21 | at Mia | L | 1/1 |
| Dec 29 | Det | W | 1/0 | 0 | 0 | 0 | 0.0 0.0 | 0 | 0 | 0 | 0 | 0 | 0 | Dec 28 | vs. Chi | W | 1/1 |
| TOTALS | | | 11/0 | 0 | 0 | 0 | 0.0 0.0 | 0 | 0 | 0 | 0 | 0 | 0 | TOTALS | | | 14/7 |



CARLOS HYDE

6-0

235

COLLEGE

OHIO STATE

RB

BORN 9.20.91 // NAPLES, FL // NAPLES HS, NAPLES, FL 2ND YEAR // ACQUIRED D-2 IN '14

AWARDS & HONORS

2015: FedEx Ground Player of the Week (Week 1)

2015 HIGHLIGHTS

- In his first career start, rushed for an NFL-high 168 yds. and 2 TDs on 26 carries (6.9 avg.) vs. Min. (9/14). According to the Elias Sports Bureau, Hyde's 168 rushing yds. are the most by a 49ers running back in their first start with the team, since 1970.
- Hyde's 168 rushing yds. were the most in the NFL in Week 1.
- Hyde became the first 49ers RB with 100-or-more rushing yds. and two-or-more rushing TDs in a Week 1 game since RB Garrison Hearst [20 carries for 187 yds. and 2 TDs vs. NYJ (9/6/98)].

| | MOST RUS | SHING YDS 49ERS S | 6. IN FIRS SINCE 19 | | WITH | |
|----|----------------|----------------------|------------------------|----------------|--------------|------------|
| | <u>Player</u> | <u>Date</u> | <u> Opp.</u> | <u>Carries</u> | <u>Yards</u> | <u>TDs</u> |
| 1. | Carlos Hyde | 9/14/15 | vs. Min | 26 | 168 | 2 |
| 2. | Kevan Barlow | 12/7/03 | vs. Arz. | 18 | 154 | 1 |
| 3. | Maurice Hicks | 12/12/04 | at Arz. | 34 | 139 | 1 |
| 4. | Elliott Lenvil | 12/7/80 | vs. NO | 20 | 125 | 1 |
| 5. | Ricky Watters | 9/6/92 | at NYG | 13 | 100 | 1 |

Recorded 21 carries for 93 yds. and 1 TD at NYG (10/11), his 3rd TD of the season.

GOLDMINE

 Hyde and the other members of the 49ers 2014 rookie draft class visited Oak Grove High School to launch the "49ers Mentorship Program." The program focuses on character development through mentorship and accountability. Hyde and his teammates spent the afternoon with the boy's varsity football team and taught them about the mentor/mentee relationship and the pros and cons of posting on social media.



 Hyde has always been a competitive person and that's helped him get to where he is today. "I think that my competitiveness came from having best friends that played the same sports. So, it's like you want to be the best at those sports because everybody recognizes the best."

HYDE'S GOLDEN NUGGETS

- Played on the 2007 Naples state champion football team (Naples, FL). He also played basketball, ran track and mentored elementary school children.
- Hyde credits three people in particular for helping him achieve success. "I credit my mom, my grandmother and Bill Kramer, my high school coach. He is basically the one that got me on the right path. Coming from Cincinnati, I wasn't on the right track grade-wise. So, he got me on the right track and got me caught up with my grades." In addition to helping him with everything off the field, he is directly responsible for how Hyde lines up on the gridiron. "I was actually trying to play defense in high school and he let me play running back. He's just always been there for me."

HYDE'S GAME-BY-GAME

| 2015 | | | | | | | | | | | |
|--------|--------|-----|-----|-----|-----|-----|----|----|-----|-----|----|
| Date | Opp | W/L | P/S | Rsh | Yds | Avg | Lg | TD | Rec | Yds | TD |
| Sep 14 | Min | W | 1/1 | 26 | 168 | 6.5 | 18 | 2 | 2 | 14 | 0 |
| Sep 20 | at Pit | L | 1/1 | 13 | 43 | 3.3 | 10 | 0 | 4 | 18 | 0 |
| Sep 27 | at Arz | L | 1/1 | 15 | 51 | 3.4 | 14 | 0 | 1 | 10 | 0 |
| Oct 4 | GB | L | 1/1 | 8 | 20 | 2.5 | 7 | 0 | 1 | 2 | 0 |
| Oct 11 | at NYC | ιL | 1/1 | 21 | 93 | 4.4 | 22 | 1 | 1 | 4 | 0 |
| Oct 18 | Bal | | | | | | | | | | |
| Oct 22 | Sea | | | | | | | | | | |
| Nov 1 | at StL | | | | | | | | | | |
| Nov 8 | Atl | | | | | | | | | | |
| Nov 22 | at Sea | | | | | | | | | | |
| Nov 29 | Arz | | | | | | | | | | |
| Dec 6 | at Chi | | | | | | | | | | |
| Dec 13 | at Cle | | | | | | | | | | |
| Dec 20 | Cin | | | | | | | | | | |
| Dec 27 | at Det | | | | | | | | | | |
| Jan 3 | StL | | | | | | | | | | |
| TOTALS | | | 5/5 | 83 | 375 | 4.5 | 22 | 3 | 9 | 48 | 0 |

 After spending his first year of high school in Cincinnati, he moved to Naples, FL, to live with his grandparents. "It was definitely for the better. I was headed down the wrong route in Cincinnati. Moving to Naples got me on the right route and back into sports and I was fortunate enough to earn a scholarship." After scoring his first NFL touchdown against Dallas in Week 1 of the 2014 season, Hyde gave his grandmother the ball to commemorate the occasion.

| HYDE'S CAREER STATISTICS | | | | | | | | | | | | | |
|--------------------------|------|-----------|-----------|-----|------------|--------|----|-----------|----|------------|----------|----|-----------|
| | | | | | R | USHING | | | | R | ECEIVING | | |
| YEAR | TEAM | <u>GP</u> | <u>GS</u> | ATT | <u>YDS</u> | AVG | LG | <u>TD</u> | NO | YDS | AVG | LG | <u>TD</u> |
| 2014 | SF | 14 | 0 | 83 | 333 | 4.0 | 28 | 4 | 12 | 68 | 5.7 | 12 | 0 |
| 2015 | SF | 5 | 5 | 83 | 375 | 4.5 | 22 | 3 | 9 | 48 | 5.3 | 10 | 0 |
| TOTALS | | 19 | 5 | 166 | 708 | 4.3 | 28 | 7 | 21 | 116 | 5.5 | 12 | 0 |

Additional Statistics:

Special Teams Tackles – 1: 2014 (1) Kick Returns – 7: 2014 (7) Kick Return Yards – 180: 2014 (180) Fumbles–Lost – 1–1: 1–1 in 2014

Milestones:

NFL Debut: at Dal. (9/7/14); First Start.: vs. Min. (9/14/15); First Rushing TD: at Dal. (9/7/14); 100–yd. Games: 1, vs. Min. (9/14/15); 2 TD Games: 1, vs. Min. (9/14/15)

HYDE'S CAREER HIGHS

Rushes: 26 vs. Min (9/14/15) Rushing Yards: 168 vs. Min. (9/14/15) Rushing TDs: 2 vs. Min. (9/14/15) Long Rush: 28 at Sea. (12/14/14) Receptions: 4 at Pit. (9/20/15) Receiving Yards: 38 vs. Sea. (11/27/14)

HYDE'S TRANSACTIONS

Originally a 2nd-round (57th overall) draft choice by SF in 2014.



TONY JEROD-EDDIE

ŴT

301

COLLEGE

TEXAS A&M

DT

BORN 3.29.90 // DESOTO, TX // DESOTO HS, DESOTO, TX 3RD YEAR // ACQUIRED FA IN '12

GOLDMINE

• Outside of football, Jerod-Eddie stays active fishing and paintballing. "I'm an outdoorsman." He picked the hobbies up from his family, as he had a fishing pond in his backyard and numerous lakes in his hometown in east Texas.

нT

6-5

• After his playing career, Jerod-Eddie plans to get a barber's license and open up his own barber shop. He would also like to continue working in athletics. "I'll try to get my Master's degree. I'm still trying to decide if I would like to be a coach. But I want to work in sports, as an academic advisor or athletics director."

JEROD-EDDIE'S GOLDEN NUGGETS

- Is Godbrothers with Broncos LB Von Miller. He used to live with Miller and would go on recruiting trips together.
- Has seen his workload increase in each of the last few seasons. In 2014, he appeared in all 16 games for the first time in his career.

JEROD-EDDIE'S GAME-BY-GAME

| 2015 | | | | | | | | | | | | | | |
|--------|--------|-----|-----|-----|-----|-----|-----|-----|-----|-----|----|----|----|-----|
| Date | Орр | W/L | P/S | Tot | Sol | Ast | Sk | Yds | Int | Yds | PD | FF | FR | Yds |
| Sep 14 | Min | W | 1/0 | 0 | 0 | 0 | 0.0 | 0.0 | 0 | 0 | 0 | 0 | 0 | 0 |
| Sep 20 | at Pit | L | 1/0 | 2 | 0 | 2 | 0.0 | 0.0 | 0 | 0 | 0 | 0 | 0 | 0 |
| Sep 27 | at Arz | L | 1/0 | 3 | 0 | 3 | 0.0 | 0.0 | 0 | 0 | 0 | 0 | 0 | 0 |
| Oct 4 | GB | L | 1/0 | 2 | 1 | 1 | 0.0 | 0.0 | 0 | 0 | 0 | 0 | 0 | 0 |
| 0ct 11 | at NYG | L | 1/0 | 2 | 1 | 1 | 0.0 | 0.0 | 0 | 0 | 0 | 0 | 0 | 0 |
| Oct 18 | Bal | | | | | | | | | | | | | |
| Oct 22 | Sea | | | | | | | | | | | | | |
| Nov 1 | at StL | | | | | | | | | | | | | |
| Nov 8 | Atl | | | | | | | | | | | | | |
| Nov 22 | at Sea | | | | | | | | | | | | | |
| Nov 29 | Arz | | | | | | | | | | | | | |
| Dec 6 | at Chi | | | | | | | | | | | | | |
| Dec 13 | at Cle | | | | | | | | | | | | | |
| Dec 20 | Cin | | | | | | | | | | | | | |
| Dec 27 | at Det | | | | | | | | | | | | | |
| Jan 3 | StL | | | | | | | | | | | | | |
| TOTALS | | | 5/0 | 9 | 2 | 7 | 0.0 | 0.0 | 0 | 0 | 0 | 0 | 0 | 0 |

| | JEROD-EDDIE'S CAREER STATISTICS | | | | | | | | | | | | | | | |
|------------------------------|---------------------------------|----|-----------|------------|------------|------------|--------------|-----|-----|-----|--------|-----------|----|-----------|----|------------|
| TACKLES INTERCEPTIONS FUMBLE | | | | | | | | | | | UMBLES | | | | | |
| YEAR | TEAM | GP | <u>GS</u> | <u>T0T</u> | <u>SOL</u> | <u>AST</u> | SACKS | YDS | INT | YDS | LG | <u>TD</u> | PD | <u>FF</u> | FR | YDS |
| 2012 | SF | 1 | 0 | 0 | 0 | 0 | 0.0 | 0.0 | 0 | 0 | - | 0 | 0 | 0 | 0 | 0 |
| 2013 | SF | 15 | 2 | 55 | 31 | 24 | 0.0 | 0.0 | 1 | 6 | 6 | 0 | 2 | 0 | 1 | 0 |
| 2014 | SF | 16 | 2 | 45 | 21 | 24 | 0.0 | 0.0 | 0 | 0 | - | 0 | 0 | 0 | 0 | 0 |
| 2015 | SF | 5 | 0 | 9 | 2 | 7 | 0.0 | 0.0 | 0 | 0 | - | 0 | 0 | 0 | 0 | 0 |
| TOTALS | | 37 | 4 | 109 | 54 | 55 | 0.0 | 0.0 | 1 | 6 | 6 | 0 | 2 | 0 | 1 | 0 |

Additional Statistics:

Kick Returns – 1: 2015 (1) Kick Return Yards – 11: 2015 (11)

PLAYOFFS

| TACKLES | | | | | | INTERCEPTIONS | | | | | FUMBLES | | | | | |
|-------------|-------------|-----------|-----------|------------|------------|---------------|--------------|------------|-----|------------|-----------|-----------|-----------|----|----|------------|
| YEAR | TEAM | <u>GP</u> | <u>GS</u> | <u>T0T</u> | <u>SOL</u> | <u>AST</u> | SACKS | YDS | INT | <u>YDS</u> | <u>LG</u> | <u>TD</u> | <u>PD</u> | FF | FR | <u>YDS</u> |
| 2012 | SF | 0 | 0 | 0 | 0 | 0 | 0.0 | 0.0 | 0 | 0 | - | 0 | 0 | 0 | 0 | 0 |
| 2013 | SF | 3 | 0 | 12 | 8 | 4 | 0.5 | 3.0 | 0 | 0 | - | 0 | 0 | 0 | 0 | 0 |
| TOTALS | | 3 | 0 | 12 | 8 | 4 | 0.5 | 3.0 | 0 | 0 | - | 0 | 0 | 0 | 0 | 0 |

Milestones:

NFL Debut: vs. Arz. (12/30/12); First Start: at NO (11/17/13); First FR: at StL (9/26/13 – QB Sam Bradford); First INT: vs. Hou. (10/6/13 – QB Matt Schaub);

JEROD-EDDIE'S CAREER HIGHS

Total Tackles: 8 at Was. (11/25/13); Postseason – 5 at GB (1/5/14)**Solo:** 6 at Was. (11/25/13); Postseason – 3 (2 times) Last at Sea. (1/19/14)**Assists:** 4 vs. Ind. (9/22/13); Postseason – 3 at GB (1/5/14)**Sacks:** Postseason – 0.5 at Car. (1/12/14) Fumble Recoveries: 1 at StL (9/26/13) Interceptions: 1 vs. Hou. (10/6/13) Passes Defensed: 1 (2 times) Last vs. Atl. (12/23/13)

JEROD-EDDIE'S TRANSACTIONS

Originally signed by SF as an undrafted free agent on 5/7/12...Released by SF on 8/31/12...Signed to SF practice squad on 9/1/12...Promoted to SF active roster on 12/28/12...Re-signed with SF on a one-year tender contract on 4/7/15.



DONTAE JOHNSON

ŴТ

200

COLLEGE

CB

NORTH CAROLINA STATE

LINA STATE

BORN 12.1.91 // PENNINGTON, NJ // PENNINGTON PREP HS, PENNINGTON, NJ 2ND YEAR // ACQUIRED D-4B IN '14

GOLDMINE

Johnson, a sports management and business administration major, spent the summer prior to his senior year as a sports marketing intern with French West Vaughan, a marketing/public relations firm based out of Raleigh, NC. During his internship, he worked with some high-profile athletes and clients which provided great experience. "I actually got to do a few things with MoGo, the flavored mouthpiece that [49ers QB] Colin [Kaepernick] wears. I did that and then I did a few things for [Cincinnati Bengals DT] Geno Atkins, getting him some suits for the ESPY's." Johnson believes if he weren't a professional football player, that he had found his calling in sports marketing. He said, "That was definitely something I would do. Just the interaction with players and businesses, I felt like that was cool."

I STAT

6-2

Hauling in 50 passes for 600 yards and 13 touchdowns is an impressive stat-line for a two-way player, which is exactly what Johnson was in high school. He split time as a receiver and defensive back during his time at Pennington Prep (NJ) High School. What made Johnson focus his attention on the defensive side of the ball moving forward? He credited a defensive mentality. Johnson said, "I was more of a physical player. Just the fact that I liked playing defense better. Playing basketball, I had a defensive mindset. So, I guess it just translated to football. I always had a defensive mindset."

JOHNSON'S GOLDEN NUGGET

 When he got the call that he was being drafted by the 49ers, San Francisco's 2014 first-round draft pick DB Jimmie Ward was one of the first phone calls that he received to congratulate him and tell him how excited he was that the two were going to be teammates. Ward and Johnson were roommates at the 2014 Senior Bowl.

JOHNSON'S GAME-BY-GAME

| 2015 | - | | | | | | | | | | | | | |
|--------|--------|-----|-----|-----|---|-----|-----|-----|---|---|---|---|---|------------|
| Date | Орр | W/L | P/S | Tot | | Ast | | Yds | | | | | | <u>Yds</u> |
| Sep 14 | Min | W | 1/0 | 4 | 3 | 1 | 0.0 | 0.0 | 0 | 0 | 0 | 0 | 0 | 0 |
| Sep 20 | at Pit | L | 1/0 | 1 | 1 | 0 | 0.0 | 0.0 | 0 | 0 | 0 | 0 | 0 | 0 |
| Sep 27 | at Arz | L | 1/0 | 2 | 1 | 1 | 0.0 | 0.0 | 0 | 0 | 2 | 0 | 0 | 0 |
| Oct 4 | GB | L | 1/0 | 0 | 0 | 0 | 0.0 | 0.0 | 0 | 0 | 0 | 0 | 0 | 0 |
| Oct 11 | at NYG | L | 1/0 | 0 | 0 | 0 | 0.0 | 0.0 | 0 | 0 | 0 | 0 | 0 | 0 |
| Oct 18 | Bal | | | | | | | | | | | | | |
| Oct 22 | Sea | | | | | | | | | | | | | |
| Nov 1 | at StL | | | | | | | | | | | | | |
| Nov 8 | Atl | | | | | | | | | | | | | |
| Nov 22 | at Sea | | | | | | | | | | | | | |
| Nov 29 | Arz | | | | | | | | | | | | | |
| Dec 6 | at Chi | | | | | | | | | | | | | |
| Dec 13 | at Cle | | | | | | | | | | | | | |
| Dec 20 | Cin | | | | | | | | | | | | | |
| Dec 27 | at Det | | | | | | | | | | | | | |
| Jan 3 | StL | | | | | | | | | | | | | |
| TOTALS | | | 5/0 | 7 | 5 | 2 | 0.0 | 0.0 | 0 | 0 | 2 | 0 | 0 | 0 |

Special Teams Tackles – 1

JOHNSON'S CAREER STATISTICS

| TACKLES | | | | | | | INTERCEPTIONS FUMBLES | | | | | | | | | |
|---------|------|-----------|----|------------|-----|-----|-----------------------|-----|-----|-----|------------|----|----|-----------|----|-----|
| YEAR | TEAM | <u>GP</u> | GS | <u>T0T</u> | SOL | AST | SACKS | YDS | INT | YDS | LG | TD | PD | <u>FF</u> | FR | YDS |
| 2014 | SF | 16 | 3 | 31 | 19 | 12 | 0.0 | 0.0 | 1 | 20 | 20t | 0 | 6 | 0 | 0 | 0 |
| 2015 | SF | 5 | 0 | 7 | 5 | 2 | 0.0 | 0.0 | 0 | 0 | 0 | 0 | 2 | 0 | 0 | 0 |
| TOTALS | | 21 | 3 | 38 | 24 | 14 | 0.0 | 0.0 | 1 | 20 | 20t | 0 | 8 | 0 | 0 | 0 |

Additional Statistics:

Special Teams Tackles – 7: 2014 (6); 2015 (1) Special Teams Fumble Recoveries – 1: 2015 (1)

Milestones:

NFL Debut: at Dal. (9/7/14); First Start: at Sea. (12/14/14); First INT: at StL (10/13/14 – QB Austin Davis); First INT Returned for a TD: at StL (10/13/14 – QB Austin Davis) Austin Davis)

JOHNSON'S CAREER HIGHS

Total Tackles: 7 (2 times) Last vs. Arz. (12/28/14) Solo: 5 at Oak. (12/7/14) Assists: 3 vs. Arz. (12/28/14) Interceptions: 1 at StL (10/13/14) Passes Defensed: 2 (2 Times) Last – at Arz. (9/27/15)

JOHNSON'S TRANSACTIONS

Originally the second of two 4th-round (129th overall) draft choices by SF in 2014.



COLIN KAEPERNICK

COLLEGE

OB

6-4 230

NEVADA

BORN 11.3.87 // TURLOCK, CA // PITMAN HS, TURLOCK, CA 5TH YEAR // ACQUIRED D-2 IN '11

AWARDS & HONORS

2012: USA Today All-Joe Team2013: USA Today All-Joe Team

2015 HIGHLIGHTS

 Completed 17-of-26 passes for 165 yds. in the win vs. Min. (9/14) to become the first quarterback in 49ers franchise history to begin his career 3-0 in season openers. Addtionally, Kaepernick moved to 5-0 in his ca-

| QBs TO START THEIR CAREER 5-0 ON <i>MNF</i> | | | | | | | | |
|--|-------------------|--|--|--|--|--|--|--|
| <u>Player</u> | MNF Record | | | | | | | |
| Neil O'Donnell (Ten./ | 7-0 | | | | | | | |
| Cin./NYJ/Pit.) | | | | | | | | |
| Bob Griese (Mia.) | 6-0 | | | | | | | |
| Colin Kaepernick (SF) |) 5-0 | | | | | | | |
| Dan Fouts (SD) | 5-0 | | | | | | | |
| | | | | | | | | |

reer on *Monday Night Football*, become just the fourth QB in NFL history to begin his career with 5 straight wins on *MNF*.

Registered his 4th career 300-yd. passing game, completing a career-high 33 of 46 atts. for 335 yds., 2 TDs and a QB rating of 106.7 at Pit. (9/20). His 33 completions were the most by the 49ers since QB Tim Rattay completed 38 of 57 atts. vs Arz (10/10/04), and the first 30-or-more completion game since QB Shaun Hill connected on 30 of 46 atts. at Mia. (12/14/08).

KAEPERNICK'S GOLDEN NUGGETS

- In 2015, Kaepernick and fellow 49ers participated in the 3rd Annual "Against All Odds" golf tournament which raised more than \$500,000 to benefit Camp Taylor. "It's a reality check every time I'm around these kids," said Kaepernick. "You have kids that go through so many different things, struggles that I have no idea about. They run around with smiles on their faces and having a good time. It helps me realize how blessed I've been. I feel very blessed to be around these kids and be their friend and try to help them out."
- Set the NFL record for single-game rushing yards by a quarterback (regular and postseason) with 181 vs. GB on 1/12/13.
- Became just the fourth quarterback in NFL history to win each of his first three playoff starts on the road (2012).
- In 2014, set career highs in passing attempts (478), completions (289), passing long (80t) and rushing yards (639).

KAEPERNICK'S GAME-BY-GAME 2015 Total Pct. <u>Rtg</u> Date Opp W/L P/S Att Cmp Pct Yds TD Int Lg Sk/Yds Rsh Yds TD Net Yds. Offense 0 0 83.0 Sep 14 Min W 1/126 17 65.4 165 20 1/07 41 0 206 52.2% Sep 20 at Pit L 1/1 46 33 71.4 335 2 0 75t 5/37 106.7 9 51 0 349 85.3% 2/14 Sep 27 at Arz L 1/1 19 9 47.4 67 0 4 14 16.7 7 46 1 99 63.5% 25 47 10 57 GB 13 52.0 160 0 6/41 55.4 0 176 89.8% Oct 4 L 1/1 1 Oct 11 at NYG L 1/1 35 23 65.7 262 2 0 37 2/6107.1 3 23 0 279 73.4 0ct 18 Bal Oct 22 Sea Nov 1 at StL Nov 8 Atl Nov 22 at Sea Nov 29 Arz Dec 6 at Chi Dec 13 at Cle Dec 20 Cin Dec 27 at Det Jan 3 StL 5/5 151 989 75t 16/98 76.8 36 218 1 1,109 72.2% TOTALS 95 62.9 4 5

CAREER HIGHLIGHTS

· Kaepernick made his 25th career start against the Bears on 9/14/14. Among all current starting QBs in the NFL, Kaepernick's 18-7 (.720) record is the 5th best through the first 25 starts of a career.

| HIGHEST WINNING PCT. IN A QUARTBACK'S FIRST 25 CAREER STARTS, ACTIVE QBS | | | | | | | | | | |
|---|--------------|------------|---------------|---------------|------|--|--|--|--|--|
| <u>Player</u> | <u>Yards</u> | <u>TDs</u> | <u>Rating</u> | <u>Record</u> | Pct. | | | | | |
| 1. Ben Roethlisberger | 4,830 | 32 | 99.0 | 22-3 | .880 | | | | | |
| 2t. Russell Wilson | 4,963 | 41 | 99.3 | 19-6 | .760 | | | | | |
| Tony Romo | 6,766 | 52 | 98.1 | 19-6 | .760 | | | | | |
| Philip Rivers | 5,131 | 32 | 87.0 | 19-6 | .760 | | | | | |
| 5. Colin Kaepernick | 5,254 | 34 | 93.4 | 18-7 | .720 | | | | | |

- In his first career postseason start, set the NFL single-game rushing record (regular season and playoffs) by a QB with 181 yds. vs. GB (1/12/13). It was also the 49ers single-game postseason rushing record.
- In just 6 career postseason games. Kaepernick has already notched the 2nd most rushing yds. by a QB in NFL postseason history.

| season games, Kae- | A QB IN NFL POSTS | | | - |
|-------------------------------------|------------------------------|-----|-------|-----|
| pernick has already notched the 2nd | | | Atts. | |
| most rushing yds. by | 1. Steve Young | 20 | 96 | 594 |
| a QB in NFL postsea- | 2. Colin Kaepernic | k 6 | 51 | 507 |
| son history. | John Elway | 22 | 94 | 461 |
| His 58-yd. run at Sea. | 4. Roger Staubach | 19 | 76 | 432 |
| (1/19/14) was the lon- | 5. Donovan McNabb | 16 | 72 | 422 |

gest run by a QB in NFL postseason history, and was also the longest run by a 49ers QB in franchise history (regular season and playoffs).

Recorded a the longest run by a QB in franchise history, sprinting • for an 80-yd. TD vs. SD (12/20/14). It surpassed his two 50-yd. runs in consecutive weeks [at StL (12/2/12), TD vs. Mia. (12/9/12)].

- Set the 49ers franchise record for most passing vds. in a season opener, as he completed 27 of 39 atts. for 412 yds., 3 TDs and a QB rating of 129.4 vs. GB (9/8/13). The previous mark was set by QB Steve Young, who threw for 363 yds. vs. NYJ (9/6/98).
- Rushed for 415 yds. in 2012, the t-7th highest single-season total • by a QB in 49ers history.
- Super Bowl XLVII marked his 10th NFL start. His 9 starts entering the game were the 3rd fewest for a starting QB entering a Super Bowl. (NYG Jeff Hostetler - 6; LAN Vince Ferragamo - 7).
- Kaepernick's 412 passing yds. vs. GB (9/8/13) are the 11th most in a single-game in franchise history. He was the first to surpass the 400-yd. passing mark since QB Tim Rattay [417 yds. vs. Arz. (10/10/04)].
- Kaepernick tallied 51 yds. rushing vs. Atl. (12/23) in Candlestick Park's final regular season game, becoming just the 3rd OB in franchise history to rush for 500 yds. in a single season.
- Has registered the most and 3rd most single-season rushing yds. in franchise history by a quarterback.
- In 2013, Kaepernick (21) became the first 49ers QB to throw for 20+ TD passes in a season since 2002 (OB Jeff Garcia - 21).

| MOST RUSHING YDS. BY A IN A SINGLE-SEASON IN FRANCHISE HISTORY | |
|--|-------------|
| <u>Player</u> | <u>YDs.</u> |
| 1. Colin Kaepernick (2014) | 641 |
| 2. Steve Young (1992) | 537 |
| 3. Colin Kaepernick (2013) | 524 |
| 4. Bill Kilmer (1961) | 509 |
| 5. Billy Kilmer (1962) | 478 |

GOLDMINE

 In July of 2013, Kaepernick held the inaugural "Against All Odds" golf tournament at Del Rio Country Club in Modesto, CA, to benefit Camp Taylor, a camp for children with heart defects. The inaugu-

al na

camp for children with heart defects. I ral event raised over \$200,000 to assist children and their families through Camp Taylor. In 2015, Kaepernick and fellow 49ers participated in the 3rd Annual tournament which raised funds in excess of \$500,000. "It's a reality check every time I'm around these kids," said Kaepernick. "You have kids that go through so many different things, struggles that I have no idea about. They run around with smiles on their faces and having a good time. It helps me realize how blessed I've been. I feel very blessed to be around these kids and be their friend and try to help them out."





- Held the 2nd Annual Citi Colin Kaepernick Football ProCamp for boys and girls in grades 1-8 at St. Ignatius College Preparatory School in San Francisco. Throughout the camp, Kaepernick offered tips and instruction, highlighting the finer points of football. Campers were able to experience various stations specializing in fundamental football skills and participated in touch football games.
- In 2010, Kaepernick was drafted by the Chicago Cubs in the 2009 MLB Draft and was offered \$30,000 to go to Arizona for a month and throw a few bullpen sessions. Looking ahead to his senior season as Nevada's quarterback, he declined the offer saying, "What would that say about me as a leader of the team?"



Even as a 4th grade student at Dutcher Elementary School in Turlock, CA, Kaepernick knew he was going to play for the 49ers. In a letter that students had to write to their future selves, despite his small stature at the time, he saw something special in himself. He wrote, "I'm 5-2, 91 lbs and a good athlete. I think in 7 years i will be between 6 ft. to 6-4, 140 lbs. I hope I go to a good college in football, then go to the pros and play on the Niners or the Packers, even if they aren't good in seven years."

I'm 5Ft Dinches 91 pounds. Good Mathelet. I think in 7 years I will be between 6++- to 6++ Ainches 140 pounds, I hope I go to a good college in fath Then go to the pros and play on the niners or the packers even if they wren't good in seven years, My Friend are Jason, Kylerike, Spencer, Mark and Jacob Sincerly Colin

- Kaepernick, along with teammate Torrey Smith, attended Cleveland Browns CB Joe Haden's Second Annual Joe Haden & Friends Celebrity Softball Game in June of 2015. Part of the proceeds went to the support of Special Olympics while the athlete's jerseys were auctioned off after the game to support local youth sports from the Lake Health Foundation, who sponsored the event. Kaepernick also participated in the event's home run derby and took time to visit with a terminally ill 14-year-old along with the signing of numerous autographs.
- During the holiday season of 2013, Kaepernick paid a surprise visit to families at the San Francisco Ronald McDonald House. Through the giving spirit, he donated



an Xbox One to the house for kids of the house to enjoy. "I think there's something special about kids that's uplifting. You see how pure-hearted kids are," said Kaepernick. Following the donation, Kaepernick spent time with the children, including friendly competition on the brand new console.

 One of Kaepernick's hobbies and favorite activities off the field is collecting and watching movies. "I own around 250 movies," said Kaepernick. His favorites are no surprise; action and comedy, specifically the movie Step Brothers. What might be a surprise to some people is that the 6-4, 250 lb QB also enjoys watching cartoons and Disney movies. "Some movies I own that most people wouldn't think I like are The Incredibles, Finding Nemo, Despicable Me and How To Train Your Dragon."

| | | | | | K / | AEPER | NICK'S | CAR | EER | STA 1 | risti | CS | | | | | | |
|-------------|-------------|----|-----------|-------|------------|------------|------------|-----------|-----------|--------------|-----------|------------|------------|------------|------------|------------|------------|----|
| | | | | | | | | PASSIN | G | | | | | | | RUSHING | 3 | |
| YEAR | TEAM | GP | <u>GS</u> | ATT | <u>CMP</u> | PCT | YDS | <u>TD</u> | INT | LG | <u>SK</u> | <u>LST</u> | <u>RTG</u> | <u>ATT</u> | <u>YDS</u> | <u>AVG</u> | LG | TD |
| 2011 | SF | 3 | 0 | 5 | 3 | 60.0 | 35 | 0 | 0 | 19 | 0 | 0 | 81.3 | 2 | -2 | -1.0 | -1 | 0 |
| 2012 | SF | 13 | 7 | 218 | 136 | 62.4 | 1,814 | 10 | 3 | 57 | 16 | 112 | 98.3 | 63 | 415 | 6.6 | 50t | 5 |
| 2013 | SF | 16 | 16 | 416 | 243 | 58.4 | 3,197 | 21 | 8 | 64t | 39 | 231 | 91.6 | 92 | 524 | 5.7 | 28 | 4 |
| 2014 | SF | 16 | 16 | 478 | 289 | 60.5 | 3,369 | 19 | 10 | 80t | 52 | 344 | 86.4 | 104 | 639 | 6.1 | 90t | 1 |
| 2015 | SF | 5 | 5 | 151 | 95 | 62.9 | 989 | 2 | 5 | 75t | 16 | 98 | 76.8 | 36 | 218 | 6.1 | 14 | 1 |
| TOTALS | | 53 | 44 | 1,268 | 766 | 60.4 | 9,404 | 54 | 26 | 80t | 123 | 785 | 89.0 | 297 | 1,796 | 6.0 | 90t | 11 |
| | TC | | | | | | | | | | | | | | | | | |
| PLAYOF | гэ | | | | | | | PASSIN | c | | | | | | | RUSHING | 2 | |
| YEAR | TEAM | GP | GS | ATT | СМР | РСТ | YDS | TD | INT | LG | SK | LST | RTG | ATT | YDS | AVG | LG | TD |
| 2011 | SF | 0 | 0 | | 0 | - | 0 | 0 | 0 | 0 | 0 | 0 | <u> </u> | | 0 | AVU | | 0 |
| 2012 | SF | 3 | 3 | 80 | 49 | 61.3 | 798 | 4 | 2 | 45 | 5 | 32 | 100.9 | 25 | 264 | 10.6 | 56t | 3 |
| 2013 | SF | 3 | 3 | 82 | 45 | 54.9 | 576 | 3 | 3 | 45t | 6 | 26 | 74.0 | 26 | 243 | 9.3 | 58 | 1 |
| TOTALS | | 6 | 6 | 162 | 94 | 58.0 | 1,374 | 7 | 5 | 45 | 11 | 58 | 87.3 | 51 | 507 | 9.9 | 58 | 4 |

Additional Statistics:

Fumbles-Lost: Regular Season - 25-12: 9-2 in 2012; 6-4 in 2013; 8-5 in 2014; 2-1 in 2015; Postseason - 4-1: 1-0 in 2012; 3-1 in 2013 Fumble Recoveries - 2: 2 in 2015

Milestones:

NFL Debut: at Phi. (10/2/11); First Rushing TD: at NYJ (9/30/12); First Career Start: vs. Chi. (11/19/12); First Passing TD: vs. Chi. (11/19/12 – 3–yd. pass to TE Vernon Davis); **300–yd. Passing Games:** 3, Last at StL (10/13/14 – 343 yds.); **400–yd. Passing Games:** 1, vs. GB (9/8/13 – 412 yds.); **100–yd. Rushing Games:** 1, vs. SD (12/20/14 – 151 yds.)

KAEPERNICK'S CAREER HIGHS

Passes Attempted: Regular Season – 46 at Pit. (9/20/15); Postseason – 31 vs. GB (1/12/13)

Completions: Regular Season – 33 at Pit. (9/20/15); Postseason – 17 vs. GB (1/12/13)

Completion Percentage: Regular Season – 78.3 (18 of 23) vs. Mia. (12/9/12); Postseason – 76.2 (16 of 21) at Atl. (1/20/13)

Passing Yards: Regular Season – 412 vs. GB (9/8/13); Postseason – 302 vs. Bal. (2/3/13)

Long Pass: Regular Season – 80t at StL (10/13/14); Postseason – 45 (2 times) Last at Car. (1/12/14)

QB Rating: Regular Season –134.5 at Was. (11/25/13); Postseason – 127.7 at Atl. (1/20/13)

Passing Touchdowns: Regular Season – 4 at NE (12/16/12); Postseason – 2 vs. GB (1/12/13)
Rushes: Regular Season – 12 at Arz. (9/21/14); Postseason – 16 vs. GB (1/12/13)
Rushing Yards: Regular Season – 151 vs. SD (12/20/14); Postseason – 181 vs. GB (1/12/13)

Long Rush: Regular Season – 90t vs. SD (12/20/14); Postseason – 58 at Sea. (1/19/14)

Rushing Touchdowns: Regular Season – 2 at Jax (10/27/13); Postseason – 2 vs. GB (1/12/13)

KAEPERNICK'S TRANSACTIONS

Originally a 2nd-round (36th overall) draft choice by SF in 2011...Signed a six-year contract extension through 2020 on 6/4/14.



DANIEL KILGORE

308

COLLEGĘ

G/C

APPALACHIAN STATE

BORN 12.18.87 // KINGSPORT, TN // DOBYNS-BENNETT HS, KINGSPORT, TN 5TH YEAR // ACQUIRED D-5 IN '11

AWARDS & HONORS

2012: 2012 Madden Most Valuable Protectors Award, Madden Most Valuable Protectors Award (Week 5), Madden Most Valuable Protectors Award (Week 7), Madden Most Valuable Protectors Award (Week 12)

6-3

GOLDMINE

· While Kilgore was preparing for the NFL Draft in 2011, he was also serving as a student-teacher at Hardin Park Elementary School working with special-education students in adaptive physical education classes. The day following his graduation from Appalachian State, Daniel hosted a field trip for his special-education students at ASU. The field trip included a tour of the school's athletic facilities, activities in the Sofield Family Indoor Practice Facility, lunch on the club level of the Appalachian Athletics Center and taking in a few innings of the Appalachian State-Western Carolina baseball game. While football is Daniel's next chapter in life, he aspires to be a coach and special-education teacher following his NFL career. "I'm very happy that I was drafted, but I absolutely love working with these kids," said Daniel. "I have had a great student-teaching experience and I know when my NFL career is over, I will get to work in another field that I love and that is working with special-education students and coaching."

KILGORE'S GOLDEN NUGGETS

- Following his senior football season at Appalachian State, he stayed in the area to serve as a student-teacher at Hardin Park Elementary School (Boone, NC), working with specialeducation students in adaptive physical education classes.
- During his time at Appalachian State and with the 49ers, Kilgore spends his off days volunteering his time working with special-education students.

GOLDMINE (CONTINUED)

Kilgore returned to his hometown of Kingsport, TN to support the 2015 Tribe Games, a series of athletic competitions for special needs kids from bowling to swimming to track and field. Kilgore's heart for special needs kids grew from volunteering in adapted physical education classes in the Watauga County (NC) School System while playing at Appalachian State. Kilgore wasn't just



a casual observer at the games either, as he was a coach, motivator, fan and cheerleader for all 85 participating kids.

KILGORE'S CAREER STATISTICS

GAMES/STARTS – 40/7; 2011 (1/0); 2012 (16/0); 2013 (16/0); 2014 (7/7) POSTSEASON GAMES/STARTS – 6/0; 2011 (0/0); 2012 (3/0); 2013 (3/0)

Milestones:

NFL Debut: vs. Pit. (12/19/11); First Start: at Dal. (9/7/14)

KILGORE'S TRANSACTIONS

Originally a 5th-round (163th overall) draft choice by SF in 2011...Re-signed with SF through 2017 on 2/27/14...Placed on the Injured Reserve List on 10/25/14 with an ankle injury...Placed on the Reserve/Physically Unable to Perform List on 8/31/15.



COREY LEMONIER

ŴT

255

COLLEGE

AUBURN

LB

BORN 11.19.91 // HIALEAH, FL // HIALEAH HS, HIALEAH, FL 3RD YEAR // ACQUIRED D-3 IN '13

GOLDMINE

• Lemonier has traveled to Haiti multiple times, where both of his parents were born. Following hurricanes and earthquakes in Haiti, a few members of Lemonier's family on his father's side were hit hard, but they all remained safe. When the Lemoniers moved to Florida, many sports, including football, were new to them. Corey started out watching football and basketball on television. He played hoops through his sophomore year of high school before switching to football when he was a junior.

HT

6-3

LEMONIER'S GOLDEN NUGGETS

- Pronounced lemon-YAY.
- Despite the fact that his parents knew little about football, his father, a former offshore welder, and his mother, a nurse, instilled the value of hard work in Lemonier through their example and have supported him throughout his career. When discussing with his parents about the possibility of playing football, his father's advice was consistent with his hard-work mentality. He said, "I told him, 'OK, that's your choice. You can do whatever you want as long as you give it all you have."

LEMONIER'S GAME-BY-GAME

| 2015 | | | | | | | | | | | | | | |
|--------------|--------|-----|-----|-----|-----|------|-----|-----|-----|-----|----|----|----|------------|
| Date | Орр | W/L | P/S | Tot | Sol | Ast | Sk | Yds | Int | Yds | PD | FF | FR | <u>Yds</u> |
| Sep 14 | Min | W | _ | _ | IN | ACTI | VE | - | - | _ | - | _ | _ | _ |
| Sep 20 | at Pit | L | - | - | IN | ACTI | VE | - | - | - | - | - | - | - |
| Sep 27 | at Arz | L | 1/0 | 3 | 3 | 0 | 0.0 | 0.0 | 0 | 0 | 0 | 0 | 0 | 0 |
| Oct 4 | GB | L | 1/0 | 4 | 1 | 3 | 0.0 | 0.0 | 0 | 0 | 0 | 0 | 0 | 0 |
| 0ct 11 | at NYG | L | 1/0 | 1 | 0 | 1 | 0.0 | 0.0 | 0 | 0 | 0 | 0 | 0 | 0 |
| Oct 18 | Bal | | | | | | | | | | | | | |
| 0ct 22 | Sea | | | | | | | | | | | | | |
| Nov 1 | at StL | | | | | | | | | | | | | |
| Nov 8 | Atl | | | | | | | | | | | | | |
| Nov 22 | at Sea | | | | | | | | | | | | | |
| Nov 29 | Arz | | | | | | | | | | | | | |
| Dec 6 | at Chi | | | | | | | | | | | | | |
| Dec 13 | at Cle | | | | | | | | | | | | | |
| Dec 20 | Cin | | | | | | | | | | | | | |
| Dec 27 | at Det | | | | | | | | | | | | | |
| <u>Jan 3</u> | StL | | | | | | | | | | | | | |
| TOTALS | | | 3/0 | 8 | 4 | 4 | 0.0 | 0.0 | 0 | 0 | 0 | 0 | 0 | 0 |

| | | | | | L | .EMO | NIER'S | CAREEF | R STA | ristic | S | | | | | |
|-------------|-------------|-----------|-----------|-------------|----------------------|------------|--------------|------------|-------|------------|----------------------|-----------|-----------|-----------|--------|------------|
| | | | | | TACKLES | | | | | 1 | NTERCEP' | TIONS | | F | UMBLES | j |
| YEAR | TEAM | <u>GP</u> | <u>GS</u> | <u>T0T</u> | <u>SOL</u> | <u>AST</u> | SACKS | YDS | INT | <u>YDS</u> | <u>LG</u> | <u>TD</u> | <u>PD</u> | FF | FR | <u>YDS</u> |
| 2013 | SF | 16 | 0 | 14 | 9 | 5 | 1.0 | 4.0 | 0 | 0 | _ | 0 | 3 | 1 | 0 | 0 |
| 2014 | SF | 16 | 1 | 5 | 4 | 1 | 0.0 | 0.0 | 0 | 0 | _ | 0 | 0 | 0 | 0 | 0 |
| 2015 | SF | 3 | 0 | 8 | 4 | 4 | 0.0 | 0.0 | 0 | 0 | _ | 0 | 0 | 0 | 0 | 0 |
| TOTALS | | 35 | 1 | 27 | 17 | 10 | 1.0 | 4.0 | 0 | 0 | - | 0 | 3 | 1 | 0 | 0 |
| PLAYOF | FS | | | | | | | | | | | | | | | |
| | | | | | TACKLES | | | | | | NTERCEP [®] | TIONS | | F | UMBLES | j |
| YEAR | TEAM | <u>GP</u> | <u>GS</u> | <u>T0T</u> | <u>SOL</u> | <u>AST</u> | SACKS | YDS | INT | <u>YDS</u> | <u>LG</u> | <u>TD</u> | <u>PD</u> | <u>FF</u> | FR | YDS |
| 2013 | SF | 3 | 0 | 1 | 1 | 0 | 0.0 | 0.0 | 0 | 0 | - | 0 | 0 | 0 | 0 | 0 |
| TOTALS | | 3 | 0 | 1 | 1 | 0 | 0.0 | 0.0 | 0 | 0 | - | 0 | 0 | 0 | 0 | 0 |
| 2013 | SF | 3 | 0 | 1 1 1 | <u>30L</u> 1 1 | 0 | 0.0 | 0.0 | 0 | 0 | _ | 0 | 0 | 0 | | 0 |

Additional Statistics:

Special Teams Tackles - 14: 2013 (6); 2014 (8)

Milestones:

NFL Debut: vs. GB (9/8/13); First Start: at Dal. (9/7/14); First Sack: vs. Arz. (10/13/13 – QB Carson Palmer); First FF: vs. Arz. (10/13/13 – RB Alfonso Smith); First Safety: vs. Arz. (10/13/13 – QB Carson Palmer)

| LEMONIER'S C | AREER HIGHS |
|--|--|
| Total Tackles: Regular Season – 4 (2 Times) Last vs. GB (10/4/15); Postseason – 1 at GB (1/5/14) Solo: Regular Season – 3 (4 times) Last at Arz. (9/27/15); Postseason – 1 at GB (1/5/14) | Assists: 3 vs. GB (10/4/15) Sacks: 1.0 vs. Arz. (10/13/13) Forced Fumbles: 1 vs. Arz. (10/13/13) Passes Defensed: 1 (3 times) Last at Jax. (10/27/13) |
| LEMONIER'S T | RANSACTIONS |
| | |

Originally a 3rd-round (88th overall) draft choice by SF in 2013.



AARON LYNCH

270

COLLEGE

SOUTH FLORIDA



BORN 3.8.93 // CAPE CORAL, FL // ISLAND COAST HS, CAPE CORAL, FL 2ND YEAR // ACQUIRED D-5A IN '14

2015 HIGHLIGHTS

• Registered a sack of Vikings QB Teddy Bridgewater, the seventh of his career, on fourth down late in the 4th quarter to seal the victory vs. Min. (9/14).

6-6

• Recorded the first multi-sack game of his career vs. GB (10/4/15), taking down QB Aaron Rodgers twice for a total of 15-yds.

GOLDMINE

 Lynch draws his passion for the game from his mother, who had a much more difficult task than competing in football. "She was a single mom for 19, 20 years. I learned a lot of morals and values from my mother." As the oldest of three children, Lynch was forced to grow up quicky, "I was basically the dad of the family."

LYNCH'S GOLDEN NUGGET

 Notes his grandfather's passing as a reason to strive to be the best football player he can be. "It made me want to work harder, push myself harder." He wants to carry himself in a manner that his grandfather would be proud of.

LYNCH'S GAME-BY-GAME

| 2015 | | | | | | | | | | | | | | |
|--------|--------|-----|-----|-----|-----|-----|-----|------|-----|-----|----|----|----|------------|
| Date | Орр | W/L | P/S | Tot | Sol | Ast | Sk | Yds | Int | Yds | PD | FF | FR | <u>Yds</u> |
| Sep 14 | Min | W | 1/0 | 5 | 4 | 1 | 1.0 | 14.0 | 0 | 0 | 1 | 0 | 0 | 0 |
| Sep 20 | at Pit | L | 1/1 | 1 | 1 | 0 | 0.0 | 0.0 | 0 | 0 | 0 | 0 | 0 | 0 |
| Sep 27 | at Arz | L | 1/1 | 5 | 5 | 0 | 0.0 | 0.0 | 0 | 0 | 0 | 0 | 0 | 0 |
| Oct 4 | GB | L | 1/1 | 4 | 4 | 0 | 2.0 | 15.0 | 0 | 0 | 0 | 0 | 0 | 0 |
| 0ct 11 | at NYG | L | 1/1 | 3 | 1 | 2 | 0.0 | 0.0 | 0 | 0 | 0 | 0 | 0 | 0 |
| Oct 18 | Bal | | | | | | | | | | | | | |
| Oct 22 | Sea | | | | | | | | | | | | | |
| Nov 1 | at StL | | | | | | | | | | | | | |
| Nov 8 | Atl | | | | | | | | | | | | | |
| Nov 22 | at Sea | | | | | | | | | | | | | |
| Nov 29 | Arz | | | | | | | | | | | | | |
| Dec 6 | at Chi | | | | | | | | | | | | | |
| Dec 13 | at Cle | | | | | | | | | | | | | |
| Dec 20 | Cin | | | | | | | | | | | | | |
| Dec 27 | at Det | | | | | | | | | | | | | |
| Jan 3 | StL | | | | | | | | | | | | | |
| TOTALS | | | 5/4 | 18 | 15 | 3 | 3.0 | 29.0 | 0 | 0 | 1 | 0 | 0 | 0 |

| | | | | | | LYN | CH'S CA | REER S | TATIS | STICS | | | | | | |
|-------------|-------------|----|-----------|------------|------------|------------|--------------|------------|-------|------------|-----------|-----------|-----------|-----------|--------|------------|
| | | | | | TACKLES | | | | | II | ITERCEP | TIONS | | F | UMBLES | • |
| YEAR | TEAM | GP | <u>GS</u> | <u>T0T</u> | <u>SOL</u> | <u>AST</u> | SACKS | YDS | INT | <u>YDS</u> | <u>LG</u> | <u>TD</u> | <u>PD</u> | FF | FR | <u>YDS</u> |
| 2014 | SF | 16 | 3 | 23 | 18 | 5 | 6.0 | 39.0 | 0 | 0 | - | 0 | 4 | 0 | 0 | 0 |
| 2015 | SF | 5 | 4 | 18 | 15 | 3 | 3.0 | 29.0 | 0 | 0 | _ | 0 | 1 | 0 | 0 | 0 |
| TOTALS | | 21 | 7 | 41 | 33 | 8 | 9.0 | 68.0 | 0 | 0 | - | 0 | 5 | 0 | 0 | 0 |

Additional Statistics:

Blocked Punt - 1: 2014 (1)

Milestones:

NFL Debut: at Dal. (9/7/14); First Start: at NO (11/9/14); First Sack: at Den. (10/19/14 – QB Peyton Manning); First Multi–Sack Game: vs. GB (10/4/15 – QB Aaron Rodgers)

LYNCH'S CAREER HIGHS

Total Tackles: 5 (3 times) Last – at Arz. (9/27/15) Solo: 5 at Arz. (9/27/15) Assists: 2 at NYG (10/11/15) Passes Defensed: 1 (5 times) Last vs. Min. (9/14/15) Sacks: 2.0 vs. GB (10/4/15)

LYNCH'S TRANSACTIONS

Originally the first of two 5th-round (150th overall) draft choices by SF in 2014.



MARCUS MARTIN

321

COLLEGE

SOUTHERN CALIFORNIA



BORN 11.29.93 // LOS ANGELES, CA // CRENSHAW HS, LOS ANGELES, CA 2ND YEAR // ACQUIRED D-3A IN '14

2015 HIGHLIGHTS

Part of an offensive line group that helped the team rush for 230 total yds. vs. Min (9/14), the most in franchise history during a season opening game. The O-Line helped pave the way for RB Carlos Hyde as he rushed for a NFL Week 1-high of 168 yds. and 2 TDs.

6-3

GOLDMINE

 Martin grew up in a large family with two brothers and two sisters. Despite being the youngest of the five children, Martin is the first member of his family to go to college. He credits two of his family members in particular for making him the man he is today, "Hav-

ing the guidance and the leadership that I had from my brother and my father, they kept me off the streets, they kept me from doing everything that was wrong and doing positive things."

 One particular charitable organization caught the attention of Martin back in college
 "The Starkey Foundation is an organization that creates hearing aids for kids that are deaf. They go around the country and also out of the states. I had a great time." The Foundation uses hearing, "as a vehicle to reflect caring and sharing and im-



prove the lives of individuals, families and communities around the world."

MARTIN'S GOLDEN NUGGETS

- Started all 8 games he appeared in during his rookie season in 2014.
- Served as a team captain and earned First-Team All-Pac-12 recognition in 2013 at USC.

GOLDMINE (CONTINUED)

 Martin has a passion for charity work and believes in giving back. Starting from his rookie season, he's already had big plans for community work in his hometown of Crenshaw, CA. "I plan on opening up my non-profit and I want to help as many people as I can, touch as many lives as I can," explained Martin. "Coming from where I come from, there's not a lot of hope. So, if I can do anything, I'll pass on some words of advice to the youngsters." He continued, "It's a non-profit that's going to facilitate tutoring and mentorship and kind of act as a safe haven for kids to come after school."

MARTIN'S CAREER STATISTICS

GAMES/STARTS - 13/13; 2014 (8/8); 2015 (5/5).

Milestones:

NFL Debut: vs. StL (11/3/14); First Start: vs. StL (11/3/14)

MARTIN'S TRANSACTIONS

Originally the first of three 3rd-round (70th overall) draft choices by SF in 2014.



L.J. MCCRAY

ŴТ

210

THE OT

6-0

COLLEGE

CATAWBA



BORN 6.18.91 // CHARLOTTE, NC // HARDING UNIVERSITY HS, CHARLOTTE, NC 2ND YEAR // ACQUIRED FA IN '14

GOLDMINE

- McCray and 49ers head coach coach Jim Tomsula originally met at Catawba's senior game in 2012. The rookie safety still recalls the meeting between the two. "He kept telling me, 'Keep doing what you're doing. Keep working hard and keep shining and they'll notice you.' He gave me a lot of encouragement."
- McCray is the all-time leading kickoff returner in Catawba school history. He holds the school mark with 2,212 kickoff return yards and set the single-season record in 2012 with 1,022 yards. In one game, he amassed 304 kickoff return yards with two touchdowns.
- Even though his name is James by birth, McCray has chosen to go by L.J. during his time in the NFL. He also decided to have "McCray II" on the back of his uniform to honor his father. "I'm named after him, so to be able to put the '2nd' behind my name, it means a lot to my family."

McCRAY'S GOLDEN NUGGETS

- One of two undrafted rookie free agents to make the 49ers roster in 2014. Registered 7 special teams tackles in 14 games played.
- Originally met 49ers head coach Jim Tomsula at Catawba's senior game in 2012. Tomsula both played and coached at Catawba.
- Became just the 12th player from Catawba College to play in the NFL.
- Earned First-Team All-South Atlantic Conference honors three times during his collegiate career at Catawba College.

MCCRAY'S GAME-BY-GAME

| 2015 | | | | | | | | | | | | | | |
|--------|--------|-----|-----|-----|-----|-----|-----|-----|-----|-----|----|----|----|------------|
| Date | Орр | W/L | P/S | Tot | Sol | Ast | Sk | Yds | Int | Yds | PD | FF | FR | <u>Yds</u> |
| Sep 14 | Min | W | 1/0 | 0 | 0 | 0 | 0.0 | 0.0 | 0 | 0 | 0 | 0 | 0 | 0 |
| Sep 20 | at Pit | L | 1/0 | 0 | 0 | 0 | 0.0 | 0.0 | 0 | 0 | 0 | 0 | 0 | 0 |
| Sep 27 | at Arz | L | 1/0 | 0 | 0 | 0 | 0.0 | 0.0 | 0 | 0 | 0 | 0 | 0 | 0 |
| Oct 4 | GB | L | 1/0 | 0 | 0 | 0 | 0.0 | 0.0 | 0 | 0 | 0 | 0 | 0 | 0 |
| Oct 11 | at NYG | L | 1/0 | 0 | 0 | 0 | 0.0 | 0.0 | 0 | 0 | 0 | 0 | 0 | 0 |
| Oct 18 | Bal | | | | | | | | | | | | | |
| Oct 22 | Sea | | | | | | | | | | | | | |
| Nov 1 | at StL | | | | | | | | | | | | | |
| Nov 8 | Atl | | | | | | | | | | | | | |
| Nov 22 | at Sea | | | | | | | | | | | | | |
| Nov 29 | Arz | | | | | | | | | | | | | |
| Dec 6 | at Chi | | | | | | | | | | | | | |
| Dec 13 | at Cle | | | | | | | | | | | | | |
| Dec 20 | Cin | | | | | | | | | | | | | |
| Dec 27 | at Det | | | | | | | | | | | | | |
| Jan 3 | StL | | | | | | | | | | | | | |
| TOTALS | | | 5/0 | 0 | 0 | 0 | 0.0 | 0.0 | 0 | 0 | 0 | 0 | 0 | 0 |

Special Teams Tackles: 4

MCCRAY'S CAREER STATISTICS

| | | | | | TACKLES | | | | | II | ITERCEP | TIONS | | F | UMBLES | |
|--------|------|-----------|----|------------|------------|-----|--------------|-----|-----|-----|---------|-------|----|-----------|--------|-----|
| YEAR | TEAM | <u>GP</u> | GS | <u>T0T</u> | <u>SOL</u> | AST | SACKS | YDS | INT | YDS | LG | TD | PD | FF | FR | YDS |
| 2014 | SF | 14 | 0 | 0 | 0 | 0 | 0.0 | 0.0 | 0 | 0 | - | 0 | 0 | 0 | 0 | 0 |
| 2015 | SF | 5 | 0 | 0 | 0 | 0 | 0.0 | 0.0 | 0 | 0 | _ | 0 | 0 | 0 | 0 | 0 |
| TOTALS | | 19 | 0 | 0 | 0 | 0 | 0.0 | 0.0 | 0 | 0 | - | 0 | 0 | 0 | 0 | 0 |

Additional Statistics:

Special Teams Tackles - 11: 2014 (7); 2015 (4)

Milestones:

NFL Debut: at Dal. (9/7/14)

MCCRAY'S TRANSACTIONS

Originally signed as an undrafted rookie free agent by SF on 5/12/14.



VANCE MCDONALD

6-4 267 RICE

BORN 6.13.90 // WINNIE, TX // EAST CHAMBERS HS, WINNIE, TX 3RD YEAR // ACQUIRED D-2B IN '13

GOLDMINE

Along with fellow 49ers TEs Garrett Celek and DT Tank Carradine, McDonald visited Haiti in conjunction with Convoy of Hope, working together to teach healthy eating habits and sustainable agriculture techniques to local families. The players also visited an orphanage and local schools to spend time with underprivileged youth. "What I've seen here is just the impact everyone can have. We truly can come together and make a difference for people."



• Growing up, McDonald spent a lot of his time at the Drake Plantation in Winnie, a large

open land full of wildlife such as ducks, geese and deer, which his uncle owned. He went fishing, caught crawfish and rode fourwheelers. "I loved just being an outdoorsman," he said. "It's a big agricultural town."

 McDonald grew up in Winnie, Texas, which was discovered to have a large oilfield and currently has about 3,500 residents. "We have three stop lights and any fast food restaurant you can possibly imagine and a bunch of hotels," McDonald said to describe Winnie. "It's a place for truckers to stop off and get some rest and a bite to eat driving off to Louisiana. The whole town is just one highway. Everyone knows everyone's business."

McDONALD'S GOLDEN NUGGETS

- Hosted a charity event in June of 2015 featuring all 49ers tight ends with proceeds going to the Nicaragua Mission Trip team.
- Spent his draft day at home in Winnie, TX, with his family and closest family friends. "It was a big thing for the small town," he said.

| 2015 | | | | | | | | |
|--------|--------|-----|-----|-------|--------------|------|----|----|
| Date | Opp | W/L | P/S | Rec | Yds | Avg | Lg | TD |
| Sep 14 | Min | W | 1/1 | 1 | 5 | 5.0 | 5 | 0 |
| Sep 20 | at Pit | L | 1/1 | 0 | 0 | - | 0 | 0 |
| Sep 27 | at Arz | L | _ | — IN/ | ACTIVE (Knee | e) — | - | - |
| Oct 4 | GB | L | 1/0 | 1 | 7 | 7.0 | 7 | 0 |
| Oct 11 | at NYG | ιL | 1/1 | 2 | 9 | 4.5 | 6 | 0 |
| Oct 18 | Bal | | | | | | | |
| 0ct 22 | Sea | | | | | | | |
| Nov 1 | at StL | | | | | | | |
| Nov 8 | Atl | | | | | | | |
| Nov 22 | at Sea | | | | | | | |
| Nov 29 | Arz | | | | | | | |
| Dec 6 | at Chi | | | | | | | |
| Dec 13 | at Cle | | | | | | | |
| Dec 20 | Cin | | | | | | | |
| Den 27 | at Det | | | | | | | |
| Jan 3 | StL | | | | | | | |
| TOTALS | | | 4/3 | 4 | 21 | 5.3 | 7 | 0 |
| | | | | | | | | |

Special Teams Tackles: 2

MCDONALD'S GAME-BY-GAME

| | | | | M | CDONAL | D'S CAR | REER S | TATISTI | CS | | | | |
|-------------|------|-----------|-----------|----|------------|----------|--------|-----------|-----|------------|--------|----|-----------|
| | | | | | R | ECEIVING | | | | R | USHING | | |
| YEAR | TEAM | <u>GP</u> | <u>GS</u> | NO | <u>YDS</u> | AVG | LG | <u>TD</u> | ATT | YDS | AVG | LG | <u>TD</u> |
| 2013 | SF | 15 | 4 | 8 | 119 | 14.9 | 25 | 0 | 0 | 0 | - | - | 0 |
| 2014 | SF | 8 | 4 | 2 | 30 | 15.0 | 21 | 0 | 0 | 0 | _ | _ | 0 |
| 2015 | SF | 4 | 3 | 4 | 21 | 5.3 | 7 | 0 | 0 | 0 | - | - | 0 |
| TOTALS | | 27 | 11 | 14 | 170 | 12.1 | 25 | 0 | 0 | 0 | - | - | 0 |
| PLAYOFF | S | | | | | | | | | | | | |
| | | | | | R | ECEIVING | | | | R | USHING | | |
| YEAR | TEAM | <u>GP</u> | <u>GS</u> | NO | YDS | AVG | LG | <u>TD</u> | ATT | YDS | AVG | LG | TD |
| 2013 | SF | 3 | 0 | 1 | 13 | 13.0 | 13 | 0 | 0 | 0 | - | - | 0 |
| TOTALS | | 3 | 0 | 1 | 13 | 13.0 | 13 | 0 | 0 | 0 | - | - | 0 |
| | | | | | | | | | | | | | |

Additional Statistics:

Fumble – Lost – 1–1: 1–1 in 2014 **Special Teams Tackles – 2:** 2015 (2) **Own Fumble Recoveries – 1:** 1 in 2015

Milestones:

NFL Debut: vs. GB (9/8/13); First Start: vs. Ind. (9/22/13); First Reception: vs. GB (9/8/13 - 25-yd. pass from QB Colin Kaepernick)

MCDONALD'S CAREER HIGHS

Receptions: 2 at NYG (10/11/15); Postseason – 1 at Sea. (1/19/14) **Receiving Yards:** 25 vs. GB (9/8/13); Postseason – 13 at Sea. (1/19/14) Long Reception: 25 vs. GB (9/8/13); Postseason - 13 at Sea. (1/19/14)

MCDONALD'S TRANSACTIONS

Originally the second of two 2nd-round (55th overall) draft choices by SF in 2013...Placed on the Injured Reserve List on 12/9/14.



BRUCE MILLER

ŴТ

248

I STAT

6-2

COLLEGE

CENTRAL FLORIDA



BORN 8.6.87 // WOODSTOCK, GA // WOODSTOCK HS, WOODSTOCK, GA 5TH YEAR // ACQUIRED D-7A IN '11

AWARDS & HONORS 2013: USA Today All-Joe Team

GOLDMINE

• Miller has been one of the 49ers most active players at community events in the Bay Area, taking part in the team's 'Feeding the Hungry' and 'Football Camps with the Stars' events, among others. "They're a lot of fun to take part in," he said. "Just having something to give and talking to people is my favorite part."





MILLER'S GOLDEN NUGGETS

- Miller has been one of the 49ers most active players at community events in the Bay Area. "They're a lot of fun to take part in," he said. "Just having something to give and talking to people is my favorite part."
- Transitioned from two-time Conference USA Defensive Player of the Year to fullback during his rookie season in the NFL.
- After his football career, Miller hopes to return to his hometown of Woodstock, GA, and coach the high school football team.

III PRICAME BY CAME

| | | MII | 993 | 8'S 6 | JAM | E-BY | -GA | ŃЕ | | | |
|--------------|--------|-----|-----|-------|-----|------|-----|----|-----|-----|----|
| 2015 | | | | | | | | | | | |
| Date | Орр | W/L | P/S | Rsh | Yds | Avg | Lg | TD | Rec | Yds | TD |
| Sep 14 | Min | W | 1/0 | 0 | 0 | 0.0 | _ | 0 | 0 | 0 | 0 |
| Sep 20 | at Pit | L | 1/0 | 0 | 0 | 0.0 | _ | 0 | 1 | 7 | 0 |
| Sep 27 | at Arz | L | 1/0 | 0 | 0 | 0.0 | _ | 0 | 0 | 0 | 0 |
| Oct 4 | GB | L | 1/1 | 0 | 0 | 0.0 | - | 0 | 0 | 0 | 0 |
| Oct 11 | at NYC | ΞL | 1/0 | 0 | 0 | 0.0 | _ | 0 | 2 | 23 | 0 |
| Oct 18 | Bal | | | | | | | | | | |
| Oct 22 | Sea | | | | | | | | | | |
| Nov 1 | at StL | | | | | | | | | | |
| Nov 8 | Atl | | | | | | | | | | |
| Nov 22 | at Sea | l | | | | | | | | | |
| Nov 29 | Arz | | | | | | | | | | |
| Dec 6 | at Chi | | | | | | | | | | |
| Dec 13 | at Cle | | | | | | | | | | |
| Dec 20 | Cin | | | | | | | | | | |
| Dec 27 | at Det | | | | | | | | | | |
| <u>Jan 3</u> | StL | | | | | | | | | | |
| TOTALS | | | 5/1 | 0 | 0 | 0.0 | - | 0 | 3 | 30 | 0 |
| | | | | | | | | | | | |

Special Teams Tackles: 3

GOLDMINE (CONTINUED)

- Following his playing career, Miller hopes to go back and coach his high school's football team. He said high school is the most crucial time where athletes need good coaches. "There's a big development stage between freshman and senior year of high school," he said. "Many important parts of kids' lives happen in that time. When you get to college, pretty much what you come in with is what you have. It'd be fun to be a part of." However, Miller described himself as a late bloomer who really developed athletically in college rather than in high school. "My coaches were very influential and played a big role in my life."
- Miller wasn't the most highly recruited player coming out of high school. In fact, saying he was under the radar was an understatement; Bruce wasn't even on the radar. UCF defensive coordinator Dave Huxtable, however, was evaluating other Georgia players and noticed Bruce on film. "He was playing tight end," Huxtable said. "Running and catching balls and making players miss. He

was on the kickoff cover team and he was the first one down there on the kickoff cover team plays. Then I got to watch him play basketball. He's a 6-2 center, but he's underneath there just battling on the boards. He's a special guy." Huxtable was one of Bruce's major influences in becoming the two-time Conference USA Defensive Player



of the Year. "He played a huge role for me," said Bruce. "I always looked at him for motivation and help. I went to Coach Hux because of the bond we made during recruiting and then playing for him at linebacker."

| | | | | | MILLER | S CARE | ER ST/ | TISTICS | ; | | | | |
|--------|------|----|-----------|-----|------------|--------|--------|-----------|----|------------|----------|-----|-----------|
| | | | | | R | USHING | | | | R | ECEIVING | | |
| YEAR | TEAM | GP | <u>GS</u> | ATT | YDS | AVG | LG | <u>TD</u> | NO | YDS | AVG | LG | <u>TD</u> |
| 2011 | SF | 15 | 8 | 4 | 8 | 2.0 | 3 | 0 | 11 | 83 | 7.5 | 30t | 1 |
| 2012 | SF | 16 | 13 | 5 | 18 | 3.6 | 9 | 0 | 12 | 84 | 7.0 | 26 | 0 |
| 2013 | SF | 14 | 13 | 7 | 13 | 1.9 | 4 | 0 | 25 | 243 | 9.7 | 43 | 0 |
| 2014 | SF | 16 | 8 | 6 | 9 | 1.5 | 4 | 0 | 18 | 189 | 10.5 | 20 | 2 |
| 2015 | SF | 5 | 1 | 0 | 0 | - | - | 0 | 3 | 30 | 10.0 | 19 | 0 |
| TOTALS | | 66 | 43 | 22 | 48 | 2.2 | 9 | 0 | 70 | 629 | 9.0 | 43 | 3 |

PLAYOFFS

| | | | | | RI | JSHING | | | | R | ECEIVING | | |
|--------|------|----|-----------|-----|------------|-----------|--------------|----|----|-----|----------|----|----|
| YEAR | TEAM | GP | <u>GS</u> | ATT | <u>YDS</u> | AVG | LG | TD | NO | YDS | AVG | LG | TD |
| 2011 | SF | 2 | 1 | 0 | 0 | - | - | 0 | 1 | 16 | 16.0 | 16 | 0 |
| 2012 | SF | 3 | 2 | 0 | 0 | - | _ | 0 | 0 | 0 | _ | - | 0 |
| 2013 | SF | - | - | - | INJUI | RED RESER | /E (Scapula) | - | - | - | - | - | - |
| TOTALS | | 5 | 3 | 0 | 0 | - | - | 0 | 1 | 16 | 16.0 | 16 | 0 |

Additional Statistics:

Special Teams Tackles: Regular Season – 30: 2011 (7); 2012 (15); 2013 (4); 2014 (1); 2015 (3); Postseason – 3: 2011 (3) **Fumble – Lost – 3–1:** 1–0 in 2011; 1–0 in 2013; 1–1 in 2014 **Kick Returns – 1:** 2015 (1) **Kick Return Yards – 3:** 2015 (3)

Milestones:

NFL Debut: vs. Sea. (9/11/11); **First Start:** at Cin. (9/25/11); **First Reception:** Regular Season – at Cin. (9/25/11 – 11–yd. pass from QB Alex Smith); Postseason – vs. NO (1/14/12 – 16–yd. pass from QB Alex Smith); **First TD Reception:** at Was. (11/6/11 – 30–yd. pass from QB Alex Smith)

MILLER'S CAREER HIGHS

Rushes: 3 vs. Sea. (12/8/13) Rushing Yards: 9 vs. Buf. (10/7/12) Long Rush: 9 vs. Buf. (10/7/12) **Receptions:** 4 (3 times) Last at Sea. (12/14/14) **Receiving Yards:** 56 (2 times) Last at Sea. (12/14/14) **Long Reception:** 43 at Jax. (10/27/13) **TD Receptions:** 1 at Was. (11/6/11)

MILLER'S TRANSACTIONS

Originally the first of three 7th-round (211th overall) draft choices by SF in 2011...Placed on the Injured Reserve List on 12/18/13...Signed a three-year contract extension on 3/20/14.



KYLE NELSON

240

6-2

COLLEGE

, i **)**

NEW MEXICO STATE

BORN 10.3.86 // CHINA SPRINGS, TX // CHINA SPRINGS HS, CHINA SPRINGS, TX 4TH YEAR // ACQUIRED FA IN '14

GOLDMINE

- The Nelson's family secret to football longevity? Become a specialist. Kyle says the story goes like this: "My grandfather told my dad to learn how to long snap and my dad said, 'No, I'm okay. I'll play linebacker.' He played six years in the CFL, but said if he had learned how to long snap, he would have played a little bit more. It's gotten me where I am today, so I owe a lot to my snapping coach, my grandfather and my dad for getting me started."
- Always around football, in the summers, Kyle would help his dad, Mark, when he was coaching in the NCAA and CFL. He worked as ball boy and assisted the equipment staff with laundry. At a young age, Kyle got to see tight knit locker rooms and learned how successful teams work together on and off the field. Mark's career as a football coach meant many moves for the Nelson family. Kyle was born in Norman, OK and growing up, the family moved between Tulsa, OK and Canada three times and Kyle spent time living in George, Kentucky, Arkansas, Texas, Oklahoma and New Mexico before coming to California.
- In the past, Nelson has worked with middle school football players in Phoenix, AZ, teaching them the craft of long snapping as colleges begin recruiting students specifically to fill that role. "It helps the kids get into school," he said. "We do it to get them scholarships, get their school paid for so their parents don't have to."

NELSON'S GOLDEN NUGGETS

- Comes from a football family where he is a third generation member. His father, Mark, is the linebackers coach for the Montreal Alouettes in the Canadian Football League, with a quarter-century of coaching experience. Mark played in the CFL for six seasons and spent time coaching in the NCAA at Louisville, Arkansas Tech, Baylor and Kentucky. Kyle's grandfather, Roger, was drafted by the Washington Redskins in 1954. He played offensive tackle for 13 seasons for the CFL's Edmonton Eskimos from 1954 to 1967 and was elected into the CFL Hall of Fame in 1985.
- Growing up in Canada, the first sport he played was ice hockey. Following a move to the United States in middle school, he began playing soccer before playing football for the first time his junior year of high school.

GOLDMINE (CONTINUED)

 In his spare time, Nelson enjoys drawing, reading and going hiking. When Kyle was growing up, his family planned hikes on the weekends where he was able to witness the landscape of Arkansas, Georgia, Texas and Arizona. It translated to painting, where Kyle draws pictures of the outdoors such as oceans, forests and mountains. "I like turning color pictures into black and white, charcoal, Sharpies," he said. "It's a nice, relaxing hobby."

NELSON'S CAREER STATISTICS

GAMES/STARTS - 37/0; 2012 (6/0); 2013 (11/0); 2014 (16/0); 2015 (5/0)

Additional Statistics:

Special Teams Tackles - 5: 2014 (4); 2015 (1)

Milestones:

NFL Debut: vs. Bal. (11/25/12)

NELSON'S TRANSACTIONS

Originally signed as an undrafted free agent by N0 on 7/27/11...Waived by N0 on 9/3/11...Signed to N0 practice squad on 9/4/11...Waived by N0 on 9/5/11... Signed to KC practice squad on 9/7/11... Waived by KC on 9/14/11...Signed to Reserve/Future contract by SF on 1/24/12...Waived by SF on 8/31/12...Signed to Phi. practice squad on 9/25/12...Waived by Phi. on 10/2/12...Signed a two-year contract with SD on 11/20/12...Waived by SD on 5/20/13...Claimed off of waivers by SF on 5/21/13...Waived by SF on 7/10/13...Claimed off of waivers by Sea. on 7/11/13...Waived by Sea. on 8/26/13...Signed by Was. on 10/15/13...Waived by Was. on 7/21/14...Signed with SF on a four-year contract through 2018 on 3/10/15.



QUINTON PATTON

ŴТ

204

COLLEGE

LOUISIANA TECH

WR

BORN 8.9.90 // LAVERGNE, TN // LAVERGNE HS, LAVERGNE, TN

3RD YEAR // ACQUIRED D-4A IN '13

2015 HIGHLIGHTS

• Registered 2 recepts. for a career-high 53 rec. yds. (26.5 avg.) vs. GB (10/4/15). His previous career high was 35 rec. yds. vs. Arz. (12/28/14).

6-0

GOLDMINE

- Patton grew up in a couple of rough neighborhoods around Nashville, TN, where drug use and violence ran rampant "I probably have seen everything, people getting shot, all of it," he said. Quinton's friends realized his athletic abilities and made sure he stayed on the proper path. "They'd always tell me, 'No, you're not going to get into anything because we can see you have something that we don't."
- Patton learned to cook from his father, Herman, who worked as a chef at Country Pride, a truck stop restaurant in Antioch, TN. "I always used to be in the kitchen, watching and learning them cook everything." Quinton's favorite dish to make is baked chicken with yams, sweet potatoes and brownies for dessert.
- At the 2011 Poinsettia Bowl, Patton showed leadership and maturity when he selflessly gave his bowl gift (a \$300 Best Buy gift card) to a Make-A-Wish Foundation kid during the bowl's community service event. Why? The child's wish was to go on a shopping spree and Patton was happy to be able to grant that child's wish.
- In addition, football helped Patton stay out of trouble. "I put so much time, so much effort in, believed in myself, and wasn't afraid to take a chance," he said. "My chance is football and I always have fun." Patton lives by advice he received from his junior college football coach: "When hard work becomes fun, success will follow. If you aren't working hard and having fun, you're not going to get anything out of it." It's evident on the practice field and in the locker room. Patton makes his friends, teammates and anyone else he encounters, put on a smile and laugh.

PATTON'S GOLDEN NUGGETS

- He and fellow teammate, WR Bruce Ellington, visited Aspire East Palo Alto Charter School in May where the two spoke to K-12 students and took part in playground activities and arm wrestling.
- His football journey started at Coffeyville Community College (Coffeyville, KS) before transferring to Louisiana Tech to becoming a fourth-round draft pick by SF in 2013.

PATTON'S GAME-BY-GAME

| 2015 Data | 0 | W/I | D/C | Dee | Vda | Ave | 1 | TD |
|--------------|--------|-----|-----|-----|-----|------|----|-----------|
| Date | Орр | W/L | P/S | Rec | Yds | Avg | Lg | <u>TD</u> |
| Sep 14 | Min | W | 1/0 | 0 | 0 | 0.0 | - | 0 |
| Sep 20 | at Pit | L | 1/0 | 4 | 25 | 6.3 | 9 | 0 |
| Sep 27 | at Arz | L | 1/0 | 1 | 7 | 7.0 | 7 | 0 |
| Oct 4 | GB | L | 1/0 | 2 | 53 | 26.5 | 40 | 0 |
| Oct 11 | at NYG | ιL | 1/0 | 2 | 6 | 3.0 | 4 | 0 |
| Oct 18 | Bal | | | | | | | |
| Oct 22 | Sea | | | | | | | |
| Nov 1 | at StL | | | | | | | |
| Nov 8 | Atl | | | | | | | |
| Nov 22 | at Sea | | | | | | | |
| Nov 29 | Arz | | | | | | | |
| Dec 6 | at Chi | | | | | | | |
| Dec 13 | at Cle | | | | | | | |
| Dec 20 | Cin | | | | | | | |
| Den 27 | at Det | | | | | | | |
| Jan 3 | StL | | | | | | | |
| TOTALS | | | 5/0 | 9 | 91 | 10.1 | 40 | 0 |

| | | | | | PATTON' | 'S CARE | ER ST | ATISTIC | 5 | | | | |
|-------------|------|-----------|-----------|----|------------|------------|-----------|-----------|-----|-----|--------|-----------|-----------|
| | | | | | R | ECEIVING | | | | R | USHING | | |
| YEAR | TEAM | GP | GS | NO | <u>YDS</u> | AVG | LG | TD | ATT | YDS | AVG | LG | TD |
| 2013 | SF | 6 | 0 | 3 | 34 | 11.3 | 29 | 0 | 1 | 26 | 26.0 | 26 | 0 |
| 2014 | SF | 4 | 0 | 3 | 44 | 14.7 | 35 | 0 | 1 | 20 | 20.0 | 20 | 0 |
| 2015 | SF | 5 | 0 | 9 | 91 | 10.1 | 40 | 0 | 0 | 0 | - | - | 0 |
| TOTALS | | 15 | 0 | 15 | 169 | 11.3 | 40 | 0 | 2 | 46 | 23.0 | 26 | 0 |
| PLAYOFF | S | | | | | | | | | | | | |
| | | | | | R | ECEIVING | | | | R | USHING | | |
| YEAR | TEAM | <u>GP</u> | <u>GS</u> | NO | <u>YDS</u> | <u>AVG</u> | <u>LG</u> | <u>TD</u> | ATT | YDS | AVG | <u>LG</u> | <u>TD</u> |
| 2013 | SF | 3 | 0 | 2 | 25 | 12.5 | 23 | 0 | 1 | -1 | -1.0 | -1 | 0 |
| TOTALS | | 3 | 0 | 2 | 25 | 12.5 | 23 | 0 | 1 | -1 | -1.0 | -1 | 0 |
| | | | | | | | | | | | | | |

Additional Statistics:

Fumble – Lost – 1–1: 1–1 in 2014 **Kickoff Returns – 2:** 2013 (1); 2014 (1) **Kickoff Return Yards – 31:** 2013 (7); 2014 (24)

Milestones:

NFL Debut: vs. GB (9/8/13); First Reception: at StL (9/26/13 - 0-yd. pass from QB Colin Kaepernick)

PATTON'S CAREER HIGHS

Receptions: 4 at Pit. (9/20/15); Postseason – 1 (2 times) Last at Sea. (1/19/14)

Receiving Yards: 53 vs. GB (10/4/15); Postseason - 23 at Car. (1/12/14) **Long Reception:** 40 vs. GB (10/4/15); Postseason - 23 at Car. (1/12/14) **Rushes:** 1 (2 times) Last – vs. SD (12/20/14) **Rushing Yards:** 26 at Arz. (12/29/13) **Long Rush:** 26 at Arz. (12/29/13)

PATTON'S TRANSACTIONS

Originally the first of two 4th-round (128th overall) draft choices by SF in 2013.



ERIK PEARS

6-8

ŴТ

316

🕖 COLLEGE 🂭

G/T

COLORADO STATE

BORN 6.25.82 // DENVER, CO // KENNEDY HS, DENVER, CO 10TH YEAR // ACQUIRED FA IN '15

CAREER HIGHLIGHTS


- Has started all 16 games in 3 of the past 4 seasons as a member of the Buffalo Bills.
- Part of a Bills offensive line in 2013 that helped the offense rank 2nd in the NFL and led the AFC in rushing yds. per game (144.2).
- In 2012, helped block for just the 2nd Bills RB duo in franchise history to reach 800-or-more rushing yds. in a season.
- Started 16 games in 2011 as the offensive line allowed a NFL-low 23 sacks.

2015 HIGHLIGHTS

Part of an offensive line group that helped the team rush for 230 total yds. vs. Min (9/14), the most in franchise history during a season opening game. The O-Line helped pave the way for RB Carlos Hyde as he rushed for a NFL Week 1-high of 168 yds. and 2 TDs.

GOLDMINE

Between the 2005 and 2006 NFL seasons, Pears headed across the pond, starting in each game of a 10-game stint with the Cologne Centurions of NFL Europe. That season he earned All-NFL Europe honors as a standout offensive lineman. Behind the Pears-led offensive line, the Centurions rushed for 1,453 yds. and 9 TDs, while going over 100-or-more yds. as a team in 9 of 10 games.



PEARS' GOLDEN NUGGETS

- Has started 55 games over the past four seasons (2011-14), including all 16 games in three of those years.
- Was a preseason Outland Trophy candidate in 2003 at Colorado State, given to college football's best interior lineman.

GOLDMINE (CONTINUED)

- Active in the community during his time in Buffalo, Pears teamed with the Buffalo Public Schools Closing the Gap Program, taking 20 young men on a shopping spree during the holiday season, as well as the Teammates for Kids Foundation, which provides recreational, educational and health-related opportunities for underprivileged youth.
- Pears also participated in the Bills Community Ticket Program, where he was able to assist numerous young fans throughout the season. A group was on hand from the program during each game and also received food and beverage coupons compliments of Pears.

PEARS' CAREER STATISTICS

GAMES/STARTS – 105/90; 2005 (0/0); 2006 (16/10); 2007 (16/16); 2008 (0/0); 2009 (12/4); 2010 (2/1); 2011 (16/16); 2012 (7/7); 2013 (16/16); 2014 (16/16); 2015 (5/5)

POSTSEASON GAMES/STARTS - 0/0

Milestones:

NFL Debut: at StL (9/10/06); First Start: vs. Ind. (10/29/06); 50th Career Start: at Cle. (9/23/12)

PEARS' TRANSACTIONS

Originally signed by Den. as an undrafted rookie FA on 5/12/05...Waived by Den. on 9/3/05...Signed to Den. practice squad on 9/4/05...Signed to Reserve/Future contract with Den. on 1/23/06...Signed a one-year contract extension with Den. through 2008 on 2/12/08...Signed with Oak. on 3/3/09...Released by Oak. on 9/8/10...Re-signed with Oak. on 9/15/10...Released by Oak. on 9/19/10...Re-signed by Oak. on 9/22/10...Released by Oak. on 9/26/10...Signed a two-year contract with Buf. on 12/14/10...Placed on the Injured Reserve List on 11/6/12...Signed a three-year contract extension with Buf. through 2014 on 12/13/11...Signed a two-year contract with SF on 3/17/15.



BRADLEY PINION

ŴТ

229

COLLEGE 🎾 🛛

CLEMSON



BORN 6.1.94 // CONCORD, NC // NORTHWEST CABARRUS HS, CONCORD, NC ROOKIE // ACQUIRED D-5 IN '15

2015 HIGHLIGHTS

 Punted three times in his NFL debut vs. Min. (9/14), placing two inside the 20-yd. line with an average of 46.7 yds.

6-5

GOLDMINE

- Every player has their own unique superstitions and quirks that get them ready for a game of football. For Pinion, it is all about his most important piece of equipment: the shoes. For every practice and game since high school, Pinion has tied his shoes the same way. He takes the laces on his right shoe and wraps them around the bottom, ties them and pushes the knot off to the right side, out of the way. "I like to take care of the important foot first," he says.
- While getting ready for the NFL draft, Pinion added Bikram yoga to his training regimen. In 105-degree heat with 40-percent humidity, he dropped 20 pounds. Pinion also added training at Madabolic Inc. in North Carolina, a hybrid of Cross Fit and Nine Rounds training techniques. "I really started to focus on the small things," said Pinion. "All the small things make the big picture."
- Pinion credits his longtime kicking coach Dan Orner as being the most influential person in his life. While preparing for the NFL Draft, Orner worked out side by side with Bradley, pushing him to get better every step of the way. "Just the way he handles his business and the person that he is," Pinion said. "It's something I try and mimic."
- If he wasn't playing football, Pinion would be earning his doctorate in management. With his father, Robert, being a CEO, he has always been interested in owning his own business and building relationships with consumers. However, he wouldn't be the first member of his family with a doctorate. His brother, Chris, is top five in his field and is getting his doctorate in physical chemistry at North Carolina, after earning two degrees as an undergrad at South Carolina. Pinion is two classes away from earning his degree, and after he has settled into his NFL career, he plans to finish what he started at Clemson.
- Pinion's family has a long history of serving in the military. Both of his cousins have served in Iraq, where one worked on tanks and the other went door to door assessing threats. His grandfather on his dad's side, Earl Mason, was about to have a tryout with the Dallas Cowboys as a punter, but he was drafted to serve in the Korean War, where he earned a purple heart. Pinion cites his grandfather as one of his heaviest influences in becoming a punter.

PINION'S GOLDEN NUGGETS

- During his time at Clemson, Pinion worked closely with the "Be The Match Foundation," an organization that works to find matches within the bone marrow registry.
- After never playing pee wee football, Pinion received a football as a Christmas gift from his mother, Lorie, in middle school. His father took him out to the field and asked if he wanted to throw the ball. "I wanted to kick it. I grew up playing soccer," said Pinion. His dad put the ball on his foot like a tee, and Pinion knocked through a 35-yard field goal on his first try. "Do that again," he said. Second try, same result. "I guess you could say that it was a Christmas gift that turned into a dream," he said.

PINION'S GAME-BY-GAME

| 2015 | | | | | | | | | | | |
|--------|--------|-----|-----|----|-----|------|------|----|-------------|----|-----|
| Date | Орр | W/L | P/S | No | Yds | Avg | Net | TB | In20 | Lg | Blk |
| Sep 14 | Min | W | 1/0 | 3 | 140 | 46.7 | 43.7 | 0 | 2 | 52 | 0 |
| Sep 20 | at Pit | L | 1/0 | 4 | 171 | 42.8 | 38.8 | 0 | 1 | 47 | 0 |
| Sep 27 | at Arz | L | 1/0 | 6 | 283 | 47.2 | 44.8 | 0 | 4 | 56 | 0 |
| Oct 4 | GB | L | 1/0 | 6 | 247 | 41.2 | 38.8 | 0 | 1 | 59 | 0 |
| 0ct 11 | at NYG | L | 1/0 | 3 | 138 | 46.0 | 35.7 | 0 | 0 | 50 | 0 |
| Oct 18 | Bal | | | | | | | | | | |
| Oct 22 | Sea | | | | | | | | | | |
| Nov 1 | at StL | | | | | | | | | | |
| Nov 8 | Atl | | | | | | | | | | |
| Nov 22 | at Sea | | | | | | | | | | |
| Nov 29 | Arz | | | | | | | | | | |
| Dec 6 | at Chi | | | | | | | | | | |
| Dec 13 | at Cle | | | | | | | | | | |
| Dec 20 | Cin | | | | | | | | | | |
| Dec 27 | at Det | | | | | | | | | | |
| Jan 3 | StL | | | | | | | | | | |
| TOTALS | | | 5/0 | 22 | 979 | 44.5 | 40.7 | 0 | 8 | 59 | 0 |

| | | | | PINIO | N'S CAR | EER STA | TISTICS | | | | | |
|--------|------|----------|----|------------|---------|------------|------------|------|-----------|--------------|----|-----|
| YEAR | TEAM | <u>G</u> | NO | <u>YDS</u> | AVG | <u>RET</u> | <u>YDS</u> | NET | <u>TB</u> | <u>IN 20</u> | LG | BLK |
| 2015 | SF | 4 | 22 | 979 | 44.5 | 12 | 84 | 40.7 | 0 | 8 | 59 | 0 |
| TOTALS | | 4 | 22 | 979 | 44.5 | 12 | 84 | 40.7 | 0 | 8 | 59 | 0 |

Milestones:

NFL Debut: vs. Min. (9/14/15); First punt inside-20: vs. Min. (9/14/15).

PINION'S CAREER HIGHS

Punts: 6 (2 Times) vs. GB (10/4/15) **Gross Average:** 47.2 at Arz. (9/27/15) **Net Average:** 44.8 at Arz. (9/27/15) Long Punt: 59 vs. GB (10/4/15) Inside–20: 4 at Arz. (9/27/15)

PINION'S TRANSACTIONS

Originally a 5th-round (165th overall) draft choice by SF in 2015.



MIKE PURCELL

WT

303

COLLEGE

NT

BORN 4.20.91 // HIGHLANDS RANCH, CO // HIGHLANDS RANCH HS, HIGHLANDS RANCH, CO 2ND YEAR // ACQUIRED FA IN '13

GOLDMINE

 With WWE's WrestleMania 31 at Levi's[®] Stadium in March of 2015, Purcell took part in combined community efforts throughout the Bay Area. From visits to hospitals and military veteran programs, he got to meet some WWE talent such as the Big Show, Mark Henry and John Cena along the way.

I STAT

6-3

• Purcell comes from a large family, as he is the youngest of five children. He has two older brothers and two older sisters. He often visits Hawaii where the majority of his family resides.

PURCELL'S GOLDEN NUGGETS

- A criminal justice major at Wyoming, if he wasn't playing football he would take after his older brother and become a firefighter.
- Was a multi-sport athlete in high school, which included wrestling and track, as well as football. In addition to those sports, he also played rugby.

PURCELL'S GAME-BY-GAME

| 2015 | | | | | | | | | | | | | |
|--------------|--------|-----|-----|-----|---------|-----|-----|-----|-----|----|----|----|-----|
| Date | Орр | W/L | P/S | Tot | Sol Ast | Sk | Yds | Int | Yds | PD | FF | FR | Yds |
| Sep 14 | Min | W | _ | _ | INACT | IVE | - | - | _ | _ | - | _ | _ |
| Sep 20 | at Pit | L | - | _ | INACT | IVE | - | - | - | _ | - | _ | - |
| Sep 27 | at Arz | L | - | - | INACT | IVE | - | - | - | - | - | - | - |
| Oct 4 | GB | L | - | _ | INACT | IVE | - | - | - | _ | - | _ | - |
| Oct 11 | at NYG | L | - | _ | INACT | IVE | - | - | - | _ | - | _ | - |
| Oct 18 | Bal | | | | | | | | | | | | |
| Oct 22 | Sea | | | | | | | | | | | | |
| Nov 1 | at StL | | | | | | | | | | | | |
| Nov 8 | Atl | | | | | | | | | | | | |
| Nov 22 | at Sea | | | | | | | | | | | | |
| Nov 29 | Arz | | | | | | | | | | | | |
| Dec 6 | at Chi | | | | | | | | | | | | |
| Dec 13 | at Cle | | | | | | | | | | | | |
| Dec 20 | Cin | | | | | | | | | | | | |
| Dec 27 | at Det | | | | | | | | | | | | |
| <u>Jan 3</u> | StL | | | | | | | | | | | | |
| TOTALS | | | 0/0 | 0 | 0 0 | 0.0 | 0.0 | 0 | 0 | 0 | 0 | 0 | 0 |
| | | | | | | | | | | | | | |

| | | | | | | PURC | CELL'S CAR | REER | STAT | ISTICS | 5 | | | | | |
|-------------|-------------|-----------|-----------|------------|------------|------------|---------------|------------|------|------------|----------------|--------------|-----------|----|--------|------------|
| | | | | | TACKLES | | | | | I | NTERCEP | FIONS | | F | UMBLES | • |
| YEAR | TEAM | <u>GP</u> | <u>GS</u> | <u>T0T</u> | <u>SOL</u> | <u>AST</u> | SACKS | <u>YDS</u> | INT | <u>YDS</u> | <u>LG</u> | <u>TD</u> | <u>PD</u> | FF | FR | <u>YDS</u> |
| 2013 | SF | - | - | - | - | PF | RACTICE SQUAD | _ | - | - | - | - | - | - | - | _ |
| 2014 | SF | 2 | 0 | 2 | 2 | 0 | 0.0 | 0.0 | 0 | 0 | _ | 0 | 0 | 0 | 0 | 0 |
| 2015 | SF | 0 | 0 | 0 | 0 | 0 | 0 | 0 | 0 | 0 | 0 | 0 | 0 | 0 | 0 | 0 |
| TOTALS | | 2 | 0 | 2 | 2 | 0 | 0.0 | 0.0 | 0 | 0 | _ | 0 | 0 | 0 | 0 | 0 |
| PLAYOFF | | | | | | | | | | I | NTERCEP | FIONS | | F | UMBLES | |
| YEAR | TEAM | GP | <u>GS</u> | TOT | <u>SOL</u> | <u>AST</u> | SACKS | <u>YDS</u> | INT | YDS | <u>LG</u> | <u>TD</u> | <u>PD</u> | FF | FR | YDS |
| 2013 | SF | _ | - | - | - | PF | RACTICE SQUAD | - | - | - | - | - | - | - | - | - |
| TOTALS | | - | - | _ | - | - | - | - | - | - | - | - | - | - | - | - |

Milestones:

NFL Debut: vs. SD (12/20/14)

PURCELL'S CAREER HIGHS

Total Tackles: 1 (2 times) Last vs. Arz. (12/28/14)

Solo: 1 (2 times) Last vs. Arz. (12/28/14)

PURCELL'S TRANSACTIONS

Originally signed as an undrafted free agent by SF on 5/7/13...Waived by SF on 8/31/13...Signed to SF practice squad on 9/2/13...Signed to Reserve/Future contract with SF on 1/21/14...Waived by SF on 8/30/14...Signed to SF practice squad on 8/31/14...Promoted to the SF active roster on 12/19/14.



KEITH REASER

ŴТ

190

6-0

COLLEGE



FLORIDA ATLANTIC

ATLANTIC

BORN 7.31.91 // MIAMI, FL // KILLIAN HS, MIAMI, FL 1ST YEAR // ACQUIRED D-5B IN '14

2015 HIGHLIGHTS

• Made his NFL debut vs. Min. (9/14).

GOLDMINE

- The strength and conditioning part of football is nothing new to Reaser. He grew up a track star in high school and credits the conditioning of the sport to his success on the field. "I definitely improved my speed. I would give that advice to anybody playing football coming up that wanted to improve their speed, track definitely helps. I definitely think that's the reason I can run the way I do now." In addition to his speed, he displayed his strength at the 2014 NFL Combine. Reaser's 22 reps in the bench press were tied for the most by a cornerback.
- Growing up on the coast in Miami, FL, Reaser enjoyed both fresh and saltwater fishing. The hobby provided a challenge similar to football. "I like the competition of fishing. I don't just go by myself. I don't know exactly what I like about it. Just the challenge of catching fish. I enjoy it."

REASER'S GOLDEN NUGGETS

- Cousin of former Washington Redskins Safety Sean Taylor. Acker was 16 when Taylor passed away. The two would run and train together.
- At the 2014 NFL Combine, he registered 22 reps in the bench press, tied for the most by a CB.
- When he first arrived at FAU, he began on the scout team. He eventually worked his way up for the Owls and became a 5th-round draft pick by SF in the 2014 NFL Draft.

REASER'S GAME-BY-GAME

| 2015 | | | | | | | | | | | | | | |
|--------------|--------|-----|-----|-----|-----|-----|-----|-----|-----|-----|----|----|----|------------|
| Date | Орр | W/L | P/S | Tot | Sol | Ast | Sk | Yds | Int | Yds | PD | FF | FR | <u>Yds</u> |
| Sep 14 | Min | W | 1/0 | 0 | 0 | 0 | 0.0 | 0.0 | 0 | 0 | 0 | 0 | 0 | 0 |
| Sep 20 | at Pit | L | 1/0 | 0 | 0 | 0 | 0.0 | 0.0 | 0 | 0 | 0 | 0 | 0 | 0 |
| Sep 27 | at Arz | L | 1/0 | 0 | 0 | 0 | 0.0 | 0.0 | 0 | 0 | 0 | 0 | 0 | 0 |
| Oct 4 | GB | L | 1/0 | 2 | 2 | 0 | 0.0 | 0.0 | 0 | 0 | 0 | 0 | 0 | 0 |
| 0ct 11 | at NYG | L | 1/0 | 0 | 0 | 0 | 0.0 | 0.0 | 0 | 0 | 0 | 0 | 0 | 0 |
| Oct 18 | Bal | | | | | | | | | | | | | |
| Oct 22 | Sea | | | | | | | | | | | | | |
| Nov 1 | at StL | | | | | | | | | | | | | |
| Nov 8 | Atl | | | | | | | | | | | | | |
| Nov 22 | at Sea | | | | | | | | | | | | | |
| Nov 29 | Arz | | | | | | | | | | | | | |
| Dec 6 | at Chi | | | | | | | | | | | | | |
| Dec 13 | at Cle | | | | | | | | | | | | | |
| Dec 20 | Cin | | | | | | | | | | | | | |
| Dec 27 | at Det | | | | | | | | | | | | | |
| <u>Jan 3</u> | StL | | | | | | | | | | | | | |
| TOTALS | | | 5/0 | 2 | 2 | 0 | 0.0 | 0.0 | 0 | 0 | 0 | 0 | 0 | 0 |

REASER'S CAREER STATISTICS

| | | | | | TACKLES | | | | | IN | ITERCEP | TIONS | | F | UMBLES | S |
|-------------|------|----|----|------------|------------|---------|--------------|----------|-----|-----|---------|-------|----|-----------|--------|-----|
| YEAR | TEAM | GP | GS | <u>T0T</u> | <u>SOL</u> | AST | SACKS | YDS | INT | YDS | LG | TD | PD | FF | FR | YDS |
| 2014 | SF | - | - | - | RES | ERVE/NO | N-FOOTBAL | l Injury | - | - | - | - | - | - | - | - |
| 2015 | SF | 5 | 0 | 2 | 2 | 0 | 0.0 | 0.0 | 0 | 0 | - | 0 | 0 | 0 | 0 | 0 |
| TOTALS | | 5 | 0 | 2 | 2 | 0 | 0.0 | 0.0 | 0 | 0 | - | 0 | 0 | 0 | 0 | 0 |

Milestones:

NFL Debut: vs. Min. (9/14/15)

REASER'S CAREER HIGHS

Total Tackles: 2 vs. GB (10/4/15)

Solo: 2 vs. GB (10/4/15)

REASER'S TRANSACTIONS

Originally the second of two 5th-round (170th overall) draft choices by SF in 2014...Placed on the Reserve/Non-Football Injury List on 8/25/14.



ERIC REID

6-1

COLLEGE

35

BORN 12.10.91 // GEISMAR, LA // DUTCHTOWN HS, GEISMAR, LA 3RD YEAR // ACQUIRED D-1 IN '13

LOUISIANA STATE

AWARDS & HONORS

2013: Pro Bowl, Thomas Herrion Memorial Award, PFWA All-Rookie Team



213



 In 2013, Reid was one of only three players in the NFL to record 4-or-more INTs and 2-or-more FRs (LB Kiko Alonso 4 INTs/2 FRs; CB Alterraun Verner 5 INTs/2 FRs).

GOLDMINE

 In May of 2015, Reid hosted his inaugural "Eric Reid Invitational," a golf tournament which raised money for the Baton Rouge Sickle Cell Anemia Foundation. The event brought in more than \$70,000 throughout the weekend.



- Ironically, after choosing to stay local for college, Reid hoped to be drafted by the 49ers so he could be in Northern California's Bay Area. Eric's mother, Sharon Guillory-Reid, works as a traveling nurse. Since Eric was in middle school in 2004, she has been traveling back and forth from Baton Rouge, LA, and the Bay Area, working in hospitals in Oakland, San Jose and San Leandro, staying in each city two to three weeks at a time. Now, Eric remains close to his mother and has insight on the area.
- Growing up, Eric's parent's taught him the importance of hard work, the value of money and focusing on strong academics. His mother expected him to earn straight A's. When Reid wanted money to buy things, his parents made him get a job. He worked at a water park when he was 15 and at Wal-Mart at age 16. He would work four to eight hours a week, even between his regular high school football practices. Sharon bought him a 2001 Honda Civic, which the family still owns. But Eric had one ultimatum, if he wanted gas to be able to drive the car, he'd have to learn to budget his expenses.
- In addition to instilling high character into Eric, his mother made an impact on the gridiron. Sharon also played tackle football, spending one season for the Baton Rouge Wildcats of the Women's American Football League. She played tight end and defensive end in the full-contact, tackle league. However, the Wildcats only lasted one season when the team folded due to Hurricane Katrina.

REID'S GOLDEN NUGGETS

- Was the recipient of the Thomas Herrion Memorial Award in 2013, given by the 49ers coaches to the rookie or first-year player who has taken advantage of every opportunity and turned it into a positive situation.
- Prior to WrestleMania 31 held at Levi's[®] Stadium, along with WWE Superstars, spoke to students about being an ally along with bullying intervention in March of 2015.
- A 2013 Pro Bowl selection, he was the first 49ers rookie safety in franchise history to be named to the Pro Bowl.

| 2015 | | | | | | | | | | | | | | |
|--------|--------|-----|-----|-----|-----|-----|-----|-----|-----|-----|----|----|----|------------|
| Date | Орр | W/L | P/S | Tot | Sol | Ast | Sk | Yds | Int | Yds | PD | FF | FR | <u>Yds</u> |
| Sep 14 | Min | W | 1/1 | 2 | 2 | 0 | 0.0 | 0.0 | 0 | 0 | 0 | 0 | 0 | 0 |
| Sep 20 | at Pit | L | 1/1 | 4 | 3 | 1 | 0.0 | 0.0 | 0 | 0 | 1 | 0 | 0 | 0 |
| Sep 27 | at Arz | L | 1/1 | 5 | 2 | 3 | 0.0 | 0.0 | 0 | 0 | 0 | 0 | 0 | 0 |
| Oct 4 | GB | L | 1/1 | 5 | 4 | 1 | 0.0 | 0.0 | 0 | 0 | 0 | 0 | 0 | 0 |
| Oct 11 | at NYG | L | 1/1 | 4 | 2 | 2 | 0.0 | 0.0 | 0 | 0 | 0 | 0 | 0 | 0 |
| Oct 18 | Bal | | | | | | | | | | | | | |
| Oct 22 | Sea | | | | | | | | | | | | | |
| Nov 1 | at StL | | | | | | | | | | | | | |
| Nov 8 | Atl | | | | | | | | | | | | | |
| Nov 22 | at Sea | | | | | | | | | | | | | |
| Nov 29 | Arz | | | | | | | | | | | | | |
| Dec 6 | at Chi | | | | | | | | | | | | | |
| Dec 13 | at Cle | | | | | | | | | | | | | |
| Dec 20 | Cin | | | | | | | | | | | | | |
| Dec 27 | at Det | | | | | | | | | | | | | |
| Jan 3 | StL | | | | | | | | | | | | | |
| TOTALS | | | 5/5 | 20 | 13 | 7 | 0.0 | 0.0 | 0 | 0 | 1 | 0 | 0 | 0 |

Special Teams Tackles: 1

REID'S GAME-BY-GAME

| | | | | | | RE | D'S CAI | REER S1 | ratis | TICS | | | | | | |
|-------------|-------------|-----------|-----------|-------------------|------------|------------|--------------|------------|-------|------------|---------|-----------|-----------|-----------|--------|------------|
| | | | | | TACKLES | | | | | 11 | NTERCEP | TIONS | | F | UMBLES | |
| YEAR | TEAM | GP | <u>GS</u> | TOT | <u>SOL</u> | <u>AST</u> | SACKS | YDS | INT | YDS | LG | <u>TD</u> | PD | <u>FF</u> | FR | YDS |
| 2013 | SF | 16 | 16 | 92 | 69 | 23 | 0.0 | 0.0 | 4 | 54 | 53 | 0 | 11 | 0 | 1 | 0 |
| 2014 | SF | 15 | 15 | 55 | 39 | 16 | 0.0 | 0.0 | 3 | 138 | 73 | 0 | 7 | 0 | 0 | 0 |
| 2015 | SF | 5 | 5 | 20 | 13 | 7 | 0.0 | 0.0 | 0 | 0 | - | 0 | 1 | 0 | 0 | 0 |
| TOTALS | | 36 | 36 | 167 | 121 | 46 | 0.0 | 0.0 | 7 | 192 | 73 | 0 | 19 | 0 | 1 | 0 |
| | | | | | TACKLES | | | | | I | NTERCEP | TIONS | | F | UMBLES | |
| YEAR | TEAM | <u>GP</u> | <u>GS</u> | <u>TOT</u> | <u>SOL</u> | <u>AST</u> | SACKS | YDS | INT | YDS | LG | <u>TD</u> | <u>PD</u> | <u>FF</u> | FR | <u>YDS</u> |
| 2013 | SF | 3 | 3 | 17 | 11 | 6 | 0.0 | 0.0 | 0 | 0 | - | 0 | 1 | 0 | 0 | 0 |
| TOTALS | | 3 | 3 | 17 | 11 | 6 | 0.0 | 0.0 | 0 | 0 | - | 0 | 1 | 0 | 0 | 0 |

Additional Statistics:

Special Teams Tackles – 11: 2013 (7); 2014 (3); 2015 (1) **Special Teams Fumble Recoveries – 1:** 2013 (1)

Milestones:

NFL Debut: vs. GB (9/8/13); First Start: vs. GB (9/8/13); First INT: vs. GB (9/8/13 – QB Aaron Rodgers); First FR: vs. Arz. (10/13/13 – WR Larry Fitzgerald)

REID'S CAREER HIGHS

Total Tackles: Regular Season – 9 (2 times) at Jax. (10/27/13); Postseason – 10 at GB (1/5/14)

Solo: Regular Season - 8 at Jax. (10/27/13); Postseason - 8 at GB (1/5/14) **Assists:** Regular Season - 3 at Was. (11/25/13); Postseason - 3 at Sea. (1/19/14)

Passes Defensed: Regular Season -2 at NYG (11/16/14); Postseason -1 at Car. (1/12/14)

Interceptions: 1 (7 times) Last at Sea. (12/14/14) Interception Yards: 73 at Sea. (12/14/14) Long Interception Return: 53 vs. Arz. (10/13/13) Fumble Recoveries: 1 vs. Arz. (10/13/13)

REID'S TRANSACTIONS

Originally a 1st-round (18th overall) draft choice by SF in 2013.



IAN SILBERMAN

ŴТ

306

6-5

COLLEGE

OL

BOSTON COLLEGE

BORN 10.10.92 // ORANGE PARK, FL // FLEMING ISLAND HS, ORANGE PARK, FL ROOKIE // ACQUIRED D-6 IN '15

2015 HIGHLIGHTS

• Made his NFL debut vs. Min. (9/14)

GOLDMINE

- Silberman was named one of 28 first-team recipients of the Academic Momentum Award in conjunction with the National Consortium for Academics and Sports (NCAS) in 2013. The NCAS "provides opportunities for current and former student-athletes to continue their pursuit of higher education, while working in the community with children to address social issues."
- Silberman wants to stay around the game of football after his career is over by becoming a coach. Currently, Silberman visits high schools in his hometown and volunteers his time teaching students the techniques he has learned in the weight room, during film study and on the field in practice.

SILBERMAN'S GOLDEN NUGGETS

- Began his collegiate career at Florida before graduating with a degree in family, youth and community science and used his final season of eligibility at Boston College where he earned Third-Team All-ACC honors.
- His parents each spent more than 20 years serving in the Navy as is mother, Stephanie, served 24 years and his father, Warren, served 21 years.

SILBERMAN'S CAREER STATISTICS

GAMES/STARTS - 1/0; 2015 (1/0)

Milestones:

NFL Debut: vs. Min. (9/14/15).

SILBERMAN'S TRANSACTIONS

Originally a 6th-round (190th overall) draft choice by SF in 2015.



JEROME SIMPSON

ŴТ

190

COLLEGE



COASTAL CAROLINA

BORN 2.4.86 // REIDSVILLE, NC // REIDSVILLE HS, REIDSVILLE, NC 6TH YEAR // ACQUIRED FA IN '15

CAREER HIGHLIGHTS

• Set a career high of 726 rec. yds. in 2013 with the Vikings, and was 2 recepts. shy of his career best (50).

THE OT

6-2

- Caught a pass in 27 of the 28 games he played with Minnesota, including a string of 26 straight games with a recept. (10/21/12 vs. Arz. to 12/29/13 vs. Det.).
- Had a career-high 50 recepts. with Cin. in 2011. Also ranked 2nd on the team in rec. yds. (725) and TDs (4) and 3rd in recepts.

GOLDMINE

- During the 2013 offseason, Simpson began designing and making his own clothes. From printing patterns to sewing the actual garments, he involved himself with all facets of the clothing industry. He later established Simpson's Custom Apparel which offers many different varieties of clothes and other accesories for men, women and kids. For more information, visit JSimpso.com.
- A versatile athlete at Coastal Carolina, he set school records for the long jump and high jump on the team's track & field team.



SIMPSON'S GOLDEN NUGGETS

- Became well know for his 19-yard touchdown reception against the Arizona Cardinals on December 24, 2011 as a member of the Cincinnati Bengals. He executed a full front flip, landing on his feet after leaping over Cardinals LB Daryl Washington across the goal line for the touchdown.
- Involvement in the community has been a passion for Simpson throughout his NFL career. He often would host football camps for kids in his hometown, helping them with their 40-yard dash times and broad jumps along with receiving drills.

| | S | IMF | PSON | 'S GA | ME-BY | -GAME | | |
|--------|--------|-----|------|-------|------------|-------|----|----|
| 2015 | | | | | | | | |
| Date | Орр | W/L | P/S | Rec | Yds | Avg | Lg | TD |
| Sep 14 | Min | W | _ | RESE | ERVE/SUSPI | ended | - | - |
| Sep 20 | at Pit | L | - | RESE | ERVE/SUSPI | ended | - | - |
| Sep 27 | at Arz | L | _ | RESE | ERVE/SUSPI | ended | - | - |
| Oct 4 | GB | L | _ | RESE | ERVE/SUSPI | ended | - | - |
| Oct 11 | at NYG | i L | _ | RESE | ERVE/SUSPI | ended | - | - |
| Oct 18 | Bal | | | | | | | |
| Oct 22 | Sea | | | | | | | |
| Nov 1 | at StL | | | | | | | |
| Nov 8 | Atl | | | | | | | |
| Nov 22 | at Sea | | | | | | | |
| Nov 29 | Arz | | | | | | | |
| Dec 6 | at Chi | | | | | | | |
| Dec 13 | at Cle | | | | | | | |
| Dec 20 | Cin | | | | | | | |
| Den 27 | at Det | | | | | | | |
| Jan 3 | StL | | | | | | | |
| TOTALS | | | 0/0 | 0 | 0 | 0 | 0 | 0 |

| | | | | 5 | IMPSON | 'S CAR | EER ST | ATISTIC | S | | | | |
|---------|-----------------|-----------|-----------|-----|------------|------------|-----------|-----------|-----|------------|------------|-----------|-----------|
| | | | | | R | ECEIVING | | | | R | USHING | | |
| YEAR | TEAM | <u>GP</u> | <u>GS</u> | NO | <u>YDS</u> | <u>AVG</u> | <u>LG</u> | TD | ATT | YDS | AVG | LG | TD |
| 2008 | CIN | 6 | 1 | 1 | 2 | 2.0 | 2 | 0 | 0 | 0 | - | - | 0 |
| 2009 | CIN | 2 | 0 | 0 | 0 | _ | _ | 0 | 0 | 0 | - | - | 0 |
| 2010 | CIN | 5 | 3 | 20 | 277 | 13.9 | 59t | 3 | 1 | 2 | 2.0 | 2 | 0 |
| 2011 | CIN | 16 | 14 | 50 | 725 | 14.5 | 84 | 4 | 0 | 0 | - | - | 0 |
| 2012 | MIN | 12 | 10 | 26 | 274 | 10.5 | 33 | 0 | 0 | 0 | _ | - | 0 |
| 2013 | MIN | 16 | 8 | 48 | 726 | 15.1 | 51 | 1 | 0 | 0 | _ | _ | 0 |
| 2014 | Out of Football | | | | | | | | | | | | |
| 2015 | SF | 0 | 0 | 0 | 0 | 0 | 0 | 0 | 0 | 0 | _ | _ | 0 |
| TOTALS | | 57 | 36 | 145 | 2,004 | 13.8 | 84 | 8 | 1 | 2 | 2.0 | 2 | 0 |
| PLAYOFF | S | | | | | | | | | | | | |
| | | | | | R | ECEIVING | | | | R | USHING | | |
| YEAR | TEAM | GP | <u>GS</u> | NO | YDS | <u>AVG</u> | <u>LG</u> | <u>TD</u> | ATT | <u>YDS</u> | <u>AVG</u> | <u>LG</u> | <u>TD</u> |
| 2011 | CIN | 1 | 1 | 3 | 33 | 11.0 | 16 | 0 | 0 | 0 | - | - | 0 |
| 2012 | MIN | 1 | 1 | 2 | 21 | 10.5 | 13 | 0 | 0 | 0 | _ | _ | 0 |
| TOTALS | | 2 | 2 | 5 | 54 | 10.8 | 16 | 0 | 0 | 0 | _ | - | 0 |

Additional Statistics:

Fumble - Lost - 5-3: 2-2 in 2010, 2-1 in 2012, 1-0 in 2013

Milestones:

NFL Debut: at Bal. (9/7/08); **First Start:** at Ind. (12/7/08); **First Reception:** vs. Pit. (10/19/08 – 2–yd. pass from QB Jordan Palmer); **First TD Reception:** vs. SD (12/26/10 – 10–yd. TD pass from QB Carson Palmer); **100–yd. Games:** 7, Last vs. Pit. (9/29/13 – 124 yds.); **Reached 1,000 rec. yds:** vs. Bal. (1/1/12 – 23–yd. pass from QB Andy Dalton); **Reached 2,000 rec. yds:** vs. Det. (12/29/13 – 7–yd. pass from QB Matt Cassel)

SIMPSON'S CAREER HIGHS

 Receptions: Regular Season – 12 at Bal. (1/2/11); Postseason – 3 at Hou.
 Long Rush: 2 at Bal. (1/2/11)

 (1/7/12)
 Long Rush: 2 at Bal. (1/2/11)

 Receiving Yards: Regular Season – 152 at Bal. (11/20/11); Postseason –
 at Hou. (1/7/12)

 33 at Hou. (1/7/12)
 TD Receptions: Regular Season – 2 vs. SD (12/26/12)

 Rushes: 1 at Bal. (1/2/11)
 TD Receptions: Regular Season – 2 vs. SD (12/26/12)

SIMPSON'S TRANSACTIONS

Originally drafted in the 2nd round (46th overall) by Cin. in the 2008 NFL Draft...Signed a one-year contract with Min. on 4/26/12...Given 3-game suspension on 6/11/12...Re-signed with Min. on a one-year contract on 3/12/13...Re-signed with Min. on a one-year contract on 3/14/14...Given 3-game suspension on 8/29/14...Released by Min. on 9/18/14...Signed a two-year contract with SF on 3/5/15...Placed on the Reserve/Suspended List on 9/5/15.



SHAYNE SKOV

247

6-3

COLLEGE

STANFORD



BORN 7.9.90 // PAWLING, NY // TRINITY-PAWLING HS, PAWLING, NY 1ST YEAR // ACQUIRED FA IN '14

2015 HIGHLIGHTS

• Made his NFL debut vs. Min. (9/14).

GOLDMINE

- Originally born in San Francisco, it took a move to Guadalajara, Mexico, for Shayne Skov to find his love for football. After following the lead of his younger brother, Patrick, Skov joined a local team called the Carneros, or Rams. Teaming up with his brother, Shayne helped lead the Carneros to multiple championships amongst the teams in the private leagues of Guadalajara, Monterey and Mexico City.
- In March of 2015, Skov visited Aguascalientes, Mexico to volunteer at the NFL Tochito, a national flag football tournament, a program sponsored by NFL Play 60. In addition to giving all the participants football tips in the clinic, he gave a motivational speech to all of the under-14 participants, took photos, signed autographs and presented teams with awards.



SKOV'S GOLDEN NUGGETS

- In his spare time during college, he would be on his computer "coding" as part of his interest in computer science.
- Is a descendant of the famous Ghiradelli chocolateer, Domingo Ghiradelli.
- With his hispanic background, joins an exclusive list of hispanic players to make it to the NFL.

SKOV'S GAME-BY-GAME

| 2015 | • | | D (0 | - . | 0.1 | | 01- | V.I. | | V.L. | | FF | | |
|--------|--------|-----|------|------------|-----|---|-----|------|-----|------|---|----|----|------------|
| Date | Орр | W/L | | Tot | 201 | | | | Int | Yds | | FF | FK | <u>Yds</u> |
| Sep 14 | Min | W | 1/0 | 0 | 0 | 0 | 0.0 | 0.0 | 0 | 0 | 0 | 0 | 0 | 0 |
| Sep 20 | at Pit | L | 1/0 | 0 | 0 | 0 | 0.0 | 0.0 | 0 | 0 | 0 | 0 | 0 | 0 |
| Sep 27 | at Arz | L | 1/0 | 0 | 0 | 0 | 0.0 | 0.0 | 0 | 0 | 0 | 0 | 0 | 0 |
| Oct 4 | GB | L | 1/0 | 0 | 0 | 0 | 0.0 | 0.0 | 0 | 0 | 0 | 0 | 0 | 0 |
| Oct 11 | at NYG | L | 1/0 | 0 | 0 | 0 | 0.0 | 0.0 | 0 | 0 | 0 | 0 | 0 | 0 |
| Oct 18 | Bal | | | | | | | | | | | | | |
| Oct 22 | Sea | | | | | | | | | | | | | |
| Nov 1 | at StL | | | | | | | | | | | | | |
| Nov 8 | Atl | | | | | | | | | | | | | |
| Nov 22 | at Sea | | | | | | | | | | | | | |
| Nov 29 | Arz | | | | | | | | | | | | | |
| Dec 6 | at Chi | | | | | | | | | | | | | |
| Dec 13 | at Cle | | | | | | | | | | | | | |
| Dec 20 | Cin | | | | | | | | | | | | | |
| Dec 27 | at Det | | | | | | | | | | | | | |
| Jan 3 | StL | | | | | | | | | | | | | |
| TOTALS | | | 5/0 | 0 | 0 | 0 | 0.0 | 0.0 | 0 | 0 | 0 | 0 | 0 | 0 |

Special Teams Tackles – 1

SKOV'S CAREER STATISTICS

| TACKLES | | | | | | | | | | INTERCEPTIONS | | | | | FUMBLES | | | |
|---------|------|-----------|----|------------|------------|------------|--------------|------|-----|---------------|----|----|----|-----------|---------|-----|--|--|
| YEAR | TEAM | <u>GP</u> | GS | <u>T0T</u> | <u>SOL</u> | <u>AST</u> | SACKS | YDS | INT | YDS | LG | TD | PD | <u>FF</u> | FR | YDS | | |
| 2014 | SF | - | - | - | - | PF | RACTICE SQU | AD — | - | - | - | - | - | - | - | _ | | |
| 2015 | SF | 5 | 0 | 0 | 0 | 0 | 0.0 | 0.0 | 0 | 0 | - | 0 | 0 | 0 | 0 | 0 | | |
| TOTALS | | 5 | 0 | 0 | 0 | 0 | 0.0 | 0.0 | 0 | 0 | - | 0 | 0 | 0 | 0 | 0 | | |

Additional Statistics:

Special Teams Tackles - 1: 2015 (1)

Milestones:

NFL Debut: vs. Min. (9/14/15).

SKOV'S TRANSACTIONS

Originally signed as an undrafted free agent by SF on 5/12/14...Waived by SF on 8/30/14...Signed to SF practice squad on 8/31/14...Waived by SF on 9/15/14... Signed to TB practice squad on 9/24/14...Waived by TB on 10/21/14...Signed to SF practice squad on 11/11/14...Signed Reserve/Future contract with SF on 1/10/15.



ANDRE SMELTER

ŴТ

227

COLLEGE

GEORGIA TECH

BORN 12.3.91 // MACON, GA // TATTNALL SQUARE ACADEMY, MACON, GA **ROOKIE // ACQUIRED D-4C IN '15**

GOLDMINE

· Smelter joins QB Colin Kaepernick and TE Blake Bell as one of three players on the current roster to be drafted in both the National Football League and Major League Baseball. Smelter was selected in the 14th round of the 2010 MLB Draft by the Minnesota Twins, but elected to play collegiately before pursuing his professional career.

I STAT

6-2

Smelter originally attended Georgia Tech on a baseball scholar-. ship before joining the football team during the summer of 2013. Smelter played baseball at Georgia Tech from 2011-13, where he pitched and played in the outfield. In 2010, he started 15 games in the outfield and one game on the mound for the Yellow Jackets. He allowed just one earned run in 17.1 innings of work on the mound for a team-best 0.52 ERA among regular relievers and also pitched scoreless ball in 13 relief outings.

SMELTER'S GOLDEN NUGGETS

- Joined Georgia Tech's football team during the summer of 2013 and earned his way to a Second-Team All-ACC selection as a senior wide receiver.
- Originally attended Georgia Tech on a baseball scholarship after helping Tattnall Square Academy HS win two state titles.
- A highly-touted baseball prospect, he was named Georgia Indepent Schools Associated Player of the Year in 2008 and 2010.

SMELTER'S GAME-BY-GAME

| 2015 | | | | | | | | |
|--------|--------|-----|-----|-----|--------------------|-----|----|----|
| Date | Орр | W/L | P/S | Rec | Yds | Avg | Lg | TD |
| Sep 14 | Min | W | _ | - | RESERVE/NFI | - | _ | - |
| Sep 20 | at Pit | L | - | - | RESERVE/NFI | - | - | - |
| Sep 27 | at Arz | L | _ | _ | RESERVE/NFI | _ | - | _ |
| Oct 4 | GB | L | _ | _ | RESERVE/NFI | _ | - | _ |
| Oct 11 | at NYG | L | _ | - | RESERVE/NFI | - | - | - |
| Oct 18 | Bal | | | | | | | |
| Oct 22 | Sea | | | | | | | |
| Nov 1 | at StL | | | | | | | |
| Nov 8 | Atl | | | | | | | |
| Nov 22 | at Sea | | | | | | | |
| Nov 29 | Arz | | | | | | | |
| Dec 6 | at Chi | | | | | | | |
| Dec 13 | at Cle | | | | | | | |
| Dec 20 | Cin | | | | | | | |
| Den 27 | at Det | | | | | | | |
| Jan 3 | StL | | | | | | | |
| TOTALS | | | 0/0 | 0 | 0 | 0 | 0 | 0 |

SMELTER'S TRANSACTIONS

Originally the third of three 4th-round (132nd overall) draft choices by SF in 2015...Placed on the Reserve/Non-Football Injury List on 8/31/15.



TORREY SMITH

ŴТ

COLLEGE



205

MARYLAND

BORN 1.26.89 // FALMOUTH, VA // STAFFORD HS, FALMOUTH, VA 5TH YEAR // ACQUIRED FA IN '15

AWARDS & HONORS

2011: AFC Special Teams Player of the Week (Week 11), Diet Pepsi Rookie of the Week (Week 11)

6-0

- 2012: GMC "Never Say Never" Moment of the Year (Week 3)
- 2014: Ravens Walter Payton Man of the Year

CAREER HIGHLIGHTS

- Finished his time in Baltimore as the Ravens career leader in yds.per-catch avg. (16.9), registering 213 recepts. for 3,591 yds. and 30 TDs.
- His 30 career rec. TDs rank second in Ravens franchise history, trailing only TE Todd Heap (41 rec. TDs).
- Led the Ravens with a career-high 11 TD recepts. in 2014, becoming the first Ravens player with 10-or-more TD recepts. since WR Michael Jackson had 14 in 1996.
- Registered a career-high 166 rec. yds. and 1 TD on 5 recepts. (33.2 avg.) at Buf. (9/29/13).
- With 1,128 rec. yds. in 2013, became the first Ravens player with 1,000-or-more rec. yds. in a season since since WR Derrick Mason had 1,028 rec. yds. in 2009.
- In 2011, became the third rookie to have two games (9/25/11 at StL; 11/2011 vs. Cin.) with 150-or-more rec. yds. and at least 1 TD recept. in the same season since 1970 (WR Ken Burrow 2 in 1971 and WR Randy Moss 3 in 1998).
- Registered a career-high 3 TD recepts. at StL (9/25/11) in his first career start.
- Had his first 3 career recepts. go for TDs (74, 41 and 18 yds.) at StL (9/25/11), becoming the first rookie in NFL history and the 12th player since 1991 with 3 TD recepts. in the 1st qtr.
- Owns the Ravens rookie franchise record for most recepts. (50), and rec. yds. (841) and is tied with WR Marlon Brown in rec. TDs (7).

2015 HIGHLIGHTS

- Registered 120 yds. on 6 recepts. at Pit. (9/20), going over 100 yds. receiving for the first time with the 49ers. It was the 7th 100-yd. game of his career and first since 10/6/13 at Mia. (6 recepts. for 121 yds.).
- Took a QB Colin Kaepernick pass 75 yds. at Pit. (9/20) for his first TD as a member of the 49ers. It marked the longest recept. of his career and his longest TD since 9/25/11 at StL (74t), as a member of the Baltimore Ravens.

SMITH'S GOLDEN NUGGETS

- Established the Torrey Smith Foundation, which provides support for at-risk youth with physical, educational and financial challenges. Visit TorreySmith.org for more information.
- Throughout the holiday season, his foundation provides a full thanksgiving meal for children and families in need during "Torrey's Turkey Day," where he partners with local organizations, and prepares the meal and celebrates the holiday season with selected families.
- Also has "Torrey's Back to School Program," held each August with the purpose of ensuring that 600 low-income elementary and middle school students have the basic items needed to begin the school year.
- During his free time, he enjoys deep sea fishing outside of spending quality time with his son, Torrey Jr., and his wife, Chanel.

SMITH'S GAME-BY-GAME

| 2015 | | | | | | | | |
|--------|--------|-----|-----|-----|-----|------|-----|----|
| Date | Opp | W/L | P/S | Rec | Yds | Avg | Lg | TD |
| Sep 14 | Min | W | 1/0 | 1 | 11 | 11.0 | 11 | 0 |
| Sep 20 | at Pit | L | 1/0 | 6 | 120 | 20.0 | 75t | 1 |
| Sep 27 | at Arz | L | 1/1 | 0 | 0 | _ | - | 0 |
| Oct 4 | GB | L | 1/1 | 2 | 54 | 27.0 | 47 | 0 |
| Oct 11 | at NYG | L | 1/0 | 2 | 42 | 21.0 | 25 | 0 |
| Oct 18 | Bal | | | | | | | |
| Oct 22 | Sea | | | | | | | |
| Nov 1 | at StL | | | | | | | |
| Nov 8 | Atl | | | | | | | |
| Nov 22 | at Sea | | | | | | | |
| Nov 29 | Arz | | | | | | | |
| Dec 6 | at Chi | | | | | | | |
| Dec 13 | at Cle | | | | | | | |
| Dec 20 | Cin | | | | | | | |
| Den 27 | at Det | | | | | | | |
| Jan 3 | StL | | | | | | | |
| TOTALS | | | 5/2 | 11 | 227 | 20.6 | 75t | 1 |

GOLDMINE

 In April of 2015, Smith participated in the 137th edition of the White House Easter Egg Roll, which is the largest annual public event at 1600 Pennsylvania Avenue. More than 35,000 people gathered on the South Lawn to participate in egg hunts, live storytelling and fitness zones in conjunction with the First Lady's "Let's Move!" initiative.



- During his time in Baltimore, Smith started the Torrey Smith Foundation, which was established to provide support to at-risk youth with physical, educational and financial challenges. Visit TorreySmith.org for more information in regards to Smith's numerous efforts throughout the community.
- Smith's Foundation provides a full thanksgiving meal for children and families in need during "Torrey's Turkey Day," where he partners with local organizations, and prepares the meal and celebrates the holiday season with selected families. This program is meant to provide families with a night to take their minds off of the stress of their daily lives and to provide these families with a holiday meal and fun evening.



- In 2014, Smith held his Fourth Annual Celebrity All-Star Basketball Game. The "Battle of the Beltway" featured Smith and his former Ravens teammates taking on Washington Redskins LB Ryan Kerrigan and his teammates where all proceeds benefited each player's respective foundations.
- After losing his brother in a motorcycle accident the morning of a Sunday Night Football game against the New England Patriots, Smith went on to register 6 recepts. for 127 yds. and 2 TDs as the Ravens defeated the Patriots, 31-30. It marked Smith's third game with 100-or-more rec. yds. in his career.

- Smith has annually hosted his "Teaming up with Torrey" holiday toy drive, which benefits youth from the Baltimore area's Dogwood Elementary School, Sarah's Hope at Hannah Moore homeless shelter and the Boys and Girls Club of Metropolitan Baltimore.
- In May of 2015, Smith transformed a room at Gardenville Elementary (Baltimore, MD) into a literacy oasis with the focus on improving literacy in area schools. He later did the same for Moravia Park Elementary School (Baltimore, MD) two months later in July.



- When asked about having such a passion for community involvement and the inspiration behind it, Smith said that it goes back to his youth. He said, "For me, I've been giving back to the community since middle school. I actually won an award in middle school, the Martin Luther King Make a Difference Award. I've been giving back since day one, even when my family was the one receiving the help. I always felt like your time was just as important as your money. I've always given back to the community whether it's schools or shelters or whatever. I know what a lot of these families are going through and a lot of these kids are going through. I wanted to be that support system for them and that's why it's important for me to give back."
- In July of 2015, Smith joined the First Lady of Virginia, Dorothy McAuliffe, to visit Hollin Meadows Elementary School in Alexandria, VA to promote the Summer Food Service Program (SFSP) and recognize the important role schools play in providing healthy meals to children during the summer.



 After a fire destroyed his hometown elementary school in January of 2014, Smith held a school supply drive in Fredericksburg, VA. He also has "Torrey's Back to School Program," held each August with the purpose of ensuring that 600 low-income elementary and middle school students have the basic items needed to begin the school year. Each kid is able to meet Torrey and, with Walmart's help, receive backpacks filled with all of the necessities to start off the school year successfully.

| | | | | | SMITH'S | 5 CAREI | ER STA | TISTICS | i | | | | |
|-------------|-------------|-----------|-----------|-----|------------|------------|-----------|-----------|-----|------------|------------|-----------|----|
| | | | | | R | ECEIVING | | | | R | USHING | | |
| YEAR | TEAM | <u>GP</u> | <u>GS</u> | NO | <u>YDS</u> | <u>AVG</u> | <u>LG</u> | <u>TD</u> | ATT | <u>YDS</u> | <u>AVG</u> | <u>LG</u> | TD |
| 2011 | BAL | 16 | 14 | 50 | 841 | 16.8 | 74t | 7 | 4 | 39 | 9.8 | 16 | 0 |
| 2012 | BAL | 16 | 16 | 49 | 855 | 17.4 | 54 | 8 | 3 | 9 | 3.0 | 13 | 0 |
| 2013 | BAL | 16 | 16 | 65 | 1,128 | 17.4 | 74 | 4 | 0 | 0 | - | - | 0 |
| 2014 | BAL | 16 | 16 | 49 | 767 | 15.7 | 53 | 11 | 0 | 0 | - | _ | 0 |
| 2015 | SF | 5 | 2 | 11 | 227 | 20.6 | 75t | 1 | 0 | 0 | - | - | 0 |
| TOTALS | | 69 | 64 | 224 | 3,818 | 17.0 | 75t | 31 | 7 | 48 | 6.9 | 16 | 0 |
| PLAYOFF | S | | | | | | | | | | | | |
| | | | | | R | ECEIVING | | | | R | USHING | | |
| YEAR | TEAM | <u>GP</u> | <u>GS</u> | NO | <u>YDS</u> | AVG | <u>LG</u> | <u>TD</u> | ATT | <u>YDS</u> | AVG | <u>LG</u> | TD |
| 2011 | BAL | 2 | 1 | 4 | 91 | 22.8 | 42 | 1 | 0 | 0 | - | - | 0 |
| 2012 | BAL | 4 | 4 | 11 | 233 | 21.2 | 59t | 2 | 1 | 0 | 0.0 | 0.0 | 0 |
| 2014 | BAL | 2 | 2 | 5 | 90 | 18.0 | 35 | 1 | 0 | 0 | - | - | 0 |
| TOTALS | | 8 | 7 | 20 | 414 | 20.7 | 59t | 4 | 1 | 0 | 0.0 | 0.0 | 0 |

Additional Statistics:

Fumble – Lost – 2–0: 1–0 in 2011, 1–0 in 2013

Milestones:

NFL Debut: vs. Pit. (9/11/11); **First Start:** at StL (9/25/11); **First Reception:** at StL (9/25/11 – 74–yd. TD pass from QB Joe Flacco); **First TD Reception:** at StL (9/25/11 – 74–yd. TD pass from QB Joe Flacco); **100–yd. Games:** 6, Last at Mia. (10/6/13 – 121 yds.); **Reached 1,000 rec. yds:** vs. NE (9/23/12 – 32–yd. pass from QB Joe Flacco); **Reached 2,000 rec. yds:** at Buf. (9/29/13 – 22–yd. pass from QB Joe Flacco); **Reached 3,000 rec. yds:** at Ind. (10/5/14 – 7–yd. pass from QB Joe Flacco).

SMITH'S CAREER HIGHS

Receptions: Regular Season – 7 (2 times) Last vs. Cle. (9/15/13);
Postseason – 4 at NE (1/20/13)
Receiving Yards: Regular Season – 166 at Buf. (9/29/13); Postseason – 98 at Den. (1/12/13)
Rushes: 1 (7 times) Last at Cin. (12/30/12)

Long Rush: 16 (2 times) Last vs. Ind. (12/11/11) Long Reception: Regular Season – 75 at Pit. (9/20/15); Postseason – 59t at Den. (1/12/13) TD Receptions: Regular Season – 3 at StL (9/25/11); Postseason – 2 at Den. (1/12/13)

SMITH'S TRANSACTIONS

Originally drafted in the 2nd round (58th overall) by Bal. in the 2011 NFL Draft...Signed a five-year contract with SF on 3/11/15.



JOE STALEY

6-5

COLLEGĘ

4

CENTRAL MICHIGAN

BORN 8.30.84 // ROCKFORD, MI // ROCKFORD HS, ROCKFORD, MI 9TH YEAR // ACQUIRED D-1B IN '07

AWARDS & HONORS

2011: AP All-Pro Second Team, NFC Pro Bowl, Madden Most Valuable Protectors Award (Week 5), All-NFC West Offense by ESPN's Mike Sando



315

2012: AP Second-Team All-Pro, NFC Pro Bowl selection (Starter), 2012 Madden Most Valuable Protectors Award, Madden Most Valuable Protectors Award (Week 5), Madden Most Valuable Protectors Award (Week 7), Madden Most Valuable Protectors Award (Week 12)



- 2013: AP Second-Team All-Pro, Pro Bowl, PFWA All-NFL Team
- 2014: Pro Bowl, Bobb McKittrick Award

CAREER HIGHLIGHTS

- Became the first 49ers rookie O-Lineman to start every single game in a season since Cas Banaszek (1968-77), who started all 14 contests in 1968.
- Was 1 of only 3 NFL rookies (former 49ers LB Patrick Willis and Browns LT Joe Thomas) to line up for every single snap in 2007, and was 1 of 35 NFL players overall to accomplish the feat out of 1,898 total players.
- When Staley recovered a fumble for a TD [vs. NYJ (12/7/08)], he became the 6th offensive lineman in 49ers history to register a TD.

2015 HIGHLIGHTS

Part of an offensive line group that helped the team rush for 230 total yds. vs. Min (9/14), the most in franchise history during a season opening game. The O-Line helped pave the way for RB Carlos Hyde as he rushed for a NFL Week 1-high of 168 yds. and 2 TDs.

STALEY'S CAREER STATISTICS

GAMES/STARTS – 119/119; 2007 (16/16); 2008 (16/16); 2009 (9/9); 2010 (9/9); 2011 (16/16); 2012 (16/16); 2013 (16/16); 2014 (16/16); 2015 (5/5) **POSTSEASON GAMES/STARTS – 8/8**; 2011 (2/2); 2012 (3/3); 2013 (3/3)

Additional Statistics:

Touchdowns – 1: 2008 [FR in endzone vs. NYJ (12/7/08)] Receptions – 2: 2011 [17–yd. pass from QB Alex Smith vs. Cle. (10/30/11)]; 2013 [14–yd. pass from QB Colin Kaepernick at Arz. (12/29/13)] Fumble Recoveries – 5: 2007 (1), 2008 (1), 2009 (2), 2012 (1)

Milestones:

NFL Debut: vs. Arz. (9/10/07); First Start: vs. Arz. (9/10/07); First Reception: vs. Cle. (10/30/11 – 17–yd. pass from QB Alex Smith); First FR: vs. NYJ (12/7/08 – WR Jason Hill); First FR Returned for a TD: vs. NYJ (12/7/08 – recovered WR Jason Hill fumble in the end zone); 100th Career Start: vs. Chi. (9/14/14)

STALEY'S TRANSACTIONS

Originally the second of two 1st-round (28th pick overall) draft choices by SF in 2007...Signed a six-year contract extension through 2017 on 6/4/09...Signed a two-year contract extension through 2019 on 7/17/14.

STALEY'S GOLDEN NUGGETS

- During the 2015 offseason, he and his teammates invited Anthony Pineda, a 13-year-old who battled Leukemia, to be a "Captain for the Day" as part of ESPN's "My Wish" program.
- In 2014, Staley was selected as the Bobb McKittrick Award winner, which is given annually to the 49ers offensive lineman who best represents the courage, intensity and sacrifice displayed by the longtime offensive line coach, during his 21 years of service to the 49ers. The award was established by the 49ers in 1999, and is voted on by the offensive line.

GOLDMINE

- In 2013, Joe was an ambassador for San Francisco's first Electric Run, a 5K race that benefits Smile Train, the world's largest cleft lip and palate charity. The race, which was held at Candlestick Park, raised \$10,000 for Smile Train and more than 8,000 people participated in the event. "Anything that benefits children is just a great cause and I was very excited to put my name down for the charity and the event itself," Staley said.
- Entering his sophomore season at Central Michigan, Staley and the football program experienced a coaching change. New head coach Brian Kelly and offensive line coach Jeff Quinn asked the young tight end to make the switch to offensive tackle. He agreed and the transformation began. The 250-pound tight end began to wake up at 2 a.m. to consume a 2,000 calorie weight-gaining shake and would later work out twice a day to prepare his body for its new life in the trenches. In the first offseason, Staley added 20 pounds to his lean frame. By the time he was a senior, he reached 290 pounds and went on to become the first Chippewa to be drafted in the first round of the NFL Draft.



PROBOWL



JAQUISKI TARTT

ŴТ

221

COLLEGE

SAMFORD

(**S**

BORN 2.12.92 // MOBILE, AL // DAVIDSON HS, MOBILE, AL ROOKIE // ACQUIRED D-2 IN '15

2015 HIGHLIGHTS

 Made his NFL debut vs. Min. (9/14) and recorded his first career sack, taking down QB Teddy Bridgewater for a 14-yd. loss.

THE OT

6-1

GOLDMINE

- A two-time All-American and All-Southern Conference selection, Tartt was the first player in Samford school history to be invited to play in the Reese's Senior Bowl. Just the sixth player selected in the NFL draft in school history, Jaquiski holds the distinction of being the first player drafted in the second round or higher from Samford University.
- Tartt's young football career has been heavily influenced by his family. He played his first year of organized football in 2009 at Davidson HS in Mobile, AL to honor his grandfather, Alfred Lewis, who passed away during the summer before his senior year. "The football coaches and my friends wanted me to come out and play, and he really wanted me to play. I really wanted to play again ever since he passed away, so I do this for his memory." Additionally, Jaquiski chose to attend Samford University at the urging of his mother, a traveling nurse who wanted to go there herself because of their pharmacy program. Initially, Tartt was wary of the traveling between Mobile and Birmingham, but his mother and coach Pat Sullivan convinced him Samford was the right choice for him.
- Drafted by the 49ers in the second round of the 2015 NFL Draft, Tartt reunites with best friend and former high school teammate DB Jimmie Ward. Both products of Davidson High School in Mobile, AL, the pair won the Class 6A Region 1 football championship as the school's starting safeties in 2009. "We talked about this day and how it would be crazy to be on the same team," Tartt said after hearing his name announced at the 2015 NFL Draft. "For it to actually happen, it's crazy."

TARTT'S GOLDEN NUGGETS

- Pronounced juh-KWAH-skee.
- Became the sixth player selected in the NFL Draft in Samford school history and holds the distinction of being the first player drafted in the second round or higher.
- Reunites with high school teammate and 2014 49ers 1st round pick DB Jimmie Ward. Both are products of Davidson HS in Mobile, AL. The pair won the Class 6A Region 1 football championship as the school's starting safeties in 2009.

TARTT'S GAME-BY-GAME

| 2015 | | | | | | | | | | | | | | |
|-------------|--------|-----|-----|-----|-----|-----|-----|------|---|-----|----|----|----|------------|
| <u>Date</u> | Орр | W/L | P/S | Tot | Sol | Ast | | Yds | | Yds | PD | FF | FR | <u>Yds</u> |
| Sep 14 | Min | W | 1/0 | 4 | 4 | 0 | 1.0 | 14.0 | 0 | 0 | 0 | 0 | 0 | 0 |
| Sep 20 | at Pit | L | 1/0 | 0 | 0 | 0 | 0.0 | 0.0 | 0 | 0 | 0 | 0 | 0 | 0 |
| Sep 27 | at Arz | L | 1/0 | 1 | 1 | 0 | 0.0 | 0.0 | 0 | 0 | 0 | 0 | 0 | 0 |
| Oct 4 | GB | L | 1/0 | 0 | 0 | 0 | 0.0 | 0.0 | 0 | 0 | 0 | 0 | 0 | 0 |
| Oct 11 | at NYG | L | 1/0 | 3 | 3 | 0 | 0.0 | 0.0 | 0 | 0 | 0 | 0 | 0 | 0 |
| Oct 18 | Bal | | | | | | | | | | | | | |
| Oct 22 | Sea | | | | | | | | | | | | | |
| Nov 1 | at StL | | | | | | | | | | | | | |
| Nov 8 | Atl | | | | | | | | | | | | | |
| Nov 22 | at Sea | | | | | | | | | | | | | |
| Nov 29 | Arz | | | | | | | | | | | | | |
| Dec 6 | at Chi | | | | | | | | | | | | | |
| Dec 13 | at Cle | | | | | | | | | | | | | |
| Dec 20 | Cin | | | | | | | | | | | | | |
| Dec 27 | at Det | | | | | | | | | | | | | |
| Jan 3 | StL | | | | | | | | | | | | | |
| TOTALS | | | 5/0 | 8 | 8 | 0 | 1.0 | 14.0 | 0 | 0 | 0 | 0 | 0 | 0 |
| | | | | | | | | | | | | | | |

| TARTT'S CAREER STATISTICS | | | | | | | | | | | | | | | | |
|---------------------------|-------------|----|-----------|------------|------------|-----|-------------------|------------|-----|------------|----|-----------|----|-----------|----|------------|
| | | | | | TACKLES | | INTERCEPTIONS FUN | | | | | UMBLES | | | | |
| YEAR | TEAM | GP | <u>GS</u> | <u>T0T</u> | <u>SOL</u> | AST | SACKS | YDS | INT | YDS | LG | <u>TD</u> | PD | <u>FF</u> | FR | YDS |
| 2015 | SF | 5 | 0 | 8 | 8 | 0 | 1.0 | 14.0 | 0 | 0 | - | 0 | 0 | 0 | 0 | 0 |
| TOTALS | | 5 | 0 | 8 | 8 | 0 | 1.0 | 14.0 | 0 | 0 | - | 0 | 0 | 0 | 0 | 0 |

Milestones:

NFL Debut: vs. Min. (9/14/15); First sack: vs. Min. (9/14/15 – QB Teddy Bridgewater);

TARTT'S CAREER HIGHS

Total Tackles: 4 vs. Min. (9/14/15) **Solo:** 4 vs. Min. (9/14/15) Sacks: 1.0 vs. Min. (9/14/15)

TARTT'S TRANSACTIONS

Originally a 2nd-round (46th overall) draft choice by SF in 2015.



BRANDON THOMAS

ŴТ

317

6-3

COLLEGE

CLEMSON

G

BORN 2.8.91 // SPARTANBURG, SC // PAUL M. DORMAN HS, SPARTANBURG, SC IST YEAR // ACQUIRED D-3C IN '14

GOLDMINE

- The word versatile has been used frequently to describe Thomas on the football field. During his days at Paul M. Dorman (Spartanburg, SC) High School, Thomas played guard his freshman and sophomore years, tackle his junior year and tight end/fullback his senior year. He took that versatility with him to Clemson, where he predominantly played tackle, starting 30 games at the position, but he also started nine games at guard for the Tigers. Through all of his experience, Thomas knows what it takes to be successful at both the tackle and guard positions and will use that to his advantage with the 49ers. "Basically, out there (at tackle) you have to have quick feet and good hips," Thomas said. "But inside (at guard), you have to be strong and have a solid base."
- Despite a knee injury late in the draft process, Thomas was aware
 of the positive situation that surrounded him with the Niners.
 He understood that there was an established offensive line that
 would work with him to improve. "This injury could be a blessing in disguise," Thomas said. "To take a year to learn from those
 guys, and get stronger, get better, get my knee stronger. So, it's
 going to be a fun process."

THOMAS' GOLDEN NUGGETS

- Earning his degree in secondary education from Clemson, Thomas spent five months in 2013 as a student-teacher at Liberty High School in South Carolina. Part of his responsibilities were to create lesson plans that allowed students to interact, participate in group projects, and grow as young adults.
- Following his student-teaching experience, he went on to intern at Trammell & Mills, Law Firm, LLC where he was involved in client meetings and worked in general case management.

THOMAS' TRANSACTIONS

Originally the third of three 3rd-round (100th overall) draft choices by SF in 2014...Placed on the Reserve/Non-Football Injury List on 8/25/14.



ANDREW TILLER

324

COLLEGE 🌔

SYRACUSE



BORN 3.13.89 // CENTRAL ISLIP, NY // CENTRAL ISLIP HS, CENTRAL ISLIP, NY 3RD YEAR // ACQUIRED FA IN '14

GOLDMINE

 One of Tiller's inspirations during his football journey has been his cousin who passed away. "We always made a pact that one of us was going to hold the family down. He was either going to do it with his music, or I was going to do it with football. He passed away, so he gave the torch to me and I've got to fulfill that promise."

6-4

2015 HIGHLIGHTS

• Promoted to the active roster from the practice squad on 10/10.

2014 (GREEN BAY/SAN FRANCISCO)

- Spent time with GB prior to signing to SF practice squad on 10/7. Was promoted to the active roster where he saw action in 1 game.
- Made his NFL debut at Sea. (12/14).

2013 (SAN DIEGO/GREEN BAY)

• Spent time on the Chargers and Packers practice squads.

2012 (NEW ORLEANS)

• Spent the entire season on the Saints active roster, but did not appear in a game.

COLLEGE

Played in 35 career games, including 28 starts, for the Orange. As a redshirt senior, was one of 11 players to start all 12 games. Was an All-Big East First-Team selection and helped the Orange's offensive line produce a, 1,000-yard rusher. In 2010, started all 13 games and helped the offense convert 34-of-40 (.850) chances in the red zone, which tied for the second in the Big East. Spent the 2008 season at Nassau Community College, where he earned 2008 Junior College Gridwire All-American honors. Majored in communications and rhetorical studies.

TILLER'S GOLDEN NUGGETS

- In 2010, he survived a car accident in which his vehicle was struck by an 18-wheel truck. The car was totaled, but he survived the wreck unscathed.
- Earned First-Team All-Big East honors starting all 12 games at Syracuse in 2011.

PERSONAL

- Attended Central Islip HS, where he earned Class 5A All-State, All-Area and All-Conference honors during his last three seasons.
- Won Newsday's Zellner Award for being the best lineman in Suffolk (NY) County.
- In 2007, Tiller recorded the 19th-best discus throw in Suffolk County (NY) Section XI (122-06.50).
- Tiller was a two-way player in high school. As a senior in 2006, he posted 103 tackles as a defensive lineman, the fourth-best total in Long Island. He also led all players in Long Island with 12 sacks in addition to his work on the offensive line.
- Born Andrew Tiller (3/13/89) in Queens, NY.
- Majored in communications and rhetorical studies.

TILLER'S CAREER STATISTICS


GAMES/STARTS - 2/0; 2014 (1/0); 2015 (1/0)

Milestones:

NFL Debut: at Sea. (12/14/14)

TILLER'S TRANSACTIONS

Originally a sixth-round (179th pick overall) draft choice by N0 in 2012. Waived by N0 on 8/31/13...Signed to SD practice squad on 9/25/13...Waived by SD on 9/28/13...Signed to SD practice squad on 10/1/13...Waived by SD on 11/18/13...Signed to GB practice squad on 11/20/13...Signed by GB on 1/6/14...Waived by SD on 8/30/14...Signed to SF practice squad on 9/6/15...Promoted to SF active roster on 12/13/14...Signed to SF practice squad on 9/6/15...Promoted to SF active roster on 10/10/15.



JIMMIE WARD

193

5-11

COLLEGE

25

NORTHERN ILLINOIS

BORN 7.18.91 // MOBILE, AL // W.P. DAVIDSON HS, MOBILE, AL 2ND YEAR // ACQUIRED D-1 IN '14

2015 HIGHLIGHTS

• Registered a career-high 5 tackles vs. GB (10/4).

GOLDMINE

- Growing up in Mobile, AL, Ward knew when to separate himself from others in his neighborhood. Said Ward, "From where I come from, the neighborhood that I grew up in, a lot of people don't make it out. There's a lot of stuff. They either flunk out of school, end up having a child so they have to drop out of school and raise that child, or end up going to jail. It really just made me want to do something more than what my peers were doing." Ward would surround himself with positive influences to help combat the negative. "As I got older I hung out with positive guys. The guys I was hanging with, they wanted to do something with their life too. That really helped me out."
- While playing youth football, Ward went by the nickname 'Nico' and was teammates with former Alabama QB AJ McCarron with the Mobile Youth Football's Municipal Raiders. He played linebacker for the team that won multiple Youth Bowl Championships in Mobile.
- Ward's family is no stranger to professional athletics. He is the cousin of current NBA player, Caron Butler.

WARD'S GOLDEN NUGGETS

- On the day he was selected by the 49ers in the 1st round of the 2014 NFL Draft, drove three hours to New Orleans to purchase a new purse for his mother's birthday. He said, "I never really bought her anything expensive, because you're a kid. Growing up you would write a card, color a card or just buy a card or simple flowers. That's the most I ever did. She likes purses, so I just decided to get her a purse. It really didn't matter how much it cost, you just wanted to see that smile." His act of generosity shows his true character. "I'm not a selfish person. I just like to see and make other people smile too. It makes me feel better as a person."
- Was best friends growing up with 49ers 2015 2nd round draft pick, S Jaquiski Tartt. The two were teammates at W.P. Davidson High School in Mobile, AL.

WARD'S GAME-BY-GAME

| 2015 | | | | | | | | | | | | | | |
|--------------|--------|-----|-----|-----|-----|-----|-----|-----|-----|-----|----|----|----|------------|
| Date | Орр | W/L | P/S | Tot | Sol | Ast | Sk | Yds | Int | Yds | PD | FF | FR | <u>Yds</u> |
| Sep 14 | Min | W | 1/1 | 3 | 1 | 2 | 0.0 | 0.0 | 0 | 0 | 0 | 0 | 0 | 0 |
| Sep 20 | at Pit | L | 1/0 | 1 | 1 | 0 | 0.0 | 0.0 | 0 | 0 | 0 | 0 | 0 | 0 |
| Sep 27 | at Arz | L | 1/0 | 0 | 0 | 0 | 0.0 | 0.0 | 0 | 0 | 0 | 0 | 0 | 0 |
| Oct 4 | GB | L | 1/1 | 5 | 3 | 2 | 0.0 | 0.0 | 0 | 0 | 1 | 0 | 0 | 0 |
| Oct 11 | at NYG | L | 1/0 | 7 | 7 | 0 | 0.0 | 0.0 | 0 | 0 | 0 | 0 | 0 | 0 |
| Oct 18 | Bal | | | | | | | | | | | | | |
| Oct 22 | Sea | | | | | | | | | | | | | |
| Nov 1 | at StL | | | | | | | | | | | | | |
| Nov 8 | Atl | | | | | | | | | | | | | |
| Nov 22 | at Sea | | | | | | | | | | | | | |
| Nov 29 | Arz | | | | | | | | | | | | | |
| Dec 6 | at Chi | | | | | | | | | | | | | |
| Dec 13 | at Cle | | | | | | | | | | | | | |
| Dec 20 | Cin | | | | | | | | | | | | | |
| Dec 27 | at Det | | | | | | | | | | | | | |
| <u>Jan 3</u> | StL | | | | | | | | | | | | | |
| TOTALS | | | 5/2 | 16 | 12 | 4 | 0.0 | 0.0 | 0 | 0 | 1 | 0 | 0 | 0 |
| | | | | | | | | | | | | | | |

Special Teams Tackles: 2

WARD'S CAREER STATISTICS

| | | | | | TACKLES | | | | | IN | ITERCEP | TIONS | | F | UMBLES | ; |
|--------|-------------|-----------|-----------|------------|------------|------------|--------------|------------|-----|-----|---------|-----------|----|----|--------|------------|
| YEAR | TEAM | <u>GP</u> | <u>GS</u> | <u>T0T</u> | <u>SOL</u> | <u>AST</u> | SACKS | YDS | INT | YDS | LG | <u>TD</u> | PD | FF | FR | YDS |
| 2014 | SF | 8 | 1 | 23 | 17 | 6 | 0.0 | 0.0 | 0 | 0 | - | 0 | 2 | 0 | 0 | 0 |
| 2015 | SF | 5 | 2 | 16 | 12 | 4 | 0.0 | 0.0 | 0 | 0 | - | 0 | 1 | 0 | 0 | 0 |
| TOTALS | | 13 | 3 | 39 | 29 | 10 | 0.0 | 0.0 | 0 | 0 | - | 0 | 3 | 0 | 0 | 0 |

Additional Statistics:

Special Teams Tackles - 5: 2014 (3); 2015 (2)

Milestones:

NFL Debut: at Dal. (9/7/14); First Start: at Dal. (9/7/14)

WARD'S CAREER HIGHS

Total Tackles: 7 at NYG (10/11/15) **Solo:** 7 at NYG (10/11/15) **Assists:** 2 (3 Times) Last vs. GB (10/4/15) **Passes Defensed:** 2 at Arz. (9/21/14)

WARD'S TRANSACTIONS

Originally a 1st-round (30th overall) draft choice by SF in 2014...Placed on the Injured Reserve List on 11/15/14.



DEANDREW WHITE

ŴТ

192

COLLEGE

ALABAMA

N |

BORN 10.16.91 // HOUSTON, TX // NORTH SHORE HS, HOUSTON, TX ROOKIE // ACQUIRED FA IN '15

GOLDMINE

• Made his NFL debut at Pit. (9/20) and recorded the first recept. of his career, an 8-yd. pass from QB Colin Kaepernick.

нŤ

6-0

GOLDMINE

Has a strong relationship with DT Quinton Dial. Since first meeting during their college days at Alabama, the two have formed a brother-like bond. "He's like a bigger brother to me. When I got here, he welcomed me, he kind of tried to show me the way and I couldn't ask for a better relationship."

WHITE'S GOLDEN NUGGETS

- First undrafted WR to make 53-man roster since Dontavia Bogan and Joe Hastings in 2011.
- Developed a strong relationship with DT Quinton Dial after both playing college football at Alabama.

| | | | | | | W | HITE'S | 5 GAI | ME-BY- | GAM | 2 | | | | | | | | | | |
|--------|--------|-----|-----|-----|----------|-----|--------|-------|----------|--------|-----|-----|------|----|------|----|----|-----|-----|----|----|
| 2015 | | | | | | | | | 2015 Ret | turns | | | | | | | | | | | |
| Date | Opp | W/L | P/S | Rec | Yds | Avg | Lg | TD | Date | Орр | KR | Yds | Avg | Lg | TD | PR | FC | Yds | Avg | Lg | TD |
| Sep 14 | Min | W | _ | _ | INACTIVE | - | _ | - | Sep 14 | Min | _ | _ | - | ĪN | ACTI | VE | _ | - | _ | _ | _ |
| Sep 20 | at Pit | L | 1/0 | 2 | 18 | 9.0 | 10 | 0 | Sep 20 | at Pit | 2 | 47 | 23.5 | 26 | 0 | 1 | 0 | 4 | 4.0 | 4 | 0 |
| Sep 27 | at Arz | L | 1/0 | 0 | 0 | - | _ | 0 | Sep 27 | at Arz | 4 | 95 | 23.8 | 30 | 0 | 0 | 0 | 0 | _ | _ | 0 |
| Oct 4 | GB | W | _ | _ | INACTIVE | _ | - | _ | Oct 4 | GB | - | _ | _ | IN | ACTI | VE | _ | _ | _ | _ | _ |
| Oct 11 | at NYG | ιL | _ | _ | INACTIVE | - | - | _ | Oct 11 | at NYG | i — | _ | - | IN | ACTI | VE | _ | - | _ | _ | _ |
| Oct 18 | Bal | | | | | | | | Oct 18 | Bal | | | | | | | | | | | |
| Oct 22 | Sea | | | | | | | | Oct 22 | Sea | | | | | | | | | | | |
| Nov 1 | at StL | | | | | | | | Nov 1 | at StL | | | | | | | | | | | |
| Nov 8 | Atl | | | | | | | | Nov 8 | Atl | | | | | | | | | | | |
| Nov 22 | at Sea | | | | | | | | Nov 22 | at Sea | | | | | | | | | | | |
| Nov 29 | Arz | | | | | | | | Nov 29 | Arz | | | | | | | | | | | |
| Dec 6 | at Chi | | | | | | | | Dec 6 | at Chi | | | | | | | | | | | |
| Dec 13 | at Cle | | | | | | | | Dec 13 | at Cle | | | | | | | | | | | |
| Dec 20 | Cin | | | | | | | | Dec 20 | Cin | | | | | | | | | | | |
| Den 27 | at Det | | | | | | | | Dec 27 | at Det | | | | | | | | | | | |
| Jan 3 | StL | | | | | | | | Jan 3 | StL | | | | | | | | | | | |
| TOTALS | | | 1/0 | 2 | 18 | 9.0 | 10 | 0 | TOTALS | | 6 | 142 | 23.7 | 30 | 0 | 1 | 0 | 4 | 4.0 | 4 | 0 |

| | | | | | WHITE'S | 5 CAREE | ER STA | TISTICS | | | | | |
|--------|-------------|-----------|-----------|----|------------|----------|-----------|-----------|------------|------------|--------|----|----|
| | | | | | R | ECEIVING | | | | R | USHING | | |
| YEAR | TEAM | <u>GP</u> | <u>GS</u> | NO | YDS | AVG | <u>LG</u> | <u>TD</u> | <u>ATT</u> | YDS | AVG | LG | TD |
| 2015 | SF | 2 | 0 | 2 | 18 | 9.0 | 10 | 0 | 0 | 0 | _ | - | 0 |
| TOTALS | | 2 | 0 | 2 | 18 | 9.0 | 10 | 0 | 0 | 0 | - | - | 0 |

Milestones:

NFL Debut: at Pit. (9/20/15); First Reception: at. Pit. (9/20/15 - 8-yd. pass from QB Colin Kaepernick);

WHITE'S CAREER HIGHS

Receptions: 2 at Pit. (9/20/15) **Receiving Yards:** 18 at Pit. (9/20/15) **Punt Returns:** 1 at Pit. (9/20/15) **Punt Return Yards:** 4 at Pit. (9/20/15) Kick Returns: 4 at Arz. (9/27/15) Kick Return Yards: 95 at Arz. (9/27/15) Kick Return Long: 30 at Arz. (9/27/15)

WHITE'S TRANSACTIONS

Originally signed by SF as an undrafted free agent on 5/5/15.



MICHAEL WILHOITE

WT

240

COLLEGE

WASHBURN



BORN 12.7.86 // TOPEKA, KS // HIGHLAND PARK HS, TOPEKA, KS 4TH YEAR // ACQUIRED FA IN '11

AWARDS & HONORS

2012: Thomas Herrion Award

GOLDMINE

• Wilhoite took an interesting road to the NFL that began at Division II Washburn University in Topeka, KS. With two redshirt years, one due to an injury, Wilhoite spent six years developing his skills as a safety. Despite playing in the Cactus Bowl, the Division II all-star game, he did not latch on with a NFL team following his final season, in 2010. He later signed with the nearby Omaha Nighthawks of the UFL. "I had never played linebacker in my life until I got to the UFL. I used that experience as a research project. There were former first round picks on the team that I could learn what the NFL was like. The coaches had all worked in the NFL, so I made sure to pay attention to them in case I ever got a shot."

HT

6-0

WILHOITE'S GOLDEN NUGGETS

- Played collegiately at Washburn University, a Division II school located in Topeka, KS.
- Began his professional football career with the United Football League's (UFL) Omaha Nighthawks in 2011, where he appeared in four games.
- Following the UFL season, he went back home to work at Finish Line. A motivated Wilhoite earned a spot on the 49ers practice squad after a workout in 2011.

WILHOITE'S GAME-BY-GAME

| 2015 | | | | | | | | | | | | | | |
|--------|--------|-----|-----|-----|-----|-----|-----|-----|-----|-----|----|----|----|-----|
| Date | Орр | W/L | P/S | Tot | Sol | Ast | Sk | Yds | Int | Yds | PD | FF | FR | Yds |
| Sep 14 | Min | W | 1/1 | 6 | 4 | 2 | 0.0 | 0.0 | 0 | 0 | 0 | 0 | 0 | 0 |
| Sep 20 | at Pit | L | 1/1 | 0 | 0 | 0 | 0.0 | 0.0 | 0 | 0 | 0 | 0 | 0 | 0 |
| Sep 27 | at Arz | L | 1/1 | 5 | 5 | 0 | 0.0 | 0.0 | 0 | 0 | 0 | 0 | 0 | 0 |
| Oct 4 | GB | L | 1/1 | 10 | 9 | 1 | 0.0 | 0.0 | 0 | 0 | 0 | 0 | 0 | 0 |
| Oct 11 | at NYG | L | 1/1 | 15 | 12 | 3 | 0.0 | 0.0 | 0 | 0 | 0 | 0 | 0 | 0 |
| Oct 18 | Bal | | | | | | | | | | | | | |
| Oct 22 | Sea | | | | | | | | | | | | | |
| Nov 1 | at StL | | | | | | | | | | | | | |
| Nov 8 | Atl | | | | | | | | | | | | | |
| Nov 22 | at Sea | | | | | | | | | | | | | |
| Nov 29 | Arz | | | | | | | | | | | | | |
| Dec 6 | at Chi | | | | | | | | | | | | | |
| Dec 13 | at Cle | | | | | | | | | | | | | |
| Dec 20 | Cin | | | | | | | | | | | | | |
| Dec 27 | at Det | | | | | | | | | | | | | |
| Jan 3 | StL | | | | | | | | | | | | | |
| TOTALS | | | 5/5 | 36 | 30 | 6 | 0.0 | 0.0 | 0 | 0 | 0 | 0 | 0 | 0 |

GOLDMINE (CONTINUED)

• Wilhoite and his teammates visited San Mateo Juvenile Hall in collaboration with Fresh Lifelines for Youth (FLY) during a 49ers Community Monday event during the 2014 season. The players opened up about their stories of struggle and perseverance, and split into small groups with the youth to discuss emotional triggers, alternatives and goals. "If you put your mind to something and you're focused on something and you want something bad enough, you're going to get it. And for a lot of these kids, they haven't had anybody encourage or motivate them or show them how to get to that point," said Wilhoite. "For us to come and show these kids support and show there are people who care, that's important."



- A mass media major at Washburn, Wilhoite would one day like to be a sports commentator. While in school, he completed an internship at WIBW radio where he did everything from pre- and post-production to occasionally participating on air.
- Wilhoite worked several part times jobs growing up, including Red Lobster. "I loved the job. I got to talk to people and I really wanted to make sure that their experience was really nice. They were spending good money, so I wanted to take care of them."
- He was the recipient of the 2012 Thomas Herrion Award. The award is presented annually to a rookie or first-year player who has taken advantage of every opportunity, turned it into a positive and made their dream come true like Thomas Herrion and is voted on by the coaches. After signing with the 49ers as an undrafted free agent from Washburn, Wilhoite made the 49ers practice squad and became a special teams captain after he was promoted to the team's active roster in December.

| | | | | | | WILH | DITE'S (| AREER | STAT | ISTIC | 5 | | | | | |
|-------------|-------------|-----------|-----------|------------|------------|------------|--------------|------------|------|------------|----------------------|--------------|-----------|-----------|--------|------------|
| | | | | | TACKLES | | | | | IN | ITERCEP [®] | FIONS | | F | UMBLES | 5 |
| YEAR | TEAM | <u>GP</u> | <u>GS</u> | <u>T0T</u> | <u>SOL</u> | <u>AST</u> | SACKS | YDS | INT | YDS | <u>LG</u> | <u>TD</u> | <u>PD</u> | <u>FF</u> | FR | <u>YDS</u> |
| 2012 | SF | 5 | 0 | 0 | 0 | 0 | 0.0 | 0.0 | 0 | 0 | - | 0 | 0 | 0 | 0 | 0 |
| 2013 | SF | 16 | 2 | 24 | 14 | 10 | 0.0 | 0.0 | 0 | 0 | - | 0 | 1 | 0 | 0 | 0 |
| 2014 | SF | 16 | 16 | 121 | 72 | 49 | 0.0 | 0.0 | 2 | 1 | 1 | 0 | 6 | 1 | 0 | 0 |
| 2015 | SF | 5 | 5 | 36 | 30 | 6 | 0.0 | 0.0 | 0 | 0 | _ | 0 | 0 | 0 | 0 | 0 |
| TOTALS | | 42 | 23 | 181 | 116 | 65 | 0.0 | 0.0 | 2 | 1 | 1 | 0 | 7 | 1 | 0 | 0 |

PLAYOFFS

| | | | | | TACKLES | | | | | IN | ITERCEP | TIONS | | F | UMBLES | 5 |
|--------|------|-----------|-----------|------------|------------|------------|--------------|-----|-----|-----|---------|-------|----|----|--------|-----|
| YEAR | TEAM | <u>GP</u> | <u>GS</u> | <u>T0T</u> | <u>SOL</u> | <u>AST</u> | SACKS | YDS | INT | YDS | LG | TD | PD | FF | FR | YDS |
| 2012 | SF | 3 | 0 | 0 | 0 | 0 | 0.0 | 0.0 | 0 | 0 | - | 0 | 0 | 0 | 0 | 0 |
| 2013 | SF | 3 | 0 | 0 | 0 | 0 | 0.0 | 0.0 | 0 | 0 | - | 0 | 0 | 0 | 0 | 0 |
| TOTALS | | 6 | 0 | 0 | 0 | 0 | 0.0 | 0.0 | 0 | 0 | - | 0 | 0 | 0 | 0 | 0 |

Additional Statistics:

Special Teams Tackles: Regular Season - 27: 2012 (7); 2013 (17); 2014 (3); Postseason - 6: 2012 (3); 2013 (3)

Milestones:

NFL Debut: at StL (12/2/12) First Start: at StL (9/26/13); First FF: at Arz. (9/21/14 - WR Larry Fitzgerald)

WILHOITE'S CAREER HIGHS

Total Tackles: 15 at NYG (10/11/15) Solo: 12 at NYG (10/11/15) Assists: 7 (2 times) Last vs. SD (12/20/14) Passes Defensed: 1 (3 times) Last at Arz. (9/21/14) Forced Fumbles: 1 at Arz. (9/21/14)

WILHOITE'S TRANSACTIONS

Originally signed as an undrafted free agent to SF practice squad on 12/14/11...Signed to Reserve/Future contract by SF on 1/24/12...Released by SF on 8/31/12...Signed to SF practice squad on 9/1/12...Signed to SF active roster from practice squad on 11/30/12...Re–Signed with SF on a one–year tender contract on 4/21/14...Re–Signed with SF on a one–year tender contract on 6/10/15.



IAN WILLIAMS

ŴТ

305

COLLEGE

93

NOTRE DAME

BORN 8.31.89 // LONGWOOD, FL // LYMAN HS, LONGWOOD, FL 5TH YEAR // ACQUIRED FA IN '11

GOLDMINE

 Williams learned that one of the most important things you have to learn when entering the NFL is time management, and attributes much of the early lessons he's learned to the older veteran players. "Just seeing the older players has helped me. You'd think once you've been in the league for a few years, guys start to relax, but that's not the case here."

6-1

- Having relationships with people who have played in the league served extremely valuable to Williams. Former 49er Bryant Young coached Ian during his junior year at Notre Dame. "Just to have him as a reference and to be able to talk to him about stuff is huge, especially since he was out here for so long. He's like a legend and is going to be a Hall-of-Famer. It's great to have somebody like that who you're able to talk to and just run things by him."
- Teamed up with WWE Superstars leading up to WrestleMania 31 at Levi's[®] Stadium for the Make-A-Wish WrestleMania pizza party. Each kid in attendance was inducted into the WWE's Circle of Champions. The 49ers and WWE partnered to provide 26 tickets for kids at the event.
- Williams attended the 15th annual 49ers Foundation Winter Fest in March of 2015. The San Francisco 49ers organization spent a weekend in late March surrounded by the beautiful mountain vistas of Olympic Valley, CA, where they joined Olympians and other celebrities to raise over \$1.7 million for the San Francisco 49ers Foundation at the 15th annual Winter Fest. The weekendlong event celebrated football, family, philanthropy, and food and wine, while supporting youth in the Bay Area through the 49ers Foundation and their outreach programming. The highlighted beneficiary for 2015 was the 49ers STEM Leadership Institute.

WILLIAMS' GOLDEN NUGGETS

- Was coached by former 49ers DE Bryant Young during his playing days at Notre Dame.
- Assists 49ers Head Coach Jim Tomsula at the annual "Football Camp for the Stars," a camp for athletes with Down Syndrome who love football. Campers learn the fundamentals that put them in the middle of the action, resulting in an authentic football experience.

WILLIAMS' GAME-BY-GAME

| 2015 | | | - | | | | ~ . | | | | | | | |
|--------|--------|-----|-----|-----|-----|-----|-----|-----|-----|-----|----|----|----|-----|
| Date | Орр | W/L | P/S | Tot | Sol | Ast | Sk | Yds | Int | Yds | PD | FF | FR | Yds |
| Sep 14 | Min | W | 1/1 | 3 | 3 | 0 | 0.0 | 0.0 | 0 | 0 | 0 | 0 | 0 | 0 |
| Sep 20 | at Pit | L | 1/1 | 5 | 4 | 1 | 0.0 | 0.0 | 0 | 0 | 0 | 0 | 0 | 0 |
| Sep 27 | at Arz | L | 1/1 | 2 | 1 | 1 | 0.0 | 0.0 | 0 | 0 | 0 | 0 | 0 | 0 |
| Oct 4 | GB | L | 1/1 | 3 | 3 | 0 | 0.0 | 0.0 | 0 | 0 | 0 | 0 | 0 | 0 |
| Oct 11 | at NYG | L | 1/1 | 4 | 3 | 1 | 0.0 | 0.0 | 0 | 0 | 0 | 0 | 0 | 0 |
| Oct 18 | Bal | | | | | | | | | | | | | |
| Oct 22 | Sea | | | | | | | | | | | | | |
| Nov 1 | at StL | | | | | | | | | | | | | |
| Nov 8 | Atl | | | | | | | | | | | | | |
| Nov 22 | at Sea | | | | | | | | | | | | | |
| Nov 29 | Arz | | | | | | | | | | | | | |
| Dec 6 | at Chi | | | | | | | | | | | | | |
| Dec 13 | at Cle | | | | | | | | | | | | | |
| Dec 20 | Cin | | | | | | | | | | | | | |
| Dec 27 | at Det | | | | | | | | | | | | | |
| Jan 3 | StL | | | | | | | | | | | | | |
| TOTALS | | | 5/5 | 17 | 14 | 3 | 0.0 | 0.0 | 0 | 0 | 0 | 0 | 0 | 0 |

| | | | | | | WILL | IAMS' (| AREER | STAT | ISTICS | • | | | | | |
|-------------|-------------|-----------|-----------|-----|------------|------------|--------------|------------|------|------------|----------------|-----------|-----------|-----------|--------|------------|
| | | | | | TACKLES | | | | | II | ITERCEP | TIONS | | F | UMBLES | |
| YEAR | TEAM | <u>GP</u> | <u>GS</u> | TOT | <u>SOL</u> | <u>AST</u> | SACKS | YDS | INT | YDS | <u>LG</u> | <u>TD</u> | <u>PD</u> | FF | FR | YDS |
| 2011 | SF | 1 | 0 | 1 | 0 | 1 | 0.0 | 0.0 | 0 | 0 | - | 0 | 0 | 0 | 0 | 0 |
| 2012 | SF | 3 | 0 | 6 | 3 | 3 | 0.0 | 0.0 | 0 | 0 | - | 0 | 0 | 0 | 0 | 0 |
| 2013 | SF | 2 | 1 | 4 | 2 | 2 | 0.0 | 0.0 | 0 | 0 | - | 0 | 0 | 0 | 0 | 0 |
| 2014 | SF | 9 | 8 | 41 | 24 | 17 | 1.0 | 4.0 | 0 | 0 | _ | 0 | 1 | 0 | 0 | 0 |
| 2015 | SF | 5 | 5 | 17 | 14 | 3 | 0.0 | 0.0 | 0 | 0 | - | 0 | 0 | 0 | 0 | 0 |
| TOTALS | | 20 | 14 | 69 | 43 | 26 | 1.0 | 4.0 | 0 | 0 | - | 0 | 1 | 0 | 0 | 0 |

PLAYOFFS

| | | | | | TACKLES | | | | | li li | NTERCEP | TIONS | | F | UMBLES | 3 |
|-------------|-------------|-----------|-----------|------------|------------|------------|--------------|------------|-----|------------|----------------|-----------|-----------|-----------|--------|------------|
| YEAR | TEAM | <u>GP</u> | <u>GS</u> | <u>T0T</u> | <u>SOL</u> | <u>AST</u> | SACKS | YDS | INT | YDS | <u>LG</u> | <u>TD</u> | <u>PD</u> | <u>FF</u> | FR | YDS |
| 2011 | SF | 0 | 0 | 0 | 0 | 0 | 0.0 | 0.0 | 0 | 0 | - | 0 | 0 | 0 | 0 | 0 |
| 2012 | SF | 0 | 0 | 0 | 0 | 0 | 0.0 | 0.0 | 0 | 0 | _ | 0 | 0 | 0 | 0 | 0 |
| 2013 | SF | - | - | - | INJU | JRED RES | ERVE (Ankle) | - | - | - | - | _ | - | - | - | - |
| TOTALS | | 0 | 0 | 0 | 0 | 0 | 0.0 | 0.0 | 0 | 0 | _ | 0 | 0 | 0 | 0 | 0 |

Milestones:

NFL Debut: vs. TB (10/9/11); First Start: at Sea. (9/15/13); First Sack: vs. Phi. (9/28/14 - QB Nick Foles)

WILLIAMS' CAREER HIGHS

Total Tackles: 9 at StL (10/13/14) **Solo:** 7 at StL (10/13/14) Assists: 4 at Arz. (9/21/14) Sacks: 1.0 vs. Phi. (9/28/14)

WILLIAMS' TRANSACTIONS

Originally signed as an undrafted free agent with SF on 7/27/11...Signed a two-year contract extension with SF through 2015 on 3/11/13...Placed on the Injured Reserve List on 9/17/13...Placed on the Injured Reserve List on 11/17/14.



MONDAY, SEPTEMBER 14 MINNESOTA 3, SAN FRANCISCO 20 LEVI'S® STADIUM

Behind five sacks and an interception from a swarming defense, and 168 rushing yards and two touchdowns from RB Carlos Hyde, the 49ers defeated the Vikings, 20-3, in the season opener on ESPN's Monday Night Football at Levi's Stadium. Head Coach Jim Tomsula made his head coaching debut after previously serving as the team's interim head coach in 2010 for one dame. At the onset, both the 49ers and Vikings defenses held the upper hand. After Minnesota blocked 28-yard FG attempt by K Phil Dawson, the San Francisco defense held strong to force a missed FG attempt by the Vikings to keep the score knotted at zero. The defensive battle continued over the next six possessions, as both teams were held scoreless through the midway point of the second quarter. Starting on their own 7-yard line, QB Colin Kaepernick and the 49ers offense found their rhythm and executed an 11-play drive. RB Carlos Hyde, making his first career start, capped off the impressive sequence with a 10-yard touchdown run to give San Francisco the lead heading into halftime, 7-0. The 49ers defense continued to stifle the Vikings offense, as they forced their fourth punt of the night to open the second half. On the 49ers first offensive possession of the third quarter, a key 12-yard scramble on third down by Kaepernick kept the drive alive and allowed Dawson to convert his first FG of the night, a 30yard attempt to push the 49ers lead to 10-0. Minnesota would finally find their way onto the scoreboard early in the fourth quarter, as K Blair Walsh knocked through a 37-yard FG attempt. After a touchback, the offense embarked on its second long touchdown drive of the night. After Kaepernick hit TE Vernon Davis on a 19-yard crossing route, the 49ers QB found WR Anguan Boldin for the 944th reception of his career, moving him into 13th place on the all-time NFL career receptions list. Hyde finished off the 10-play drive with his second touchdown of the night, a 17-yard run to put the 49ers up 17–3. Hyde finished his first-career start with 168 rushing yards and two touchdowns. His 168 rushing yds. are the most by a 49ers running back in their first start with the team, since 1970. The San Francisco defense would come up big once again as CB Tramaine Brock intercepted QB Teddy Bridgewater on the ensuing drive and returned it 26-yards to the Vikings 30-yard line. Making good on the field position, Dawson converted his second FG of the night, a 25-yard attempt to put the 49ers up for good at 20-3. On the Vikings final possession, LB Aaron Lynch took down QB Teddy Bridgewater on fourth down to seal the win for the 49ers. With the win, the 49ers have now won their fifth consecutive season opener for the second time in franchise history (1992-96) and have won seven straight games on Monday Night Football, each of them by 10-or-more points. Head Coach Jim Tomsula became the seventh 49ers head coach to win the season opener in his first year as head coach. He is just the fifth coach to do so at home.

NOTES: The 49ers have now won their fifth consecutive season opener for the second time in franchise history (1992-96) ... Head Coach Jim Tomsula became the seventh 49ers head coach to win the season opener in his first year as head coach. He is just the fifth coach to do so at home ... San Francisco has now won seven straight games on Monday Night Football, each of them by 10-or-more points. The 49ers improved to 47-25 all-time on Monday Night Football, extending their record for the most wins on Monday nights ... San Francisco takes a 23-22-1 lead in the all-time series against Minnesota and defeated the Vikings for the first time since 2006 ... The 49ers move to 45-27-1 against NFC opponents since 2009 ... The 49ers rushed for 230 yds. and 2 TDs on 39 carries, setting the franchise record for the most rushing yds. by the team in Week 1 ... In his first career start, RB Carlos Hyde rushed for 168 yds. and 2 TDs on 26 carries (6.9 avg.). According to the Elias Sports Bureau, Hyde's 168 rushing yds. are the most by a 49ers running back in their first start with the team, since 1970 ... Hyde became the first 49ers running back to rush for over 100 yds. on opening day since RB Frank Gore rushed for 112 yds. at GB (9/9/12) ... **Hyde's** 168 rushing yds. were the most in the NFL in Week 1 ... **Hyde** be-came the first 49ers RB with 100-or-more rushing yds. and two-or-more rushing TDs in a Week 1 game since RB Garrison Hearst [20 carries for 187 yds. and 2 TDs vs. NYJ (9/6/98)] ... QB Colin Kaepernick became the first quarterback in franchise history to win each of his first three starts in season openers ... Kaepernick improved to 5-0 on *Monday Night Football*, becoming the fourth quarterback all-time to start his career with 5 straight wins on MNF ... WR Anquan Boldin recorded 4 recepts. for 36 yds. against the Vikings. He moved passed WR Derrick Mason (943) and now ranks 14th in NFL history with 944 career receptions ... The 49ers defense held the Vikings to just 71 yds. rushing on 17 carries and limited RB Adrian Peterson to 31 yds. on 10 carries (3.1 avg.) ... The 49ers defense registered registered 5.0 sacks for 54 yards ... In his NFL debut, rookie S Jaquiski Tartt brought down Vikings QB Teddy Bridgewater for his first career sack ... DT Tank Carradine registered 1.0 sack, the fourth of his career ... S Antoine Bethea registered 1.0 sack and how has 5.5 for his career. It marked Bethea's first sack since 10/13/14 at StL ... LB NaVorro Bowman brought own Bridgewater for a 6-yd. loss and his 10th career sack. It marked his first sack since 12/29/13 at Arz. ... LB Aaron Lynch registered the 7th sack of his career ... CB Tramaine Brock intercepted QB Teddy Bridgewater for his eighth career INT and first since 12/23/13 vs. Atl.

| Minneso San Frar | | 1st 0 0 | 2nd 0 7 | 3rd 0 3 | 4th 3 10 | Pts 3 20 |
|---------------------|---|---------------|---------------|---------------|----------------|----------------|
| SF – | C. Hyde, 10 run P. Dawson, 30 F B. Walsh: 37 FG | ÷Ġ (14– | 73, 5:42) | —93, 4:5) | 58) | |

- MIN = B. Walsh, 37 FG (11-66, 4:49)
- SF C. Hyde, 17 run (P. Dawson) (10–80, 5:13)

SF – P. Dawson, 25 FG (5–23, 2:14)

| TEAM STATISTICS | MIN | <u>SF</u> 25 |
|---------------------|-----------|-----------------|
| First Downs | 17 | 25 |
| Net Yards Gained | 248 | 395 |
| Rushes/Yards | 17/71 | 39/230 |
| Net Yards Passing | 177 | 165 |
| Att/Comp/INT | 32/23/1 | 26/17/0 |
| Sacked/Yards Lost | 5/54 | 1/0 |
| Punts/Average | 4/37.5 | 3/46.7 |
| Fumbles/Lost | 0/0 | 1/1 |
| Penalties/Yards | 5/25 | 8/57 |
| Time of Possession | 26:58 | 33:02 |
| 3rd Down Efficiency | 1/9 (11%) | 5/12 (42%) |

RUSHING: VIKINGS – A. Peterson 10–31, J. McKinnon 3–20, T. Bridgewater 3–16, M. Asiata 1–4 ... **49ERS** – C. Hyde 26–168–2 TDs, C. Kaepernick 7–41, J. Hayne 4–13, R. Bush 2–8.

RECEIVING: VIKINGS – M. Wallace 6–63, K. Rudolph 5–53, A. Peterson 3–21, M. Asiata 2–28, C. Johnson 2–27, J. McKinnon 2–8, J. Wright 1–27, R. Ellison 1–3, C. Patterson 1–1... **49ERS** – A. Boldin 4–36, V. Davis 3–47, G. Celek 3–40, C. Hyde 2–14, B. Ellington 2–5, T. Smith 1–11, J. Hayne 1–7, V. McDonald 1–5.

PASSING: VIKINGS – T. Bridgewater 32–23–231–1–0 TDs ... **49ERS** – C. Kaepernick 26–17–165–0–0 TDs.

INTs: VIKINGS - None ... 49ERS - T. Brock 1-26.

SACKS: VIKINGS – C. Greenway 0.5–0, E. Griffen 0.5–0 ... **49ERS** – A. Lynch 1–14, J. Tartt 1–14, A. Bethea 1–10, T. Carradine 1–10, N. Bowman 1–6.

49ERS TURNOVER RATIO: 0 (MIN: 0 fumbles, 1 INT/SF: 1 fumble, 0 INTs).

Weather: Partly Cloudy Temperature: 70 degrees Wind: South 5 mph Playing Surface: Grass Time: 2:49 Attendance: 70.799



SUNDAY, SEPTEMBER 20 SAN FRANCISCO 18, PITTSBURGH 43 HEINZ FIELD

The 49ers fell to the Pittsburgh Steelers in their first road game of the season 43-18 at Heinz Field. Despite the loss, 49ers QB Colin Kaepernick had one of the most prolific passing days of his career as he registered a career–high 33 completions and 335 yds. passing, the fourth time in the regular season he has thrown for 300–or–more yds. On the first offensive possession of the game, Pittsburgh QB Ben Roethlisberger connected with TE Heath Miller for a 2-yd. TD and then found WR Antonio Brown for the 2-point conversion to put the Steelers up 8-0. As the 49ers offense took the field, Kaepernick orchestrated a 17-play drive deep into Pittsburgh territory, and K Phil Dawson would cap off the long drive with a 47-yd. FG. On the ensuing drive, Steelers RB DeAngelo Williams would find the end zone on a 2-yd. run, and Roethlisberger converted the 2-point conversion on a pass to Miller to give Pittsburgh a 16–3 lead. After a fumbled handoff exchange between Kaepernick and RB Carlos Hyde in 49ers territory gave the Steelers good field position, Roethlisberger found WR Darius Heyward–Bey from 35–yds. out to extend the lead to 22–3 midway through the second quarter. With just under two minutes left in the half, Williams found the end zone for the second time, giving the Steelers a 29–3 halftime lead. After no scoring in the third quarter, Kaepernick marched the offense down the field, covering 64-yards in 1:51, and found WR Anguan Boldin for a 14-yard touchdown pass, bringing the score to 29-10. Boldin would finish the day with 6 rec. for 60 yds., with the TD being the 71st of his career. The Steelers would answer right back however, as Williams reached the end zone for the third time on the day, a 1-yd. run to push the lead back up 26. On the 49ers next possession, Kaepernick connected with WR Torrey Smith on a 75–yd. TD strike, and converted the 2–point conversion to Smith to cut the deficit to 18. The 75–yd TD marked Smith's first TD as a member of the 49ers and the longest recept. of his career. However, Roethlisberger continued his strong performance, finding Brown for a 7-yd TD pass to close out the scoring at 43-18 in favor of the Steelers.

NOTES: WR **Torrey Smith** took a QB **Colin Kaepernick** pass 75 yds. for his first TD as a member of the 49ers ... It marked the longest recept. of **Smith's** career and his longest TD since 9/25/11 at StL (74t), as a member of the Baltimore Ravens ... **Smith** finished the game with 120 yds. on 6 recepts., going over 100 yds. receiving for the first time with the 49ers. It was the 7th 100–yd. game of **Smith's** career and first since 10/6/13 at Mia. (6 recepts. for 121 yds.) ... WR **Anquan Boldin** recorded his first TD of 2015 and 71st of his career, as he found the end zone on a 14–yd. pass from **Kaepernick** ... **Boldin** finished the game with 6 recepts. for 60 yds. and 1 TD ... **Kaepernick** for 335 yds., 2 TDs and a QB rating of 106.7 ... **Kaepernick's** 33 comps. were the most by a 49ers quarterback in a single game since 10/10/04 vs. Arz. [Tim Rattay (38 of 57 for 417 yds., 2 TDs, 0 INTs)].

| | 1st | 2nd | 3rd | 4th | Pts |
|---------------|-----|-----|-----|-----|-----|
| San Francisco | 0 | 3 | 0 | 15 | 18 |
| Pittsburgh | 8 | 21 | 0 | 14 | 43 |

- PIT H. Miller, 2 pass from B. Roethlisberger (B. Roethlisberger–A. Brown pass) (8–83, 3:19)
- **SF** P. Dawson, 47 FG (17–58, 8:53)
- PIT De. Williams, 2 run (B. Roethlisberger–H. Miller pass) (7–80, 2:20)
- PIT D. Heyward–Bey, 35 pass from B. Roethlisberger (kićk failed, hlu) (1–35, 0:07)
- PIT De. Williams, 2 run (J. Scobee) (6–42, 2:42)
- SF A. Boldin, 14 pass from C. Kaépernick (P. Dáwson) (6–64, 1:51)
- PIT De. Williams, 1 run (J. Scobee) (6–80, 2:51)
- SF T. Smith, 75 pass from C. Kaepernick (C. Kaepernick–T. Smith pass) (2–80, 0:42)
- **PIT** A. Brown, 7 pass from B. Roethlisberger (J. Scobee) (5–80, 2:00)

| TEAM STATISTICS | <u>SF</u> 27 | <u>PIT</u> |
|---------------------|-----------------|------------|
| First Downs | 27 | 21 |
| Net Yards Gained | 409 | 453 |
| Rushes/Yards | 31/111 | 25/84 |
| Net Yards Passing | 298 | 369 |
| Att/Comp/INT | 46/33/0 | 27/21/0 |
| Sacked/Yards Lost | 5/37 | 0/0 |
| Punts/Average | 4/42.8 | 3/47.3 |
| Fumbles/Lost | 2/1 | 0/0 |
| Penalties/Yards | 7/46 | 7/58 |
| Time of Possession | 36:59 | 23:01 |
| 3rd Down Efficiency | 7/17 (41%) | 6/10 (60%) |

RUSHING: 49ERS – C. Kaepernick 9–51, C. Hyde 13–43, M. Davis 7–14, J. Hayne $2-3 \dots$ **STEELERS** – De. Williams 20–77–3 TDs, J. Todman 1–11, B. Roethlisberger 1–(–1), M. Vick 3–(–3).

RECEIVING: 49ERS – T. Smith 6-120-1 TD, A. Boldin 6-60-1 TD, V. Davis 5-62, Q. Patton 4-25, C. Hyde 4-18, D. White 2-18, G. Celek 2-10, M. Davis 2-4, B. Bell 1-11, B. Miller 1-7 ... **STEELERS** – A. Brown 9-195-1 TD, D. Heyward–Bey 4-77-1 TD, De. Williams 4-15, M. Wheaton 2-67, H. Miller 2-15-1 TD.

PASSING: 49ERS – C. Kaepernick 46–33–335–0–2 TDs ... **STEELERS** – B. Roethlisberger 27–21–369–0–3 TDs.

INTs: 49ERS - None ... STEELERS - None.

SACKS: 49ERS – None ... **STEELERS** – S. Tuitt 1.5–7, R. Shazier 1–17, C. Heyward 1–7, B. Dupree 1–3, A. Moats 0.5–3.

49ERS TURNOVER RATIO: -1 (SF: 1 fumble, 0 INTs/PIT: 0 fumbles, 0 INTs).

Weather: Partly Cloudy Temperature: 66 degrees Wind: North Northeast 10 mph Playing Surface: Grass Time: 3:04 Attendance: 66,472



SUNDAY, SEPTEMBER 27 SAN FRANCISCO 7, ARIZONA 47 UNIVERSITY OF PHOENIX STADIUM

In their first NFC West battle of the season, the 49ers lost on the road to the Arizona Cardinals 47-7 in front of 63,663 fans at University of Phoenix Stadium in Glendale. The Cardinals defense set the tone early, as CB Justin Bethel and S Tyrann Mathieu returned interceptions of QB Colin Kaepernick for TDs on the 49ers first two offensive possessions. After the two teams traded punts in the first quarter, Cardinals RB Chris Johnson finished off a 10-play drive with a 6 yd. rushing TD on the first play of the second quarter to extend the lead to 21-0. On Arizona's next offensive possession, Johnson found the end zone for the second time in the quarter, this time from 1-yd. out, giving the home team a 28-0 advantage. Late in the half, the 49ers offense would get on the board, which was set up by a 37-yd. punt return by RB Jarryd Hayne. A few plays later, Kaepernick sprinted to his left and reached the end zone for a 12-yd TD with just over 2 minutes remaining in the second quarter. On the Cardinals next possession, 49ers CB Kenneth Acker registered the first INT of his career, picking off QB Carson Palmer at the San Francisco 19-yd. line. However, Mathieu grabbed the ball right back for the Cardinals, intercepting Kaepernick with 42 seconds remaining. As time expired in the first half, Arizona K Chandler Catanzaro knocked through a 22-yd. FG, giving the Cardinals a 31-3 half time lead. Arizona continued it's strong play to open the second half, as Palmer connected with WR Larry Fitzgerald for a 4-yd TD early in the third quarter. After RB Carlos Hyde was taken down in the end zone for a safety, Palmer rounded out the scoring with an 8-yd. TD pass to Fitzgerald midway through the fourth quarter to bring the final score to 47-7.

NOTES: WR Anguan Boldin recorded 2 recepts. for 16 yds. against the Cardinals. He moved passed WR Andre Reed (951) and now ranks 13th in NFL history with 952 career recepts. ... CB Kenneth Acker registered the first INT of his NFL career ... DL Arik Armstead recorded the first sack of his NFL career ... QB Colin Kaepernick registered the 11th rushing TD of his career.

| | 1st | 2nd | 3rd | 4th | Pts |
|---------------|-----|-----|-----|-----|-----|
| San Francisco | 0 | 7 | 0 | 0 | 7 |
| Arizona | 14 | 17 | 9 | 7 | 47 |

- ARZ J. Bethel, 21 INT return (C. Catanzaro)
- ARZ T. Mathieu, 33 INT return (C. Catanzaro)
- ARZ C. Johnson, 6 run (C. Catanzaro) (10-81, 5:58)
- **ARZ** C. Johnson, 1 run (C. Catanzaro) (9–81, 4:04)
- SF C. Kaepernick, 12 run (P. Dawson) (3–19, 1:05)
- $\begin{array}{l} \textbf{ARZ} & \ \textbf{C. Catanzaro, 22 FG (5-21, 0:30)} \\ \textbf{ARZ} & \ \textbf{L. Fitzgerald, 4 pass from C. Palmer (C. Catanzaro) (4-58, 2:18)} \end{array}$
- ARZ C. Hyde tackled in end zone by K. Minter for a Safety
- **ARZ** L. Fitzgerald, 8 pass from C. Palmer (C. Catanzaro) (13–79, 7:42)

| TEAM STATISTICS | <u>SF</u> | ARZ |
|---------------------|------------|------------|
| First Downs | 10 | 28 |
| Net Yards Gained | 156 | 446 |
| Rushes/Yards | 29/103 | 37/139 |
| Net Yards Passing | 53 | 307 |
| Att/Comp/INT | 19/9/4 | 32/20/1 |
| Sacked/Yards Lost | 2/14 | 1/4 |
| Punts/Average | 6/47.2 | 4/36.0 |
| Fumbles/Lost | 1/0 | 2/0 |
| Penalties/Yards | 6/45 | 4/24 |
| Time of Possession | 23:28 | 36:32 |
| 3rd Down Efficiency | 4/12 (33%) | 6/13 (46%) |

RUSHING: 49ERS - C. Hyde 15-51, C. Kaepernick 7-46-1 TD, M. Davis 7-6 ... CARDINALS - C. Johnson 22-110-2 TDs, D. Johnson 7-25, S. Taylor 4–6, C. Palmer 1–1, D. Stanton 3–(–3).

RECEIVING: 49ERS – G. Celek 3–29, A. Boldin 2–16, C. Hyde 1–10, Q. Patton 1-7, M. Davis 1-5, B. Bell 1-0 ... CARDINALS - L. Fitzgerald 9-134-2 TDs, Jo. Brown 3-62, D. Johnson 3-16, J. Gresham 2-34, C. Johnson 1–40, D. Fells 1–13, M. Floyd 1–12.

PASSING: 49ERS - C. Kaepernick 19-9-67-4-0 TDs ... CARDINALS - C. Palmer 32-20-311-1-2 TDs.

INTs: 49ERS – K. Acker 1–0 ... CARDINALS – T. Mathieu 2–50–1 TD, J. Bethel 1-21-1 TD, J. Powers 1-0.

SACKS: 49ERS – A. Armstead 1–4 ... CARDINALS – F. Rucker 1–7, L. Woodlev 1-7.

49ERS TURNOVER RATIO: -3 (SF: 0 fumbles, 4 INTs/ARZ: 0 fumbles, 1 INT).

Weather: Dome Playing Surface: Grass Time: 2:53 Attendance: 63,663



SUNDAY, OCTOBER 4 GREEN BAY 17, SAN FRANCISCO 3 LEVI'S® STADIUM

The Green Bay Packers defeated the 49ers 17-3 at Levi's® Stadium in front of 70,799 fans. The San Francisco defense held strong all game, giving up just 224 yards passing to one of the league's most explosive offenses. LB Aaron Lynch kept the pressure on QB Aaron Rodgers, registering 2 of the 49ers 3 sacks, giving him the first multi–sack game of his career. On the opening possession, Rodgers drove the Packers offense 80 yards on 12 plays, eventually finding TE Richard Rodgers in the back of the end zone from 9 yards out to give Green Bay an early 7-0 advantage. The next six combined offensive possessions for both teams resulted in punts, until QB Colin Kaepernick and the 49ers offense took the field with 10:48 remaining in the second quarter. WR Quinton Patton would come in motion as the ball was snapped, and Kaepernick made a quick forward shovel pass to Patton behind the line of scrimmage, who turned the corner around the left end and sprinted for a career-long 40-yard reception. Patton finished the game with 53 rec. yards, a new career-high. The explosive play from the 49ers offense set up a 33-yd. FG from K Phil Dawson, making the score 7-3. With 12 seconds remaining in the first half and the Packers inside the red zone, LB Ahmad Brooks sacked Rodgers for a 9-yd. loss, the 42nd sack of his career. Packers K Mason Crosby would miss the 44-yd. FG as time expired, keeping the score at 7-3 heading into half time. After San Francisco punted on the opening possession of the second half, Rodgers led the Green Bay offense 61 yards on 9 plays, as FB John Kuhn dove into the end zone from 1-yard out to extend the road team's lead to 14-3. On the ensuing Packers possession, Crosby knocked through a 31-yd. FG to round out the scoring at 17-3 in favor of Green Bay.

NOTES: The **49ers defense** registered 3.0 sacks of Packers QB Aaron Rodgers, marking the most sacks against him in a game since 11/30/14 (3.0 sacks by New England) ... LB **Aaron Lynch** registered 2.0 sacks on the day, marking the first multi-sack game of his career ... He now has 9.0 sacks for his career and has registered at least 1.0 sack in six of his last seven games at Levi's® Stadium ... LB **Ahmad Brooks** brought down Packers QB Aaron Rodgers for his first sack of the season. He now has 42.0 sacks for his career ... WR **Quinton Patton** finished the game with 2 recepts. for a career-high 53 rec. yds. (26.5 avg.) ... His previous career high was 35 rec. yds. vs. Arz. (12/28/14).

| | 1st | 2nd | 3rd | 4th | Pts |
|---------------|-----|-----|-----|-----|-----|
| Green Bay | 7 | 0 | 10 | 0 | 17 |
| San Francisco | 0 | 3 | 0 | 0 | 3 |

GB - R. Rodgers, 9 pass from A. Rodgers (M. Crosby) (12-80, 5:58)

SF – P. Dawson, 33 FG (12–57, 6:23)

GB – J. Kuhn, 1 run (M. Crosby) (9–61, 4:33)

GB – M. Crosby, 31 FG (8–35, 4:38)

| TEAM STATISTICS | <u>GB</u> 18 | <u>SF</u> 8 |
|---------------------|-----------------|----------------|
| First Downs | 18 | 8 |
| Net Yards Gained | 362 | 196 |
| Rushes/Yards | 33/162 | 19/77 |
| Net Yards Passing | 200 | 119 |
| Att/Comp/INT | 32/22/0 | 25/13/1 |
| Sacked/Yards Lost | 3/24 | 6/41 |
| Punts/Average | 6/39.2 | 6/41.2 |
| Fumbles/Lost | 0/0 | 3/0 |
| Penalties/Yards | 8/65 | 4/30 |
| Time of Possession | 36:34 | 23:26 |
| 3rd Down Efficiency | 5/15 (33%) | 4/13 (31%) |

RUSHING: PACKERS – E. Lacy 18–90, A. Rodgers 3–33, J. Starks 9–28, T. Montgomery 2–10, J. Kuhn 1–1–1 TD ... **49ERS** – C. Kaepernick 10–57, C. Hyde 8–20, R. Bush 1–0.

RECEIVING: PACKERS – J. Jones 5–98, R. Rodgers 5–45–1 TD, R. Cobb 5–44, T. Montgomery 3–15, J. Starks 2–11, J. Kuhn 1–8, E. Lacy 1–3 ... **49ERS** – G. Celek 3–26, A. Boldin 3–12, T. Smith 2–54, Q. Patton 2–53, V. McDonald 1–7, R. Bush 1–6, C. Hyde 1–2.

PASSING: PACKERS – A. Rodgers 32–22–224–0–1 TD ... **49ERS** – C. Kaepernick 25–13–160–1–0 TDs.

INTs: PACKERS - S. Shields 1-0 ... 49ERS - None.

SACKS: PACKERS – N. Perry 2–12, C. Matthews 1–8, M. Neal 1–8, J. Elliot 1–7, J. Peppers 1–6 ... **49ERS** – A. Lynch 2–15, A. Brooks 1–9.

49ERS TURNOVER RATIO: -1 (GB: 0 fumbles, 0 INTs/SF: 0 fumbles, 1 INT).

Weather: Sunny Temperature: 74 degrees Wind: Southeast 5 mph Playing Surface: Grass Time: 2:50 Attendance: 70,799



SUNDAY, OCTOBER 11 SAN FRANCISCO 27, NEW YORK GIANTS 30 **METLIFE STADIUM**

The 49ers dropped a closely contested battle on Sunday Night Football to the New York Giants, 30-27, at MetLife Stadium. The San Francisco offense got on the board early, as K Phil Dawson finished off an 8-play opening drive with a 43–yd. FG to give the 49ers an early 3–0 advantage. The Giants would tie the score at 3–3 as K Josh Brown knocked through a 22–yd. FG midway through the first quarter. After the 49ers punted on their second possession, New York QB Eli Manning took the Giants offense 81-yds. on 14 plays, eventually finding RB Shane Vereen on a 2-yd. pass to give the home team a 10-3 lead. With under four minutes remaining in the half, the teams traded FGs, as Brown converted from 41-yds. and Dawson knocked through a 22-yd. attempt to bring the score to 13-6. With five seconds left in the half, Manning had the Giants offense in the red zone, but 49ers CB Tramaine Brock intercepted a pass in the end zone intended for WR Odell Beckham Jr. to keep it a one-score game. The INT was Brock's 2nd of the season and 9th of his career. After forcing a New York punt to open the second half, 49ers QB Colin Kaepernick went to work orchestrating a 10-play, 88-yd. drive. He connected with WR Anguan Boldin for a 43-yd. gain on the third play of the drive, and found Boldin again on a 3-yd. TD pass to tie the game at 13-13. Boldin registered 8 recepts. for 107 yds. and 1 TD on the night, marking his 37th career game with 100-or-more rec. yds. and his first since 11/23/14 vs. Was. (137 yds.). The teams would trade punts on the next two drives, before Manning took the New York offense 61-yds. on 7-plays, connecting with Beckham Jr. on a 17-yd. TD pass to put the Giants up 20-13 late in the third quarter. On the ensuing possession, Kaepernick kept San Francisco in rhythm, driving the offense 80 yds. and finishing off the 11-play drive with a 5-yd. TD pass to TE Garrett Celek, the first TD recept. of his NFL career, to tie the score at 20-20. On the next drive, the 49ers defense held strong at their own 5-yd. line, forcing the Giants into a 24-yd. FG from Brown. Taking over at their own 20, Kaepernick completed two long passes in a row, finding WR Torrey Smith for 25 yds. and Boldin for 26 yds., setting the Niners offense up with a first down deep in Giants territory. RB Carlos Hyde did the rest from there, rushing four times for 29 yds. and pounding his way into the end zone from 2-yds. out to give San Francisco a 27–23 lead with just under two minutes remaining. Hyde fin– ished the game with 21 carries for 93 yds. (4.4 avg.) and 1 TD, his 3rd of the season. However, with the Giants final possession, Manning took the offense 82-yds. in 84 seconds, finding TE Larry Donnell for a 12-yd. TD pass with 21 seconds remaining, securing the win for New York by a final score of 30–27.

NOTES: Entering the game, the Giants defense had been holding opponents to a NFL-leading 69.8 rushing yds. per game and a 3.1 avg. The 49ers offense rushed for 124 yds. on 27 atts. (4.6 avg.) on the night ... RB Carlos Hyde finished the game with 21 carries for 93 yds. (4.4 avg.) and 1 TD, his 3rd TD of the season ... The 49ers offense converted 8 of 14 third down atts. (57.1 pct.), the highest single game third down conversion percentage since 9/7/14 at Dal. [7-12 (58.3 pct.)] ... WR Anquan Boldin registered 8 recepts. for 107 yds. and 1 TD on the night. It marked his 37th career game with 100-or-more rec. yds. and first since 11/23/14 vs. Was. (137 yds.)

... TE Garrett Celek registered his first career TD recept. on a 5-yd. pass from QB Colin Kaepernick ... CB Tramaine Brock intercepted Giants QB Eli Manning in the end zone for his 2nd INT of the season and 9th of his career.

| | 1st | 2nd | 3rd | 4th | Pts |
|-----------------|-----|-----|-----|-----|-----|
| San Francisco | 3 | 3 | 7 | 14 | 27 |
| New York Giants | 3 | 10 | 7 | 10 | 30 |

- **SF** P. Dawson, 43 FG (8–55, 3:41) **NYG** J. Brown, 22 FG (9–76, 4:57)
- NYG S. Vereen, 2 pass from E. Manning (J. Brown) (14–81, 5:47)
- **NYG** J. Brown, 41 FG (10–43, 4:05)
- SF P. Dawson, 22 FG (11–76, 2:56) SF A. Boldin, 3 pass from C. Kaepernick (P. Dawson) (10–88, 4:56) NYG O. Beckham Jr., 17 pass from E. Manning (J. Brown) (7–61, 3:16)
- SF G. Celek, 5 pass from C. Kaepernick (P. Dawson) (11–80, 4:25)
- NYG J. Brown, 24 FG (14–74, 7:20)
- SF C. Hyde, 2 run (P. Dawson) (7–80, 2:44)

NYG – L. Donnell, 12 pass from É. Manning (J. Brown) (8–82, 1:24)

| TEAM STATISTICS | SF | NYG |
|---------------------|-----------------|------------|
| First Downs | <u>SF</u> 22 | 30 |
| Net Yards Gained | 380 | 525 |
| Rushes/Yards | 27/124 | 21/84 |
| Net Yards Passing | 256 | 441 |
| Att/Comp/INT | 35/23/0 | 54/41/1 |
| Sacked/Yards Lost | 2/6 | 0/0 |
| Punts/Average | 3/46.0 | 2/45.0 |
| Fumbles/Lost | 2/0 | 0/0 |
| Penalties/Yards | 4/28 | 6/65 |
| Time of Possession | 28:02 | 31:58 |
| 3rd Down Efficiency | 8/14 (57%) | 9/14 (64%) |

RUSHING: 49ERS – C. Hyde 21–93–1 TD, C. Kaepernick 3–23, J. Hayne 2-9, R. Bush 1-(-1) ... GIANTS - R. Jennings 11-46, S. Vereen 5-24, E. Manning 1-11, O. Beckham Jr. 1-3, A. Williams 3-0.

RECEIVING: 49ERS – A. Boldin 8–107–1 TD. G. Celek 3–26–1 TD. T. Smith 2-42, B. Ellington 2-39, B. Miller 2-23, V. McDonald 2-9, Q. Patton 2-6, B. Bell 1-6, C. Hyde 1-4 ... GIANTS - S. Vereen 8-86-1 TD, O. Beckham 7-121-1 TD, D. Harris 6-72, L. Donnell 6-35-1 TD, R. Randle 5-42, W. Tye 4-48, R. Jennings 4-21, G. Davis 1-16.

PASSING: 49ERS - C. Kaepernick 35-23-262-0-2 TDs... GIANTS - E. Manning 54-41-441-1-3 TDs.

INTs: 49ERS - T. Brock 1-0 ... GIANTS - None.

SACKS: 49ERS - None ... GIANTS - D. Moore 2-6.

49ERS TURNOVER RATIO: +1 (SF: 0 fumbles, 0 INTs/NYG: 0 fumbles, 1 INT).

Weather: Clear Temperature: 61 degrees Wind: South Southwest 4 mph Playing Surface: Field Turf Time: 3:05 Attendance: 78,515

National Football League Game Summary

NFL Copyright © 2015 by The National Football League. All rights reserved. This summary and play-by-play is for the express purpose of assisting media in their coverage of the game; any other use of this material is prohibited without the written permission of the National Football League. Updated: 10/12/2015

| | ate: Sunday, 10/11/2015 San Francisco 49e at MetLife Stadiur | | Pers at New Y lium, East Rutherfo | | | | Start Time: 8:31 | PM EDT | | |
|--|---|--|--|---|--|--|--|--|--|---|
| | | | | | Day Weather — | | | | | |
| | eather: Clea on Turf: UBI | | ries-S5-M | | | | Temp: 61° F (16 | .1° C) Humidit | y: 59%, Wind: SS | V 4 mph |
| , | | | | | Officials ——— | | | | | |
| | Referee: (| Coleman M | /alt (65) | | chuster, Bill (129) | | Head Li | inesman: Berg | ıman, Jerry (91) | |
| | ne Judge: (| | | • | ucivansky, Jon (89 | | | ld Judge: Chee | | |
| | ck Judge: I | | . , | Replay Official: N | | , | | a suger chee | | |
| | | | | | Lineups ——— | | | | | |
| | | Sa | n Francisco 49ers | 5 | | | New Y | ork Giants | | |
| | Offe | nse | | Defense | | | Offense | | Defense | |
| WR | 81 A.Bol | din | LDT | 90 G.Dorsey | WR | 13 | O.Beckham Jr. | LDE | 72 K.Wynn | |
| LT | 74 J.Stal | ey | NT | 93 I.Williams | LT | 76 | E.Flowers | LDT | 96 J.Bromley | |
| LG | 75 A.Boo | one | RDT | 92 Q.Dial | LG | 67 | J.Pugh | RDT | 95 J.Hankins | |
| С | 66 M.Ma | rtin | OLB | 96 C.Lemonier | C | | W.Richburg | RDE | 99 C.Jenkins | |
| | 65 J.Dev | , | | 53 N.Bowman | RG | 74 | G.Schwartz | SLB | 94 M.Herzlich | |
| RT | 71 E.Pea | ars | | 57 M.Wilhoite | RT | 73 | M.Newhouse | MLB | 52 J.Beason | |
| TE | 89 V.Mc | Donald | | 59 A.Lynch | TE | | L.Donnell | | 55 J.Thomas | |
| TE | 84 B.Bel | I | | 26 T.Brock | QB | | E.Manning | | 41 D.Rodgers-C | |
| | 88 G.Cel | | | 41 A.Bethea | WR | | R.Randle | | 22 B.Meriweathe | er |
| QB | | • | | 35 E.Reid | FB | | N.Whitlock | | 21 L.Collins | |
| RB | 28 C.Hyo | de | RCB | 20 K.Acker | RB | 23 | R.Jennings | RCB | 20 P.Amukamar | a |
| | | | - Substitutions — | | | | Sub | stitutions — | | |
| 58 E.Hard | old, G 61 A | Tiller, DT (rmstead, D | 53 T.Jerod-Eddie, W T 95 C.Carradine | I.Bellore, LB 56 S.Skov, L /R 82 T.Smith, TE/LS 86 | LS 51 Z.DeC | ssie, | , S 43 C.Dahl, RB 44 LB 53 J.Brinkley, DI M.Kuhn, DT 97 L.N | E 58 O.Odighiz ix, DE 98 D.Mo | uwa, C 61 D.Reyno pore | |
| | | | Did Not Play — | | | | | Not Plav — | | |
| QB 2 B.G | abbert, G 6 | | - Did Not Play — as, OL 77 T.Brown | | QB 12 R.Nas | | Dia | Not Play — | | |
| QB 2 B.G | abbert, G 6 | 0 B.Thoma | ns, OL 77 T.Brown | | QB 12 R.Nas | sib | | | | |
| WR 18 D. | .White, RB | 50 B.Thoma | as, OL 77 T.Brown - Not Active — | | QB 12 R.Nas LB 54 J.Casi | las, | No | t Active — 68 B.Hart, WR | | |
| WR 18 D. | .White, RB | 50 B.Thoma | ns, OL 77 T.Brown - Not Active — 5, LB 51 G.Hodges, | LB 55 A.Brooks, OL 62 | QB 12 R.Nas LB 54 J.Casi | isib Ilas, m, D | LB 59 D.Kennard, T E 91 R.Ayers Jr., DE | t Active — 68 B.Hart, WR | | |
| WR 18 D. | .White, RB an, NT 64 I | 50 B.Thoma | ns, OL 77 T.Brown - Not Active — 5, LB 51 G.Hodges, | LB 55 A.Brooks, OL 62 | QB 12 R.Nas LB 54 J.Casi J.Cunningha | isib Ilas, m, D | LB 59 D.Kennard, T E 91 R.Ayers Jr., DE | t Active — 68 B.Hart, WR | 80 V.Cruz, TE 86 | |
| WR 18 D. I.Silberma P.Dawsor | White, RB an, NT 64 I | 0 B.Thoma 22 M.Davis M.Purcell, 1 | us, OL 77 T.Brown - Not Active — -, LB 51 G.Hodges, E 85 V.Davis (43) (22 | LB 55 A.Brooks, OL 62 | QB 12 R.Nas LB 54 J.Casi J.Cunningha (made () & miss J.Brown 1 | isib Ilas, m, D | No LB 59 D.Kennard, T DE 91 R.Ayers Jr., DE | t Active 68 B.Hart, WR 93 G.Selvie (22) (41) (4 | 80 V.Cruz, TE 86 24) OT | Total |
| WR 18 D. I.Silberma P.Dawsor VISITOR: | White, RB an, NT 64 I | 50 B.Thoma 22 M.Davis M.Purcell, T | ns, OL 77 T.Brown - Not Active — -, LB 51 G.Hodges, E 85 V.Davis (43) (22) co 49ers | LB 55 A.Brooks, OL 62 | QB 12 R.Nas LB 54 J.Casi J.Cunningha (made () & miss J.Brown 1 3 | isib Ilas, m, D | No LB 59 D.Kennard, T JE 91 R.Ayers Jr., DE 2 3 3 | t Active 68 B.Hart, WR 93 G.Selvie (22) (41) (4 14 | 80 V.Cruz, TE 86 24) OT 0 | Total 27 |
| WR 18 D. I.Silberma P.Dawsor | White, RB an, NT 64 I | 0 B.Thoma 22 M.Davis M.Purcell, 1 | ns, OL 77 T.Brown - Not Active — -, LB 51 G.Hodges, E 85 V.Davis (43) (22) co 49ers | LB 55 A.Brooks, OL 62 Field Goals) | QB 12 R.Nas LB 54 J.Casi J.Cunningha (made () & miss J.Brown 1 3 3 | isib Ilas, m, D | No LB 59 D.Kennard, T DE 91 R.Ayers Jr., DE | t Active 68 B.Hart, WR 93 G.Selvie (22) (41) (4 | 80 V.Cruz, TE 86 24) OT | Total |
| WR 18 D. I.Silberma P.Dawsor VISITOR: | White, RB an, NT 64 I n | 50 B.Thoma 22 M.Davis M.Purcell, T San Francis New York G | ns, OL 77 T.Brown - Not Active — -, LB 51 G.Hodges, E 85 V.Davis (43) (22) co 49ers Siants | LB 55 A.Brooks, OL 62 Field Goals) Sc | QB 12 R.Nas LB 54 J.Casi J.Cunningha (made () & miss J.Brown 1 3 3 oring Plays | isib Ilas, m, D | No LB 59 D.Kennard, T JE 91 R.Ayers Jr., DE 2 3 3 | t Active 68 B.Hart, WR 93 G.Selvie (22) (41) (4 14 | 80 V.Cruz, TE 86 24) OT 0 | Total 27 |
| WR 18 D. I.Silberma P.Dawsor VISITOR: HOME: | .White, RB an, NT 64 I n : ; g tr | 50 B.Thoma 22 M.Davis M.Purcell, 1 San Francis New York C Time | ns, OL 77 T.Brown Not Active — S, LB 51 G.Hodges, E 85 V.Davis (43) (22 co 49ers Siants Play Descriptior | LB 55 A.Brooks, OL 62 Field Goals) Scone (Extra Point) (Drive J | QB 12 R.Nas LB 54 J.Casi J.Cunningha (made () & miss J.Brown 1 3 3 oring Plays | isib Ilas, m, D | No LB 59 D.Kennard, T JE 91 R.Ayers Jr., DE 2 3 3 | t Active 68 B.Hart, WR 93 G.Selvie (22) (41) (4 14 | 80 V.Cruz, TE 86 24) 0 0 Visitor | Total 27 30 Home |
| WR 18 D. I.Silberma P.Dawsor VISITOR: HOME: Feam | White, RB an, NT 64 I n : | 50 B.Thoma 22 M.Davis M.Purcell, T San Francis New York C Time 11:19 | ns, OL 77 T.Brown Not Active — S, LB 51 G.Hodges, TE 85 V.Davis (43) (22 (43) (22 co 49ers Siants Play Description P.Dawson 43 yd. | LB 55 A.Brooks, OL 62 Field Goals) Sc h (Extra Point) (Drive I Field Goal (8-55, 3:41) | QB 12 R.Nas LB 54 J.Casi J.Cunningha (made () & miss J.Brown 1 3 3 oring Plays | isib Ilas, m, D | No LB 59 D.Kennard, T JE 91 R.Ayers Jr., DE 2 3 3 | t Active 68 B.Hart, WR 93 G.Selvie (22) (41) (4 14 | 80 V.Cruz, TE 86 24) 0 0 Visitor 3 | Total 27 30 Home |
| WR 18 D. I.Silberma P.Dawsor VISITOR: HOME: Feam Pers Siants | White, RB an, NT 64 I n : | 50 B.Thoma 22 M.Davis M.Purcell, T 5an Francis New York C Time 11:19 6:22 | ns, OL 77 T.Brown Not Active — S, LB 51 G.Hodges, TE 85 V.Davis (43) (22 (43) (22 co 49ers Siants Play Description P.Dawson 43 yd. 1 J.Brown 22 yd. Fie | LB 55 A.Brooks, OL 62 Field Goals) field Goal (8-55, 3:41) eld Goal (9-76, 4:57) | QB 12 R.Nas LB 54 J.Casi J.Cunningha (made () & miss J.Brown 1 3 3 oring Plays | ssib Ilas, m, D ed) - | No LB 59 D.Kennard, T JE 91 R.Ayers Jr., DE 2 3 3 | t Active 68 B.Hart, WR 93 G.Selvie (22) (41) (4 14 | 80 V.Cruz, TE 86 24) 0 0 Visitor 3 3 3 | Total 27 30 Home (3 |
| WR 18 D. I.Silberma P.Dawsor VISITOR: HOME: Feam I9ers Siants Siants | White, RB an, NT 64 I n | 50 B.Thoma 22 M.Davis M.Purcell, T San Francis New York G Time 11:19 6:22 12:15 | Not Active — Not Active — LB 51 G.Hodges, E 85 V.Davis (43) (22) (43) (4) (43) | LB 55 A.Brooks, OL 62 Field Goals (Extra Point) (Drive I Field Goal (8-55, 3:41) Eld Goal (9-76, 4:57) ss from E.Manning (J.Bro | QB 12 R.Nas LB 54 J.Casi J.Cunningha (made () & miss J.Brown 1 3 3 oring Plays | ssib Ilas, m, D ed) - | No LB 59 D.Kennard, T JE 91 R.Ayers Jr., DE 2 3 3 | t Active 68 B.Hart, WR 93 G.Selvie (22) (41) (4 14 | 80 V.Cruz, TE 86 24) 0 0 Visitor 3 3 3 3 | Total 27 30 Home (3 10 |
| WR 18 D. I.Silberma P.Dawsor VISITOR: HOME: Feam Igers Giants Giants Giants | White, RB an, NT 64 I n Qtr 1 2 2 | 50 B.Thoma 22 M.Davis M.Purcell, T San Francis New York C Time 11:19 6:22 12:15 3:57 | Not Active — Not Active — LB 51 G.Hodges, E 85 V.Davis (43) (22) (43) (22) < | LB 55 A.Brooks, OL 62 Field Goals) field Goal (8-55, 3:41) Eld Goal (9-76, 4:57) ss from E.Manning (J.Bro eld Goal (10-43, 4:05) | QB 12 R.Nas LB 54 J.Casi J.Cunningha (made () & miss J.Brown 1 3 3 oring Plays | ssib Ilas, m, D ed) - | No LB 59 D.Kennard, T JE 91 R.Ayers Jr., DE 2 3 3 | t Active 68 B.Hart, WR 93 G.Selvie (22) (41) (4 14 | 80 V.Cruz, TE 86 24) 0 0 Visitor 3 3 3 | Total 27 30 Home 0 3 10 13 |
| WR 18 D. I.Silberma P.Dawsor VISITOR: HOME: HOME: Feam Igers Giants Giants Giants Giants | White, RB an, NT 64 I n | 50 B.Thoma 22 M.Davis M.Purcell, T 5an Francis New York C Time 11:19 6:22 12:15 3:57 1:01 | Not Active — Not Active — LB 51 G.Hodges, E 85 V.Davis (43) (22 (43 | LB 55 A.Brooks, OL 62 Field Goals (Extra Point) (Drive I Field Goal (8-55, 3:41) Ed Goal (9-76, 4:57) ss from E.Manning (J.Bro Eld Goal (10-43, 4:05) Field Goal (11-76, 2:56) | QB 12 R.Nas LB 54 J.Casi J.Cunningha (made () & miss J.Brown 1 3 3 oring Plays cring Plays moring (14-81, 5 | ssib llas, , m, D ed) - | No LB 59 D.Kennard, T JE 91 R.Ayers Jr., DE 2 3 3 7 10 7 | t Active 68 B.Hart, WR 93 G.Selvie (22) (41) (4 14 | 80 V.Cruz, TE 86 24) 0 0 Visitor 3 3 3 3 3 3 | Total 27 30 Home (3 10 13 13 |
| WR 18 D. I.Silberma P.Dawsor VISITOR: HOME: | White, RB an, NT 64 I n | 50 B.Thoma 22 M.Davis M.Purcell, 1 5an Francis San Francis New York C 11:19 6:22 12:15 3:57 1:01 8:00 | Not Active — Not Active — LB 51 G.Hodges, Te 85 V.Davis (43) (22 (4 | LB 55 A.Brooks, OL 62 ———————————————————————————————————— | QB 12 R.Nas LB 54 J.Casi J.Cunningha (made () & miss J.Brown 1 3 3 oring Plays (info) wn kick) (14-81, 5 awson kick) (10-88 | sib llas, m, D ed) - | No LB 59 D.Kennard, T JE 91 R.Ayers Jr., DE 2 3 3 7 10 7 | t Active 68 B.Hart, WR 93 G.Selvie (22) (41) (4 14 | 80 V.Cruz, TE 86 24) OT 0 0 Visitor 3 3 3 3 3 3 6 | Total 27 30 |
| WR 18 D. I.Silberma P.Dawsor VISITOR: HOME: HOME: Giants Giants Giants Giants Giants Giants Giants Giants Giants Giants | White, RB an, NT 64 I n | 50 B.Thoma 22 M.Davis M.Purcell, 1 5an Francis New York C 11:19 6:22 12:15 3:57 1:01 8:00 1:14 | Not Active — Not Active — LB 51 G.Hodges, TE 85 V.Davis (43) (22 (4 | LB 55 A.Brooks, OL 62 Field Goals (Extra Point) (Drive I Field Goal (8-55, 3:41) Ed Goal (9-76, 4:57) ss from E.Manning (J.Bro eld Goal (10-43, 4:05) Field Goal (11-76, 2:56) ss from C.Kaepernick (P.D yd. pass from E.Manning | QB 12 R.Nas LB 54 J.Casi J.Cunningha (made () & miss J.Brown 1 3 3 oring Plays (info) wn kick) (14-81, 5 awson kick) (10-88 (J.Brown kick) (7- | sib llas, m, D ed) - ed) - | No LB 59 D.Kennard, T JE 91 R.Ayers Jr., DE 2 3 3 7 10 7 56) 3:16) | t Active 68 B.Hart, WR 93 G.Selvie (22) (41) (4 14 | 80 V.Cruz, TE 86 24) OT 0 0 Visitor 3 3 3 3 3 6 13 | Total 27 30 Home (3 10 13 13 13 |
| WR 18 D. I.Silberma P.Dawsor VISITOR: HOME: HOME: Giants Giants Giants Giants Giants Giants Giants Giants Giants Giants | White, RB an, NT 64 I n Qtr 1 1 2 2 2 3 3 3 | 50 B.Thoma 22 M.Davis M.Purcell, T 5an Francis New York C 11:19 6:22 12:15 3:57 1:01 8:00 1:14 11:49 | Not Active — Not Active — LB 51 G.Hodges, Te 85 V.Davis (43) (22 (43) (22 | LB 55 A.Brooks, OL 62 ———————————————————————————————————— | QB 12 R.Nas LB 54 J.Casi J.Cunningha (made () & miss J.Brown 1 3 3 oring Plays (info) wn kick) (14-81, 5 awson kick) (10-88 (J.Brown kick) (7- | sib llas, m, D ed) - ed) - | No LB 59 D.Kennard, T JE 91 R.Ayers Jr., DE 2 3 3 7 10 7 56) 3:16) | t Active 68 B.Hart, WR 93 G.Selvie (22) (41) (4 14 | 80 V.Cruz, TE 86 24) OT 0 0 Visitor 3 3 3 3 3 6 13 13 | Total 27 30 Hom 1 1 1 1 1 2 |

National Football League Game Summary

NFL Copyright © 2015 by The National Football League. All rights reserved. This summary and play-by-play is for the express purpose of assisting media in their coverage of the game; any other use of this material is prohibited without the written permission of the National Football League. Updated: 10/12/2015

Giants 4 0:21 L.Donnell 12 yd. pass from E.Manning (J.Brown kick) (8-82, 1:24) 27 30 Time: 3:05

Paid Attendance: 78,515

10/11/2015 at MetLife Stadium

Final Individual Statistics

| RUSHINGATTYDSAVGLGTDRUSHINGATTYDSAVGLGTDC.Hyde21934.4221R.Jennings1146 4.2 7C.Kaepernick3237.7150S.Vereen5244.810J.Hayne294.580E.Manning11111.01111.011R.Bush1-1-1.0-10O.Beckham Jr.133.033Total271244.6221Total21844.01111.0PASSINGATTCMPYDSSK/YDTDLGINRTPASSINGATTCMPYDLGNC.Kaepernick35232622/62370107.1Total54414410/03491110.0Total35232622/62370107.1Total54414410/03491110.0ABoldin12810713.4371O.Beckham Jr.11712117.3491110.0S.Creen8867212.0250D.Harris867212.02444G.Calek53268.7151O.Beckham Jr. <td< th=""></td<> |
|---|
| C.Kaepernick 3 23 7.7 15 0 S.Veren 5 24 4.8 10 J.Hayne 2 9 4.5 8 0 E.Manning 1 11 11.0 11 R.Bush 1 -1 -1.0 -1 0 O.Beckham Jr. 1 3 3.0 3 Total 27 124 4.6 22 1 Total 21 84 4.0 11 11.0 11 PASSING ATT CMP YDS SK/YD TD LG IN RT PASSING ATT CMP YD LG N RT C.Kaepernick 35 23 262 $2/6$ 2 37 0 107.1 Total CMP YDS SK/YD TD LG N RT C.Kaepernick 35 23 262 $2/6$ 2 37 0 107.1 Total 54 41 441 $0/0$ 3 49 1 110.0 |
| J.Hayne 2 9 4.5 8 0 E.Manning 1 11 11. 1 |
| R.Bush 1 -1 -1. -1. -1. -1. 0 O.Beckhan Jr. A.Williams 1 3 3 3 3 0 0 22 Total 27 124 4.6 22 1 Total CMP YDs SK/YD TD LG IN RT PASSING ATT CMP YDs SK/YD TD LG IN RT PASSING ATT CMP YDs SK/YD TD LG IN RT PASSING ATT CMP YDs SK/YD ID LG IN RT C.Kaepernick 35 23 262 2/6 2 37 0 107.1 E.Manning 54 41 441 0/0 3 49 1 110.7 ALG XG XG< |
| Atria CMP YDS SK/YD TD LG IN RT CMP YDS SK/YD TD LG IN RT PASSING ATT CMP YDS SK/YD TD LG IN RT PASSING ATT CMP YDS SK/YD TD LG IN RT PASSING ATT CMP YDS SK/YD ID LG IN RT PASSING ATT CMP YDS SK/YD ID LG IN RT PASSING ATT CMP YDS SK/YD ID LG IN RT PASSING ATT CMP YDS SK/YD ID LG IN RT PASSING ATT CMP YDS SK/YD ID LG IN ID ID <t< td=""></t<> |
| Total27124 4.6 221Total2184 4.0 11PASSINGATTCMPYDSSK/YDTDLGINRTPASSINGATTCMPYDSSK/YDTDLGINRTC.Kaepernick35232622/62370107.1E.Manning54414410/03491110.1Total35232622/62370107.1Total54414410/03491110.1PASS RECEIVINGTARRECYDSAVGLGTDLGTDSVereen888610.82410.1A.Boldin12810713.4371O.Beckham Jr.11712117.349110.1G.Celek53268.7151O.Beckham Jr.11712117.349110.1T.Smith224221.0250D.Harris867212.024114.1B.Ellington222311.5190R.Randle65428.41614.1V.McDonald3263.040R.Jannings444812.018.114.1D.Partin222311.5190 |
| PASSINGATTCMPYDSSK/YDTDLGNRTPASSINGATTCMPYDSSK/YDTDLGINRTC.Kaepernick35232622/62370107.1E.Manning54414410/03491110.Total35232622/62370107.1Total54414410/03491110.PASS RECEIVINGTARRECYDSAVGLGTDLGTDS.Vereen888610.82410A.Boldin12810713.43710.Beckham Jr.11712117.34944G.Celek53268.71510.Beckham Jr.11712117.34944B.Ellington223919.5300L.Donnell76355.812B.Miller222311.5190R.Randle65428.416444812.018V.McDonald3263.040R.Jennings4441215.36 |
| C.Kaepernick 35 23 262 2/6 2 37 0 107.1 E.Manning 54 41 441 0/0 3 49 1 110. Total 35 23 262 2/6 2 37 0 107.1 E.Manning 54 41 441 0/0 3 49 1 110. PASS RECEIVING TAR REC YDS AVG LG TD PASS RECEIVING TAR REC YDS AVG LG TI A.Boldin 12 8 107 13.4 37 1 S.Vereen 8 8 86 10.8 24 G.Celek 5 3 26 8.7 15 1 O.Beckham Jr. 11 7 121 17.3 49 T.Smith 2 2 42 21.0 25 0 D.Harris 8 6 72 12.0 24 B.Ellington 2 2 23 11.5 19 0 R.Randle 6 5 <td< td=""></td<> |
| Total 35 23 262 2/6 2 37 0 107.1 Total 54 41 441 0/0 3 49 1 110. PASS RECEIVING TAR REC YDS AVG LG TD PASS RECEIVING TAR REC YDS AVG LG TD A.Boldin 12 8 107 13.4 37 1 S.Vereen 8 8 86 10.8 24 44 441 0/0 3 49 1 110.7 A.Boldin 12 8 107 13.4 37 1 O.Beckham Jr. 11 7 121 17.3 49 49 G.Celek 5 3 26 8.7 15 1 O.Beckham Jr. 11 7 121 17.3 49 4 48 6 72 12.0 24 24 24 24 24 24 24 24 24 24 24 24 24 24 24 24 24 24 24 |
| PASS RECEIVING TAR REC YDS AVG LG TD PASS RECEIVING TAR REC YDS AVG LG TI A.Boldin 12 8 107 13.4 37 1 S.Vereen 8 8 86 10.8 24 G.Celek 5 3 26 8.7 15 1 O.Beckham Jr. 11 7 121 17.3 49 T.Smith 2 2 42 21.0 25 0 D.Harris 8 6 72 12.0 24 B.Ellington 2 2 39 19.5 30 0 L.Donnell 7 6 35 5.8 12 B.Miller 2 2 23 11.5 19 0 R.Randle 6 5 42 8.4 16 V.McDonald 3 2 9 4.5 6 0 W.Tye 4 4 21 5.3 |
| A.Boldin12810713.4371S.Vereen888610.824G.Celek53268.7151O.Beckham Jr.11712117.349T.Smith224221.0250D.Harris867212.024B.Ellington223919.5300L.Donnell76355.812B.Miller222311.5190R.Randle65428.416V.McDonald3294.560W.Tye444812.018Q.Patton3263.040R.Jennings44215.36 |
| G.Celek53268.7151O.Beckham Jr.11712117.349T.Smith224221.0250D.Harris867212.024B.Ellington223919.5300L.Donnell76355.812B.Miller222311.5190R.Randle65428.416V.McDonald3294.560W.Tye444812.018Q.Patton3263.040R.Jennings44215.36 |
| T.Smith224221.0250D.Harris867212.024B.Ellington223919.5300L.Donnell76355.812B.Miller222311.5190R.Randle65428.416V.McDonald3294.560W.Tye444812.018Q.Patton3263.040R.Jennings44215.36 |
| B.Ellington 2 2 39 19.5 30 0 L.Donnell 7 6 35 5.8 12 B.Miller 2 2 23 11.5 19 0 R.Randle 6 5 42 8.4 16 V.McDonald 3 2 9 4.5 6 0 W.Tye 4 4 48 12.0 18 Q.Patton 3 2 6 3.0 4 0 R.Jennings 4 4 21 5.3 6 |
| B.Miller 2 2 23 11.5 19 0 R.Randle 6 5 42 8.4 16 V.McDonald 3 2 9 4.5 6 0 W.Tye 4 4 48 12.0 18 Q.Patton 3 2 6 3.0 4 0 R.Jennings 4 4 21 5.3 6 |
| V.McDonald 3 2 9 4.5 6 0 W.Tye 4 4 48 12.0 18 Q.Patton 3 2 6 3.0 4 0 R.Jennings 4 4 48 12.0 18 |
| Q.Patton 3 2 6 3.0 4 0 R.Jennings 4 4 21 5.3 6 |
| |
| B.Bell 1 1 6 6.0 6 0 G.Davis 1 1 1 16 16.0 16 |
| |
| C.Hyde 5 1 4 4.0 4 0 M.White 4 0 0 0.0 0 |
| Total 35 23 262 11.4 37 2 Total 53 41 441 10.8 49 |
| INTERCEPTIONS NO YDS AVG LG TD INTERCEPTIONS NO YDS AVG LG T |
| T.Brock 1 0 0.0 0 0 |
| Total 1 0 0.0 0 Total 0 <th< td=""></th<> |
| PUNTING NO YDS AVG NET TB IN20 LG PUNTING NO YDS AVG NET TB IN20 L |
| B.Pinion 3 138 46.0 35.7 0 0 50 B.Wing 2 90 45.0 37.0 0 1 5 |
| Total 3 138 46.0 35.7 0 0 50 Total 2 90 45.0 37.0 0 1 5 |
| PUNT RETURNS NO YDS AVG FC LG TD PUNT RETURNS NO YDS AVG FC LG T |
| J.Hayne 1 16 16.0 1 16 0 D.Harris 3 31 10.3 0 14 |
| Total 1 16 16.0 1 16 0 Total 3 31 10.3 0 14 |
| KICKOFF RETURNS NO YDS AVG FC LG TD KICKOFF RETURNS NO YDS AVG FC LG T |
| B.Ellington 1 22 22.0 0 22 0 S.Vereen 2 44 22.0 0 24 |
| B.Miller 1 3 3.0 0 3 0 [TOUCHBACK] 4 0 0.0 0 0 |
| [TOUCHBACK] 5 0 0.0 0 0 0 |
| Total 2 25 12.5 0 22 0 Total 2 44 22.0 0 24 |
| San Francisco 49ers FUMBLES |
| |
| C.Kaepernick 2 0 1 0 0 0 0 1 Total 2 0 1 0 0 0 0 1 |
| New York Giants |
| FUMBLES FUM LOST OWN-REC YDS TD FORCED OPP-REC YDS TD OUT-BDS |
| D.Moore 0 0 0 0 0 0 1 0 0 0 0 |
| D.Rodgers-Cromartie 0 0 0 0 0 0 1 0 0 0 0 |
| Total 0 0 0 0 0 2 0 0 0 0 |

Final Team Statistics

| | Visitor 49ers | Home Giants |
|---|------------------|----------------|
| TOTAL FIRST DOWNS | 22 | 30 |
| By Rushing | 8 | 6 |
| By Passing | 11 | 23 |
| By Penalty | 3 | 1 |
| THIRD DOWN EFFICIENCY | 8-14-57% | 9-14-64% |
| FOURTH DOWN EFFICIENCY | 0-0-0% | 0-0-0% |
| TOTAL NET YARDS | 380 | 525 |
| Total Offensive Plays (inc. times thrown passing) | 64 | 75 |
| Average gain per offensive play | 5.9 | 7.0 |
| NET YARDS RUSHING | 124 | 84 |
| Total Rushing Plays | 27 | 21 |
| Average gain per rushing play | 4.6 | 4.0 |
| Tackles for a loss-number and yards | 5-14 | 2-2 |
| NET YARDS PASSING | 256 | 441 |
| Times thrown - yards lost attempting to pass | 2-6 | 0-0 |
| Gross yards passing | 262 | 441 |
| PASS ATTEMPTS-COMPLETIONS-HAD INTERCEPTED | 35-23-0 | 54-41-1 |
| Avg gain per pass play (inc.# thrown passing) | 6.9 | 8.2 |
| KICKOFFS Number-In End Zone-Touchbacks | 6-5-4 | 7-6-5 |
| PUNTS Number and Average | 3-46.0 | 2-45.0 |
| Had Blocked | 0 | 0 |
| FGs - PATs Had Blocked | 0-0 | 0-0 |
| Net Punting Average | 35.7 | 37.0 |
| TOTAL RETURN YARDAGE (Not Including Kickoffs) | 16 | 31 |
| No. and Yards Punt Returns | 1-16 | 3-31 |
| No. and Yards Kickoff Returns | 2-25 | 2-44 |
| No. and Yards Interception Returns | 1-0 | 0-0 |
| PENALTIES Number and Yards | 4-28 | 6-65 |
| FUMBLES Number and Lost | 2-0 | 0-0 |
| TOUCHDOWNS | 3 | 3 |
| Rushing | 1 | 0 |
| Passing | 2 | 3 |
| EXTRA POINTS Made-Attempts | 3-3 | 3-3 |
| Kicking Made-Attempts | 3-3 | 3-3 |
| FIELD GOALS Made-Attempts | 2-2 | 3-3 |
| RED ZONE EFFICIENCY | 3-4-75% | 3-6-50% |
| GOAL TO GO EFFICIENCY | 3-3-100% | 1-1-100% |
| SAFETIES | 0 | 0 |
| FINAL SCORE | 27 | 30 |
| TIME OF POSSESSION | 28:02 | 31:58 |

10/11/2015 at MetLife Stadium

Ball Possession And Drive Chart

| # | Time Recd | Time Lost | | How Ball Obtained | Drive Began | # Play | Yds Gain | Yds Pen | Net Yds | 1st Down | Last Scrm | How Given Up |
|----|--------------|--------------|------|----------------------|----------------|-----------|-------------|------------|------------|-------------|--------------|-----------------|
| 1 | 15:00 | 11:19 | 3:41 | Kickoff | SF 20 | 8 | 55 | 0 | 55 | 2 | NYG 25 | Field Goal |
| 2 | 6:22 | 3:02 | | Kickoff | SF 19 | 6 | 11 | 0 | 11 | 1 | SF 30 | Punt |
| 3 | 12:15 | 8:02 | | Kickoff | SF 20 | 6 | 13 | 0 | 13 | 1 | SF 33 | Punt |
| 4 | 3:57 | 1:01 | 2:56 | Kickoff | SF 20 | 11 | 71 | 5 | 76 | 4 | * NYG 4 | Field Goal |
| 5 | 0:05 | 0:00 | 0:05 | Interception | SF 20 | 1 | -1 | 0 | -1 | 0 | SF 20 | End of Half |
| 6 | 12:56 | 8:00 | 4:56 | Punt | SF 12 | 10 | 88 | 0 | 88 | 4 | * NYG 3 | Touchdown |
| 7 | 5:51 | 4:30 | 1:21 | Punt | SF 34 | 3 | 4 | -10 | -6 | 0 | SF 28 | Punt |
| 8 | 1:14 | 11:49 | 4:25 | Kickoff | SF 20 | 11 | 52 | 28 | 80 | 5 | * NYG 5 | Touchdown |
| 9 | 4:29 | 1:45 | 2:44 | Kickoff | SF 20 | 7 | 78 | 2 | 80 | 5 | * NYG 2 | Touchdown |
| 10 | 0:21 | 0:00 | 0:21 | Kickoff | SF 22 | 3 | 9 | 0 | 9 | 0 | SF 19 | End of Game |

(207) Average SF 21

| Ne | New York Giants | | | | | | | | | | | |
|----|-----------------|--------------|------|----------------------|----------------|-----------|-------------|------------|------------|-------------|--------------|-----------------|
| # | Time Recd | Time Lost | | How Ball Obtained | Drive Began | # Play | Yds Gain | Yds Pen | Net Yds | 1st Down | Last Scrm | How Given Up |
| 1 | 11:19 | 6:22 | | Kickoff | NYG 20 | 9 | 76 | 0 | 76 | 2 | * SF 4 | Field Goal |
| 2 | 3:02 | 12:15 | | Punt | NYG 19 | 14 | 76 | 5 | 81 | 6 | * SF 2 | Touchdown |
| 3 | 8:02 | 3:57 | 4:05 | Punt | NYG 34 | 10 | 43 | 0 | 43 | 3 | SF 23 | Field Goal |
| 4 | 1:01 | 0:05 | 0:56 | Kickoff | NYG 20 | 7 | 66 | 0 | 66 | 4 | * SF 14 | Interception |
| 5 | 15:00 | 12:56 | 2:04 | Kickoff | NYG 20 | 5 | 28 | 5 | 33 | 1 | SF 47 | Punt |
| 6 | 8:00 | 5:51 | 2:09 | Kickoff | NYG 20 | 4 | 17 | -10 | 7 | 0 | NYG 27 | Punt |
| 7 | 4:30 | 1:14 | | Punt | NYG 39 | 7 | 61 | 0 | 61 | 4 | * SF 17 | Touchdown |
| 8 | 11:49 | 4:29 | | Kickoff | NYG 21 | 14 | 84 | -10 | 74 | 4 | * SF 5 | Field Goal |
| 9 | 1:45 | 0:21 | 1:24 | Kickoff | NYG 18 | 8 | 74 | 8 | 82 | 6 | * SF 12 | Touchdown |

(211) Average NYG 23

* inside opponent's 20

| Time of | Possession by Quarter | 1st | 2nd | 3rd | 4th | ОТ | Total |
|---------|-----------------------|----------|---------|------|---------------|--------|-------|
| Visitor | San Francisco 49ers | 7:01 | 7:14 | 7:31 | 6:16 | | 28:02 |
| Home | New York Giants | 7:59 | 7:46 | 7:29 | 8:44 | | 31:58 |
| Kickoff | Drive NoStart Average | 49ers: 7 | - SF 20 | | Giants: 6 - I | NYG 20 | |

10/11/2015 at MetLife Stadium

Final Defensive Statistics

| San Francisco 49ers | | | R | egular | Defens | ive Pl | ays | | | | | S | pecial ⁻ | Гeam | S | | | Misc | | |
|---------------------|-----|-----|------|--------|--------|--------|-----|----|----|----|----|-----|---------------------|------|----|----|-----|------|----|----|
| | TKL | AST | СОМВ | SK | / YDS | TFL | Q | IN | PD | FF | FR | TKL | AST | FF | FR | BL | TKL | AST | FF | FR |
| N.Bowman | 13 | 3 | 16 | 0 | 0 | 0 | 0 | 0 | 0 | 0 | 0 | 0 | 0 | 0 | 0 | 0 | 0 | 0 | 0 | C |
| M.Wilhoite | 11 | 5 | 16 | 0 | 0 | 1 | 0 | 0 | 0 | 0 | 0 | 0 | 0 | 0 | 0 | 0 | 0 | 0 | 0 | C |
| A.Bethea | 6 | 4 | 10 | 0 | 0 | 1 | 0 | 0 | 1 | 0 | 0 | 0 | 0 | 0 | 0 | 0 | 0 | 0 | 0 | C |
| J.Ward | 7 | 1 | 8 | 0 | 0 | 0 | 0 | 0 | 0 | 0 | 0 | 0 | 0 | 0 | 0 | 0 | 0 | 0 | 0 | C |
| T.Brock | 6 | 2 | 8 | 0 | 0 | 0 | 0 | 1 | 1 | 0 | 0 | 0 | 0 | 0 | 0 | 0 | 0 | 0 | 0 | C |
| Q.Dial | 1 | 5 | 6 | 0 | 0 | 0 | 0 | 0 | 0 | 0 | 0 | 0 | 0 | 0 | 0 | 0 | 0 | 0 | 0 | C |
| G.Dorsey | 4 | 0 | 4 | 0 | 0 | 0 | 1 | 0 | 0 | 0 | 0 | 0 | 0 | 0 | 0 | 0 | 0 | 0 | 0 | C |
| K.Acker | 3 | 1 | 4 | 0 | 0 | 0 | 0 | 0 | 1 | 0 | 0 | 0 | 0 | 0 | 0 | 0 | 0 | 0 | 0 | C |
| J.Tartt | 3 | 1 | 4 | 0 | 0 | 0 | 0 | 0 | 0 | 0 | 0 | 0 | 0 | 0 | 0 | 0 | 0 | 0 | 0 | C |
| I.Williams | 2 | 2 | 4 | 0 | 0 | 0 | 0 | 0 | 0 | 0 | 0 | 0 | 0 | 0 | 0 | 0 | 0 | 0 | 0 | C |
| E.Reid | 2 | 1 | 3 | 0 | 0 | 0 | 0 | 0 | 0 | 0 | 0 | 0 | 0 | 0 | 0 | 0 | 0 | 0 | 0 | C |
| A.Lynch | 1 | 0 | 1 | 0 | 0 | 1 | 5 | 0 | 0 | 0 | 0 | 0 | 0 | 0 | 0 | 0 | 0 | 0 | 0 | C |
| C.Carradine | 0 | 1 | 1 | 0 | 0 | 0 | 0 | 0 | 0 | 0 | 0 | 0 | 0 | 0 | 0 | 0 | 0 | 0 | 0 | C |
| T.Jerod-Eddie | 0 | 0 | 0 | 0 | 0 | 0 | 1 | 0 | 0 | 0 | 0 | 0 | 0 | 0 | 0 | 0 | 0 | 0 | 0 | C |
| V.McDonald | 0 | 0 | 0 | 0 | 0 | 0 | 0 | 0 | 0 | 0 | 0 | 1 | 0 | 0 | 0 | 0 | 0 | 0 | 0 | C |
| S.Skov | 0 | 0 | 0 | 0 | 0 | 0 | 0 | 0 | 0 | 0 | 0 | 1 | 0 | 0 | 0 | 0 | 0 | 0 | 0 | C |
| D.Johnson | 0 | 0 | 0 | 0 | 0 | 0 | 0 | 0 | 0 | 0 | 0 | 1 | 0 | 0 | 0 | 0 | 0 | 0 | 0 | C |
| L.McCray | 0 | 0 | 0 | 0 | 0 | 0 | 0 | 0 | 0 | 0 | 0 | 1 | 0 | 0 | 0 | 0 | 0 | 0 | 0 | C |
| B.Miller | 0 | 0 | 0 | 0 | 0 | 0 | 0 | 0 | 0 | 0 | 0 | 1 | 0 | 0 | 0 | 0 | 0 | 0 | 0 | C |
| N.Bellore | 0 | 0 | 0 | 0 | 0 | 0 | 0 | 0 | 0 | 0 | 0 | 0 | 2 | 0 | 0 | 0 | 0 | 0 | 0 | C |
| C.Kaepernick | 0 | 0 | 0 | 0 | 0 | 0 | 0 | 0 | 0 | 0 | 0 | 0 | 0 | 0 | 0 | 0 | 0 | 0 | 0 | 1 |
| Total | 59 | 26 | 85 | 0 | 0 | 3 | 7 | 1 | 3 | 0 | 0 | 5 | 2 | 0 | 0 | 0 | 0 | 0 | 0 | 1 |

TKL = Tackle AST = Assist COMB = Combined QH=QB Hit IN = Interception PD = Pass Defense FF = Forced Fumble FR = Fumble Recovery

| New York Giants | | | R | egular | Defens | ive Pla | ays | | | | | S | pecial [·] | Team | s | | | Misc | | |
|---------------------|-----|-----|------|--------|--------|---------|-----|----|----|----|----|-----|---------------------|------|----|----|-----|------|----|----|
| | TKL | AST | СОМВ | SK | / YDS | TFL | QH | IN | PD | FF | FR | TKL | AST | FF | FR | BL | TKL | AST | FF | FR |
| U.Unga | 7 | 0 | 7 | 0 | 0 | 2 | 0 | 0 | 0 | 0 | 0 | 0 | 0 | 0 | 0 | 0 | 0 | 0 | 0 | 0 |
| L.Collins | 6 | 0 | 6 | 0 | 0 | 0 | 0 | 0 | 1 | 0 | 0 | 0 | 0 | 0 | 0 | 0 | 0 | 0 | 0 | 0 |
| P.Amukamara | 5 | 1 | 6 | 0 | 0 | 0 | 0 | 0 | 1 | 0 | 0 | 0 | 0 | 0 | 0 | 0 | 0 | 0 | 0 | 0 |
| D.Rodgers-Cromartie | 4 | 2 | 6 | 0 | 0 | 0 | 0 | 0 | 1 | 1 | 0 | 0 | 0 | 0 | 0 | 0 | 0 | 0 | 0 | 0 |
| B.Meriweather | 4 | 2 | 6 | 0 | 0 | 0 | 0 | 0 | 0 | 0 | 0 | 0 | 0 | 0 | 0 | 0 | 0 | 0 | 0 | 0 |
| M.Herzlich | 4 | 1 | 5 | 0 | 0 | 1 | 0 | 0 | 0 | 0 | 0 | 0 | 1 | 0 | 0 | 0 | 0 | 0 | 0 | 0 |
| K.Wynn | 1 | 3 | 4 | 0 | 0 | 1 | 1 | 0 | 0 | 0 | 0 | 0 | 0 | 0 | 0 | 0 | 0 | 0 | 0 | 0 |
| D.Moore | 3 | 0 | 3 | 2 | 6 | 1 | 1 | 0 | 0 | 1 | 0 | 1 | 0 | 0 | 0 | 0 | 0 | 0 | 0 | 0 |
| T.Wade | 2 | 1 | 3 | 0 | 0 | 0 | 0 | 0 | 1 | 0 | 0 | 0 | 0 | 0 | 0 | 0 | 0 | 0 | 0 | 0 |
| J.Hankins | 2 | 1 | 3 | 0 | 0 | 1 | 0 | 0 | 0 | 0 | 0 | 0 | 0 | 0 | 0 | 0 | 0 | 0 | 0 | 0 |
| J.Bromley | 1 | 2 | 3 | 0 | 0 | 0 | 0 | 0 | 0 | 0 | 0 | 0 | 0 | 0 | 0 | 0 | 0 | 0 | 0 | 0 |
| J.Thomas | 2 | 0 | 2 | 0 | 0 | 0 | 0 | 0 | 0 | 0 | 0 | 0 | 0 | 0 | 0 | 0 | 0 | 0 | 0 | 0 |
| T.McBride | 2 | 0 | 2 | 0 | 0 | 0 | 0 | 0 | 0 | 0 | 0 | 0 | 0 | 0 | 0 | 0 | 0 | 0 | 0 | 0 |
| C.Dahl | 2 | 0 | 2 | 0 | 0 | 0 | 0 | 0 | 0 | 0 | 0 | 0 | 0 | 0 | 0 | 0 | 0 | 0 | 0 | 0 |
| C.Jenkins | 1 | 1 | 2 | 0 | 0 | 0 | 0 | 0 | 0 | 0 | 0 | 0 | 0 | 0 | 0 | 0 | 0 | 0 | 0 | 0 |
| M.Kuhn | 1 | 1 | 2 | 0 | 0 | 0 | 0 | 0 | 0 | 0 | 0 | 0 | 0 | 0 | 0 | 0 | 0 | 0 | 0 | 0 |
| J.Brinkley | 1 | 0 | 1 | 0 | 0 | 0 | 0 | 0 | 0 | 0 | 0 | 1 | 0 | 0 | 0 | 0 | 0 | 0 | 0 | 0 |
| O.Odighizuwa | 1 | 0 | 1 | 0 | 0 | 0 | 0 | 0 | 0 | 0 | 0 | 0 | 0 | 0 | 0 | 0 | 0 | 0 | 0 | 0 |
| G.Davis | 0 | 0 | 0 | 0 | 0 | 0 | 0 | 0 | 0 | 0 | 0 | 0 | 1 | 0 | 0 | 0 | 0 | 0 | 0 | 0 |
| Total | 49 | 15 | 64 | 2 | 6 | 6 | 2 | 0 | 4 | 2 | 0 | 2 | 2 | 0 | 0 | 0 | 0 | 0 | 0 | 0 |

First Half Summary

| A.Bethea Total | | | | 2 8 | 5 27 | 0 | ((| | 1 0 2 0 | 0 | | 0 | 0 0 | 0 | | 0 0 D 0 | 0 | 0 | 0 | 0 | 0 | 0 |
|---------------------------|-------------|---------|-------------|------------|----------------------------|--------|--------|--------|------------|------------|-----------|-------|--------|--------|---------|----------------------------|--------|-------|-----|--------|--------|------------|
| | | | | | | | | | | | | | | | | | | | | | | |
| T.Brock | | | 5 | 0 | 5 | 0 | (|) | 0 0 | 1 | 1 | 0 | 0 | 0 | (| 0 0 | 0 | 0 | 0 | 0 | 0 | 0 |
| M.Wilhoite | | | | 3 | 7 | 0 | (| | 1 0 | 0 | | 0 | 0 | 0 | | 0 0 | 0 | 0 | 0 | 0 | 0 | 0 |
| N.Bowman | | | | 3 | 10 | 0 | (| | 0 0 | 0 | | 0 | 0 | 0 | | 0 0 | 0 | 0 | 0 | 0 | 0 | 0 |
| | | TH | | т сог | | | | 5 TFL | - | IN | | FF | FR | TKL | AST | | FR | BLT | | AST | FF | FR |
| San Franciso | co 49ers | | | | Regu | lar D | efen | sive F | Plays | | | | | Spe | cial T | eams | | | l | Misc | | |
| Total | | | 17 | 12 | 118 | 9.8 | 8 | 30 | 0 | רו | Fotal | | | | | 28 | 21 | 227 | 10 | .8 | 49 | 1 |
| Q.Patton | | | 2 | 1 | 2 | 2.0 | 0 | 2 | 0 |) | | | | | | | | | | | | |
| C.Hyde | | | 2 | 1 | 4 | 4.(| 0 | 4 | 0 | F | R.Jenning | gs | | | | 1 | 1 | 6 | 6 | .0 | 6 | C |
| G.Celek | | | 2 | 1 | 6 | 6.0 | 0 | 6 | 0 | L | Donnel | I | | | | 4 | 3 | 13 | 4 | .3 | 5 | C |
| T.Smith | | | 1 | 1 | 17 | 17.0 | 0 | 17 | 0 | 5 | S.Vereen | | | | | 3 | 3 | 18 | 6 | .0 | 12 | 1 |
| B.Miller | | | 1 | 1 | 19 | 19.0 | 0 | 19 | 0 | F | R.Randle | | | | | 4 | 3 | 27 | 9 | .0 | 16 | C |
| V.McDonald | | | 2 | 2 | 9 | 4. | 5 | 6 | 0 | |).Harris | | | | | 5 | 3 | 30 | 10 | .0 | 18 | C |
| B.Ellington | | | 2 | 2 | 39 | 19. | | 30 | 0 | | N.Tye | | | | | 3 | 3 | 44 | 14 | | 18 | C |
| A.Boldin | | | 5 | 3 | 22 | 7. | 3 | 9 | 0 | 0 | D.Beckha | am J | Jr. | | | 8 | 5 | 89 | 17 | .8 | 49 | C |
| PASS RECE | IVING | | TAR | REC | YDS | AVC | G | LG | TD | F | PASS RI | ECE | IVING | ì | | TAR | REC | YDS | AV | G | LG | TD |
| Total | | 17 | 12 | 118 | 1/3 | 0 | 30 | 0 | 89.8 | ٦ | Fotal | | | | 28 | 21 | 227 | 0/0 | 1 | 49 | 1 | 95.4 |
| C.Kaepernick | (| 17 | 12 | 118 | 1/3 | 0 | 30 | 0 | 89.8 | E | .Mannin | ıg | | | 28 | 21 | 227 | 0/0 | 1 | 49 | 1 | 95.4 |
| PASSING | | ATT | СМР | YDS | SK/YD | TD | LG | IN | RT | F | PASSIN | G | | | ATT | СМР | YDS | SK/YD | TD | LG | IN | RT |
| Total | | | | 12 | 34 | 2.8 | 8 | 15 | 0 | ר | Fotal | | | | | | 10 | 34 | 3 | .4 | 10 | C |
| , R.Bush | | | | 1 | -1 | -1.0 | | -1 | 0 | A | A.William | าร | | | | | 3 | 0 | 0 | .0 | 2 | C |
| C.Hyde | | | | 8 | 12 | 1. | | 7 | 0 | | S.Vereen | • | | | | | 2 | 12 | 6 | .0 | 10 | C |
| C.Kaepernick | ζ | | | 3 | 23 | 7. | 7 | 15 | 0 | | R.Jenning | gs | | | | | 5 | 22 | 4 | | 7 | C |
| RUSHING | | | | ATT | YDS | AVC | 3 | LG | TD | F | RUSHIN | IG | | | | | ATT | YDS | AV | G | LG | TD |
| | | Sa | n Franci | isco 49 | ers | | | | | | | | | | Nev | w York | Giant | s | | | | |
| Average Driv | • | | | | | | | | | | | | | | | SF 2 | 0 | | | | NYG | 23 |
| Red Zone Eff | | | | | | | | | | | | | | | | 0-1-09 | | | | 1 | -3-33 | |
| Fumbles-Nur | | | | | | | | | | | | | | | | 1 - | | | | | | - 0 |
| Penalties-Nu | | - | | | | | | | | | | | | | | 2 - 4 5. 1 - | | | | | 2 - | |
| Pass Attemp Punts-Numb | | | au inter | cepteo | 1 | | | | | | | | | | 17 | 7 - 12 - 2 - 45. | | | | 28 | - 21 | - 1 - 0 |
| | hrown-yard | | | | | | | | | | | | | | 47 | -1 7 12 | | | | 20 | | 0-0 |
| | ′ards Passi | - | ha we in th | . 1 | _ | | | | | | | | | | | 11 | | | | | | 227 |
| NET YARDS | | | | | | | | | | | | | | | | 11 | | | | | | 227 |
| NET YARDS | | | | | | | | | | | | | | | | 3 | | | | | | 34 |
| Total Of | fensive Pla | ays | | | | | | | | | | | | | | 3 | 0 | | | | | 38 |
| TOTAL NET | YARDS | | | | | | | | | | | | | | | 14 | 9 | | | | 2 | 261 |
| THIRD DOWI | | - | 5-9. | | | | | | | | | | | | | 3-7-439 | | | | | 5-7-7 | |
| | wns Rushi | ng-Pass | ina-bv P | enaltv | | | | | | | | | | | | 3 - 4 - | | | | 3 | - 12 | |
| TOTAL FIRS | | | | | | | | | | | | | | San Fi | ranciso | co 49er | s 8 | | Ne | w Yor | | nts 15 |
| 19613 | 2 | 1.01 | 1.00005 | UI 22 Y | | 001 (1 | | , 2.50 |) | | | | | C | ron el- | | | | N . | | _ | |
| Giants 49ers | 2 2 | | | | . Field Goa /d. Field G | • | | |) | | | | | | | | | | | | 3 6 | 13 13 |
| Giants | 2 | | | | pass fror | | | | rown | KICK) |) (14-81, | , 5:4 | +/) | | | | | | | | 3 | 10 |
| Giants | 1 | | | | . Field Goa | | | | | 1.2 1.5 | (14.04 | - | 47) | | | | | | | | 3 | 3 |
| 49ers | 1 | | | | /d. Field G | • | | | | | | | | | | | | | | | 3 | 0 |
| Team | Qtr | | - | - | tion (Ext | | - | - | e Info |)) | | | | | | | | | | Visito | r H | lome |
| | | | | | | | | | | | Plays — | | | | | | | | | | | |
| Giants | | | 3 | 10 = 1 | 3 | | | (| Giants | | | | | 15:45 | | | | | | | | |
| 49ers | | | 3 | 3 = 6 | | | | 4 | 19ers | | | | | 14:15 | | | | | | | | |
| | | PI | ERIOD S | CORES | | | | | | | | | TIME | OF POS | SESSI | ION | | | | | | |

10/11/2015 at MetLife Stadium

First Half Summary

| New York Giants | | | R | egular | Defens | ive Pla | ays | | | | | S | Special [·] | Team | IS | | | Misc | | |
|---------------------|-----|-----|------|--------|--------|---------|-----|----|----|----|----|-----|----------------------|------|----|----|-----|------|----|----|
| | TKL | AST | СОМВ | SK | / YDS | TFL | QН | IN | PD | FF | FR | TKL | AST | FF | FR | BL | TKL | AST | FF | FR |
| U.Unga | 6 | 0 | 6 | 0 | 0 | 2 | 0 | 0 | 0 | 0 | 0 | 0 | 0 | 0 | 0 | 0 | 0 | 0 | 0 | 0 |
| D.Rodgers-Cromartie | 3 | 1 | 4 | 0 | 0 | 0 | 0 | 0 | 1 | 1 | 0 | 0 | 0 | 0 | 0 | 0 | 0 | 0 | 0 | 0 |
| L.Collins | 3 | 0 | 3 | 0 | 0 | 0 | 0 | 0 | 0 | 0 | 0 | 0 | 0 | 0 | 0 | 0 | 0 | 0 | 0 | 0 |
| T.McBride | 2 | 0 | 2 | 0 | 0 | 0 | 0 | 0 | 0 | 0 | 0 | 0 | 0 | 0 | 0 | 0 | 0 | 0 | 0 | 0 |
| Total | 14 | 1 | 15 | 0 | 0 | 2 | 0 | 0 | 1 | 1 | 0 | 0 | 0 | 0 | 0 | 0 | 0 | 0 | 0 | 0 |

Play By Play

First Quarter

R3

SF wins toss, elects to Receive, and NYG elects to defend the North goal.

J.Brown kicks 65 yards from NYG 35 to end zone, Touchback.

San Francisco 49ers at 15:00

| | SF 3 NYG 0, 8 plays, 55 yards, 3:41 drive, 3:41 elapsed |] |
|--------------------|--|----|
| 4-4-NYG 25 | (11:25) P.Dawson 43 yard field goal is GOOD, Center-K.Nelson, Holder-B.Pinion. | _ |
| 3-3-NYG 24 | (12:07) R.Bush right tackle to NYG 25 for -1 yards (U.Unga, J.Bromley). | |
| 2-3-NYG 24 | (12:47) C.Hyde up the middle to NYG 24 for no gain (J.Hankins, M.Herzlich). | |
| <u>1-10-NYG 31</u> | (13:04) C.Hyde left end pushed ob at NYG 24 for 7 yards (J.Thomas). NYG-J.Beason was injured during the play. | |
| 2-1-NYG 36 | (13:29) C.Hyde left end pushed ob at NYG 31 for 5 yards (B.Meriweather). | R2 |
| <u>1-10-NYG 45</u> | (13:50) (Shotgun) C.Kaepernick pass short right to B.Ellington pushed ob at NYG 36 for 9 yards (B.Meriweather, D.Rodgers-Cromartie). | |
| 2-5-SF 25 | (14:27) (Shotgun) C.Kaepernick pass short left to B.Ellington to NYG 45 for 30 yards (D.Rodgers-Cromartie). | P1 |
| 1-10-SF 20 | (15:00) C.Hyde right guard to SF 25 for 5 yards (L.Collins, J.Hankins). | |
| | | |

B.Pinion kicks 65 yards from SF 35 to end zone, Touchback.

New York Giants at 11:19

San Francisco 49ers

New York Giants

| | SF 3 NYG 3, 9 plays, 76 yards, 4:57 drive, 8:38 elapsed | |
|--------------------|--|----|
| 4-2-SF 4 | (6:29) J.Brown 22 yard field goal is GOOD, Center-Z.DeOssie, Holder-B.Wing. | |
| 3-1-SF 3 | (7:08) A.Williams right guard to SF 4 for -1 yards (M.Wilhoite, I.Williams). | |
| 2-4-SF 6 | (7:47) (No Huddle) R.Jennings right guard to SF 3 for 3 yards (N.Bowman, A.Bethea). | |
| <u>1-10-SF 12</u> | (8:18) (No Huddle) E.Manning pass short left to D.Harris to SF 6 for 6 yards (J.Ward). | |
| 2-3-NYG 39 | (8:58) (No Huddle) E.Manning pass deep right to O.Beckham Jr. to SF 12 for 49 yards (K.Acker). | P2 |
| <u>1-10-NYG 32</u> | (9:27) (No Huddle, Shotgun) R.Jennings up the middle to NYG 39 for 7 yards (T.Brock, N.Bowman). | |
| 3-1-NYG 29 | (9:57) (No Huddle, Shotgun) R.Jennings left tackle to NYG 32 for 3 yards (M.Wilhoite, Q.Dial). | R1 |
| 2-7-NYG 23 | (10:45) (No Huddle, Shotgun) E.Manning pass short middle to R.Jennings to NYG 29 for 6 yards (M.Wilhoite, Q.Dial). | |
| 1-10-NYG 20 | (11:19) R.Jennings left guard to NYG 23 for 3 yards (N.Bowman). | |
| | | |

J.Brown kicks 68 yards from NYG 35 to SF -3. B.Ellington to SF 19 for 22 yards (D.Moore, G.Davis).

3

3

7:01

7:59

2 1

1 3

| San Francisco 49ers | San Francisco 49ers at 6:22, (1st play from scrimmage 6:18) | | | | | | | | | | | |
|---------------------|--|--|--|--|--|--|--|--|--|--|--|--|
| 1-10-SF 19 | (6:18) C.Hyde left guard to SF 18 for -1 yards (U.Unga, C.Jenkins). | | | | | | | | | | | |
| 2-11-SF 18 | (5:40) C.Kaepernick pass short left to C.Hyde pushed ob at SF 22 for 4 yards (J.Thomas). | | | | | | | | | | | |
| 3-7-SF 22 | (5:07) (Shotgun) C.Kaepernick scrambles left end ran ob at SF 31 for 9 yards (T.McBride). | | | | | | | | | | | |
| <u>1-10-SF 31</u> | (4:38) C.Kaepernick pass incomplete short left to G.Celek [K.Wynn]. | | | | | | | | | | | |
| 2-10-SF 31 | (4:27) C.Hyde left guard to SF 33 for 2 yards (J.Bromley, M.Kuhn). | | | | | | | | | | | |
| 3-8-SF 33 | (3:44) (Shotgun) C.Kaepernick sacked at SF 30 for -3 yards (D.Moore). | | | | | | | | | | | |
| 4-11-SF 30 | (3:16) B.Pinion punts 50 yards to NYG 20, Center-K.Nelson. D.Harris to NYG 29 for 9 yards (V.McDonald, N.Bellore). | | | | | | | | | | | |
| | PENALTY on NYG-G.Davis, Illegal Block Above the Waist, 10 yards, enforced at NYG 29. | | | | | | | | | | | |
| New York Giants a | t 3:02 | | | | | | | | | | | |

1-10-NYG 19 (3:02) E.Manning pass short right to L.Donnell to NYG 23 for 4 yards (N.Bowman). 2-6-NYG 23 (2:35) (No Huddle, Shotgun) A.Williams up the middle to NYG 25 for 2 yards (I.Williams, N.Bowman). 3-4-NYG 25 (2:02) (No Huddle, Shotgun) E.Manning pass short middle to L.Donnell to NYG 30 for 5 yards (N.Bowman, K.Acker). P3 1-10-NYG 30 (1:31) (No Huddle) S.Vereen left tackle to NYG 32 for 2 yards (G.Dorsey, Q.Dial). 2-8-NYG 32 (:58) (No Huddle, Shotgun) E.Manning pass short middle to W.Tye to NYG 44 for 12 yards (T.Brock, M.Wilhoite) [G.Dorsey]. P4 1-10-NYG 44 (:25) (No Huddle, Shotgun) E.Manning pass incomplete short left to D.Harris. 2-10-NYG 44 (:19) (No Huddle, Shotgun) E.Manning pass short right to O.Beckham Jr. pushed ob at NYG 42 for -2 yards (A.Lynch). 3-12-NYG 42 (:05) (No Huddle) PENALTY on SF, Defensive 12 On-field, 5 yards, enforced at NYG 42 - No Play. END OF QUARTER Time **First Downs** Efficiencies Poss Score R Р Х Т 3 Down 4 Down

3

1/3

2/3

0

0 4

0/0

0/0

| Play By Play | | /11/2015 |
|----------------------------------|---|----------|
| New York Giants co | | |
| 3-7-NYG 47 | (15:00) (Shotgun) E.Manning pass short middle to O.Beckham Jr. to SF 22 for 31 yards (N.Bowman). | P5 |
| <u>1-10-SF 22</u> | (14:26) (No Huddle, Shotgun) S.Vereen right tackle to SF 12 for 10 yards (T.Brock). | R6 |
| <u>1-10-SF 12</u> | (13:53) (Shotgun) E.Manning pass short left to O.Beckham Jr. pushed ob at SF 11 for 1 yard (J.Ward). | D7 |
| 2-9-SF 11 | (13:29) (No Huddle, Shotgun) E.Manning pass short right to O.Beckham Jr. to SF 1 for 10 yards (T.Brock). | P7 |
| <u>1-1-SF 1</u> | (13:01) (No Huddle) A.Williams right tackle to SF 2 for -1 yards (A.Bethea, N.Bowman). | |
| 2-2-SF 2 | (12:29) (No Huddle, Shotgun) E.Manning pass incomplete short right to L.Donnell. | 00 |
| 3-2-SF 2 | (12:20) (No Huddle, Shotgun) E.Manning pass short right to S.Vereen for 2 yards, TOUCHDOWN. J.Brown extra point is GOOD, Center-Z.DeOssie, Holder-B.Wing. | P8 |
| | SF 3 NYG 10, 14 plays, 81 yards, 1 penalty, 5:47 drive, 2:45 elapsed | _ |
| I Brown kicks 65 va | rds from NYG 35 to end zone, Touchback. | |
| San Francisco 49er | | |
| 1-10-SF 20 | (12:15) (Shotgun) C.Kaepernick pass short middle to A.Boldin to SF 28 for 8 yards (U.Unga). | |
| 2-2-SF 28 | (11:41) C.Hyde right tackle to SF 29 for 1 yard (M.Kuhn). | |
| 3-1-SF 29 | (10:52) (Shotgun) C.Kaepernick pass short left to Q.Patton to SF 31 for 2 yards (U.Unga). | P4 |
| <u>1-10-SF 31</u> | (10:14) C.Hyde right end to SF 24 for -7 yards (M.Herzlich, K.Wynn). | |
| 2-17-SF 24 | (9:33) (Shotgun) C.Kaepernick pass short right to V.McDonald to SF 27 for 3 yards (L.Collins). | |
| 3-14-SF 27 | (8:50) (Shotgun) C.Kaepernick pass short left to G.Celek to SF 33 for 6 yards (U.Unga). | |
| 4-8-SF 33 | (8:17) B.Pinion punts 41 yards to NYG 26, Center-K.Nelson. D.Harris to NYG 34 for 8 yards (S.Skov, N.Bellore). | |
| New York Giants a | | |
| 1-10-NYG 34 | (8:02) (Shotgun) E.Manning pass short middle to R.Randle to 50 for 16 yards (E.Reid). | Р9 |
| <u>1-10-50</u> | (7:29) (No Huddle, Shotgun) E.Manning pass short right to L.Donnell to SF 46 for 4 yards (M.Wilhoite, A.Bethea). | |
| 2-6-SF 46 | (6:54) (No Huddle) R.Jennings right tackle to SF 40 for 6 yards (N.Bowman, M.Wilhoite). | R10 |
| <u>1-10-SF 40</u> | (6:13) (No Huddle, Shotgun) E.Manning pass incomplete short right to O.Beckham Jr | |
| 2-10-SF 40 | (6:07) (No Huddle, Shotgun) E.Manning pass short left to R.Randle to SF 33 for 7 yards (K.Acker, M.Wilhoite). | |
| 3-3-SF 33 | (5:24) (No Huddle, Shotgun) E.Manning pass short left to R.Randle to SF 29 for 4 yards (K.Acker). | P11 |
| <u>1-10-SF 29</u> | (4:50) (No Huddle, Shotgun) E.Manning pass incomplete short left to R.Randle. | |
| 2-10-SF 29 | (4:44) (No Huddle, Shotgun) E.Manning pass short right to D.Harris to SF 23 for 6 yards (J.Ward). | |
| 3-4-SF 23 | (4:10) (No Huddle, Shotgun) E.Manning pass incomplete short middle to D.Harris [A.Lynch]. | |
| 4-4-SF 23 | (4:02) J.Brown 41 yard field goal is GOOD, Center-Z.DeOssie, Holder-B.Wing. | |
| | SF 3 NYG 13, 10 plays, 43 yards, 4:05 drive, 11:03 elapsed | |
| J.Brown kicks 65 ya | rds from NYG 35 to end zone, Touchback. | |
| San Francisco 49er | s at 3:57 | |
| 1-10-SF 20 | (3:57) C.Kaepernick pass short right to A.Boldin to SF 25 for 5 yards (D.Rodgers-Cromartie). | |
| 2-5-SF 25 | (3:25) C.Kaepernick pass short right to B.Miller pushed ob at SF 44 for 19 yards (U.Unga). | P5 |
| <u>1-10-SF 44</u> | (2:59) (Shotgun) C.Kaepernick pass incomplete deep left to T.Smith. | |
| | PENALTY on NYG-P.Amukamara, Defensive Holding, 5 yards, enforced at SF 44 - No Play. | X6 |
| <u>1-10-SF 49</u> | (2:52) C.Kaepernick pass incomplete short right to C.Hyde. | |
| 2-10-SF 49 | (2:43) (Shotgun) C.Kaepernick pass short right to T.Smith to NYG 34 for 17 yards (L.Collins). | P7 |
| <u>1-10-NYG 34</u> | (2:13) (Shotgun) C.Kaepernick pass short left to V.McDonald to NYG 28 for 6 yards (T.McBride). | |
| Two-Minute Warnin | ıg | |
| 2-4-NYG 28 | (2:00) (Shotgun) C.Kaepernick pass incomplete short right to Q.Patton (D.Rodgers-Cromartie). | |
| 3-4-NYG 28 <u>1-10-NYG 13</u> | (1:56) (Shotgun) C.Kaepernick scrambles up the middle to NYG 20 for 8 yards (D.Rodgers-Cromartie). FUMBLES (D.Rodgers-Cromartie), and recovers at NYG 13. C.Kaepernick to NYG 13 for no gain (D.Moore). Officially, C.Kaepernick, a rush for 15 yards. (1:22) C.Kaepernick pass incomplete short right to A.Boldin. | R8 |
| 2-10-NYG 13 | (1:16) C.Kaepernick pass short right to A.Boldin ran ob at NYG 4 for 9 yards (P.Amukamara). | |
| 2-10-INTO 15 3-1-NYG 4 | (1:10) C.Kaepernick pass incomplete short right to A.Boldin (P.Amukamara). | |
| 4-1-NYG 4 | (1:05) P.Dawson 22 yard field goal is GOOD, Center-K.Nelson, Holder-B.Pinion. | |
| 111107 | | _ |

SF 6 NYG 13, 11 plays, 76 yards, 1 penalty, 2:56 drive, 13:59 elapsed

B.Pinion kicks 65 yards from SF 35 to end zone, Touchback.

| 1-10-NYG 20 | (1:01) (Shotgun) E.Manning pass short right to S.Vereen pushed ob at NYG 24 for 4 yards (J.Ward). | |
|--------------------|--|-----|
| 2-6-NYG 24 | (:43) (No Huddle, Shotgun) E.Manning pass short middle to S.Vereen to NYG 36 for 12 yards (A.Bethea). | P12 |
| <u>1-10-NYG 36</u> | (:33) (No Huddle, Shotgun) E.Manning pass incomplete short left to O.Beckham Jr | |
| 2-10-NYG 36 | (:31) (No Huddle, Shotgun) E.Manning pass short right to W.Tye to 50 for 14 yards (T.Brock, J.Tartt). | P13 |
| | Timeout #1 by NYG at 00:24. | |
| <u>1-10-50</u> | (:24) (Shotgun) E.Manning pass short middle to W.Tye to SF 32 for 18 yards (A.Bethea). | P14 |
| | Timeout #2 by NYG at 00:18. | |
| <u>1-10-SF 32</u> | (:18) (Shotgun) E.Manning pass short left to D.Harris to SF 14 for 18 yards (N.Bowman). | P15 |
| | Timeout #3 by NYG at 00:11. | |
| | Timeout #1 by SF at 00:11. | |
| <u>1-10-SF 14</u> | (:11) (Shotgun) E.Manning pass deep right intended for O.Beckham Jr. INTERCEPTED by T.Brock at SF -6. Touchback. | |
| | | |

San Francisco 49ers at 0:05

1-10-SF 20 (:05) C.Kaepernick kneels to SF 19 for -1 yards.

| END OF QUARTER | | Time | F | 'irst D | owns | | Effici | encies |
|---------------------|-------|------|---|---------|------|----|--------|--------|
| | Score | Poss | R | Р | Х | Т | 3 Down | 4 Down |
| San Francisco 49ers | 6 | 7:14 | 1 | 3 | 1 | 5 | 2/4 | 0/0 |
| New York Giants | 13 | 7:46 | 2 | 9 | 0 | 11 | 3/4 | 0/0 |

Third Quarter

10/11/2015

NYG elects to Receive, and SF elects to defend the South goal.

B.Pinion kicks 65 yards from SF 35 to end zone, Touchback.

New York Giants at 15:00

| New TOTE Glants a | | |
|--------------------|--|-----|
| 1-10-NYG 20 | (15:00) (Shotgun) R.Jennings right guard to NYG 22 for 2 yards (I.Williams, Q.Dial). | |
| 2-8-NYG 22 | (14:30) (No Huddle) E.Manning pass deep middle to D.Harris to NYG 46 for 24 yards (E.Reid, A.Bethea). | P16 |
| <u>1-10-NYG 46</u> | (13:47) (No Huddle, Shotgun) R Jennings right guard to NYG 48 for 2 yards (Q.Dial, I.Williams). | |
| 2-8-NYG 48 | (13:15) (No Huddle, Shotgun) E.Manning pass incomplete short left to M.White (A.Bethea). | |
| 3-8-NYG 48 | (13:11) (Shotgun) E.Manning FUMBLES (Aborted) at NYG 40, and recovers at NYG 40. E.Manning pass incomplete short left. | |
| | PENALTY on SF-J.Tartt, Defensive Offside, 5 yards, enforced at NYG 48 - No Play. | |
| 3-3-SF 47 | (13:08) (Shotgun) E.Manning pass incomplete short right to O.Beckham Jr | |
| 4-3-SF 47 | (13:03) B.Wing punts 35 yards to SF 12, Center-Z.DeOssie, fair catch by J.Hayne. | |
| San Francisco 49er | s at 12:56 | |
| 1-10-SF 12 | (12:56) C.Hyde right guard to SF 16 for 4 yards (L.Collins, P.Amukamara). NYG-B.Meriweather was injured during the play. | |
| 2-6-SF 16 | (12:30) C.Kaepernick pass short left to B.Miller to SF 20 for 4 yards (P.Amukamara). | |
| 3-2-SF 20 | (11:52) (Shotgun) C.Kaepernick pass deep right to A.Boldin to NYG 43 for 37 yards (C.Dahl). | Р9 |
| <u>1-10-NYG 43</u> | (11:10) C.Kaepernick pass incomplete deep left to V.McDonald. | |
| 2-10-NYG 43 | (11:01) C.Hyde left end to NYG 21 for 22 yards (P.Amukamara). | R10 |
| <u>1-10-NYG 21</u> | (10:27) C.Hyde left tackle to NYG 12 for 9 yards (P.Amukamara). | |
| 2-1-NYG 12 | (9:52) C.Hyde right end pushed ob at NYG 12 for no gain (M.Herzlich). | |
| 3-1-NYG 12 | (9:16) J.Hayne right tackle to NYG 4 for 8 yards (B.Meriweather, D.Rodgers-Cromartie). | R11 |
| <u>1-4-NYG 4</u> | (8:44) J.Hayne right tackle to NYG 3 for 1 yard (J.Brinkley, K.Wynn). | |
| 2-3-NYG 3 | (8:06) C.Kaepernick pass short right to A.Boldin for 3 yards, TOUCHDOWN. | P12 |
| | P.Dawson extra point is GOOD, Center-K.Nelson, Holder-B.Pinion. | |
| | SF 13 NYG 13, 10 plays, 88 yards, 4:56 drive, 7:00 elapsed | |
| | | |

B.Pinion kicks 65 yards from SF 35 to end zone, Touchback.

New York Giants at 8:00

| | SF 13 NYG 20, 7 plays, 61 yards, 3:16 drive, 13:46 elapsed |] |
|--------------------|--|-----|
| | J.Brown extra point is GOOD, Center-Z.DeOssie, Holder-B.Wing. | |
| <u>1-10-SF 17</u> | (1:27) (No Huddle, Shotgun) E.Manning pass short left to O.Beckham Jr. for 17 yards, TOUCHDOWN [A.Lynch]. | P20 |
| 3-2-SF 26 | (2:01) (No Huddle, Shotgun) E.Manning pass short left to D.Harris to SF 17 for 9 yards (J.Ward) [A.Lynch]. | P19 |
| 2-6-SF 30 | (2:42) (No Huddle, Shotgun) E.Manning pass short middle to W.Tye to SF 26 for 4 yards (N.Bowman, J.Ward). | |
| <u>1-10-SF 34</u> | (3:10) (No Huddle, Shotgun) E.Manning pass short middle to R.Jennings to SF 30 for 4 yards (N.Bowman). | |
| <u>1-10-SF 49</u> | (3:36) E.Manning pass short right to O.Beckham Jr. to SF 34 for 15 yards (M.Wilhoite). | P18 |
| 2-5-NYG 44 | (4:03) (No Huddle, Shotgun) R.Jennings left tackle to SF 49 for 7 yards (M.Wilhoite). | R17 |
| 1-10-NYG 39 | (4:30) (Shotgun) E.Manning pass short left to R.Jennings to NYG 44 for 5 yards (N.Bowman, Q.Dial). | |
| New York Giants a | at 4:30 | |
| 4-16-SF 28 | (4:42) B.Pinion punts 47 yards to NYG 25, Center-K.Nelson. D.Harris to NYG 39 for 14 yards (D.Johnson). | |
| 3-20-SF 24 | (5:13) (Shotgun) C.Kaepernick pass short middle to Q.Patton to SF 28 for 4 yards (T.Wade). QB flips ball forwards to crossing #11. | |
| | PENALTY on SF-A.Boone, Offensive Holding, 10 yards, enforced at SF 34 - No Play. | |
| 3-10-SF 34 | (5:40) (Shotgun) C.Kaepernick pass short right to T.Smith pushed ob at SF 42 for 8 yards (U.Unga, T.Wade). | |
| 2-10-SF 34 | (5:46) C.Kaepernick pass incomplete short left to C.Hyde. | |
| 1-10-SF 34 | (5:51) C.Kaepernick pass incomplete short middle to C.Hyde. | |
| San Francisco 49ei | rs at 5:51 | |
| 4-3-NYG 27 | (6:04) B.Wing punts 55 yards to SF 18, Center-Z.DeOssie. J.Hayne to SF 34 for 16 yards (J.Brinkley, M.Herzlich). | |
| 3-9-NYG 21 | (6:43) (No Huddle, Shotgun) E.Manning pass short left to S.Vereen to NYG 27 for 6 yards (J.Tartt). | |
| 2-14-NYG 16 | (7:19) (No Huddle, Shotgun) E.Manning pass short right to L.Donnell to NYG 21 for 5 yards (M.Wilhoite, A.Bethea). | |
| 1-17-NYG 13 | (7:45) S.Vereen up the middle to NYG 16 for 3 yards (G.Dorsey). | |
| | PENALTY on NYG-M.Newhouse, Offensive Holding, 10 yards, enforced at NYG 23. End around. Officially, a rush for 3 yards. | |
| 1-10-NYG 20 | (8:00) O.Beckham Jr. right end to NYG 28 for 8 yards (M.Wilhoite). | |

SF 13 NYG 20, 7 plays, 61 yards, 3:16 drive, 13:46 elapsed

J.Brown kicks 65 yards from NYG 35 to end zone, Touchback.

San Francisco 49ers at 1:14

1-10-SF 20 (1:14) C.Hyde right guard to SF 20 for no gain (O.Odighizuwa).

2-10-SF 20 (:47) C.Kaepernick pass short right to B.Bell to SF 26 for 6 yards (M.Herzlich).

Timeout #1 by SF at 00:02.

3-4-SF 26 (:02) (Shotgun) C.Kaepernick pass short middle to A.Boldin to SF 33 for 7 yards (C.Dahl).

| END OF QUARTER | | Time | F | irst D | owns | | Efficiencies | | |
|---------------------|-------|------|---|--------|------|---|--------------|--------|--|
| | Score | Poss | R | Р | Х | Т | 3 Down | 4 Down | |
| San Francisco 49ers | 13 | 7:31 | 2 | 3 | 0 | 5 | 3/4 | 0/0 | |
| New York Giants | 20 | 7:29 | 1 | 4 | 0 | 5 | 1/3 | 0/0 | |

Fourth Quarter

P26

| Play By Play | Fourth Quarter | 10/11/2015 |
|---------------------|---|-------------|
| San Francisco 49ers | e continued. | |
| <u>1-10-SF 33</u> | (15:00) C.Hyde right guard to SF 37 for 4 yards (U.Unga, K.Wynn). | |
| 2-6-SF 37 | (14:37) (No Huddle, Shotgun) C.Kaepernick pass incomplete short right to C.Hyde. | |
| 3-6-SF 37 | (14:26) (Shotgun) C.Kaepernick pass short middle to G.Celek to NYG 48 for 15 yards (C.Jenkins). | P14 |
| <u>1-10-NYG 48</u> | (13:55) C.Hyde left guard to NYG 43 for 5 yards (M.Herzlich). | |
| 2-5-NYG 43 | (13:19) C.Kaepernick pass incomplete deep middle to T.Smith (L.Collins). | |
| | PENALTY on NYG-L.Collins, Defensive Pass Interference, 28 yards, enforced at NYG 43 - No Play. | X15 |
| <u>1-10-NYG 15</u> | (13:11) C.Hyde left end pushed ob at NYG 2 for 13 yards (P.Amukamara). | R16 |
| <u>1-2-NYG 2</u> | (12:47) C.Hyde right end to NYG 5 for -3 yards (K.Wynn, B.Meriweather). | |
| 2-5-NYG 5 | (12:00) C.Kaepernick pass incomplete short right to A.Boldin. | |
| 3-5-NYG 5 | (11:53) C.Kaepernick pass short middle to G.Celek for 5 yards, TOUCHDOWN. | P17 |
| | P.Dawson extra point is GOOD, Center-K.Nelson, Holder-B.Pinion. | |
| | SF 20 NYG 20, 11 plays, 80 yards, 1 penalty, 4:25 drive, 3:11 elapsed | |
| B.Pinion kicks 64 y | ards from SF 35 to NYG 1. S. Vereen to NYG 21 for 20 yards (L.McCray). | |
| New York Giants a | at 11:49, (1st play from scrimmage 11:44) | |
| 1-10-NYG 21 | (11:44) (Shotgun) E.Manning pass short middle to L.Donnell to NYG 26 for 5 yards (N.Bowman). | |
| 2-5-NYG 26 | (11:16) (No Huddle) R.Jennings left guard to NYG 30 for 4 yards (G.Dorsey, C.Carradine). | |
| 3-1-NYG 30 | (10:42) (No Huddle, Shotgun) E.Manning pass short right to G.Davis to NYG 46 for 16 yards (A.Bethea, M.Wilhoite). | P21 |
| <u>1-10-NYG 46</u> | (10:12) (No Huddle, Shotgun) E.Manning pass short left to R.Randle to SF 46 for 8 yards (M.Wilhoite). | |
| 2-2-SF 46 | (9:44) (No Huddle) R Jennings right tackle to SF 42 for 4 yards (G.Dorsey, M.Wilhoite). | R22 |
| <u>1-10-SF 42</u> | (9:11) (No Huddle, Shotgun) R.Jennings up the middle to SF 37 for 5 yards (N.Bowman). | |
| 2-5-SF 37 | (8:40) (No Huddle) E.Manning pass short middle to R.Jennings to SF 31 for 6 yards (M.Wilhoite). | P23 |
| <u>1-10-SF 31</u> | (7:58) (No Huddle, Shotgun) E.Manning pass short left to R.Randle to SF 24 for 7 yards (A.Bethea, E.Reid). | |
| 2-3-SF 24 | (7:32) E.Manning pass short middle to R.Jennings to SF 4 for 20 yards (J.Ward, T.Brock). | |
| | PENALTY on NYG-M.Newhouse, Offensive Holding, 10 yards, enforced at SF 24 - No Play. | |
| 2-13-SF 34 | (7:16) (No Huddle) E.Manning pass short middle to S.Vereen to SF 23 for 11 yards (M.Wilhoite). | |
| 3-2-SF 23 | (6:38) (Shotgun) E.Manning pass short middle to D.Harris to SF 14 for 9 yards (J.Ward). | P24 |
| <u>1-10-SF 14</u> | (6:00) (No Huddle) E.Manning pass incomplete short middle to M.White (K.Acker). | |
| 2-10-SF 14 | (5:54) (No Huddle, Shotgun) S.Vereen up the middle to SF 11 for 3 yards (N.Bowman, T.Brock). | |
| 3-7-SF 11 | (5:14) (No Huddle, Shotgun) S.Vereen left guard to SF 5 for 6 yards (J.Ward). | |
| 4-1-SF 5 | (4:37) J.Brown 24 yard field goal is GOOD, Center-Z.DeOssie, Holder-B.Wing. | |
| | SF 20 NYG 23, 14 plays, 74 yards, 7:20 drive, 10:31 elapsed | |
| - | ards from NYG 35 to end zone, Touchback. | |
| San Francisco 49e | | D10 |
| 1-10-SF 20 | (4:29) (Shotgun) C.Kaepernick pass short left to T.Smith to SF 45 for 25 yards (L.Collins, T.Wade). | P18 |
| <u>1-10-SF 45</u> | (3:50) (Shotgun) C.Kaepernick pass deep right to A.Boldin to NYG 29 for 26 yards (T.Wade). | P19 |
| <u>1-10-NYG 29</u> | (3:14) (Shotgun) C.Hyde left end pushed ob at NYG 21 for 8 yards (B.Meriweather). | D 20 |
| 2-2-NYG 21 | (3:05) (Shotgun) C.Hyde left guard to NYG 2 for 19 yards (L.Collins, B.Meriweather). | R20 |
| <u>1-2-NYG 2</u> | (2:28) C.Hyde left end to NYG 4 for -2 yards (J.Hankins, J.Bromley). | |
| Two-Minute Warni | - | |
| 2-4-NYG 4 | (2:00) C.Kaepernick pass incomplete short right to T.Smith. | V21 |
| 1.2 NVC 2 | PENALTY on NYG-D.Rodgers-Cromartie, Defensive Holding, 2 yards, enforced at NYG 4 - No Play. | X21 |
| <u>1-2-NYG 2</u> | (1:54) C.Kaepernick pass incomplete short right to G.Celek (L.Collins). | D 22 |
| 2-2-NYG 2 | (1:49) C.Hyde left guard for 2 yards, TOUCHDOWN. | R22 |
| [| P.Dawson extra point is GOOD, Center-K.Nelson, Holder-B.Pinion. |] |
| B Pinjon kieke 71 | SF 27 NYG 23, 7 plays, 80 yards, 1 penalty, 2:44 drive, 13:15 elapsed ards from SF 35 to NYG -6. S.Vereen to NYG 18 for 24 yards (B.Miller). | |
| - | at 1:45, (1st play from scrimmage 1:41) | |
| 1-10-NYG 18 | (1:41) (Shotgun) E.Manning scrambles right tackle to NYG 29 for 11 yards (T.Brock). | R25 |
| 1-10-1110-10 | $(1, \pm 1)$ (shore guil) Leavanning seramons right tackle to 1410.27 for 11 yatus (1.DIUCK). | K2J |

1-10-NYG 18 (1:41) (Shotgun) E.Manning scrambles right tackle to NYG 29 for 11 yards (T.Brock). <u>1-10-NYG 29</u> (1:19) (No Huddle, Shotgun) E.Manning pass short left to S.Vereen to NYG 40 for 11 yards (J.Tartt). Timeout #1 by NYG at 01:11.

| <u>1-10-NYG 40</u> | (1:11) (Shotgun) E.Manning pass incomplete deep right to M.White. | |
|--------------------|---|-----|
| 2-10-NYG 40 | (1:06) (No Huddle, Shotgun) E.Manning pass short middle to S.Vereen to SF 44 for 16 yards (J.Tartt) [A.Lynch]. | P27 |
| | Timeout #2 by NYG at 00:50. | |
| <u>1-10-SF 44</u> | (:50) (Shotgun) E.Manning pass deep middle intended for M.White INTERCEPTED by T.Brock [T.Jerod-Eddie] at SF 12. T.Brock to SF 13 for 1 yard (M.White). The Replay Official reviewed the incomplete pass ruling, and the play was REVERSED. (Shotgun) E.Manning pass incomplete deep middle to M.White [T.Jerod-Eddie]. | |
| 2-10-SF 44 | (:45) (Shotgun) E.Manning pass incomplete short right [A.Lynch]. | |
| 3-10-SF 44 | (:40) (No Huddle, Shotgun) E.Manning pass short middle to S.Vereen to SF 20 for 24 yards (A.Bethea, T.Brock). | P28 |
| | Timeout #3 by NYG at 00:30. | |
| <u>1-10-SF 20</u> | (:30) (Shotgun) E.Manning pass incomplete short left to O.Beckham Jr. [A.Armstead]. | |
| | PENALTY on SF-K.Acker, Defensive Pass Interference, 8 yards, enforced at SF 20 - No Play. | X29 |
| <u>1-10-SF 12</u> | (:26) (Shotgun) E.Manning pass short middle to L.Donnell for 12 yards, TOUCHDOWN. | P30 |
| | J.Brown extra point is GOOD, Center-Z.DeOssie, Holder-B.Wing. | |

| SF 2/181G 30, o plays, of varus, 1 penalty, 1:24 unive, 14:37 elapsed | SF 27 NYG 30. |), 8 plays, 82 yards, 1 penalty, 1:24 drive, 14:3 | 9 elapsed |
|---|---------------|---|-----------|
|---|---------------|---|-----------|

J.Brown kicks 46 yards from NYG 35 to SF 19. B.Miller to SF 22 for 3 yards. Runner takes knee at the SF 22.

San Francisco 49ers at 0:21, (1st play from scrimmage 0:17)

1-10-SF 22 (:17) (Shotgun) C.Kaepernick pass incomplete short right to A.Boldin (T.Wade).

2-10-SF 22 (:11) (Shotgun) C.Kaepernick sacked at SF 19 for -3 yards (D.Moore). FUMBLES (D.Moore), ball out of bounds at SF 19.

3-13-SF 19 (:04) (Shotgun) C.Kaepernick pass short middle to A.Boldin to SF 31 for 12 yards (D.Rodgers-Cromartie).

| END OF QUARTER | | Time | F | irst D | owns | | Efficiencies | | |
|---------------------|-------|------|---|--------|------|----|--------------|--------|--|
| | Score | Poss | R | Р | Х | Т | 3 Down | 4 Down | |
| San Francisco 49ers | 27 | 6:16 | 3 | 4 | 2 | 9 | 2/3 | 0/0 | |
| New York Giants | 30 | 8:44 | 2 | 7 | 1 | 10 | 3/4 | 0/0 | |

πισταιατίουρο στατιστίος παροιτ

San Francisco 49ers vs New York Giants 10/11/2015 at MetLife Stadium

| <u>Ten Lo</u> | ngest | Plays for San I | Francisco 49ers |
|---------------|-------|-----------------|---|
| Yards | Qtr | Play Start | Play Description |
| 37 | 3 | 3-2-SF 20 | (11:52) (Shotgun) C.Kaepernick pass deep right to A.Boldin to NYG 43 for 37 yards (C.Dahl). |
| 30 | 1 | 2-5-SF 25 | (14:27) (Shotgun) C.Kaepernick pass short left to B.Ellington to NYG 45 for 30 yards (D.Rodgers-Cromartie). |
| 26 | 4 | 1-10-SF 45 | (3:50) (Shotgun) C.Kaepernick pass deep right to A.Boldin to NYG 29 for 26 yards (T.Wade). |
| 25 | 4 | 1-10-SF 20 | (4:29) (Shotgun) C.Kaepernick pass short left to T.Smith to SF 45 for 25 yards (L.Collins, T.Wade). |
| 22 | 3 | 2-10-NYG 43 | (11:01) C.Hyde left end to NYG 21 for 22 yards (P.Amukamara). |
| 19 | 2 | 2-5-SF 25 | (3:25) C.Kaepernick pass short right to B.Miller pushed ob at SF 44 for 19 yards (U.Unga). |
| 19 | 4 | 2-2-NYG 21 | (3:05) (Shotgun) C.Hyde left guard to NYG 2 for 19 yards (L.Collins, B.Meriweather). |
| 17 | 2 | 2-10-SF 49 | (2:43) (Shotgun) C.Kaepernick pass short right to T.Smith to NYG 34 for 17 yards (L.Collins). |
| 15 | 2 | 3-4-NYG 28 | (1:56) (Shotgun) C.Kaepernick scrambles up the middle to NYG 20 for 8 yards (D.Rodgers-Cromartie). FUMBLES (D.Rodgers- Cromartie), and recovers at NYG 13. C.Kaepernick to NYG 13 for no gain (D.Moore). Officially, C.Kaepernick, a rush for 15 yards. |
| 15 | 4 | 3-6-SF 37 | (14:26) (Shotgun) C.Kaepernick pass short middle to G.Celek to NYG 48 for 15 yards (C.Jenkins). |
| Ten Lo | naest | Plays for New | York Giants |
| Yards | | Play Start | Play Description |
| 49 | 1 | 2-3-NYG 39 | (8:58) (No Huddle) E.Manning pass deep right to O.Beckham Jr. to SF 12 for 49 yards (K.Acker). |
| 31 | 2 | 3-7-NYG 47 | (15:00) (Shotgun) E.Manning pass short middle to O.Beckham Jr. to SF 22 for 31 yards (N.Bowman). |
| 24 | 3 | 2-8-NYG 22 | (14:30) (No Huddle) E.Manning pass deep middle to D.Harris to NYG 46 for 24 yards (E.Reid, A.Bethea). |
| 24 | 4 | 3-10-SF 44 | (:40) (No Huddle, Shotgun) E.Manning pass short middle to S.Vereen to SF 20 for 24 yards (A.Bethea, T.Brock). |
| 18 | 2 | 1-10-50 | (:24) (Shotgun) E.Manning pass short middle to W.Tye to SF 32 for 18 yards (A.Bethea). |
| 18 | 2 | 1-10-SF 32 | (:18) (Shotgun) E.Manning pass short left to D.Harris to SF 14 for 18 yards (N.Bowman). |
| 17 | 3 | 1-10-SF 17 | (1:27) (No Huddle, Shotgun) E.Manning pass short left to O.Beckham Jr. for 17 yards, TOUCHDOWN [A.Lynch]. |
| 16 | 2 | 1-10-NYG 34 | (8:02) (Shotgun) E.Manning pass short middle to R.Randle to 50 for 16 yards (E.Reid). |
| | | | |
| 16 | 4 | 3-1-NYG 30 | (10:42) (No Huddle, Shotgun) E.Manning pass short right to G.Davis to NYG 46 for 16 yards (A.Bethea, M.Wilhoite). |

(10:42) (No Huddle, Shotgun) E.Manning pass short right to G.Davis to NYG 46 for 16 yards (A.Bethea, M.Wilhoite (1:06) (No Huddle, Shotgun) E.Manning pass short middle to S.Vereen to SF 44 for 16 yards (J.Tartt) [A.Lynch]. 4 2-10-NYG 40

| Touc | hdown Sco | ring Information | | | | 0 | ffense | Def | ense | Special [*] | Teams | | | | | |
|-------|--------------|---------------------|----|------------|-------------|------|---------------|------|-----------|----------------------|-------|----|-------------|------------|------|--------|
| VISI | FOR | San Francisco 49ers | | | | | 3 | | 0 | | 0 | | | | | |
| ном | E | New York Giants | | | | | 3 | | 0 | | 0 | | | | | |
| Playe | er Scoring I | Information | | | | | | | | | | | | | | |
| Club | Player | | TD | Rush TD | Rec K TD | O TD | Punt In TD | t TD | Fum TD | Misc TD | FG | ХР | 2Pt Rush | 2Pt Rec | Sfty | Points |
| SF | P.Dawson | | 0 | 0 | 0 | 0 | 0 | 0 | 0 | 0 | 2 | 3 | 0 | 0 | 0 | 9 |
| SF | C.Hyde | | 0 | 1 | 0 | 0 | 0 | 0 | 0 | 0 | 0 | 0 | 0 | 0 | 0 | 6 |
| SF | G.Celek | | 0 | 0 | 1 | 0 | 0 | 0 | 0 | 0 | 0 | 0 | 0 | 0 | 0 | 6 |
| SF | A.Boldin | | 0 | 0 | 1 | 0 | 0 | 0 | 0 | 0 | 0 | 0 | 0 | 0 | 0 | 6 |
| NYG | J.Brown | | 0 | 0 | 0 | 0 | 0 | 0 | 0 | 0 | 3 | 3 | 0 | 0 | 0 | 12 |
| NYG | L.Donnell | | 0 | 0 | 1 | 0 | 0 | 0 | 0 | 0 | 0 | 0 | 0 | 0 | 0 | 6 |
| NYG | O.Beckham | n Jr. | 0 | 0 | 1 | 0 | 0 | 0 | 0 | 0 | 0 | 0 | 0 | 0 | 0 | 6 |
| NYG | S.Vereen | | 0 | 0 | 1 | 0 | 0 | 0 | 0 | 0 | 0 | 0 | 0 | 0 | 0 | 6 |

| Possession Detail | First H | alf | Second I | Half | Game | | | |
|-----------------------------|---------|------|----------|------|---------|------|--|--|
| | Visitor | Home | Visitor | Home | Visitor | Home | | |
| Largest Lead | 3 | 10 | 4 | 7 | 4 | 10 | | |
| Drives Leading | 0 | 2 | 0 | 1 | 0 | 3 | | |
| Time of Possession Leading | 0:00 | 5:01 | 0:00 | 2:04 | 0:00 | 7:05 | | |
| Largest Deficit | -10 | -3 | -7 | -4 | -10 | -4 | | |
| Drives Trailing | 3 | 1 | 4 | 1 | 7 | 2 | | |
| Time of Possession Trailing | 7:14 | 4:57 | 12:26 | 1:24 | 19:40 | 6:21 | | |
| Times Score Tied Up | | 1 | | 2 | | 3 | | |
| Lead Changes | | 2 | | 4 | | 6 | | |

Playtime Percentage Percent of playtime per player on offense, defense and special teams

| | San | Francisco 4 | 9ers | | | | Ne | w Yo | rk Giar | nts | | | |
|---------------|-----|-------------|---------|-----------|--------------|----------------------|---------|------|---------|-----|------|----------|------------|
| | | Offense | Defense | Special 1 | Feams | | | Offe | ense | Def | ense | Special | Teams |
| E Pears | G | 68 100% | | 5 | 17% | G Schwartz | G | 79 | 100% | | | 6 | 21% |
| A Boone | G | 68 100% | | 5 | 17% | M Newhouse | т | 79 | 100% | | | 6 | 21% |
| J Staley | Т | 68 100% | | | | E Flowers | т | 79 | 100% | | | 6 | 21% |
| C Kaepernick | QB | 68 100% | | | | E Manning | QB | 79 | 100% | | | | |
| M Martin | С | 68 100% | | | | W Richburg | С | 79 | 100% | | | | |
| A Boldin | WR | 63 93% | | | | J Pugh | G | 77 | 97% | | | | |
| G Celek | TE | 61 90% | | 13 | 45% | D Harris | WR | 74 | 94% | | | 5 | 17% |
| C Hyde | RB | 61 90% | | | | R Randle | WR | 66 | 84% | | | | |
| T Smith | WR | 49 72% | | | | O Beckham | WR | 59 | 75% | | | | |
| A Tiller | G | 34 50% | | 5 | 17% | L Donnell | TE | 55 | 70% | | | 6 | 21% |
| J Devey | G | 34 50% | | 5 | 17% | S Vereen | RB | 39 | 49% | | | 6 | 21% |
| V McDonald | TE | 33 49% | | 8 | 28% | R Jennings | RB | 30 | 38% | | | 2 | 7% |
| B Miller | FB | 29 43% | | 17 | 59% | W Tye | TE | 25 | 32% | | | | |
| Q Patton | WR | 24 35% | | | | G Davis | WR | 23 | 29% | | | 16 | 55% |
| B Bell | TE | 12 18% | | | | M White | WR | 13 | 16% | | | | |
| J Hayne | RB | 3 4% | | 2 | 7% | A Williams | RB | 8 | 10% | | | 13 | 45% |
| R Bush | RB | 3 4% | | | | N Whitlock | FB | 2 | 3% | 4 | 6% | 18 | 62% |
| B Ellington | WR | 2 3% | | 7 | 24% | J Jerry | G | 2 | 3% | | | 6 | 21% |
| A Bethea | SS | | 79 100% | 7 | 24% | , D Reynolds | С | 1 | 1% | | | 12 | 41% |
| T Brock | CB | | 79 100% | 7 | 24% | , K Wynn | DE | | | 66 | 97% | 13 | 45% |
| K Acker | CB | | 78 99% | 14 | 48% | , U Unga | LB | | | 65 | 96% | 1 | 3% |
| E Reid | FS | | 78 99% | 10 | 34% | J Thomas | LB | | | 64 | 94% | 7 | 24% |
| J Ward | FS | | 77 97% | 13 | 45% | L Collins | FS | | | 64 | 94% | 3 | 10% |
| N Bowman | LB | | 75 95% | | | P Amukamara | CB | | | 63 | 93% | 4 | 14% |
| A Lynch | LB | | 73 92% | 4 | 14% | D Rodgers-Cromartie | CB | | | 57 | 84% | 7 | 24% |
| M Wilhoite | LB | | 56 71% | 9 | 31% | B Meriweather | FS | | | 57 | 84% | | 2170 |
| Q Dial | DT | | 52 66% | 12 | 41% | C Jenkins | DE | | | 53 | 78% | | |
| G Dorsey | DT | | 35 44% | 7 | 24% | J Hankins | DT | | | 47 | 69% | 6 | 21% |
| I Williams | NT | | 33 42% | 7 | 24% | O Odighizuwa | DE | | | 39 | 57% | 5 | 17% |
| E Harold | LB | | 33 42% | 7 | 24% | M Herzlich | LB | | | 38 | 56% | 23 | 79% |
| T Jerod-Eddie | DT | | 31 39% | 12 | 41% | J Bromley | DT | | | 34 | 50% | -5 | 17% |
| C Lemonier | LB | | 29 37% | | | C Dahl | SS | | | 19 | 28% | 23 | 79% |
| A Armstead | DT | | 24 30% | 10 | 34% | M Kuhn | DT | | | 19 | 28% | 25 | ,,,,, |
| J Tartt | SS | | 23 29% | 17 | 59% | D Moore | DE | | | 17 | 25% | 15 | 52% |
| C Carradine | DT | | 10 13% | | | T McBride | CB | | | 13 | 19% | 15 | 5270 |
| K Reaser | CB | | 5 6% | 7 | 24% | T Wade | СВ | | | 12 | 18% | 12 | 41% |
| N Bellore | LB | | | 24 | 83% | J Hosley | СВ | | | 9 | 13% | 9 | 31% |
| S Skov | LB | | | 24 | 83% | J Brinkley | LB | | | 5 | 7% | 13 | 45% |
| L McCray | SS | | | 17 | 59% | J Beason | LB | | | 3 | 4% | 15 | 1370 |
| D Johnson | СВ | | | 17 | 59% | O Darkwa | RB | | | J | 70 | 23 | 79% |
| B Pinion | Р | | | 14 | 48% | | SS | | | | | 25 14 | 48% |
| K Nelson | LS | | | 8 | | C Taylor | 55 K | | | | | 14 | 40% 45% |
| P Dawson | К | | | 5 | 17% | J Brown Z DeOssie | K LS | | | | | 8 | 45% 28% |
| | | | | | | B Wing | LS P | | | | | 8 8 | 28% 28% |
| | | | | | | | г | | | | | 0 | 20% |



ALL-TIME REGULAR SEASON SERVICE

MOST SEASONS PLAYED

| <u>Player</u> | <u>Seasons</u> |
|--------------------------------|----------------|
| 1. John Brodie (1957–1973) | 17 |
| 2. Jerry Rice (1985–2000) | 16 |
| Jimmy Johnson (1961–1976) | 16 |
| 4. Charlie Krueger (1959–1973) | 15 |
| Len Rohde (1960–1974) | 15 |

MOST CONSECUTIVE GAMES PLAYED

| <u>Player</u> | Games |
|-------------------------------|-------|
| 1. Brian Jennings (2000–2012) | 208 |
| Len Rohde (1960–1974) | 208 |
| 3. Jerry Rice (1985–2000) | 189 |
| 4. Leo Nomellini (1950–1963) | 174 |

MOST REGULAR SEASON GAMES PLAYED Pos **Player Years Seasons Games** WR 1. Jerry Rice 1985-2000 16 238 2. Jimmy Johnson DB/HB 1961-1976 16 213 3. Brian Jennings TE/LS 2000-2012 13 208 DT Bryant Young 1994-2007 14 208 Т Len Rohde 1960-1974 15 208

| 6. 7. 8. 9. 10. | John Brodie Charlie Krueger Keith Fahnhorst Randy Cross Jesse Sapolu | QB DT T G/C G/C | 1960–1974 1957–1973 1959–1973 1974–1987 1976–1988 1983–1997 | 15 17 15 14 13 15 | 208 201 198 193 185 182 | |
|-----------------------------|--|-----------------------------|--|----------------------------------|--|----|
| N | IOST REGULAR | SEASO | DN GAMES P | LAYED BY | POSITIO | DN |
| | Quarterbacks | <u>Pos</u> | <u>Years</u> | <u>Seasons</u> | <u>Games</u> | |
| 1. | John Brodie | QB | 1957-1973 | 17 | 201 | |
| | Joe Montana | QB | 1979–1992 | 14 | 167 | |
| 3. | Steve Young | QB | 1987-1999 | 13 | 150 | |
| 4. 5. | Y.A. Tittle Steve Spurrier | QB QB | 1951–1960 1967–1975 | 10 9 | 112 92 | |
| 5. 6. | Alex Smith | QB | 2005-2012 | 9 8 | 92 80 | |
| 0. 7. | Jeff Garcia | QB | 1999–2003 | 5 | 74 | |
| | Elvis Grbac | QB | 1993–1996 | 4 | 43 | |
| 9. | Steve DeBerg | QB | 1978–1980 | 3 | 39 | |
| 0. | Billy Kilmer | QB | 1961–1966 | 6 | 39 | |
| | , | | | - | | |
| | Offensive Linemen | Pos | <u>Years</u> | Seasons | <u>Games</u> | |
| | Len Rohde | Т | 1960–1974 | 15 | 208 | |
| | Keith Fahnhorst | Т | 1974–1987 | 14 | 193 | |
| | Randy Cross | G/C | 1976-1988 | 13 | 185 | |
| | | G/C | 1983–1997 | 15 | 182 | |
| | Steve Wallace | T | 1986-1996 | 11 | 166 | |
| | Bruce Bosley | C/G | 1956-1968 | 13 | 163 | |
| | John Ayers | G | 1977-1986 | 10 | 148 | |
| 8. | Guy McIntyre Fred Quillan | G C | 1984–1993 1978–1987 | 10 10 | 145 143 | |
| | Harris Barton | T | 1976-1987 | 10 | 143 | |
| 10. | Hallis Dalloll | I | 1907-1990 | 10 | 130 | |
| | WRs/TEs | Pos | Years | Seasons | Games | |
| 1. | Jerry Rice | WR | 1985-2000 | 16 | 238 | |
| 2. | Brian Jennings | TE/LS | 2000-2012 | 13 | 208 | |
| 3. | Brent Jones | TE | 1987–1997 | 11 | 143 | |
| 4. | Vernon Davis | TE | 2006-* | 9 | 136 | |
| | Mike Wilson | WR | 1981–1990 | 10 | 136 | |
| 6. | Dwight Clark | WR | 1979–1987 | 9 | 134 | |
| 7. | Gene Washington | WR | 1969–1977 | 9 | 124 | |
| 8. | Terrell Owens | WR | 1996-2003 | 8 | 121 | |
| 10 | John Taylor | WR | 1987-1995 | 9 | 121 | |
| 10. | Freddie Solomon | WR | 1978–1985 | 8 | 114 | |

| | Den in Denka | D | N | 0 | 0 |
|----------|-----------------------------|--------------|---------------------------|-----------------------|---------------------|
| 4 | Running Backs | Pos | Years | Seasons | Games |
| 1. | Frank Gore | RB | 2005-2014 | 10 | 148 131 |
| 2. 3. | Joe Perry Ken Willard | FB | 1950-1963 | 12 | |
| 3. 4. | | FB RB | 1965-1973 | 9 8 | 125 |
| 4. 5. | Roger Craig | FB | 1983-1990 | o 8 | 121 115 |
| э. 6. | Tom Rathman Fred Beasley | FB | 1986–1993 1998–2005 | o 8 | 115 |
| 0. 7. | Terry Jackson | RB | 1998-2005 | o 7 | 100 |
| 7. 8. | Hugh McElhenny | HB | 1999-2005 | 9 | 97 |
| 0. | J.D. Smith | НВ | 1956-1960 | 9 | 97 97 |
| 10. | Dexter Carter | RB | 1990–1996 | 9 7 | 97 90 |
| 10. | | ΠD | 1330-1330 | 1 | 50 |
| | Defensive Lineme | n <u>Pos</u> | <u>Years</u> | Seasons | <u>Games</u> |
| 1. | Bryant Young | DT | 1994–2007 | 14 | 208 |
| 2. | Charlie Krueger | DT | 1959–1973 | 15 | 198 |
| 3. | Leo Nomellini | DT | 1950–1963 | 14 | 174 |
| 4. | Roland Lakes | DT | 1961–1970 | 10 | 140 |
| 5. | Cedrick Hardman | DE | 1970–1979 | 10 | 139 |
| 6. | Tommy Hart | DE | 1968–1977 | 10 | 131 |
| 7. | lsaac Sopoaga | DT | 2005–2012 | 8 | 125 |
| 8. | Michael Carter | NT | 1984–1992 | 9 | 121 |
| 9. | Dwaine Board | DE | 1979–1988 | 10 | 117 |
| 10. | Dennis Brown | DE | 1990–1996 | 7 | 110 |
| | Linebackers | Pos | Years | Seasons | Games |
| 1. | Matt Hazeltine | LB | 1955-1968 | 14 | 176 |
| 2. | | LB | 1980–1990 | 11 | 153 |
| | Dave Wilcox | LB | 1964–1974 | 11 | 153 |
| 4. | Frank Nunley | LB | 1967–1976 | 10 | 137 |
| 5. | Willie Harper | LB | 1973–1983 | 11 | 134 |
| 0. | Mike Walter | LB | 1984–1993 | 10 | 134 |
| 7. | | LB | 2000-2009 | 10 | 120 |
| 8. | | LB | 1969–1977 | 9 | 119 |
| 9. | | LB | 2007-2014 | 8 | 112 |
| | Ken Norton | LB | 1994–2000 | 7 | 112 |
| | <u>Secondary</u> | Pos | <u>Years</u> | Seasons | Games |
| 1. | | DB/HB | 1961–1976 | <u>36830113</u> 16 | 213 |
| 2. | Mel Phillips | DB/IID | 1966–1977 | 12 | 147 |
| 3. | Ronnie Lott | S | 1981–1990 | 10 | 129 |
| 4. | Merton Hanks | S | 1991–1998 | 8 | 125 |
| 5. | Don Griffin | CB | 1986–1993 | 8 | 114 |
| 6. | Tim McDonald | S | 1993–1999 | 7 | 111 |
| 7. | Eric Wright | CB | 1981–1990 | 10 | 110 |
| 8. | Tarell Brown | CB | 2007-2013 | 7 | 100 |
| 0. | Bruce Taylor | CB | 1970–1977 | 8 | 100 |
| 10. | Shawntae Spencer | CB | 2004–2011 | 8 | 98 |
| | Kickers | Doo | Voore | Sagara | Games |
| 1. | Ray Wersching | Pos K | <u>Years</u> 1977–1987 | <u>Seasons</u> 11 | <u>Games</u> 155 |
| 2. | Tommy Davis | K | 1959–1967 | 11 | 133 |
| 2. 3. | Mike Cofer | K | 1988–1969 | 6 | 96 |
| 3. 4. | Joe Nedney | K | 2005-2010 | 6 | 90 86 |
| 4. 5. | Bruce Gossett | K | 1970–1974 | 5 | 70 |
| 5. | Didee dossell | IX. | 1370-1374 | 5 | 70 |
| | Punters | Pos | <u>Years</u> | <u>Seasons</u> | <u>Games</u> |
| 1. | Andy Lee | Р | 2004-2014 | 11 | 176 |
| 2. | Tom Wittum | Р | 1973-1977 | 5 | 70 |
| 3. | Max Runager | Р | 1984-1988 | 5 | 59 |
| 4. | Tommy Thompson | Р | 1995-1997 | 3 | 48 |
| 5. | Barry Helton | Р | 1988–1990 | 3 | 47 |

ALL-TIME REGULAR SEASON SCORING

| | | A | LL-TI | ME LI | EADI | NG S | COR | ERS | | | |
|-----|-----------------|--------------|------------|------------|------------|------|-------|-------------|---------|---------|-------|
| | <u>Player</u> | <u>Years</u> | <u>Gms</u> | <u>TDs</u> | <u>Rsh</u> | Rec | Ret | <u>2–pt</u> | PAT | FG | Pts 1 |
| 1. | Jerry Rice | 1985–2000 | 238 | 187 | 10 | 176 | 1 | 4 | 0/0 | 0/0 | 1,130 |
| 2. | Ray Wersching | 1977–1987 | 155 | 0 | 0 | 0 | 0 | 0 | 409/425 | 190/261 | 979 |
| 3. | Tommy Davis | 1959–1969 | 138 | 0 | 0 | 0 | 0 | 0 | 348/350 | 130/276 | 738 |
| 4. | Mike Cofer | 1988–1993 | 96 | 0 | 0 | 0 | 0 | 0 | 289/296 | 128/191 | 673 |
| 5. | Gordy Soltau | 1950–1958 | 107 | 25 | 0 | 25 | 0 | 0 | 284/303 | 70/139 | 644 |
| 6. | Joe Nedney | 2005-2010 | 86 | 0 | 0 | 0 | 0 | 0 | 154/154 | 129/149 | 541 |
| 7. | Terrell Owens | 1996-2003 | 121 | 83 | 2 | 81 | 0 | 2 | 0/0 | 0/0 | 502 |
| 8. | Bruce Gossett | 1970–1974 | 70 | 0 | 0 | 0 | 0 | 0 | 163/168 | 99/153 | 460 |
| 9. | Frank Gore | 2005-2014 | 148 | 76 | 64 | 11 | 1 | 1 | 0/0 | 0/0 | 458 |
| 10. | Roger Craig | 1983–1990 | 121 | 66 | 50 | 16 | 0 | 0 | 0/0 | 0/0 | 396 |
| 11. | Ken Willard | 1965–1973 | 125 | 61 | 45 | 16 | 0 | 0 | 0/0 | 0/0 | 366 |
| 12. | Gene Washington | 1969–1977 | 124 | 59 | 0 | 59 | 0 | 0 | 0/0 | 0/0 | 354 |
| 13. | Joe Perry | 1950–1963 | 131 | 57 | 50 | 7 | 0 | 0 | 6/7 | 1/6 | 351 |
| 14. | Vernon Davis | 2006-* | 136 | 55 | 0 | 53 | 0 | 1 | 0/0 | 0/0 | 332 |
| 15. | Hugh McElhenny | 1952–1960 | 97 | 51 | 35 | 15 | 1 | 0 | 0/0 | 0/0 | 306 |
| 16. | David Akers | 2011-2012 | 32 | 0 | 0 | 0 | 0 | 0 | 78/78 | 73/94 | 297 |
| 17. | Billy Wilson | 1951–1960 | 100 | 49 | 0 | 49 | 0 | 0 | 0/0 | 0/0 | 294 |
| 18. | Dwight Clark | 1979–1987 | 134 | 48 | 0 | 48 | 0 | 0 | 0/0 | 0/0 | 288 |
| | Freddie Solomon | 1978–1985 | 114 | 48 | 3 | 43 | 2 | 0 | 0/0 | 0/0 | 288 |
| 20. | Wade Richey | 1998–2000 | 48 | 0 | 0 | 0 | 0 | 0 | 122/127 | 54/72 | 284 |
| | | MO | ST PO | DINTS | IN S | SING | .E SE | ASON | | | |
| | Player | Year | TDs | XPM | X | ΈΔ | FG | M | FGA | 2nt P | ts |

| | <u>Player</u> | <u>Year</u> | <u>TDs</u> | <u>XPM</u> | <u>XPA</u> | <u>FGM</u> | FGA | <u>2pt</u> | Pts |
|-----|---------------|-------------|------------|------------|------------|------------|-----|------------|---------|
| 1. | David Akers | 2011 | 0 | 34 | 34 | (44)+ | 52- | - 0 | (166) + |
| 2. | Phil Dawson | 2013 | 0 | 44 | 44 | 32 | 36 | 0 | 140 |
| 3. | Jerry Rice | 1987 | 23 | 0 | 0 | 0 | 0 | 0 | (138) |
| 4. | Mike Cofer | 1989 | 0 | 49 | 51 | 29 | 36 | 0 | 136 |
| 5. | David Akers | 2012 | 0 | 44 | 44 | 29 | 42 | 0 | 131 |
| | Ray Wersching | 1984 | 0 | 56 | 56 | 25 | 35 | 0 | (131) |
| 7. | Jeff Wilkins | 1996 | 0 | 40 | 40 | 30 | 34 | 0 | 130 |
| 8. | Ray Wersching | 1983 | 0 | 51 | 51 | 25 | 30 | 0 | 126 |
| 9. | Gary Anderson | 1997 | 0 | 38 | 38 | 29 | 36 | 0 | 125 |
| 10. | Mike Cofer | 1988 | 0 | 40 | 41 | 27 | 38 | 0 | 121 |
| | Joe Nedney | 2008 | 0 | 34 | 34 | 29 | 33 | 0 | 121 |

| Led Conference | + NF |
|----------------|------|
|----------------|------|

(Led NFL)

```
FL Record
```

| | LONGEST | FIELDS GOALS | |
|-----|------------------|----------------------|-----------------|
| | <u>Player</u> | Game | Lg |
| 1. | David Akers | at GB (9/9/12) | Lg 63 |
| 2. | Phil Dawson | at Arz. (12/29/13) | 56 |
| | Joe Nedney | at StL (12/24/05) | 56 |
| | Mike Cofer | at Atl. (10/14/90) | 56 |
| 5. | Phil Dawson | vs. KC (10/5/14) | 55 |
| | Phil Dawson | at NO (11/17/13) | 55 |
| | David Akers | at Det. (10/16/11) | 55 |
| | David Akers | vs. Dal. (9/18/11) | 55 |
| 8. | Phil Dawson | at StL (10/13/14) | 54 |
| | David Akers | at Sea. (12/23/12) | 54 |
| | Steve Mike–Mayer | at LA Rams (11/9/75) | 54 |
| | Bruce Gossett | vs. NO (10/21/73) | 54 |
| 11. | Phil Dawson | vs. Car. (11/10/13) | 53 |
| | Phil Dawson | vs. Arz. (12/28/14) | 53 |
| | David Akers | at Sea. (12/24/11) | 53 |
| | David Akers | at Cin. (9/25/11) | 53 |
| | Joe Nedney | vs. Phi. (10/12/08) | 53 |
| | Ray Wersching | at Det. (9/2/84) | 53 |
| | Tommy Davis | at LA Ràms (10/17/65 | 53 |
| | Tommy Davis | vs. Chi. (10/4/64) | 53 |

ALL-TIME SCORING

| Touchdowns by Rushing | 983 |
|-----------------------------------|-------|
| Touchdowns by Receptions | 1,370 |
| Touchdowns by Interception Return | |
| Touchdowns by Kickoff Return | |
| Touchdowns by Punt Return | |
| Fields Goals Made | |
| Safeties | |
| | |

| <u>5</u> | 0+YARD FIELD GOALS, Career |
|----------|-----------------------------|
| | Player No. |
| 1. | Phil Dawson10 |
| | Joe Nedney10 |
| 2. | David Akers9 |
| 4. | Mike Cofer5 |
| 5. | Tommy Davis4 |
| | Ray Wersching4 |
| 7. | Bruce Gossett2 |
| | Todd Peterson2 |
| _ | |
| | FIELD GOAL PCT., Career |
| | Player Pct. |
| 1. | Joe Nedney, 129–149 |
| 2. | Ray Wersching, 190–261 72.8 |
| 2 | Mike Cofer 100 101 67.0 |

- 3. Mike Cofer, 128–191......67.0 4. Bruce Gossett, 99-153...........64.7

SAFETIES. Career

| <u>Player</u> | Safeties |
|-----------------------------|-----------------|
| Bryant Young | 3 |
| Charlie Krueger | 3 |
| Leo Nomellini | 2 |
| 18 Players | 1 |
| Last: Corey Lemonier 10/13/ | '13 vs. Arz. |
| | |

| | <u>Player</u> | <u>TD</u> |
|-----------------------------|---|---|
| 1. | Jerry Rice (WR) 1 | 187 |
| 2. | Terrell Owens (WR) | 83 |
| 3. | Frank Gore (RB) | 76 |
| 4. | Roger Craig (RB) | 66 |
| 5. | Ken Willard (FB) | 61 |
| 6. | Gene Washington (WR) | 59 |
| 7. | Joe Perry (FB) | 57 |
| 8. | Vernon Davis (TE) | 55 |
| 9. | Hugh McElhenny (HB) | 51 |
| 10. | Billy Wilson (E) | 49 |
| | MOST FCo MADE Coroor | |
| | MOST FGs MADE, Career | CN 4 |
| | | <u>GM</u> |
| 1. | Ray Wersching1 | |
| 2. | Tommy Davis 1 | |
| 3. | Joe Nedney | |
| 4. | | |
| | Mike Cofer 1 | |
| 5. | Bruce Gossett | 99 |
| 6. | Bruce Gossett David Akers | 99 73 |
| 6. 7. | Bruce Gossett David Akers Gordie Soltau | 99 73 70 |
| 6. | Bruce Gossett David Akers Gordie Soltau Phil Dawson | 99 73 70 63 |
| 6. 7. 8. 9. | Bruce Gossett David Akers Gordie Soltau Phil Dawson Wade Richey | 99 73 70 63 54 |
| 6. 7. 8. | Bruce Gossett David Akers Gordie Soltau Phil Dawson Wade Richey | 99 73 70 63 54 |
| 6. 7. 8. 9. | Bruce Gossett David Akers Gordie Soltau Phil Dawson Wade Richey | 99 73 70 63 54 42 |

MOST TOUCHDOWNS, Career

FGA <u>Player</u> 1. Tommy Davis...... 276 2. Ray Wersching...... 261 3. Mike Cofer 191 4. Bruce Gossett 153

| 5. | Joe Neaney I | 49 |
|----|------------------|----|
| 6. | Gordie Soltau 1 | 39 |
| 7. | David Akers | 94 |
| 8. | Phil Dawson | 74 |
| 0 | Wasta Distant | 70 |
| 9. | Wade Richey | 72 |
| | Steve Mike–Mayer | |

MOST PATs MADE, Career

| | Player | PAT |
|-----|---------------|-----|
| | Ray Wersching | |
| | Tommy Davis | |
| | Mike Cofer | |
| 4. | Gordie Soltau | 284 |
| 5. | Bruce Gossett | 163 |
| 6. | Joe Nedney | 154 |
| 7. | Wade Richey | 122 |
| 8. | Phil Dawson | 84 |
| 9. | Doug Brien | 79 |
| 10. | David Akers | 78 |

MOST PATs ATTEMPTED, Career

| | Player PA | T |
|-----|------------------|---|
| 1. | Ray Wersching 42 | 5 |
| 2. | Tommy Davis 35 | 0 |
| 3. | Gordie Soltau 30 | 3 |
| 4. | Mike Cofer 29 | 6 |
| 5. | Bruce Gossett 16 | 8 |
| 6. | Joe Nedney 15 | 4 |
| 7. | Wade Richey 12 | 7 |
| 8. | Phil Dawson 8 | 4 |
| 9. | Doug Brien 8 | 1 |
| 10. | David Akers7 | 8 |
| | | |

ALL-TIME REGULAR SEASON SCORING

2

3

TOP SINGLE-GAME SCORING PERFORMANCES

| _ | | | | | | | | |
|----|-------------------------|---|-----------------------|--|--|--|--|--|
| | | MOST POINTS | | | | | | |
| | <u>Player</u> | <u>Game</u> | <u>Points</u> | | | | | |
| 1. | Jerry Rice (WR) | at Atl. (10/14/90) – 5 TDs | 30 | | | | | |
| 2. | Gordie Soltau (E) | vs. LA Rams (10/28/51) – 3 TDs, 1 FG, 5 PAT | s 26 | | | | | |
| 3. | Jerry Rice (WR) | at TB (11/14/93) – 4 TDs | 24 | | | | | |
| | Billy Kilmer (QB) | at Min. (10/15/61) – 4 TDs | 24 | | | | | |
| 5. | Jeff Wilkins (K) | vs. Atl. (9/29/96) – 6 FGs, 3 PATs | 21 | | | | | |
| | Gordie Soltau (E) | vs. Bal. (12/13/53) – 2 TDs, 1FG, 6 PATs | 21 | | | | | |
| | | | | | | | | |
| | MOST TOUCHDOWNS | | | | | | | |
| | <u>Player</u> | Game | <u>TDs</u> | | | | | |
| 1. | Jerry Rice (WR) | at Atl. (10/14/90) | 5 | | | | | |
| 2. | Jerry Rice (WR) | at TB (11/14/93) | 4 | | | | | |
| | Billy Kilmer (QB) | at Min. (10/15/61) | 4 | | | | | |
| | | MOST FIELD GOALS MADE | | | | | | |
| | <u>Player</u> | Game | FGM | | | | | |
| 1. | Jeff Wilkins | vs. Atl. (9/29/96) | 6 | | | | | |
| | Ray Wersching | at NO (10/16/83) | 6 | | | | | |
| 3. | Joe Nedney | vs. TB (10/30/05) | 5 | | | | | |
| 0. | Jeff Chandler | vs. Chi. (9/7/03) | 5 | | | | | |
| | Bruce Gossett | at Den. (9/23/73) | 5 | | | | | |
| | | | Ű | | | | | |
| | | ST FIELD GOALS ATTEMPTED | 504 | | | | | |
| - | Player Devid Alterna | Game | FGA | | | | | |
| 1. | David Akers | vs. Arz. (11/20/11) | 6 | | | | | |
| | Joe Nedney | vs. TB (10/30/05) | 6 | | | | | |
| | Jeff Wilkins | vs. Atl. (9/29/96) | 6 | | | | | |
| | Ray Wersching | at NO (10/16/83) | 6 | | | | | |
| | Tommy Davis | at LA Rams (10/17/65) | 6 | | | | | |
| | Tommy Davis | at Dal. (11/20/60) | 6 | | | | | |
| | Gordie Soltau | at GB (11/23/58) | 6 | | | | | |
| | | MOST PATS MADE | | | | | | |
| | <u>Player</u> | <u>Game</u> PA | Ts Made | | | | | |
| 1. | Mike Cofer | vs. Atl. (10/18/92) | 8 | | | | | |
| 2. | Mike Cofer | at Det. (12/19/93) | 7 | | | | | |
| | Mike Cofer | vs. Chi. (12/23/91) | 7 | | | | | |
| | Bruce Gossett | at Atl. (10/29/72) | 7 | | | | | |
| | Tommy Davis | vs. Chi. (9/19/65) | 7 | | | | | |
| | Tommy Davis | at Det. (10/1/61) | 7 | | | | | |
| | - | MOST PATS ATTEMPTED | | | | | | |
| | <u>Player</u> | | PATs Att. | | | | | |
| 1. | Mike Cofer | vs. Atl. (10/18/92) | <u>FAIS All.</u> 8 | | | | | |
| 2. | Mike Cofer | at Det. (12/19/93) | 7 | | | | | |
| Ζ. | Mike Cofer | | - | | | | | |
| | | vs. Chi. (12/23/91) | 7 | | | | | |
| | Bruce Gossett | at Atl. (10/29/72) | 7 | | | | | |
| | Tommy Davis | vs. Chi. (9/19/65) | 7 | | | | | |
| | Tommy Davis | at Det. (10/1/61) | 7 | | | | | |
| | MO | ST CONSECUTIVE FIELD GOALS MADE | | | | | | |
| | Player | OT CONSECUTIVE TIELD GUALS WIADE | FG | | | | | |
| 1 | | 5/13 to 12/29/13) | | | | | | |
| | | | | | | | | |
| 2. | | /06 to 9/30/07) | | | | | | |
| | | 8 to 10/1/89) 7/98 to 11/7/99) | | | | | | |
| 4. | | 4/97 to 11/10/97) | | | | | | |
| G | David Akoro (10/0/ | | 15 | | | | | |

| 6. | David Akers (10/9/11 to 11/13/11) | 15 |
|----|-------------------------------------|----|
| 7. | Jose Cortez (9/5/02 to 11/3/02) | 13 |
| | Bruce Gossett (10/14/73 to 12/2/73) | |
| | | |

MOST TOUCHDOWNS, Season

| | <u>Player</u> | TD |
|----|--|------|
| 1. | Jerry Rice (1987), 22 rec., 1 rush | . 23 |
| 2. | Jerry Rice (1995), 15 rec., 1 rush, 1 fum. rec | . 17 |
| | Jerry Rice (1989), 17 rec | . 17 |
| 4. | Terrell Owens (2001), 16 rec. | . 16 |
| | Jerry Rice (1993), 15 rec, 1 rush | |
| | Jerry Rice (1986), 15 rec., 1 rush | |
| | | |

MOST FGs MADE, Season

| | <u>Player</u> | <u>FGM</u> |
|----|----------------------|------------|
| ۱. | David Akers (2011) | 44 |
| 2. | Phil Dawson (2013) | |
| 3. | Jeff Wilkins (1996) | |
| 1. | David Akers (2012) | |
| | Joe Nedney (2008) | |
| | Joe Nedney (2006) | |
| | Gary Anderson (1997) | |
| | Mike Cofer (1989) | 29 |
| | | |

MOST CONSECUTIVE GAMES WITH FG MADE

Player Games 1. David Akers (9/11/11 to 12/30/12)......32

Bruce Gossett (11/29/70 to 10/1/72)......21

MOST FGs ATTEMPTED, Season

| | <u>Player</u> | <u>FGA</u> |
|----|----------------------|------------|
| 1. | David Akers (2011) | 52 |
| 2. | David Akers (2012) | 42 |
| 3. | Mike Cofer (1988) | 38 |
| 4. | Phil Dawson (2013) | 36 |
| | Gary Anderson (1997) | 36 |
| | Mike Cofer (1990) | 36 |
| | Mike Cofer (1989) | |
| | Bruce Gossett (1971) | |
| | | |

MOST PATs MADE, Season

| | <u>Player</u> | PAT |
|----|----------------------|------------|
| 1. | Doug Brien (1994) | 60 |
| 2. | Mike Cofer (1993) | 59 |
| | Ray Wersching (1984) | |
| 4. | Mike Cofer (1992) | 53 |
| 5. | Ray Wersching (1985) | 52 |
| | Tommy Davis (1965) | |

MOST CONSECUTIVE PATS MADE

| | <u>riayei</u> | | | | <u>FAI</u> |
|----|---------------|-------|-------------|----------|------------|
| 1. | Tommy | Davis | (9/27/59 to | 12/12/65 |) |

MOST PATs ATTEMPTED, Season

| | <u>Player</u> | PAT |
|----|----------------------|------------|
| 1. | Doug Brien (1994) | 62 |
| 2. | Mike Cofer (1993) | 61 |
| 3. | Ray Wersching (1984) | 56 |
| 4. | Mike Cofer (1992) | 54 |
| | Ray Wersching (1985) | |
| | Tommy Davis (1965) | 53 |

MOST CONSECUTIVE GAMES WITH A TOUCHDOWN

| | <u>Player</u> | <u>Games</u> |
|----|-------------------------------------|--------------|
| 1. | Jerry Rice (12/19/86 to 12/27/87) | 13 |
| 2. | Terrell Owens (11/8/98 to 12/27/98) | 8 |
| | Jerry Rice (12/8/89 to 11/27/89) | 8 |
| | Dave Parks (11/7/65 to 9/11/66) | 8 |

ALL-TIME REGULAR SEASON PASSING

ALL-TIME LEADING PASSERS (BY YARDS)

| | | | | | | | | | | | QB | INT |
|-----|-------------------------|----------------|------------|-------|------------|------------|--------------|-----|-----|-----|-------|------|
| | <u>Player</u> | <u>Years</u> | <u>Gms</u> | Att | <u>Cmp</u> | <u>Pct</u> | <u>Yards</u> | TD | INT | Lg | Rat | Pct. |
| 1. | Joe Montana | 1979–1992 (14) | 167 | 4,600 | 2,929 | 63.7 | 35,124 | 244 | 123 | 96t | 93.5 | 2.7 |
| 2. | John Brodie | 1957–1973 (17) | 201 | 4,491 | 2,469 | 55.0 | 31,548 | 214 | 224 | 83t | 72.3 | 5.0 |
| 3. | Steve Young | 1987–1999 (13) | 150 | 3,648 | 2,400 | 65.8 | 29,907 | 221 | 86 | 97t | 101.4 | 2.4 |
| 4. | Jeff Garcia | 1999–2003 (5) | 74 | 2,360 | 1,449 | 61.4 | 16,408 | 113 | 56 | 76t | 88.3 | 2.4 |
| 5. | Y.A. Tittle | 1951-1960 (10) | 112 | 2,194 | 1,226 | 55.9 | 16,016 | 108 | 134 | 78t | 70.0 | 6.1 |
| 6. | Alex Smith | 2005–2012 (8) | 80 | 2,177 | 1,290 | 59.3 | 14,280 | 81 | 63 | 75 | 79.1 | 2.9 |
| 7. | Colin Kaepernick | 2011–* (4) | 53 | 1,268 | 766 | 60.4 | 9,404 | 54 | 26 | 80t | 89.0 | 2.1 |
| 8. | Steve DeBerg | 1978–1980 (3) | 39 | 1,201 | 670 | 55.8 | 7,220 | 37 | 60 | 93t | 63.1 | 5.0 |
| 9. | Steve Spurrier | 1967–1975 (9) | 92 | 840 | 441 | 52.5 | 5,250 | 33 | 48 | 81t | 61.2 | 5.7 |
| 10. | Tim Rattay | 2000–2005 (6) | 32 | 586 | 356 | 60.8 | 3,941 | 24 | 18 | 89t | 81.6 | 3.1 |
| 11. | Frankie Albert | 1950–1952 (3) | 36 | 601 | 316 | 52.6 | 3,847 | 27 | 43 | 60 | 57.7 | 7.2 |
| 12. | Shaun Hill | 2007-2009 (3) | 18 | 522 | 322 | 61.7 | 3,490 | 23 | 11 | 61 | 87.3 | 2.1 |
| 13. | Jim Plunkett | 1976–1977 (2) | 26 | 491 | 254 | 51.7 | 3,285 | 22 | 30 | 85t | 62.5 | 6.1 |
| 14. | Elvis Grbac | 1994–1996 (3) | 42 | 430 | 284 | 66.0 | 3,098 | 18 | 16 | 81t | 85.6 | 3.7 |
| 15. | Steve Bono | 1989–1993 (5) | 34 | 359 | 220 | 61.3 | 2,558 | 14 | 7 | 78 | 87.7 | 1.9 |
| 16. | Ken Dorsey | 2004–2005 (2) | 11 | 316 | 171 | 54.1 | 1,712 | 8 | 11 | 59 | 63.7 | 3.5 |
| 17. | George Mira | 1964–1968 (5) | 47 | 240 | 112 | 46.7 | 1,711 | 17 | 14 | 79t | 70.0 | 5.8 |
| 18. | Norm Snead | 1974–1975 (2) | 12 | 237 | 138 | 58.2 | 1,705 | 11 | 11 | 60t | 76.7 | 4.6 |
| 19. | J.T. O'Sullivan | 2008 (1) | 9 | 220 | 128 | 58.2 | 1,678 | 8 | 11 | 63 | 73.6 | 5.0 |
| 20. | Tom Owen | 1974–1975 (2) | 14 | 235 | 112 | 47.7 | 1,645 | 11 | 17 | 68t | 56.4 | 7.2 |
| | | | | | | | | | | | | |

MOST PASSING YARDS IN SINGLE SEASON

| | | | | | | | | | | QB | INT |
|-----|---------------|------|-----|------------|------|--------------|----|-----|-----|------------|-----|
| | <u>Player</u> | Year | Att | <u>Cmp</u> | Pct | <u>Yards</u> | TD | INT | Lg | <u>Rat</u> | Pct |
| 1. | Jeff Garcia | 2000 | 561 | 355 | 63.3 | 4,278 | 31 | 10 | 69t | 97.6 | 1.8 |
| 2. | Steve Young | 1998 | 517 | 322 | 62.3 | 4,170 | 36 | 12 | 81t | 101.1 | 2.3 |
| 3. | Steve Young | 1993 | 462 | 314 | 68.0 | 4,023 | 29 | 16 | 80t | (101.5) | 3.5 |
| 4. | Steve Young | 1994 | 461 | 324 | 70.3 | 3,969 | 35 | 10 | 69t | (112.8) | 2.2 |
| 5. | Joe Montana | 1990 | 520 | 321 | 61.7 | 3,944 | 26 | 16 | 78t | 89.0 | 3.1 |
| 6. | Joe Montana | 1983 | 515 | 332 | 64.5 | 3,910 | 26 | 12 | 77t | 94.6 | 2.3 |
| 7. | Joe Montana | 1985 | 494 | 303 | 61.3 | 3,653 | 27 | 13 | 73 | 91.3 | 2.6 |
| 8. | Steve DeBerg | 1979 | 578 | 347 | 60.0 | 3,652 | 17 | 21 | 50 | 73.1 | 3.6 |
| 9. | Joe Montana | 1984 | 432 | 279 | 64.6 | 3,630 | 28 | 10 | 80t | 102.9 | 2.3 |
| 10. | Joe Montana | 1981 | 488 | 311 | 63.7 | 3,565 | 19 | 12 | 78t | 88.4 | 2.5 |

Led NFL Led Conference

| MOST C | DNSECUTIVE COMPLETIONS | |
|----------------|-------------------------------|------------|
| <u>Player</u> | <u>Game(s)</u> | <u>Cmp</u> |
| 1. Joe Montana | last 5 vs. Cle. (11/29/87) | 22 |
| | first 17 at GB (12/6/87) | |
| 2. Steve Young | at Was. (11/24/96) | 19 |
| | | |

| CONSECUTIVE PASSES WITHOUT INTERCEPTION | | | | |
|---|---------------------------------|-------------|--|--|
| <u>Player</u> | <u>Game(s)</u> | <u>Atts</u> | | |
| 1. Alex Smith | 12 passes at Bal. (11/24/11) to | 249 | | |
| | 33 passes at Min. (9/23/12) | | | |
| 2. Steve Young | 22 passes vs. Min. (10/3/93) to | 184 | | |
| | 12 passes at LA Rams (11/28/93) | | | |
| 3. Joe Montana | 12 passes at Phi. (9/24/89) to | 154 | | |
| | 6 passes vs. GB (11/19/89) | | | |

| | CONSECUTIVE GAMES WITH TOUCHDOWN PASS | | | |
|----|---------------------------------------|---|-------------|--|
| | <u>Player</u> | Game(s) | <u> Gms</u> | |
| 1. | C. Kaepernick | at NO (10/17/13) to vs. Was. (11/23/14) | 18 | |
| | Steve Young | at Det. (10/9/94) to vs. StL (11/26/95) | 18 | |
| | | note: DNP in 5 games in 1995 | | |
| 3. | Steve Young | vs. NYJ (9/6/98) to vs. StL (12/27/98) | 15 | |
| | | note: EQ on 11/8/98 | | |
| | Jeff Garcia | at SD (12/3/00) to vs. Buf. (12/2/01) | 15 | |

| | BEST QB RATING, | <u>Career</u> |
|-----|------------------------|-------------------|
| | <u>Player</u> | <u>QB Rat</u> |
| 1. | Steve Young | 101.4 |
| 2. | Joe Montana | 93.5 |
| 3. | Colin Kaepernick | |
| 4. | Jeff Garcia | |
| 5. | Shaun Hill | |
| 6. | Tim Rattay | 81.6 |
| 7. | | |
| 8. | John Brodie | 72.3 |
| 9. | Y.A. Tittle | 70.0 |
| 10. | Steve DeBerg | 63.1 |
| | (min. 500 attempts) | |
| _ | | |
| A | VG Yds PER ATTEMF | <u> 1, Career</u> |
| | <u>Player</u> | <u>Y/A</u> |
| 1. | Steve Young | 8.2 |
| 2. | Joe Montana | 7.6 |
| 3. | Colin Kaepernick | 7.4 |

- - (min. 500 attempts)

MOST ATTEMPTS, Career

| | <u>Player</u> | <u>Att</u> |
|----|------------------|------------|
| 1. | Joe Montana | 4,600 |
| 2. | John Brodie | 4,491 |
| 3. | Steve Young | 3,648 |
| 4. | Jeff Garcia | 2,360 |
| 5. | Y.A. Tittle | 2,194 |
| 6. | Alex Smith | 2,177 |
| 7. | Colin Kaepernick | 1,268 |
| 8. | Steve DeBerg | 1,201 |
| 9. | Steve Spurrier | 840 |
| | Frankie Albert | |

MOST COMPLETIONS, Career

| | <u>Player</u> | <u>Comp</u> |
|----|------------------|-------------|
| 1. | Joe Montana | . 2,929 |
| 2. | John Brodie | . 2,469 |
| 3. | Steve Young | . 2,400 |
| 4. | Jeff Garcia | . 1,449 |
| 5. | Alex Smith | . 1,290 |
| 6. | Y.A. Tittle | . 1,226 |
| 7. | Colin Kaepernick | 766 |
| 8. | Steve DeBerg | 670 |
| | Steve Spurrier | |
| | Tim Rattay | |
| | | |

MOST TD PASSES, Career

| | <u>Player</u> | <u>TD</u> |
|----|------------------|-----------|
| 1. | Joe Montana | |
| 2. | Steve Young | 221 |
| 3. | John Brodie | 214 |
| 4. | Jeff Garcia | 113 |
| 5. | Y.A. Tittle | 108 |
| 6. | Alex Smith | 81 |
| 7. | Colin Kaepernick | 54 |
| 8. | Steve DeBerg | 37 |
| 9. | Steve Spurrier | 33 |
| | Frankie Albert | |

MOST INTs, Career

| | <u>Player</u> | INT |
|-----|----------------|-----|
| 1. | John Brodie | 224 |
| 2. | Y.A. Tittle | 134 |
| 3. | Joe Montana | 123 |
| 4. | Steve Young | 86 |
| 5. | Alex Smith | 63 |
| 6. | Steve DeBerg | 60 |
| 7. | Jeff Garcia | 56 |
| 8. | Steve Spurrier | 48 |
| 9. | Frankie Albert | 43 |
| 10. | Jim Plunkett | 30 |

BEST COMPLETION PCT., Career

| | <u>Player</u> | <u>Comp. %</u> |
|-----|---------------------|----------------|
| 1. | Steve Young | 65.8 |
| 2. | Joe Montana | 63.7 |
| 3. | Shaun Hill | 61.7 |
| 4. | Jeff Garcia | 61.4 |
| | Tim Rattay | |
| 6. | Colin Kaepernick | 60.4 |
| 7. | Alex Smith | 59.3 |
| 8. | Y.A. Tittle | 55.9 |
| 9. | Steve DeBerg | 55.8 |
| 10. | John Brodie | 55.0 |
| | (min. 500 attempts) | |

ALL-TIME REGULAR SEASON PASSING

TOP SINGLE-GAME PASSING

| TUP SINULE-UAIVIE PASSINU | | | | |
|---------------------------|----------------|-----------------------|-------------------|--|
| | MOST | PASSING YARDS | | |
| | Player | Game | Yards | |
| 1. | Joe Montana | at Atl. (10/14/90) | 476 | |
| 2. | Steve Young | at LA Rams (11/28/93) | 462 | |
| 3. | Joe Montana | at LA Rams (12/11/89) | 458 | |
| 4. | Steve Young | vs. Buf. (9/13/92) | 449 | |
| 5. | Joe Montana | at Was. (11/17/86) | 441 | |
| | | | | |
| | | IST ATTEMPTS | | |
| | <u>Player</u> | <u>Game</u> | <u>Att</u> | |
| 1. | Joe Montana | at Was. (11/17/86) | 60 | |
| 2. | Joe Montana | at Atl. (10/6/85) | 57 | |
| | Tim Rattay | vs. Arz. (10/10/04) | 57 | |
| 4. | Jeff Garcia | at Dal. (12/8/02) | 55 | |
| 5. | Jeff Garcia | at Car. (11/18/01) | 54 | |
| | Steve DeBerg | at Atl. (12/16/79) | 54 | |
| | John Brodie | at Chi. (11/13/66) | 54 | |
| | MOS | COMPLETIONS | | |
| | Player | Game | Cmp | |
| 1. | Tim Rattay | vs. Arz. (10/10/04) | <u>0111</u> 38 | |
| 2. | Joe Montana | at Atl. (10/6/85) | 30 | |
| 2. 3. | Jeff Garcia | vs. Chi. (12/17/00) | 37 36 | |
| э. | Jeff Garcia | at Dal. (12/8/02) | 30 36 | |
| 5. | Jeff Garcia | at Car. (11/18/01) | 30 | |
| 5. | Joe Montana | at Pit. (9/13/87) | 34 34 | |
| | JUE MUIItalia | at Fit. (9/13/07) | 34 | |
| | MOST TO | UCHDOWN PASSES | | |
| | Player | Game | TD | |
| 1. | Joe Montana | at Atl. (10/14/90) | 6 | |
| 2. | Joe Montana | at Phi. (9/24/89) | 5 | |
| | Joe Montana | at Atl. (10/6/85) | 5 | |
| | Steve Spurrier | at Chi. (11/19/72) | 5 | |
| | John Brodie | at Min. (11/28/65) | 5 | |
| | | | | |
| | MOST | INTERCEPTIONS | | |
| | <u>Player</u> | <u>Game</u> | INT | |
| 1. | John Brodie | at Det. (11/4/73) | 6 | |
| 2. | Steve DeBerg | at Dal. (10/12/80) | 5 | |
| | Scott Bull | vs. Pit. (11/27/78) | 5 | |
| | Tom Owen | at Cle. (12/1/74) | 5 | |
| | John Brodie | vs. Bal. (11/29/64) | 5 | |
| | Y.A. Tittle | vs. Bal. (12/5/59) | 5 | |
| | Y.A. Tittle | at Bal. (11/30/58) | 5 | |
| | Frankie Albert | vs. Pit. (12/7/52) | 5 | |

| HIGHEST COMPLETION PERCENTAGE (20+ ATTS) | | | | |
|--|---------------|----------------------------|------|--|
| | <u>Player</u> | <u>Game</u> | Pct. | |
| 1. | Steve Young | vs. Det. (10/20/91), 18–20 | 90.0 | |
| 2. | Steve Young | vs. NO (9/14/97), 18–21 | 85.7 | |
| 3. | John Brodie | vs. Atl. (9/29/68), 17–20 | 85.0 | |
| 4. | Joe Montana | vs. Atl. (9/25/83), 27–32 | 84.4 | |

AVERAGE YARDS PER ATTEMPT (20+ ATTS)

| | <u>Player</u> | <u>Game</u> | <u>Y/A</u> |
|----|---------------|------------------------|------------|
| 1. | Steve Young | vs. Det. (12/19/93) | 15.39 |
| 2. | Steve Young | vs. LA Rams (11/28/93) | 14.44 |
| 3. | Steve Young | vs. Atl. (10/18/92) | 14.25 |
| 4. | Steve Young | vs. Atl. (9/21/97) | 14.00 |

MOST ATTEMPTS, Season

| | <u>Flayel</u> | <u>Au</u> |
|----|---------------------|-----------|
| 1. | Steve DeBerg (1979) | 578 |
| 0 | 1-ff ()-wei- (0000) | E C 1 |

| ۷. | Jell Gallia | (2000) | |
|----|-------------|--------|-----|
| 3 | Leff Garcia | (2002) | 528 |

| 4. | Joe Montana (1990)520 |
|----|-----------------------|
| 5. | Steve Young (1998)517 |

MOST COMPLETIONS, Season

| | <u>Player</u> | <u>Cmp</u> |
|----|---------------------|------------|
| 1. | Jeff Garcia (2000) | 355 |
| 2. | Steve DeBerg (1979) | 347 |
| 3. | Joe Montana (1983) | 332 |
| 4. | Jeff Garcia (2002) | 328 |
| 5. | Steve Young (1994) | 324 |
| | . , | |

MOST TD PASSES, Season

| | <u>Player</u> | Π |
|----|--------------------|-----|
| 1. | Steve Young (1998) | .36 |
| 2. | Steve Young (1994) | .3 |
| 3. | Jeff Garcia (2001) | .32 |
| | Jeff Garcia (2000) | |
| | | |

Joe Montana (1987)31

MOST INTs, Season

| | <u>Player</u> | INT |
|----|--------------------|-----|
| 1. | Y.A. Tittle (1955) | 28 |
| | John Brodie (1971) | |
| | | 00 |

- 3. Frankie Albert (1950)23 4. Steve DeBerg (1978)22
- John Brodie (1966).....22

BEST COMP. PCT., Season

| | Player | Pct |
|----------|--------------------|-------|
| 1. | Steve Young (1994) | .70.3 |
| 2. | Joe Montana (1989) | .70.2 |
| 3. | Steve Young (1993) | .68.0 |
| 4. | Steve Young (1996) | .67.7 |
| _ | O_{1} (1007) | 077 |

5. Steve Young (1997)......67.7

BEST QB RATING, Season

| | <u>Player</u> | Ka |
|----|-----------------|-----------|
| 1. | Steve Young (19 | 994)112.8 |

| Ζ. | Jue montana | (1909) | 112.4 |
|----|---------------|--------|-----------|
| 3 | Stove Vound (| 1002) | 107.0 |

- roung (I 4. Steve Young (1997).....104.7
- 5. Joe Montana (1984) 102.9

FEWEST INTs, Season

| <u>Player</u> | INT |
|---------------|-----|
| I layer | |

- 1. Alex Smith (2011).....5 Steve Young (1997).....6 2.
- Steve Young (1996).....6
- 4. Steve Young (1992).....7
- 5. Colin Kaepernick (2013)......8 Shaun Hill (2008)......8 Joe Montana (1989)8 Steve Young (1991).....8

AVG Yds PER ATTEMPT, Season

| | <u>Player</u> | Pct |
|----|--------------------|------|
| 1. | John Brodie (1961) | 9.14 |
| 2. | Joe Montana (1989) | 9.12 |
| 3. | Steve Young (1991) | 9.02 |
| 4. | Steve Young (1993) | 8.71 |
| 5. | Steve Young (1992) | 8.62 |

49ERS QB WINS/LOSSES AS STARTER

| <u>Player</u> | <u>Win</u> | Loss | Ties | Pct |
|-------------------|------------|------|-------------|-------|
| Joe Montana | 100 | 39 | | 0.719 |
| Steve Young | 91 | 33 | | 0.734 |
| John Brodie | 74 | 77 | 8 | 0.491 |
| Y.A. Tittle | 45 | 31 | 2 | 0.592 |
| Alex Smith | 38 | 36 | 1 | 0.513 |
| Jeff Garcia | 35 | 36 | | 0.493 |
| Colin Kaepernick | 26 | 18 | | 0.591 |
| Steve Spurrier | 13 | 12 | 1 | 0.519 |
| Frankie Albert | 13 | 16 | 1 | 0.448 |
| Jim Plunkett | 11 | 15 | | 0.423 |
| Shaun Hill | 10 | 6 | | 0.625 |
| Steve DeBerg | 7 | 28 | | 0.200 |
| Elvis Grbac | 6 | 3 | | 0.667 |
| Steve Bono | 5 | 1 | | 0.833 |
| George Mira | 4 | 2 | | 0.667 |
| Tom Owen | 4 | 4 | | 0.500 |
| Tim Rattay | 4 | 12 | | 0.250 |
| Jeff Kemp | 3 | 2 | 1 | 0.583 |
| Troy Smith | 3 | 3 | | 0.500 |
| Scott Bull | 3 | 4 | | 0.429 |
| Joe Reed | 3 | 4 | | 0.429 |
| Matt Cavanaugh | 2 | 0 | | 1.000 |
| Norm Snead | 2 | 5 | | 0.286 |
| J.T. O'Sullivan | 2 | 6 | | 0.250 |
| Lamar McHan | 2 | 7 | | 0.222 |
| Ken Dorsey | 2 | 8 | | 0.200 |
| Bob Gagliano | 1 | 0 | | 1.000 |
| Jimmy Cason | 1 | 0 | | 1.000 |
| Jim Druckenmiller | 1 | 0 | | 1.000 |
| Ty Detmer | 1 | 0 | | 1.000 |
| Mike Moroski | 1 | 1 | | 0.500 |
| Jimmy Powers | 1 | 1 | | 0.500 |
| Earl Morrall | 1 | 3 | | 0.250 |
| Trent Dilfer | 1 | 5 | | 0.167 |
| Chris Weinke | 0 | 1 | | 0.000 |
| Bobby Waters | 0 | 2 | | 0.000 |
| Dennis Morrison | 0 | 2 | | 0.000 |
| Cody Pickett | 0 | 2 | | 0.000 |
| Steve Stenstrom | 0 | 3 | | 0.000 |
| | 516 | 429 | 14 | 0.544 |

| | 300–YARD GAMES, Career | |
|----|------------------------|--------------|
| | <u>Player</u> | <u>Games</u> |
| 1. | Joe Montana | 35 |
| 2. | Steve Young | |
| 3. | Jeff Garcia | 14 |
| 4. | John Brodie | 6 |

300–YARD GAMES, Season

| | <u>Player</u> | <u>Games</u> |
|----|-----------------------------------|--------------|
| 1. | Steve Young (1998) | 7 |
| | Jeff Garcia (2000) | |
| 3. | Steve Young (1994) | 5 |
| | Joe Montana (1982, '85, '87, '90) | 5 |

STARTING QB YEARLY RECORDS

| Year | Player Frankia Albert | Record as a Starter |
|----------|-----------------------------------|---------------------|
| <u> </u> | Frankie Albert Frankie Albert | <u> </u> |
| 1991 | Y.A. Tittle | 1-0 |
| 1952 | Frankie Albert | 4-3 |
| IUUE | Y.A. Tittle | 3–2 |
| 1953 | Y.A. Tittle | 8–2 |
| | Jim Powers | 1–1 |
| 1954 | Y.A. Tittle | 6-4-1 |
| | Jim Cason | 1-0 |
| 1955 | Y.A. Tittle | 4-8 |
| 1956 | Y.A. Tittle Earl Morrall | 4–3–1 1–3 |
| 1957 | Y.A. Tittle | 7-4 |
| 1557 | John Brodie | 1-0 |
| 1958 | Y.A. Tittle | 3–3 |
| | John Brodie | 3–3 |
| 1959 | Y.A. Tittle | 6–4 |
| | John Brodie | 1–1 |
| 1960 | John Brodie | 4-4 |
| 1001 | Y.A. Tittle | 3–1 |
| <u> </u> | John Brodie John Brodie | 7-6-1 |
| 1962 | Lamar McHan | <u> </u> |
| 1505 | John Brodie | 0-3 |
| | Bob Waters | 0-2 |
| 1964 | John Brodie | 3–9 |
| | George Mira | 1–1 |
| 1965 | John Brodie | 7–5–1 |
| | George Mira | 0-1 |
| 1966 | John Brodie | 5-6-2 |
| 1967 | <u>George Mira</u> John Brodie | <u> </u> |
| 1907 | George Mira | 5–5 2–0 |
| | Steve Spurrier | 0-2 |
| 1968 | John Brodie | 7-6-1 |
| 1969 | John Brodie | 2-6-2 |
| | Steve Spurrier | 2-2 |
| 1970 | John Brodie | 10-3-1 |
| 1971 | John Brodie | 9–5 |
| 1972 | John Brodie Steve Spurrier | 2-3 6-2-1 |
| 1973 | John Brodie | 2-4 |
| 1570 | Steve Spurrier | 2-3 |
| | Joe Reed | 1-2 |
| 1974 | Tom Owen | 4–3 |
| | Joe Reed | 2–2 |
| | Dennis Morrison | 0-2 |
| 1075 | Norm Snead | 0-1 |
| 1975 | Norm Snead Steve Spurrier | 2–5 3–3 |
| | Tom Owen | 0–1 |
| 1976 | Jim Plunkett | 6–6 |
| | Scott Bull | 2–0 |
| 1977 | Jim Plunkett | 5–9 |
| 1978 | Steve DeBerg | 1–10 |
| 1070 | Scott Bull | 1-4 |
| 1979 | Steve DeBerg | 2–13 |
| 1980 | Joe Montana Steve DeBerg | <u> </u> |
| 1300 | Joe Montana | 2-5 |
| 1981 | Joe Montana | 13–3 |
| 1982 | Joe Montana | 3–6 |
| 1983 | Joe Montana | 10–6 |
| 1984 | Joe Montana | 14–1 |
| | Matt Cavanaugh | 1-0 |
| 1985 | Joe Montana | 9-6 |
| | Matt Cavanaugh | 1–0 |

| Year | Player | Record as a Starter |
|---------------------|--------------------------------------|----------------------------|
| 1986 | Joe Montana | 6–2 |
| 1000 | Jeff Kemp | 3-2-1 |
| | Mike Moroski | 1–1 |
| 1987 | Joe Montana | 10–1 |
| 1507 | Steve Young | 2–1 |
| | Bob Gagliano | 2=1 1-0 |
| 1000 | Joe Montana | 8-5 |
| 1988 | | |
| 1000 | Steve Young | 2-1 |
| 1989 | Joe Montana | 11-2 |
| 1000 | Steve Young | 3-0 |
| 1990 | Joe Montana | 14–1 |
| | Steve Young | 0-1 |
| 1991 | Steve Young | 5–5 |
| | Steve Bono | 5–1 |
| 1992 | Steve Young | 14-2 |
| 1993 | Steve Young | 10-6 |
| 1994 | Steve Young | 13–3 |
| 1995 | Steve Young | 8–3 |
| | Elvis Grbac | 3–2 |
| 1996 | Steve Young | 9–3 |
| | Elvis Grbac | 3–1 |
| 1997 | Steve Young | 12–3 |
| | Jim Druckenmiller | 1–0 |
| 1998 | Steve Young | 11–4 |
| | Ty Detmer | 1–0 |
| 1999 | Jeff Garcia | 2–8 |
| | Steve Young | 2–1 |
| | Steve Stenstrom | 0-3 |
| 2000 | Jeff Garcia | 6–10 |
| 2001 | Jeff Garcia | 12–4 |
| 2002 | Jeff Garcia | 10–6 |
| 2003 | Jeff Garcia | 5–8 |
| | Tim Rattay | 2–1 |
| 2004 | Tim Rattay | 1–8 |
| | Ken Dorsey | 1–6 |
| 2005 | Alex Smith | 2–5 |
| | Tim Rattay | 1–3 |
| | Ken Dorsey | 1–2 |
| | Cody Pickett | 0–2 |
| 2006 | Alex Smith | 7–9 |
| 2007 | Alex Smith | 2-5 |
| | Trent Dilfer | 1–5 |
| | Shaun Hill | 2–0 |
| | Chris Weinke | 0–1 |
| 2008 | Shaun Hill | 5–3 |
| | J.T. O'Sullivan | 2–6 |
| 2009 | Alex Smith | 5–5 |
| | Shaun HIII | 3–3 |
| 2010 | Alex Smith | 3–7 |
| 0011 | Troy Smith | 3–3 |
| 2011 | Alex Smith | 13–3 |
| 2012 | Alex Smith | 6-2-1 |
| 0010 | Colin Kaepernick | 5-2 |
| <u>2013</u> 2014 | Colin Kaepernick Colin Kaepernick | <u> 12–4 </u> 8–8 |
| 2014 | Colin Kaepernick | <u> </u> |
| 2013 | | 1-4 |

ALL-TIME REGULAR SEASON RUSHING

| | ALL-TIME LEADING RUSHERS (BY YARDS) | | | | | | | |
|-----|-------------------------------------|------------------------------------|------------|-------|--------------|-----|-----|----|
| | <u>Player</u> | <u>Years</u> | <u>Gms</u> | Att | <u>Yards</u> | Avg | Lg | TD |
| 1. | Frank Gore | 2005-2014 (10) | 148 | 2,442 | 11,073 | 4.5 | 80t | 64 |
| 2. | Joe Perry | 1950–1960, '63 (12) | 131 | 1,475 | 7,344 + | 5.0 | 78t | 50 |
| 3. | Roger Craig | 1983–1990 *8) | 121 | 1,686 | 7,064 | 4.2 | 71 | 50 |
| 4. | Ken Willard | 1965–1973 (9) | 125 | 1,582 | 5,930 | 3.7 | 69t | 45 |
| 5. | Garrison Hearst | 1997–2003 (7) | 73 | 1,189 | 5,535 | 4.7 | 96t | 26 |
| 6. | J.D. Smith | 1956–1964 (9) | 97 | 1,007 | 4,370 | 4.3 | 80t | 37 |
| 7. | Hugh McElhenny | 1952–1960 (9) | 97 | 877 | 4,288 | 4.9 | 89t | 35 |
| 8. | Kevan Barlow | 2001-2005 (5) | 72 | 891 | 3,614 | 4.1 | 78t | 24 |
| 9. | Steve Young (QB) | 1987–1999 (13) | 150 | 608 | 3,581 | 5.9 | 49t | 37 |
| 10. | Wendell Tyler | 1983–1986 (4) | 48 | 624 | 3,112 | 5.0 | 40 | 17 |
| 11. | Delvin Williams | 1974–1977 (4) | 54 | 669 | 2,966 | 4.4 | 80t | 20 |
| 12. | Wilbur Jackson | 1974–1979 (6) | 72 | 745 | 2,955 | 4.0 | 80 | 10 |
| 13. | Ricky Watters | 1992–1994 (3) | 43 | 653 | 2,840 | 4.3 | 43 | 25 |
| 14. | Charlie Garner | 1999–2000 (2) | 32 | 499 | 2,371 | 4.8 | 53 | 11 |
| 15. | Tom Rathman | 1986–1993 (8) | 115 | 516 | 1,902 | 3.7 | 35 | 26 |
| 16. | Vic Washington | 1971–1973 (3) | 40 | 483 | 1,813 | 3.8 | 42 | 14 |
| 17. | Paul Hofer | 1976–1981 (6) | 77 | 416 | 1,746 | 4.2 | 47 | 16 |
| 18. | Larry Schreiber | 1971–1975 (5) | 60 | 502 | 1,734 | 3.5 | 23 | 10 |
| 19. | Joe Montana (QB) | 1979–1992 (14) | 167 | 414 | 1,595 | 3.9 | 21 | 20 |
| 20. | Jeff Garcia (QB) | 1999–2003 (5) | 74 | 318 | 1,571 | 4.9 | 33 | 21 |
| | , does not include / | , does not include AAEC Statistics | | | | | | |

+ does not include AAFC Statistics

| | | MOST RUS | SHING YAF | RDS IN SINGI | LE SEASON | | |
|-----|-----------------|-------------|-----------|--------------|-----------|-------|----|
| | <u>Player</u> | <u>Year</u> | Att | <u>Yards</u> | Avg | Lg | TD |
| 1. | Frank Gore | 2006 | 312 | 1,695 | 5.4 | 72 | 8 |
| 2. | Garrison Hearst | 1998 | 310 | 1,570 | 5.1 | 96t | 7 |
| 3. | Roger Craig | 1988 | 310 | 1,502 | 4.8 | 46t | 9 |
| 4. | Wendell Tyler | 1984 | 246 | 1,262 | 5.1 | 40 | 7 |
| 5. | Charlie Garner | 1999 | 241 | 1,229 | 5.1 | 53 | 4 |
| 6. | Frank Gore | 2012 | 258 | 1,214 | 4.7 | 37 | 8 |
| 7. | Frank Gore | 2011 | 282 | 1,211 | 4.3 | 55 | 8 |
| 8. | Garrison Hearst | 2001 | 252 | 1,206 | 4.8 | (43t) | 4 |
| 9. | Delvin Williams | 1976 | 248 | 1,203 | 4.9 | 80t | 7 |
| 10. | Charlie Garner | 2000 | 258 | 1,142 | 4.4 | 42 | 7 |
| 11. | Frank Gore | 2013 | 276 | 1,128 | 4.1 | 51 | 9 |
| 12. | Frank Gore | 2009 | 229 | 1,120 | 4.9 | 80t | 10 |
| 13. | Frank Gore | 2013 | 255 | 1,106 | 4.3 | 55t | 4 |
| 13. | Frank Gore | 2007 | 260 | 1,102 | 4.2 | 43t | 5 |
| 14. | Roger Craig | 1989 | 271 | 1,054 | 3.9 | 27 | 6 |
| 15. | Roger Craig | 1985 | 214 | 1,050 | 4.9 | 62t | 9 |
| 16. | Joe Perry | 1954 | (173) | 1,049 | 6.1 | 58 | 8 |
| 17. | Frank Gore | 2008 | 240 | 1,036 | 4.3 | 41t | 6 |
| | J.D. Smith | 1959 | 207 | 1,036 | 5.0 | 73t | 10 |

(Led NFL) Led Conference

| MOST ATTEMPTS, Caree |
|----------------------|
|----------------------|

| | <u>Player</u> | <u>Att</u> |
|-----|-----------------|------------|
| 1. | Frank Gore | 2,442 |
| 2. | Roger Craig | 1,686 |
| 3. | Ken Willard | 1,582 |
| 4. | Joe Perry | 1,475 |
| 5. | Garrison Hearst | 1,189 |
| 6. | J.D. Smith | 1,007 |
| 7. | Kevan Barlow | 891 |
| 8. | Hugh McElhenny | 877 |
| 9. | Wilbur Jackson | 745 |
| 10. | Delvin Williams | 669 |
| | | |

MOST TOUCHDOWNS, Career

| | <u>Player</u> | שו |
|-----|------------------|-----|
| 1. | Frank Gore | .64 |
| 2. | Roger Craig | .50 |
| | Joe Perry | .50 |
| 4. | Ken Willard | |
| 5. | J.D. Smith | .37 |
| | Steve Young (QB) | .37 |
| 7. | Hugh McElhenny | .35 |
| 8. | Garrison Hearst | .26 |
| 9. | Tom Rathman | .26 |
| 10. | Ricky Watters | .25 |

HIGHEST RUSHING AVG., Career

| | <u>i luyol</u> | <u>riy</u> |
|-----|---------------------|------------|
| 1. | Steve Young (QB) | 5.89 |
| 2. | Wendell Tyler | 4.99 |
| 3. | Joe Perry | 4.98 |
| 4. | Jeff Garcia (QB) | 4.94 |
| 5. | Hugh McElhenny | 4.89 |
| 6. | Charlie Garner | 4.75 |
| 7. | Garrison Hearst | 4.66 |
| 8. | Frank Gore | 4.53 |
| | Delvin Williams | |
| 10. | Ricky Watters | 4.35 |
| | (min. 300 attempts) | |

100–YARD GAMES, Career

| | | <u>Games</u> |
|----|-----------------|--------------|
| 1. | Frank Gore | 39 |
| 2. | Joe Perry | 20 |
| 3. | Garrison Hearst | 16 |
| 4. | Roger Craig | 14 |
| | J.D. Smith | |
| | Hugh McFlhenny | |

1,000–YD SEASONS, Career

| | <u>Player</u> | | | | |
|------------------------------|-----------------|---|--|--|--|
| 1. | Frank Gore | 8 | | | |
| 2. | Garrison Hearst | 3 | | | |
| | Roger Craig | 3 | | | |
| 4. | Charlie Garner | 2 | | | |
| | Joe Perry | 2 | | | |
| CONSECUTIVE 1,000-YD SEASONS | | | | | |
| | Player Seasons | | | | |

| | <u>Player</u> | <u>Seasons</u> |
|----|---------------------------|----------------|
| 1. | Frank Gore (2011–14) | 4 |
| | Frank Gore (2006–09) | 4 |
| 3. | Charlie Garner (1999-00) | 2 |
| | Garrison Hearst (1997-98) | 2 |
| | Roger Craig (1988-89) | 2 |
| | Joe Perry (1953–54) | |

ALL-TIME REGULAR SEASON RUSHING

<u>TD</u>

Avg

PTS)

4

TOP SINGLE-GAME RUSHING

| MOST RUSHING YARDS | | | | | | | |
|--------------------|--------------------------|---------------------|-----|--|--|--|--|
| | <u>Player Game Yards</u> | | | | | | |
| 1. | Frank Gore | vs. Sea. (11/19/06) | 212 | | | | |
| 2. | Frank Gore | vs. Sea. (9/20/09) | 207 | | | | |
| 3. | Charlie Garner | at Dal. (9/24/00) | 201 | | | | |
| 4. | Garrison Hearst | vs. Det. (12/14/98) | 198 | | | | |
| 5. | Delvin Williams | at StL (10/31/76) | 194 | | | | |

MOST RUSHING ATTEMPTS

| | <u>Player</u> | <u>Game</u> | Att |
|----|-----------------|---------------------|-----|
| 1. | Charlie Garner | at Dal. (9/24/00) | 36 |
| 2. | Maurice Hicks | at Arz. (12/12/04) | 34 |
| | Delvin Williams | at StL (10/31/76) | 34 |
| 4. | Frank Gore | vs. Cle. (10/30/11) | 31 |
| | Frank Gore | at Den. (12/31/06) | 31 |
| | Garrison Hearst | vs. Sea. (12/1/02) | 31 |
| | J.D. Smith | at Bal. (10/7/62) | 31 |
| | J.D. Smith | at Chi. (10/14/62) | 31 |

MOST RUSHING TOUCHDOWNS

Player 1.

Billy Kilmer (QB)

HIG

Player

Game

at Min. (10/15/61)

| HEST RUSHING AVERAGE (10+ ATTEMI |
|----------------------------------|
| Game |

| 1. | Joe Perry | vs. Det. (11/2/58) | 13.4 |
|----|----------------|--------------------|------|
| 2. | Frank Gore | vs. Sea. (9/20/09) | 12.9 |
| 3. | Wilbur Jackson | vs. NO (11/27/77) | 11.9 |
| 4. | Hugh McElhenny | at Chi. (10/17/54) | 11.4 |
| 5. | Maurice Hicks | at StL (12/24/05) | 10.9 |
| | | | |

MOST CONSECUTIVE 100-YARD RUSHING GAMES Player Game(s) **Games** at Phi. (10/2/11) to at Was. (11/6/11) 1. Frank Gore 5 2. Garrison Hearst vs. NYG (11/30/98) to at NE (12/20/98) 4 vs. 0ak. (10/17/10) to vs. Den. (10/31/10) 3. Frank Gore 3 Frank Gore at Det. (11/12/06) to at StL (11/26/06) 3 at Bal. (10/7/62) to at GB (10/21/62) J.D. Smith 3 Billy Kilmer (QB) at Det. (10/1/61) to at Min. (10/15/61) 3

MOST RUSHING ATTEMPTS, Season

| | <u>Player</u> | <u>Att</u> |
|----|------------------------|------------|
| 1. | Frank Gore (2006) | 312 |
| 2. | Roger Craig (1988) | 310 |
| | Garrison Hearst (1998) | |
| 4. | Frank Gore (2011) | |
| | | 070 |

MOST RUSHING TOUCHDOWNS, Season

| <u>Player</u> | <u>ID</u> |
|-------------------------|-----------|
| Frank Gore (2009) | .10 |
| Derek Loville (1995) | |
| Ricky Watters (1993) | |
| Billy Kilmer, QB (1961) | |
| J.D. Smith (1959) | |
| Joe Perry (1953) | |
| | |

HIGHEST RUSHING AVG., Season

| | <u>Player</u> | <u>Avg</u> |
|----|------------------------|------------|
| 1. | Hugh McElhenny (1952) | 6.98 |
| 2. | Joe Perry (1958) | 6.06 |
| 3. | Joe Perry (1954) | 6.06 |
| 4. | Frank Gore (2006) | 5.43 |
| 5. | Delvin Williams (1975) | 5.39 |

MOST 100-YARD RUSHING GAMES, Season

| | <u>Player</u> | <u>Games</u> |
|----|------------------------|--------------|
| 1. | Frank Gore (2006) | 9 |
| | Roger Craig (1988) | |
| | Garrison Hearst (1998) | |
| 4. | Frank Gore (2011) | 5 |
| | Frank Gore (2009) | 5 |
| | J.D. Smith (1959) | 5 |
| | Joe Perry (1953) | |
| | | |

MOST CONSECUTIVE GAMES WITH A RUSHING TD

| | <u>Player</u> | Game(s) | <u>Games</u> |
|----|----------------|---|--------------|
| 1. | Joe Perry | at GB (11/22/53) to at GB (10/10/54) | 7 |
| 2. | Hugh McElhenny | vs. Was. (9/26/54) to vs. Det. (10/24/54) | 5 |

ALL-TIME REGULAR SEASON RECEIVING

| | ALL- | TIME LEADING | RECEIVER | ls (BY F | RECEPTIO | DNS) | | |
|-----|-------------------|----------------|------------|----------|--------------|------|-----|-----|
| | <u>Player</u> | <u>Years</u> | <u>Gms</u> | Rec | <u>Yards</u> | Avg | Lg | TD |
| 1. | Jerry Rice | 1985–2000 (16) | 238 | 1,281 | 19,247 | 15.0 | 96t | 176 |
| 2. | Terrell Owens | 1996–2003 (8) | 121 | 592 | 8,572 | 14.5 | 79t | 81 |
| 3. | Roger Craig (RB) | 1983–1990 (8) | 121 | 508 | 4,442 | 8.7 | 73 | 16 |
| 4. | Dwight Clark | 1979–1987 (9) | 134 | 506 | 6,750 | 13.3 | 80t | 48 |
| 5. | Vernon Davis (TE) | 2006-* (9) | 136 | 431 | 5,555 | 12.9 | 73t | 55 |
| 6. | Brent Jones (TE) | 1987–1997 (11) | 143 | 417 | 5,195 | 12.5 | 69t | 33 |
| 7. | Billy Wilson | 1951–1960 (10) | 100 | 407 | 5,902 | 14.5 | 77t | 49 |
| 8. | Gene Washington | 1969–1977 (9) | 124 | 371 | 6,664 | 18.0 | 79t | 59 |
| 9. | John Taylor | 1987–1995 (9) | 121 | 347 | 5,598 | 16.1 | 97t | 43 |
| 10. | Frank Gore (RB) | 2005-2014 (10) | 148 | 342 | 2,883 | 8.4 | 55t | 11 |
| 11. | J.J. Stokes | 1995–2002 (8) | 111 | 327 | 4,139 | 12.7 | 53 | 30 |
| 12. | Michael Crabtree | 2009-2014 (6) | 79 | 347 | 4,327 | 12.5 | 60t | 26 |
| 13. | Freddie Solomon | 1978-1985 (8) | 114 | 310 | 4,873 | 15.7 | 93t | 43 |
| 14. | Tom Rathman | 1986–1993 (8) | 115 | 294 | 2,490 | 8.5 | 36 | 8 |
| 15. | Bernie Casey | 1961–1966 (6) | 79 | 277 | 4,008 | 14.5 | 68t | 27 |
| 16. | Ken Willard (RB) | 1965-1973 (9) | 125 | 273 | 2,156 | 7.9 | 62 | 16 |
| 17. | Gordie Soltau | 1950-1958 (9) | 107 | 249 | 3,487 | 14.0 | 54t | 25 |
| 18. | Earl Cooper | 1980-1985 (6) | 88 | 213 | 1,908 | 9.0 | 73t | 12 |
| 19. | Dave Parks | 1964–1967 (4) | 50 | 208 | 3,334 | 16.0 | 83t | 27 |
| 20. | Monty Stickles | 1960–1967 (8) | 102 | 207 | 2,993 | 14.5 | 54 | 14 |
| | | MOST RECEPT | IONS IN S | INGLES | FASON | | | |

| | | MOST RE | CEPTIONS | IN SINGLE S | SEASON | | |
|-----|--------------------|-------------|----------|--------------|--------|-----|--------------|
| | <u>Player</u> | <u>Year</u> | Rec | Yards | Avg | Lg | <u>TD</u> |
| 1. | Jerry Rice | 1995 | 122 | 1.848 | 15.1 | 81t | 15 |
| 2. | Jerry Rice | 1994 | 112 | 1.499 | 13.4 | 69t | 13 |
| 3. | Jerry Rice | 1996 | 108 | 1,254 | 11.6 | 39 | 8 |
| 4. | Terrell Owens | 2002 | 100 | 1,300 | 13.0 | 76t | (13) |
| | Jerry Rice | 1990 | 100 | 1.502 | 15.0 | 64t | $\boxed{13}$ |
| 6. | Jerry Rice | 1993 | 98 | 1,503 | 15.3 | 80t | (15) |
| 7. | Terrell Owens | 2000 | 97 | 1,451 | 15.0 | 69t | 13 |
| 8. | Terrell Owens | 2001 | 93 | 1,412 | 15.2 | 60t | (16) |
| 9. | Roger Craig | 1985 | 92 | 1,016 | 11.0 | 73 | 6 |
| 10. | Derek Loville (RB) | 1995 | 87 | 662 | 7.6 | 31 | 3 |
| 11. | Jerry Rice | 1986 | 86 | 1.570 | 18.3 | 66t | (15) |
| 12. | Anquan Boldin | 2013 | 85 | 1,179 | 13.9 | 63 | 7 |
| | Michael Crabtree | 2012 | 85 | 1,105 | 13.0 | 49t | 9 |
| | Dwight Clark | 1981 | 85 | 1,105 | 13.0 | 78t | 4 |
| 15. | Jerry Rice | 1992 | 84 | 1,201 | 14.3 | 80t | 10 |
| 16. | Anquan Boldin | 2014 | 83 | 1,062 | 12.8 | 76t | 5 |
| | Earl Cooper | 1980 | 83 | 567 | 6.8 | 66t | 4 |
| 17. | Eric Johnson | 2004 | 82 | 825 | 10.1 | 25 | 2 |
| | Jerry Rice | 1998 | 82 | 1,157 | 14.1 | 75t | 9 |
| | Jerry Rice | 1989 | 82 | 1,483 | 18.1 | 68t | (17) |
| | Dwight Clark | 1980 | 82 | 991 | 12.1 | 71t | 8 |



Led Conference

| | <u>Player</u> | <u>Yds</u> |
|-----|----------------------------------|------------|
| 1. | Jerry Rice | 19,247 |
| 2. | Terrell Owens | |
| 3. | Dwight Clark | 6,750 |
| 4. | Gene Washington | 6,664 |
| 5. | Billy Wilson | 5,902 |
| 6. | John Taylor | 5,598 |
| 7. | Vernon Davis (TE) | 5,555 |
| 8. | Brent Jones (TE) | 5,195 |
| 9. | Freddie Solomon | 4,873 |
| 10. | Roger Craig (RB) | 4,442 |
| | MOST TOUCHDOWNS, Care | er |
| | <u>Player</u> | <u>TD</u> |
| 1. | Jerry Rice | 176 |
| 2. | Terrell Owens | |
| 3. | Gene Washington | 59 |
| 4. | Vernon Davis (TE) | 55 |
| 5. | Billy Wilson | |
| 6. | Dwight Clark | 48 |
| 7. | Freddie Solomon | 43 |
| | John Taylor | 43 |
| 9. | Brent Jones (TE) | 33 |
| 10. | J.J. Stokes | 30 |
| | BEST RECEIVING AVG., Care | <u>er</u> |
| | Player | <u>Avg</u> |
| 1. | Gene Washington | 18.0 |
| 2. | John Taylor | |
| 3. | Dave Parks | |
| 4. | Freddie Solomon | |
| 5. | Jerry Rice | |
| | (min_200 recents) | |

MOST RECEIVING YARDS, Career

100-YARD GAMES, Career

| | Player | <u>Games</u> |
|----|--|---------------------------------------|
| 1. | Jerry Rice | 66 |
| 2. | Terrell Owens | 25 |
| 3. | Gene Washington | 17 |
| 4. | Dwight Clark | 16 |
| 5. | John Taylor | 12 |
| | | |
| | 1,000–YD SEASONS, Care | <u>er</u> |
| | | <u>er</u> <u>Seasons</u> |
| 1. | | <u>Seasons</u> |
| 2. | Player Jerry Rice Terrell Owens | <u>Seasons</u> 12 5 |
| 2. | Player Jerry Rice Terrell Owens Anquan Boldin | <u>Seasons</u> 12 5 2 |
| 2. | Player Jerry Rice Terrell Owens | <u>Seasons</u> 12 5 2 |

ALL-TIME REGULAR SEASON RECEIVING

TD 5

4

3

TOP SINGLE-GAME RECEIVING

| | WOST RECEVING TARBS | | | | | |
|-----|---------------------|-----------------------|--------------|--|--|--|
| | <u>Player</u> | <u>Game</u> | Yards | | | |
| 1. | Jerry Rice | vs. Min. (12/18/95) | 289 | | | |
| 2. | John Taylor | at LA Rams (12/11/89) | 286 | | | |
| 3. | Terrell Owens | vs. Chi. (12/17/00) | 283 | | | |
| 4. | Jerry Rice | vs. LA Rams (12/9/85) | 241 | | | |
| 5. | Dave Parks | at Bal. (10/3/65) | 231 | | | |
| 6. | Jerry Rice | at Atl. (10/14/90) | 225 | | | |
| | Bernie Casey | at Chi. (11/13/66) | 225 | | | |
| 8. | Anquan Boldin | vs. GB (9/8/13) | 208 | | | |
| 9. | Jerry Rice | at Was. (11/17/86) | 204 | | | |
| 10. | Gordie Soltau | at NYG (11/9/52) | 196 | | | |
| | | | | | | |

| | MOST RECEPTIONS | | | | | | |
|----|------------------------|------------------------|----|--|--|--|--|
| | <u>Player Game Rec</u> | | | | | | |
| 1. | Terrell Owens | vs. Chi. (12/17/00) | 20 | | | | |
| 2. | Jerry Rice | vs. LA Rams (11/20/94) | 16 | | | | |
| 3. | Jerry Rice | vs. Min. (12/18/95) | 14 | | | | |
| 4. | Anquan Boldin | vs. GB (9/8/13) | 13 | | | | |
| | Eric Johnson | vs. Arz. (10/10/04) | 13 | | | | |
| | Terrell Owens | vs. Phi. (11/25/02) | 13 | | | | |
| | Jerry Rice | at Atl. (10/14/90) | 13 | | | | |

| MOST RECEIVING TOUCHDOWNS | | | |
|---------------------------|--------------------|--|--|
| <u>Player</u> | <u>Game</u> | | |
| Jerry Rice | at Atl. (10/14/90) | | |
| Jerry Rice | at TB (11/14/93) | | |

(17 times) Last: Vernon Davis

1. 2.

3.

RECEIVING AVERAGE (5+ ATTEMPTS)

at Hou. (10/25/09)

| | <u>Player</u> | <u>Game</u> | <u>Avg</u> |
|----|-----------------|---------------------------|------------|
| 1. | John Taylor | at Atl. (12/3/89), 5–162 | 32.4 |
| 2. | Jerry Rice | at Dal. (11/12/95), 5–161 | 32.2 |
| 3. | Gene Washington | vs. NE (10/31/71), 5–160 | 32.0 |
| 4. | Jerry Rice | at GB (11/4/90), 6–187 | 31.2 |
| 5. | Billy Wilson | at Bal. (12/2/56), 5–148 | 29.6 |

| | MOST CONSECUTIVE GAMES WITH A RECEPTION | | | | | | |
|----|---|--------------------------|------|--|--|--|--|
| | Player Game(s) Games | | | | | | |
| 1. | Jerry Rice | (12/9/85) to (12/23/00) | 225* | | | | |
| 2. | Terrell Owens | (10/20/96) to (12/21/03) | 115 | | | | |
| 3. | Dwight Clark | (9/14/80 to (9/13/87) | 105 | | | | |

* NFL Record (streak extended to 274 in '04 as member of Raiders)

MOST RECEIVING TOUCHDOWNS, Season

| | <u>Player</u> | <u>TD</u> |
|----|-------------------------------------|-----------|
| 1. | Jerry Rice (1987) | 22 |
| 2. | Jerry Rice (1989) | 17 |
| 3. | Terrell Owens (2001) | 16 |
| 4. | Jerry Rice (1995) | 15 |
| | Jerry Rice (1993) | 15 |
| | Jerry Rice (1986) | 15 |
| 7. | Terrell Owens (1998) | 14 |
| | Jerry Rice (1991) | 14 |
| 9. | (6 times) Last: Vernon Davis (2013) | 13 |
| | | |

MOST RECEIVING YARDS, Season

| | <u>Player</u> | <u>Yards</u> |
|----|----------------------|--------------|
| 1. | Jerry Rice (1995) | 1,848 |
| 2. | Jerry Rice (1986) | 1,570 |
| 3. | Jerry Rice (1993) | 1,503 |
| 4. | Jerry Rice (1990) | 1,502 |
| 5. | Jerry Rice (1994) | 1,499 |
| 6. | Jerry Rice (1989) | 1,483 |
| 7. | Terrell Owens (2000) | 1,451 |
| 8. | Terrell Owens (2001) | 1,412 |
| 9. | Dave Parks (1965) | 1,344 |
| 10 | . Jerry Rice (1988) | 1,306 |

CONSECUTIVE GAMES WITH A TOUCHDOWN RECEPTION

| | <u>Player</u> | <u>Games</u> |
|----|-------------------------------------|--------------|
| 1. | Jerry Rice (12/19/86 to 12/27/87) | 13 |
| 2. | Terrell Owens (11/8/98 to 12/27/98) | 8 |
| | Jerry Rice (12/8/89 to 11/27/89) | 8 |
| | Dave Parks (11/7/65 to 9/11/66) | |

BEST RECEIVING AVERAGE, Season

| | <u>Player</u> | <u>Avg</u> |
|----|------------------------|------------|
| 1. | Freddie Solomon (1983) | 21.4 |
| 2. | Gene Washington (1974) | 21.2 |
| 3. | Gene Washington (1970) | 20.8 |
| 4. | Jerry Rice (1988) | 20.4 |
| 5. | Gene Washington (1972) | 20.0 |
| | (min. 25 receptions) | |

MOST 100-YARD RECEIVING GAMES, Season

| | <u>Player</u> | Games |
|----|----------------------|--------------|
| 1. | Jerry Rice (1995) | 9 |
| | Jerry Rice (1989) | |
| 3. | Jerry Rice (1990) | 7 |
| | Terrell Owens (2001) | |
| | Dwight Clark (1982) | |

CONSECUTIVE 100-YARD RECEIVING GAMES

| | <u>Player</u> | <u>Games</u> |
|----|-------------------------------------|--------------|
| 1. | Jerry Rice (10/29/95 to 11/20/95) | 4 |
| 2. | Jerry Rice (12/10/95 to 12/24/95) | 3 |
| | Jerry Rice (9/10/89 to 9/24/89) | 3 |
| | Jerry Rice (9/11/88 to 9/25/88) | |
| | Jerry Rice (11/15/87 to 11/29/87) | 3 |
| | Dwight Clark (12/11/82 to 12/26/82) | 3 |
| | Dwight Clark (9/12/82 to 11/21/82) | |

ALL-TIME REGULAR SEASON SCRIMMAGE YARDS

| | ALL-TIMI | E LEADERS IN TO | DTAL | YARDS F | ROM SC | RIMM | IGE | |
|-----|----------------------|---------------------|------------|----------------|--------------|------|---------------|-----|
| | <u>Player</u> | <u>Years</u> | <u>Gms</u> | Touches | <u>Yards</u> | Avg | <u>Yds/Gm</u> | TD |
| 1. | Jerry Rice (WR) | 1985–2000 (16) | 238 | 1,365 | 19,872 | 14.6 | 83.5 | 186 |
| 2. | Frank Gore (RB) | 2005–2014 (10) | 148 | 2,784 | 13,956 | 5.0 | 94.3 | 75 |
| 3. | Roger Craig (RB) | 1983–1990 (8) | 121 | 2,194 | 11,506 | 5.2 | 95.1 | 66 |
| 4. | Terrell Owens (WR) | 1996–2003 (8) | 121 | 613 | 8,734 | 14.2 | 72.2 | 83 |
| 5. | Joe Perry (RB) | 1950-1960, '63 (12) | 131 | 1,660 | 8,624 | 5.2 | 65.8 | 57 |
| 6. | Ken Willard (RB) | 1965–1973 (9) | 125 | 1,855 | 8,086 | 4.4 | 64.7 | 61 |
| 7. | Garrison Hearst (RB) | 1997–2003 (7) | 73 | 1,363 | 7,139 | 5.2 | 97.8 | 33 |
| 8. | Hugh McElhenny (HB) | 1952–1960 (9) | 97 | 1,072 | 6,954 | 6.5 | 71.7 | 50 |
| 9. | Dwight Clark (WR) | 1979–1987 (9) | 134 | 512 | 6,800 | 13.3 | 50.7 | 48 |
| 10. | Gene Washington (WR) | 1969–1977 (9) | 124 | 376 | 6,663 | 17.7 | 53.7 | 59 |
| 11. | Billy Wilson (E) | 1951–1960 (10) | 100 | 407 | 5,902 | 14.5 | 59.0 | 49 |
| 12. | John Taylor (WR) | 1987–1995 (9) | 121 | 353 | 5,629 | 15.9 | 46.5 | 43 |
| 13. | Vernon Davis (TE) | 2006-* (9) | 136 | 437 | 5,570 | 12.7 | 41.0 | 55 |
| 14. | J.D. Smith (HB) | 1956–1964 (9) | 97 | 1,128 | 5,479 | 4.9 | 56.5 | 42 |
| 15. | Freddie Solomon (WR) | 1978–1985 (8) | 114 | 357 | 5,202 | 14.6 | 45.6 | 46 |
| 16. | Brent Jones (TE) | 1987–1997 (11) | 143 | 417 | 5,195 | 12.5 | 36.3 | 33 |
| 17. | Kevan Barlow (RB) | 2001–2005 (5) | 72 | 1,028 | 4,757 | 4.6 | 66.1 | 27 |
| 18. | Tom Rathman (RB) | 1986–1993 (8) | 115 | 810 | 4,392 | 5.4 | 38.2 | 34 |
| 19. | Ricky Watters (RB) | 1992–1994 (3) | 43 | 793 | 4,290 | 5.4 | 99.8 | 33 |
| 20. | Wilbur Jackson (RB) | 1974–1979 (6) | 72 | 893 | 4,188 | 4.7 | 58.2 | 13 |

| | MOST 1 | TOTAL YAR | RDS FROM SC | RIMMAGE I | N SINGLE S | EASON | |
|-----|-----------------|-------------|----------------|--------------|------------|---------------|---------------|
| | <u>Player</u> | <u>Year</u> | Touches | <u>Yards</u> | Avg | <u>Yds/Gm</u> | TD |
| 1. | Frank Gore | 2006 | 373 | 2,180 | 5.8 | 136.3 | 9 |
| 2. | Garrison Hearst | 1998 | 349 | 2,105 | 6.0 | 131.6 | 9 |
| 3. | Roger Craig | 1985 | 306 | 2.066 | 6.8 | 129.1 | 15 |
| 4. | Roger Craig | 1988 | 386 | 2,036 | 5.3 | (127.3) | 10 |
| 5. | Jerry Rice | 1995 | 127 | 1,884 | 14.8 | 117.8 | 16 |
| 6. | Charlie Garner | 2000 | 326 | 1,789 | 5.5 | 111.8 | 10 |
| 7. | Charlie Garner | 1999 | 297 | 1,764 | 5.9 | 110.3 | 6 |
| 8. | Jerry Rice | 1986 | 96 | 1,642 | 17.1 | 102.6 | 16 |
| 9. | Ricky Watters | 1994 | 305 | 1,596 | 5.2 | 99.8 | 11 |
| 10. | Jerry Rice | 1994 | 119 | 1,592 | 13.4 | 99.5 | 15 |
| 11. | Jerry Rice | 1993 | 101 | 1,572 | 15.6 | 98.3 | $\bigcirc 16$ |
| 12. | Garrison Hearst | 2001 | 293 | 1,553 | 5.3 | 97.1 | 5 |
| 13. | Frank Gore | 2007 | 313 | 1,538 | 4.9 | 102.5 | 6 |
| 14. | Roger Craig | 1989 | 320 | 1,527 | 4.8 | 95.4 | 7 |
| 15. | Frank Gore | 2009 | 281 | 1,526 | 5.4 | 109.0 | 13 |
| Led | NFL Led Confer | ence | | | | | |

| 1. | Frank Gore | / 84 |
|--|-------------------------------------|---|
| 2. | Roger Craig2, | 194 |
| 3. | Ken Willard1,8 | |
| 4. | Joe Perry1, | |
| 5. | Jerry Rice1, | |
| 6. | Garrison Hearst1, | 363 |
| 7. | J.D. Smith1, | 128 |
| 8. | Hugh McElhenny1, | 072 |
| 9. | Kevan Barlow1, | 028 |
| 10. | Wilbur Jackson | 893 |
| | | |
| | BEST YARDS PER TOUCH, Career | |
| | Diavar | A |
| | <u>Player</u> | Avg |
| 1. | Jerry Rice1 | |
| 1. 2. | Jerry Rice1 | 4.6 |
| | Jerry Rice1 | 4.6 6.5 |
| 2. | Jerry Rice1 Hugh McElhenny | 4.6 6.5 5.4 |
| 2. 3. | Jerry Rice | 4.6 6.5 5.4 5.4 |
| 2. 3. 4. | Jerry Rice | 4.6 6.5 5.4 5.4 5.2 5.2 5.2 |
| 2. 3. 4. 5. | Jerry Rice | 4.6 6.5 5.4 5.4 5.2 5.2 5.2 |
| 2. 3. 4. 5. 6. | Jerry Rice | 4.6 6.5 5.4 5.4 5.2 5.2 5.2 |
| 2. 3. 4. 5. 6. 7. | Jerry Rice | 4.6 6.5 5.4 5.4 5.2 5.2 5.2 5.2 5.2 |
| 2. 3. 4. 5. 6. 7. 8. | Jerry Rice | 4.6 6.5 5.4 5.2 5.2 5.2 5.2 5.2 5.2 5.1 5.0 |
| 2. 3. 4. 5. 6. 7. 8. 9. | Jerry Rice | 4.6 6.5 5.4 5.2 5.2 5.2 5.2 5.2 5.2 5.1 5.0 |

MOST TOUCHES, Career

Touches

<u>Player</u>

MOST TOUCHES, Season

| | <u>Player</u> | <u>Touches</u> |
|----|------------------------|----------------|
| 1. | Roger Craig (1988) | |
| 2. | Frank Gore (2006) | 373 |
| 3. | Garrison Hearst (1998) | 349 |
| 4. | Charlie Garner (2000) | 326 |
| 5. | Roger Craig (1989) | 320 |
| | | |

BEST YARDS PER TOUCH, Season

| | <u>Player</u> | Avg |
|----|----------------------|------|
| 1. | Jerry Rice (1993) | 15.6 |
| 2. | Dwight Clark (1982) | 15.2 |
| 3. | Jerry Rice (1995) | 14.8 |
| 4. | Jerry Rice (1990) | 14.7 |
| 5. | Terrell Owens (2000) | 14.6 |
| | (min. 100 touches) | |

TOP SINGLE-GAME SCRIMMAGE YARD TOTALS

| | MOST Y | ARDS IN SINGLE GAME | | | MOST TOUCHE | S IN SINGLE GAME | |
|-----|-----------------|-----------------------|--------------|-----|----------------------------|---------------------|----------------|
| | <u>Player</u> | <u>Game</u> | <u>Yards</u> | | <u>Player</u> | <u>Game</u> | Touches |
| 1. | Jerry Rice | vs. Min. (12/18/95) | 299 | 1. | Maurice Hicks | at Arz. (12/12/04) | 39 |
| 2. | Terrell Owens | vs. Chi. (12/17/00) | 288 | | Charlie Garner | at Dal. (9/24/00) | 39 |
| 3. | John Taylor | at LA Rams (12/11/89) | 286 | 3. | Delvin Williams | at StL (10/31/76) | 35 |
| 4. | Delvin Williams | vs. Was. (11/7/76) | 279 | 4. | Derek Loville | vs. Buf. (12/3/95) | 34 |
| 5. | Jerry Rice | vs. LA Rams (12/9/85) | 255 | 5. | Frank Gore | at Den. (12/31/06) | 33 |
| 6. | Frank Gore | vs. Sea. (9/20/09) | 246 | | Frank Gore | at Sea. (12/14/06) | 33 |
| 7. | Frank Gore | vs. Sea. (11/19/06) | 238 | | Kevan Barlow | at Phi. (12/21/03) | 33 |
| 8. | Charlie Garner | at Dal. (9/24/00) | 235 | | Garrison Hearst | vs. Sea. (12/1/02) | 33 |
| 9. | Dave Parks | at Bal. (10/3/65) | 231 | | J.D. Smith | at Bal. (10/7/62) | 33 |
| 10. | Garrison Hearst | vs. NYJ (9/6/98) | 225 | 10. | (4 times) Last: Frank Gore | vs. Det. (12/27/09) | 32 |
| | Jerry Rice | at Atl. (10/14/90) | 225 | | . , | | |
| | Bernie Casey | at Chi. (11/13/66) | 225 | | | | |

ALL-TIME REGULAR SEASON INTERCEPTIONS

| | | ALL-TIME | INTERCEP | TION LEA | DERS | | | |
|-----|---------------------------------------|--------------------------------|------------|----------|--------------|-------------|-----------|------------|
| | <u>Player</u> | <u>Years</u> | <u>Gms</u> | INT | <u>Yards</u> | <u>Avg</u> | Lg | TD |
| 1. | Ronnie Lott | 1981–1990 (10) | 129 | 51 | 643 | 12.6 | 83t | 5 |
| 2. | Jimmy Johnson | 1961–1976 (16) | 213 | 47 | 615 | 13.1 | 63 | 2 |
| | Kermit Alexander | 1963–1969 (7) | 94 | 36 | 499 | 13.9 | 66t | 1 |
| | Merton Hanks | 1991–1998 (8) | 125 | 31 | 380 | 12.3 | 67t | 2 |
| | Dwight Hicks | 1979–1985 (7) | 96 | 30 | 586 | 19.5 | 72 | 3 |
| | Lowell Wagner | 1950–1953, '55 | | 25 | 331 | 13.2 | 40 | 0 |
| 7. | Tony Parrish | 2002–2006 (5) | 66 | 22 | 504 | 22.9 | 60 | 1 |
| | Don Griffin | 1986–1993 (8) | 114 | 22 | 49 | 2.2 | 23 | 0 |
| 10 | Rex Berry | 1951–1956 (6) | 66 | 22 | 404 | 18.4 | 44t | 3 |
| 10. | | 1959–1961 (3) | 38 | 21 | 294 | 14.0 | 40 | 0 |
| 11. | This med offere | 1993–1999 (7) | 111 | 20 | 325 | 16.3 | 73t | 3 |
| 10 | Dick Moegle | 1955–1959 (5) | 47 | 20 | 232 | 11.6 | 40 | 1 |
| | Zack Bronson | 1997–2003 (7) | 84 | 19 | 346 | 18.2 | 97t | 2 2 |
| 14. | Eric Wright | 1981–1990 (10) | | 18 | 256 | 14.2 | 60t | |
| 10 | Bruce Taylor | 1970–1977 (8) | 109 88 | 18 | 201 | 11.2 | 70 82 | 0 1 |
| 10. | Carlton Williamson Tim McKver | 1981–1987 (7) 1986–1989 (4) | 00 51 | 17 16 | 294 62 | 17.3 3.9 | ە2 21t | 1 |
| 17. | · · · · · · · · · · · · · · · · · · · | 2006–2008 (3) | 46 | 15 | 151 | 3.9 10.1 | 42 | 1 |
| 10. | Abe Woodson | 1958–1964 (7) | 40 89 | 15 | 159 | 10.1 | 42 61 | 0 |
| 20. | | 2007–2012 (6) | 81 | 13 | 152 | 10.0 | 39t | 1 |
| 20. | Skip Vanderbundt | 1969–1977 (9) | 119 | 14 | 165 | 11.8 | 37t | 2 |
| | Frank Nunley | 1967–1976 (10) | | 14 | 136 | 9.7 | 24 | 0 |
| | Dave Wilcox | 1964–1974 (11) | | 14 | 149 | 10.6 | 35 | 1 |
| | | MOST INTERC | | IN SINGL | E SEASON | | | |
| | Player | Year | INT | Yards | Avq | L | α | TD |
| 1. | Ronnie Lott | 1986 | | 134 | 13.4 | 57 | | 1 |
| | Dave Baker | 1960 | 10 | 96 | 9.6 | 2 | 8 | 0 |
| 3. | Tony Parrish | 2003 | 9 | 202 | 22.4 | 4 | 9 | 0 |
| | Dwight Hicks | 1981 | 9 | 239 | 26.6 | 7 | 2 | 1 |
| | Kermit Alexander | 1968 | 9 | 155 | 17.2 | 66 | St | 1 |
| | Lowell Wagner | 1951 | 9 | 115 | 12.8 | 4 | 0 | 0 |
| 7. | Walt Harris | 2006 | 8 | 84 | 10.5 | 4 | 2 | 1 |
| | Dick Moegle | 1957 | 8 | 107 | 13.4 | 4 | 0 | 0 |
| | Jim Cason | 1951 | 8 | 147 | 18.4 | 65 | ōt | 1 |
| 10. | Tony Parrish | 2002 | 7 | 204 | 29.1 | 6 | 0 | 0 |
| | Ahmed Plummer | 2001 | 7 | 45 | 6.4 | 2 | 4 | 0 |
| | Zack Bronson | 2001 | 7 | 165 | 23.6 | 97 | 't | \bigcirc |
| | Merton Hanks | 1994 | 7 | 93 | 13.3 | 3 | 8 | 0 |
| | Dave Waymer | 1990 | 7 | 64 | 9.1 | 2 | 4 | 0 |
| | Tim McKyer | 1988 | 7 | 11 | 1.6 | | 7 | 0 |
| | Eric Wright | 1983 | \bigcirc | 164 | 23.4 | 60 |)t | \bigcirc |
| | Ronnie Lott | 1981 | 7 | 117 | 16.7 | 41 | t | \bigcirc |
| | Rex Berry | 1953 | 7 | 142 | 20.3 | 2 | 9 | \bigcirc |
| Led | NFL Led Conferen | се | | | | | | |

| | MOST INT RETURN YARDS, Ca | reer |
|-----|------------------------------------|---------------|
| | <u>Player</u> | <u>Yards</u> |
| 1. | Ronnie Lott | 643 |
| 2. | Jimmy Johnson | 615 |
| 3. | Dwight Hicks | 586 |
| 4. | Tony Parrish | 504 |
| 5. | Kermit Alexander | 499 |
| 6. | Rex Berry | 404 |
| 7. | Merton Hanks | 380 |
| 8. | Zack Bronson | |
| 9. | Lowell Wagner | 331 |
| 10. | Tim McDonald | |
| M | <u>OST INTS RETURNED FOR TD, (</u> | <u>Career</u> |
| | <u>Player</u> | <u>TD</u> |
| 1. | Ronnie Lott | 5 |
| 2. | Rex Berry | 3 |
| | Dwight Hicks | 3 |
| | Tim McDonald | 3 |
| | Deion Sanders | |
| 6. | (10 Players) Last: Patrick Willis | 2 |
| Ī | MOST INT RETURN YARDS, Sea | |
| | <u>Player</u> | <u>Yards</u> |
| 1. | Deion Sanders (1994) | |
| 2. | Dwight Hicks (1981) | 239 |
| 3. | Tony Parrish (2002) | 204 |
| 4. | Tony Parrish (2004) | |
| 5. | Zack Bronson (2001) | 165 |
| MC | <u>ost ints returned for td, s</u> | |
| | <u>Player</u> | <u>TD</u> |
| 1. | Deion Sanders (1994) | 3 |
| | Ronnie Lott (1981) | 3 |
| 3. | Zack Bronson (2001) | 2 |
| | Tim McDonald (1995) | 2 |
| | Ken Norton (1995) | |
| | Tom Holmoe (1986) | 2 |
| | Dwight Hicks (1983) | 2 |
| | Eric Wright (1983) | 2 |
| | Skip Vanderbundt (1972) | |
| ļ | MOST INTS BY A NON–DB, Sea | |
| | <u>Player</u> | INT |
| 1. | Jim Fahnhorst, LB (1986) | |
| | Keena Turner, LB (1984) | 4 |
| | Frank Nunley, LB (1974) | 4 |

TOP SINGLE-GAME INTERCEPTION TOTALS

| | MOST INTE | RCEPTIONS IN SINGLE GAM | E | M | DST INTERCEPTION F | RETURN YARDS IN SING | LE GAME |
|----|---------------|--------------------------|------|-----|--------------------|----------------------|---------|
| | <u>Player</u> | <u>Game</u> | INT | | Player | Game | Yards |
| 1. | Dave Baker | at LA Rams (12/4/60) | 4 | 1. | Dwight Hicks | at Was. (10/4/81) | 104 |
| 2. | Walt Harris | vs. 0ak. (10/8/06) | 3 | 2. | Zack Bronson | at Chi. (10/28/01) | 97 |
| | Ronnie Heard | vs. Arz. (10/27/02) | 3 | 3. | Merton Hanks | vs. NO (11/22/93) | 94 |
| | Rod Woodson | vs. NO (9/14/97) | 3 | | Al Randolph | vs. Chi. (12/11/66) | 94 |
| | Eric Wright | at Min. (9/8/83) | 3 | 5. | Deion Sanders | at Atl. (10/16/94) | 93 |
| | Tony Leonard | vs. Cin. (10/1/78) | 3 | 6. | Deion Sanders | at SD (12/11/94) | 90 |
| | Dave Baker | at Dal. (11/20/60) | 3 | | Kermit Alexander | at Pit. (11/24/68) | 90 |
| | | | | 8. | NaVorro Bowman | vs. Atl. (12/23/13) | 89 |
| | MOST INTS RET | URNED FOR TD IN SINGLE C | GAME | 9. | Tory Nixon | at GB (10/26/86) | 88 |
| | <u>Player</u> | <u>Game</u> | INT | 10. | Patrick Willis | at Sea. (9/14/08) | 86 |
| 1. | Ken Norton | at StL (10/22/95) | 2 | | Eric Davis | vs. StL (11/26/95) | 86 |
| 2. | 51 Players | 70 Times | 1 | | | . , | |

ALL-TIME REGULAR SEASON SACKS

ALL-TIME SACK LEADERS

| | <u>Player</u> | <u>Years</u> | Sacks |
|-----|------------------------|----------------|--------------|
| 1. | Bryant Young (DT) | 1994–2007 (14) | 89.5 |
| 2. | Charles Haley (LB) | 1986–1999 (7) | 66.5 |
| 3. | Dana Stubblefield (DT) | 1993-2002 (7) | 46.5 |
| 4. | Dwaine Board (DE) | 1982-1988 (10) | 45.0 |
| 5. | Aldon Smith (LB) | 2011-2014 (4) | 44.0 |
| 6. | Justin Smith (DT) | 2008–2014 (7) | 43.5 |
| 7. | Ahmad Brooks (LB) | 2009-* (6) | 39.0 |
| 8. | Chris Doleman (DE) | 1996–1998 (3) | 38.0 |
| 9. | Andre Carter (DE) | 2001-2005 (5) | 32.0 |
| 10. | Jeff Stover (DE) | 1982–1988 (7) | 30.5 |
| 11. | Roy Barker (DE) | 1996–1998 (3) | 30.0 |
| 12. | Pierce Holt (DE) | 1988–1992 (5) | 29.5 |
| 13. | Larry Roberts (DE) | 1986–1993 (8) | 28.0 |
| | Fred Dean (DE) | 1981–1985 (5) | 28.0 |
| 15. | Tim Harris (LB) | 1991–1995 (4) | 26.0 |
| 16. | Kevin Fagan (DE) | 1987–1993 (7) | 25.5 |
| 17. | Dennis Brown (DE) | 1990–1996 (7) | 24.5 |
| 18. | Michael Carter (NT) | 1984–1992 (9) | 22.5 |
| 19. | Parys Haralson (LB) | 2006-2012 (7) | 21.5 |
| | Julian Peterson (LB) | 2000–2005 (6) | 21.5 |
| | | | |

Note: Includes figures since 1982, when sacks first became an official statistic

ALL-TIME REGULAR SEASON PUNTING

| | ALL-TIME LEADING PUNTERS (BY AVERAGE) | | | | | | | | | | |
|-----|---------------------------------------|----------------|-------|--------------|------------|------------|----|-------------|------------|--|--|
| | <u>Player</u> | <u>Years</u> | Punts | <u>Yards</u> | <u>Avg</u> | <u>Net</u> | Lg | <u>In20</u> | Blk | | |
| 1. | Andy Lee | 2004-2014 (11) | 941 | 43,468 | 46.2 | 39.5 | 82 | 300 | 4 | | |
| 2. | Tommy Davis | 1959–1969 (11) | 511 | 22,833 | 44.7 | NA | 82 | NA | 2 | | |
| 3. | Frankie Albert | 1950–1952 (3) | 139 | 5,830 | 41.9 | NA | 70 | NA | 1 | | |
| 4. | Tommy Thompson | 1995–1997 (3) | 208 | 8,711 | 41.9 | 35.6 | 65 | 55 | 3 | | |
| 5. | Tom Wittum | 1973–1977 (5) | 380 | 15,494 | 40.8 | NA | 68 | NA | 9 | | |
| 6. | Jim Miller | 1980–1982 (3) | 214 | 8,686 | 40.6 | 31.7 | 80 | 36 | 1 | | |
| 7. | Jason Baker | 2001-2002 (2) | 111 | 4,501 | 40.5 | 34.1 | 64 | 33 | 0 | | |
| 8. | Max Runager | 1984–1988 (5) | 281 | 11,394 | 40.5 | 33.8 | 62 | 36 | 1 | | |
| 9. | Klaus Wilmsmeyer | 1992–1994 (3) | 145 | 5,871 | 40.5 | 35.0 | 61 | 48 | 0 | | |
| 10. | Chad Stanley | 1999–2000 (2) | 138 | 5,464 | 39.6 | 31.5 | 70 | 35 | 3 | | |
| | *minimum 100 pun | ts | | | | | | | | | |

| | BEST PUNTING AVERAGE IN SINGLE SEASON | | | | | | | | |
|-----|---------------------------------------|------|-------|--------------|------|--------|------|-------------|-----|
| | <u>Player</u> | Year | Punts | Yards | Avg | Net | Lg | In20 | Blk |
| 1. | Andy Lee | 2011 | 78 | 3,970 | 50.9 | (44.0) | 68 | 28 | 1 |
| 2. | Andy Lee | 2013 | 79 | 3,804 | 48.2 | 41.7 | 62 | 27 | 0 |
| 3. | Andy Lee | 2012 | 67 | 3,226 | 48.1 | 43.2 | 66 | 36 | 0 |
| 4. | Andy Lee | 2008 | 66 | 3,155 | 47.8 | 39.0 | (82) | 13 | 1 |
| 5. | Andy Lee | 2009 | 99 | 4,711 | 47.6 | 41.0 | 64 | 30 | 0 |
| 6. | Andy Lee | 2007 | (105) | 4,968 | 47.3 | 41.0 | 74 | (42) |) 0 |
| 7. | Andy Lee | 2014 | 72 | 3,369 | 46.8 | 39.6 | 71 | 28 | 1 |
| 8. | Andy Lee | 2010 | 91 | 4,203 | 46.2 | 38.2 | 64 | 34 | 0 |
| 9. | Tommy Davis | 1965 | 54 | 2,471 | 45.8 | NA | 65 | NA | 0 |
| 10. | Tommy Davis | 1959 | 59 | 2,694 | 45.7 | NA | 71 | NA | 0 |

ed NFL Led Conference + NFL Record

| | MOST PUN | TS IN SINGLE GAM | 2 |
|----|---------------|------------------------|--------------|
| | <u>Player</u> | <u>Game</u> | Punts |
| 1. | Tom Wittum | vs. LA Rams (11/21/76) | 11 |
| 2. | Andy Lee | vs. Sea. (9/30/07) | 10 |
| | Jim Miller | vs. Atl. (11/8/81) | 10 |
| | Jim Miller | vs. LA Rams (10/25/81) | 10 |
| | Mike Connell | at Atl. (11/5/78) | 10 |
| | Mike Connell | vs. Cin. (10/1/78) | 10 |
| | Tom Wittum | at Atl. (11/6/77) | 10 |
| | Tom Wittum | vs. Atl. (10/23/76) | 10 |
| | Tommy Davis | at Det. (10/6/63) | 10 |

| | BEST PUNT AVG. IN SINGLE GAME | | | | | |
|----|-------------------------------|--------------------|------|--|--|--|
| ts | <u>Player</u> | <u>Game</u> | Avg | | | |
| 11 | 1. Andy Lee | vs. Sea. (9/11/11) | 59.6 | | | |
| 10 | 2. Andy Lee | at Bal. (11/24/11) | 57.6 | | | |
| 10 | 3. Andy Lee | at Pit. (9/23/07) | 57.2 | | | |
| 10 | 4. Andy Lee | at StL (1/1/12) | 56.8 | | | |
| 10 | 5. Andy Lee | at NE (12/16/12) | 56.6 | | | |
| 10 | 6. Andy Lee | vs. Dal. (9/18/11) | 55.3 | | | |
| 10 | 7. Klaus Wilmsmeyer | vs. Det. (10/9/94) | 55.0 | | | |
| 10 | 8. Andy Lee | at StL (12/21/08) | 54.8 | | | |
| 10 | *minimum 4 punts | | | | | |

| | MOST SACKS IN SINGLE SEASON | | | | | |
|----|-----------------------------|---|------------|--|--|--|
| | <u>Player</u> | <u>Year</u> | Sacks | | | |
| 1. | Aldon Smith | 2012 | 19.5 | | | |
| 2. | Fred Dean | 1983 | 17.5 | | | |
| 3. | Tim Harris | 1992 | 17.0 | | | |
| 4. | Charles Haley | 1990 | 16.0 | | | |
| 5. | Chris Doleman | 1998 | 15.0 | | | |
| | Dana Stubblefield | 1997 | 15.0 | | | |
| 7. | Aldon Smith | 2011* | 14.0 | | | |
| 8. | Dwaine Board | 1983 | 13.0 | | | |
| 9. | Andre Carter | 2002 | 12.5 | | | |
| | Roy Barker | 1996 | 12.5 | | | |
| | Led Conference *Rookie | Year | | | | |
| | MOST S | ACKS IN SINGLE GAME | | | | |
| | <u>Player</u> | <u>Game</u> | Sacks | | | |
| 1. | Fred Dean | vs. NO (11/13/83) | 6.0 | | | |
| 2. | Aldon Smith | vs. Chi. (11/19/12) | 5.5 | | | |
| 3. | Roy Barker | at StL (10/25/98) | 4.0 | | | |
| | Chris Doleman | at NO (10/11/98) | 4.0 | | | |
| | Dana Stubblefield | at Phi. (11/10/97) | 4.0 | | | |
| | | | | | | |
| | Pierce Holt | vs. NYG (11/27/89) | 4.0 | | | |
| | Pierce Holt Dwaine Board | vs. NYG (11/27/89) at LA Raiders (9/22/85) | 4.0 4.0 | | | |

| | MOST PUNTS, Career | | | |
|----|--------------------|-------|--|--|
| | <u>Player</u> | Punts | | |
| 1. | Andy Lee | 941 | | |
| 2. | Tommy Davis | 511 | | |
| | Tom Wittum | | | |
| 4. | Max Runager | 281 | | |
| 5. | Steve Spurrier | 230 | | |

MOST PUNTS INSIDE 20, Career

| | <u>Player</u> | <u>IN20</u> |
|----|------------------------------|-------------|
| 1. | Andy Lee | |
| 2. | Max Runager | |
| 3. | Tommy Thompson | 55 |
| | Barry Helton | |
| | Klaus Wilmsmeyer | |
| | *inside-the-20 became offici | |
| | | |

MOST PUNTS, Season

| | Player | Punts |
|----|---------------------|-------|
| 1. | Andy Lee (2005) | 107 |
| | Andy Lee (2007) | |
| 3. | Andy Lee (2009) | 99 |
| 4. | Andy Lee (2004) | 96 |
| | Mike Connell (1978) | 96 |
| | | |

MOST PUNTS INSIDE 20, Season

| | <u>Player</u> | <u>IN20</u> |
|----|---------------------------------------|-------------|
| 1. | Andy Lee (2007) | 42 |
| 2. | Andy Lee (2012) | 36 |
| 3. | Andy Lee (2010) | 34 |
| | Andy Lee (2009) | |
| | Max Runager (1985) | |
| 6. | Andy Lee (2014) | |
| | Andy Lee (2011) | |
| | *inside-the-20 became official stat i | |
| | | |

ALL-TIME REGULAR SEASON PUNT RETURNS

| | ALL-TIME LEADERS IN PUNT RETURNS (BY AVERAGE) | | | | | | | |
|-----|---|--------------------|-----------|----|--------------|------|-----|-----------|
| | <u>Player</u> | <u>Years</u> | <u>PR</u> | FC | <u>Yards</u> | Avg | Lg | <u>TD</u> |
| 1. | Manfred Moore | 1974–1975 (2) | 21 | 0 | 309 | 14.7 | 88t | 1 |
| 2. | Jim Cason | 1950–1952, '54 (4) | 24 | NA | 288 | 12.0 | 33 | 0 |
| 3. | Ted Ginn Jr. | 2010–2012 (3) | 94 | 48 | 1,113 | 11.8 | 78t | 2 |
| 4. | Allen Rossum | 2008–2009 (2) | 27 | 8 | 307 | 11.4 | 45 | 0 |
| 5. | lheanyi Uwaezuoke | 1996–1998 (3) | 34 | 14 | 373 | 11.0 | 36 | 0 |
| 6. | LaMichael James | 2012-2014 (3) | 23 | 12 | 251 | 10.9 | 40 | 0 |
| 7. | Dana McLemore | 1982–1987 (6) | 142 | 38 | 1,531 | 10.8 | 93t | 4 |
| 8. | Jimmy Williams | 2001-2004 (4) | 55 | 18 | 576 | 10.5 | 89t | 1 |
| 9. | Dexter Carter | 1990–1996 (7) | 117 | 56 | 1,213 | 10.4 | 78t | 2 |
| 10. | John Taylor | 1987–1995 (9) | 149 | 55 | 1,517 | 10.2 | 95t | 2 |
| | * | _ | | | | | | |

| *minimum 20 i | returns |
|---------------|---------|
| | |

| | BEST PUNT RETURN AVERAGE IN SINGLE SEASON | | | | | | | |
|------|---|-------------|-----------|-----------|--------------|--------|-----|------------|
| | <u>Player</u> | <u>Year</u> | <u>PR</u> | <u>FC</u> | <u>Yards</u> | Avg | Lg | TD |
| 1. | Jimmy Williams | 2002 | 20 | 8 | 336 | (16.8) | 89t | 1 |
| 2. | Hugh McElhenny | 1952 | 20 | NA | 284 | 14.2 | 94t | 1 |
| 3. | Ted Ginn Jr. | 2010 | 24 | 18 | 321 | 13.4 | 78t | 1 |
| 4. | Joe Arenas | 1951 | 21 | NA | 272 | 13.0 | 51 | 0 |
| 5. | John Taylor | 1988 | 44 | 7 | 556 | (12.6) | 95t | \bigcirc |
| 6. | Dana McLemore | 1987 | 21 | 7 | 265 | 12.6 | 83t | 1 |
| 7. | Ted Ginn Jr. | 2011 | 38 | 18 | 466 | 12.3 | 55t | 1 |
| 8. | Dexter Carter | 1993 | 34 | 20 | 411 | 12.1 | 72t | 1 |
| 9. | Bruce Taylor | 1970 | 43 | 10 | 516 | 12.0 | 76 | 0 |
| 10. | John Taylor | 1989 | 36 | 20 | 417 | 11.6 | 37 | 0 |
| *min | imum 20 roturne | | | | | | | |

*minimum 20 returns

Led NFL Led Conference

TOP SINGLE-GAME PUNT RETURN PERFORMANCES MOST PUNT RETURN YARDS IN SINGLE GAME

| | <u>Player</u> | <u>Game</u> | <u>Yards</u> | | |
|----|---------------|----------------------|--------------|--|--|
| 1. | Tony Leonard | vs. NO (10/17/76) | 141 | | |
| 2. | Bruce Taylor | at Hou. (11/15/70) | 133 | | |
| 3. | Dexter Carter | vs. Min. (10/3/93) | 131 | | |
| 4. | Dexter Carter | vs. Min. (12/18/95) | 126 | | |
| 5. | Dana McLemore | vs. LA Rams (1/2/83) | 125 | | |

MOST PUNT RETURNS IN SINGLE GAME

| | <u>Player</u> | <u>Game</u> | <u>Returns</u> |
|----|---------------|------------------------|----------------|
| 1. | Tony Leonard | vs. NO (10/17/76) | 9 |
| | Ralph McGill | at Atl. (10/29/72) | 9 |
| 3. | Michael Lewis | vs. StL (11/18/07) | 7 |
| | Dana McLemore | at NO (11/25/84) | 7 |
| | Tony Leonard | at Atl. (11/6/77) | 7 |
| | Tony Leonard | vs. LA Rams (11/21/76) | 7 |
| | Ralph McGill | at Phi. (11/30/75) | 7 |
| | Ralph McGill | vs. Atl. (10/12/75) | 7 |

BEST PUNT RETURN AVERAGE IN SINGLE GAME

| | <u>Player</u> | <u>Game</u> | Avg |
|-----|---|----------------------|------|
| 1. | Ted Ginn Jr. | at StL (12/26/10) | 32.3 |
| 2. | Dexter Carter | vs. Min. (12/18/95) | 31.5 |
| 3. | Dana McLemore | vs. LA Rams (1/2/83) | 31.3 |
| 4. | Abe Woodson | at GB (10/21/62) | 30.3 |
| 5. | John Taylor | vs. Was. (11/21/88) | 28.3 |
| 6. | Chuck Levy | at Phi. (11/10/97) | 27.3 |
| 7. | Dexter Carter | vs. Min. (10/3/93) | 26.2 |
| 8. | Dana McLemore | at NYG (10/8/84) | 25.8 |
| 9. | Bruce Taylor | vs. NYG (12/21/75) | 25.7 |
| 10. | Freddie Solomon <i>*minimum of 3 punt returns</i> | vs. TB (10/26/80) | 25.0 |

MOST PUNT RETURNS, Career

| | <u>Player</u> | <u>PR</u> |
|-----|------------------|-----------|
| 1. | John Taylor | 149 |
| 2. | Dana McLemore | 142 |
| | Bruce Taylor | 142 |
| 4. | Joe Arenas | 124 |
| 5. | Kermit Alexander | 120 |
| 6. | Dexter Carter | 117 |
| 7. | Freddie Solomon | 106 |
| 8. | Ralph McGill | 105 |
| | Abe Woodson | 105 |
| 10. | Hugh McElhenny | 99 |
| | | |

MOST PUNT RETURN YARDS, Career

| | <u>Player</u> | <u>Yards</u> |
|-----|------------------|--------------|
| 1. | Dana McLemore | .1,531 |
| 2. | John Taylor | .1,517 |
| 3. | Bruce Taylor | .1,323 |
| 4. | Dexter Carter | .1,213 |
| 5. | Ted Ginn Jr | .1,113 |
| 6. | Ralph McGill | 964 |
| 7. | Abe Woodson | 949 |
| 8. | Freddie Solomon | 804 |
| 9. | Kermit Alexander | 782 |
| 10. | Joe Arenas | 774 |
| | | |

MOST PUNT RETURN TDs, Career

| | <u>riayei</u> | שו |
|----|------------------|----|
| 1. | Dana McLemore | 4 |
| 2. | Kermit Alexander | 2 |
| | Dexter Carter | 2 |
| | Ted Ginn Jr. | 2 |
| | Freddie Solomon | 2 |
| | John Taylor | 2 |
| | Abe Woodson | |
| | | |

MOST PUNT RETURNS, Season

| | <u>Player</u> | <u>PR</u> |
|-----|------------------------------|-----------|
| 1. | R.W. McQuarters (1998) | 47 |
| 2. | Dana McLemore (1984) | 45 |
| 3. | Michael Lewis (2007) | 44 |
| | John Taylor (1988) | 44 |
| 5. | Bruce Taylor (1970) | |
| 6. | Ted Ginn Jr. (2011) | 38 |
| | Dexter Carter (1996) | 38 |
| | Don Griffin (1986) | |
| | Dana McLemore (1985) | 38 |
| 10. | Dexter Carter (1996) | 36 |
| | John Taylor (1989) | 36 |
| | | |
| ļ | MOST PUNT RETURN TDs, Seasor | <u>1</u> |
| | <u>Player</u> | <u>TD</u> |
| 1. | John Taylor (1988) | 2 |
| | Freddie Solomon (1980) | 2 |

ALL-TIME REGULAR SEASON KICKOFF RETURNS

| | ALL-TIM | 1E LEADERS IN | KICKOFF | RETURNS | (BY AVER | AGE) | |
|-----|-----------------|---------------|---------|--------------|----------|------|----|
| | <u>Player</u> | <u>Years</u> | KR | <u>Yards</u> | Avg | Lg | TD |
| 1. | Abe Woodson | 1958–1964 (7) | 166 | 4,873 | 29.4 | 105t | 5 |
| 2. | LaMichael James | 2012–2014 (3) | 26 | 738 | 28.4 | 62 | 0 |
| 3. | Joe Arenas | 1951–1957 (7) | 139 | 3,798 | 27.3 | 96 | 1 |
| 4. | Allen Rossum | 2008-2009 (2) | 54 | 1,411 | 26.1 | 104t | 1 |
| 5. | Lenny Lyles | 1959–1960 (2) | 42 | 1,091 | 26.0 | 97t | 1 |
| 6. | Vic Washington | 1971–1973 (3) | 84 | 2,178 | 25.9 | 98t | 1 |
| 7. | Mike Holmes | 1974–1975 (2) | 27 | 671 | 24.9 | 57 | 0 |
| 8. | J.D. Smith | 1956–1964 (9) | 36 | 882 | 24.5 | 39 | 0 |
| 9. | Amos Lawrence | 1981–1982 (2) | 26 | 627 | 24.1 | 92t | 1 |
| 10. | James Owens | 1979–1980 (2) | 72 | 1,728 | 24.0 | 101t | 2 |
| | * | | | | | | |

*minimum 25 returns

| | BEST KICKUFF RETURN AVERAGE IN SINGLE SEASUN | | | | | | |
|-----|--|-------------|----|--------------|------|--------|--------------|
| | <u>Player</u> | <u>Year</u> | KR | <u>Yards</u> | Avg | Lg | TD |
| 1. | Joe Arenas | 1953 | 16 | 551 | 34.4 | 82 | 0 |
| 2. | Abe Woodson | 1963 | 29 | 935 | 32.2 | (103t) | \bigcirc |
| 3. | Abe Woodson | 1962 | 37 | (1,157) | 31.3 | 79 | 0 |
| 4. | Lenny Lyles | 1960 | 17 | 526 | 30.9 | 97t | $\bigcirc 1$ |
| 5. | Joe Arenas | 1956 | 27 | 801 | 29.7 | 96 | $\bigcirc 1$ |
| 6. | Abe Woodson | 1960 | 17 | 498 | 29.3 | 64 | 0 |
| 7. | Abe Woodson | 1961 | 27 | 782 | 29.0 | 98t | $\bigcirc 1$ |
| 8. | Vic Washington | 1972 | 27 | 771 | 28.6 | 98t | $\bigcirc 1$ |
| 9. | Ted Ginn Jr. | 2011 | 29 | 800 | 27.6 | 102t | $\bigcirc 1$ |
| 10. | Abe Woodson | 1964 | 32 | 880 | 27.5 | 70 | 0 |
| | *minimum 1.25 ret/game | | | | | | |

Led NFL Led Conference

TOP SINGLE-GAME KICKOFF RETURN PERFORMANCES

| | MUSI NICKUF | F REIURN IARUS IN SINUL | e uame |
|----|---------------|-------------------------|--------------|
| | <u>Player</u> | <u>Game</u> | <u>Yards</u> |
| 1. | Abe Woodson | vs. Det. (11/11/62) | 210 |
| 2. | Abe Woodson | at Det. (9/23/62) | 205 |
| 3. | Lenny Lyles | vs. Bal. (12/18/60) | 202 |
| 4. | Maurice Hicks | vs. SD (10/15/06) | 195 |
| 5. | Allen Rossum | vs. Phi. (10/12/08) | 194 |

MOST KICKOFF RETURNS IN SINGLE GAME

| | <u>Player</u> | <u>Game</u> | <u>Returns</u> |
|----|-------------------------------|---------------------|----------------|
| 1. | Maurice Hicks | vs. SD (10/15/06) | 9 |
| | Allen Rossum | vs. Phi. (10/12/08) | 9 |
| 3. | Maurice Hicks | at Was. (1023/05) | 8 |
| 4. | (15 times) Last: Ted Ginn Jr. | at SD (12/16/10) | 7 |

BEST KICKOFF RETURN AVERAGE IN SINGLE GAME

| | <u>Player</u> | <u>Game</u> | Avg |
|----|-------------------------------|------------------------|------|
| 1. | Lenny Lyles | vs. Bal. (12/18/60) | 67.3 |
| 2. | Doug Cunningham | vs. NO (10/22/67) | 53.0 |
| 3. | Abe Woodson | vs. Min. (9/29/63) | 51.0 |
| 4. | Allen Rossum | vs. Arz. (11/10/08) | 46.5 |
| 5. | Amos Lawrence | vs. LA Rams (11/22/81) | 46.0 |
| | Abe Woodson | vs. NYG (11/17/63) | 46.0 |
| | *minimum of 3 kickoff returns | 3 | |
| | | | |

MOST KICKOFF RETURNS FOR TOUCHDOWN IN SINGLE GAME Player Game TD 1. (21 times) Last: Ted Ginn Jr. vs. Sea. (9/11/11) 1

MOST KICKOFF RETURNS, Career

| | <u>Player</u> | <u>KR</u> |
|-----|------------------|-----------|
| 1. | Dexter Carter | .217 |
| 2. | Maurice Hicks | .185 |
| 3. | Abe Woodson | .166 |
| 4. | Joe Arenas | .139 |
| 5. | Kermit Alexander | .137 |
| 6. | Ted Ginn Jr. | 87 |
| 7. | Vic Washington | 84 |
| 8. | Carl Monroe | 76 |
| 9. | James Owens | 72 |
| 10. | Paul Hofer | 68 |
| | Doug Cunningham | 68 |
| | | |

MOST KICKOFF RETURN YARDS, Career

| | <u>Player</u> | <u>Yards</u> |
|-----|------------------|--------------|
| 1. | Abe Woodson | .4,873 |
| 2. | Dexter Carter | .4,707 |
| 3. | Maurice Hicks | .4,242 |
| 4. | Joe Arenas | .3,798 |
| 5. | Kermit Alexander | .3,271 |
| 6. | Vic Washington | .2,178 |
| 7. | Ted Ginn Jr. | .2,045 |
| 8. | James Owens | .1,728 |
| 9. | Carl Monroe | .1,660 |
| 10. | Doug Cunningham | .1,613 |
| | | |

MOST KICKOFF RETURN TDs, Career

| | Player TD |
|----|-------------------------------|
| 1. | Abe Woodson5 |
| 2. | Dexter Carter2 |
| | James Owens2 |
| | Dave Williams2 |
| 5. | (10 times) Last: Ted Ginn Jr1 |

MOST KICKOFF RETURNS, Season Plaver KR

| | <u>i luyol</u> | INI |
|----|--------------------------------------|-----|
| 1. | Maurice Hicks (2007) | 63 |
| 2. | Maurice Hicks (2006) | 57 |
| 3. | Vinny Sutherland (2001) | 50 |
| 4. | Dexter Carter (1994) | 48 |
| 5. | Ted Ginn Jr. (2010) | 47 |
| | Allen Rossum (2008) | 47 |
| 7. | Dexter Carter (1996) | 41 |
| | Dexter Carter (1990) | 41 |
| | James Owens (1979) | 41 |
| | | |
| M | IOST KICKOFF RETURN TDs, Seas | on |
| | Plaver | ТП |

Abe Woodson (1963)......3
 (18 times) Last: Ted Ginn Jr. (2011).....1

49ERS LONGEST PLAYS

LONGEST RUNS FROM SCRIMMAGE

| 0.01 | | 0 10 10 0 |
|--|--|--|
| 96t | Garrison Hearst vs. NYJ | |
| 89t | Hugh McElhenny at Dal. Texans | |
| 86t | Hugh McElhenny at GB | 11/18/56 |
| 82t | Hugh McElhenny vs. Dal. Texans | 10/26/52 |
| 80 | Wilbur Jackson vs. NO | |
| 80t | Frank Gore vs. Sea | |
| | | |
| 80t | Delvin Williams vs. Was | |
| 80t | J.D. Smith vs. GB | |
| 79t | Frank Gore vs. Sea | 9/20/09 |
| 78t | Kevan Barlow vs. Pit | 11/17/03 |
| 78t | Joe Perry vs. Dal. Texans | |
| 78t | Joe Perry vs. GB | |
| | | |
| | NGEST RUNS FROM SCRIMMAGE BY QUART | |
| 90t | Colin Kaepernick vs. SD | 12/20/14 |
| 50t | Colin Kaepernick vs. Mia | 12/9/12 |
| 50 | Colin Kaepernick at StL | |
| 49t | Steve Young vs. Min. | |
| 45 | Y.A. Tittle at Bal. Colts | |
| | | |
| 42 | Frankie Albert at GB | 11/26/50 |
| | LONGEST PASSES | |
| 97t | Steve Young to John Taylor at Atl | 11/3/91 |
| 96t | Joe Montana to Jerry Rice at SD | |
| 95t | Joe Montana to John Taylor at LA Rams | |
| | | |
| 93t | Steve DeBerg to Freddie Solomon vs. Atl | |
| 92t | Joe Montana to John Taylor at LA Rams | |
| 89t | Tim Rattay to Brandon Lloyd vs. Dal | 9/25/05 |
| 85t | Jim Plunkett to Delvin Williams vs. Was | 11/7/76 |
| 83t | John Brodie to Dave Parks at LA Rams | 10/18/64 |
| 82 | Steve Young to Terry Kirby at Atl | 10/19/97 |
| 81t | Steve Young to Garrison Hearst vs. NO | 11/22/98 |
| 81t | Elvis Grbac to Jerry Rice at Dal. | 11/12/05 |
| 81t | | |
| οπ | Steve Spurrier to Ted Kwalick vs. NO | 10////// |
| 001 | (0x) Lot times O. Keenemiek to Drandon Lloyd at Ctl | 10/10/14 |
| 80t | (8x) Last time: C. Kaepernick to Brandon Lloyd at StL. | 10/13/14 |
| 80t | (8x) Last time: C. Kaepernick to Brandon Lloyd at StL. LONGEST PUNTS | 10/13/14 |
| 80t 86 | (8x) Last time: C. Kaepernick to Brandon Lloyd at StL. | 10/13/14 |
| | (8x) Last time: C. Kaepernick to Brandon Lloyd at StL. LONGEST PUNTS Larry Barnes vs. Chi | 10/13/14 9/29/57 |
| 86 82 | (8x) Last time: C. Kaepernick to Brandon Lloyd at StL. LONGEST PUNTS Larry Barnes vs. Chi Andy Lee vs. NE | 9/29/57 10/5/08 |
| 86 82 82 | (8x) Last time: C. Kaepernick to Brandon Lloyd at StL. LONGEST PUNTS Larry Barnes vs. Chi. Andy Lee vs. NE. Tommy Davis vs. Min. | 9/29/57 10/5/08 9/30/62 |
| 86 82 82 81 | (8x) Last time: C. Kaepernick to Brandon Lloyd at StL. LONGEST PUNTS Larry Barnes vs. Chi. Andy Lee vs. NE. Tommy Davis vs. Min. Andy Lee at TB | 9/29/57 9/29/57 10/5/08 9/30/62 11/21/04 |
| 86 82 82 81 81 | (8x) Last time: C. Kaepernick to Brandon Lloyd at StL. LONGEST PUNTS Larry Barnes vs. Chi. Andy Lee vs. NE. Tommy Davis vs. Min. Andy Lee at TB Tommy Davis at StL Cardinals | 9/29/57 10/5/08 9/30/62 11/21/04 11/25/62 |
| 86 82 82 81 81 81 | (8x) Last time: C. Kaepernick to Brandon Lloyd at StL. LONGEST PUNTS Larry Barnes vs. Chi. Andy Lee vs. NE Tommy Davis vs. Min Andy Lee at TB Tommy Davis at StL Cardinals Jim Miller at Den. | 9/29/57 9/29/57 9/30/62 9/30/62 11/21/04 11/25/62 9/19/82 |
| 86 82 82 81 81 81 80 79 | (8x) Last time: C. Kaepernick to Brandon Lloyd at StL. LONGEST PUNTS Larry Barnes vs. Chi. Andy Lee vs. NE. Tommy Davis vs. Min. Andy Lee at TB. Tommy Davis at StL Cardinals Jim Miller at Den. Tommy Davis at Chi. | 9/29/57 9/29/57 10/5/08 9/30/62 11/21/04 11/25/62 9/19/82 10/14/62 |
| 86 82 82 81 81 81 | (8x) Last time: C. Kaepernick to Brandon Lloyd at StL . LONGEST PUNTS Larry Barnes vs. Chi Andy Lee vs. NE Tommy Davis vs. Min Andy Lee at TB Tommy Davis at StL Cardinals Jim Miller at Den Tommy Davis at Chi Larry Barnes vs. Bal | 9/29/57 9/29/57 10/5/08 9/30/62 11/21/04 11/25/62 9/19/82 9/19/82 12/8/57 |
| 86 82 82 81 81 81 80 79 | (8x) Last time: C. Kaepernick to Brandon Lloyd at StL. LONGEST PUNTS Larry Barnes vs. Chi. Andy Lee vs. NE. Tommy Davis vs. Min. Andy Lee at TB. Tommy Davis at StL Cardinals Jim Miller at Den. Tommy Davis at Chi. | 9/29/57 9/29/57 10/5/08 9/30/62 11/21/04 11/25/62 9/19/82 9/19/82 12/8/57 |
| 86 82 81 81 81 80 79 76 | (8x) Last time: C. Kaepernick to Brandon Lloyd at StL . LONGEST PUNTS Larry Barnes vs. Chi Andy Lee vs. NE Tommy Davis vs. Min Andy Lee at TB Tommy Davis at StL Cardinals Jim Miller at Den Tommy Davis at Chi Larry Barnes vs. Bal Verl Lillywhite vs. Cle. | 9/29/57 10/5/08 9/30/62 11/21/04 11/25/62 9/19/82 12/8/57 9/30/57 |
| 86 82 81 81 80 79 76 75 | (8x) Last time: C. Kaepernick to Brandon Lloyd at StL . Larry Barnes vs. Chi. Andy Lee vs. NE. Tommy Davis vs. Min. Andy Lee at TB Tommy Davis at StL Cardinals Jim Miller at Den. Tommy Davis at Chi. Larry Barnes vs. Bal. Verl Lillywhite vs. Cle. Andy Lee vs. Bal. | 10/13/14 |
| 86 82 81 81 81 80 79 76 75 74 74 | (8x) Last time: C. Kaepernick to Brandon Lloyd at StL . Larry Barnes vs. Chi. Andy Lee vs. NE. Tommy Davis vs. Min. Andy Lee at TB Tommy Davis at StL Cardinals Jim Miller at Den. Tommy Davis at Chi. Larry Barnes vs. Bal. Verl Lillywhite vs. Cle. Andy Lee vs. Bal. Tommy Davis vs. Chi. | 9/29/57 9/29/57 10/5/08 9/30/62 11/21/04 11/25/62 9/19/82 10/14/62 12/8/57 9/30/57 9/30/51 |
| 86 82 81 81 81 80 79 76 75 74 74 74 72 | (8x) Last time: C. Kaepernick to Brandon Lloyd at StL . Larry Barnes vs. Chi. Andy Lee vs. NE. Tommy Davis vs. Min. Andy Lee at TB Tommy Davis at StL Cardinals Jim Miller at Den. Tommy Davis at Chi. Larry Barnes vs. Bal. Verl Lillywhite vs. Cle. Andy Lee vs. Bal. Tommy Davis vs. Chi. Jon Kilgore vs. Chi. | 10/13/14 |
| 86 82 81 81 80 79 76 75 74 74 74 72 71 | (8x) Last time: C. Kaepernick to Brandon Lloyd at StL . LONGEST PUNTS Larry Barnes vs. Chi Andy Lee vs. NE Tommy Davis vs. Min Andy Lee at TB Tommy Davis at StL Cardinals Jim Miller at Den Tommy Davis at Chi Larry Barnes vs. Bal Verl Lillywhite vs. Cle Andy Lee vs. Bal Tommy Davis vs. Chi Jon Kilgore vs. Chi Andy Lee at Den | 10/13/14 |
| 86 82 82 81 81 80 79 76 75 74 74 72 71 71 | (8x) Last time: C. Kaepernick to Brandon Lloyd at StL . LONGEST PUNTS Larry Barnes vs. Chi | 10/13/14 |
| 86 82 82 81 81 80 79 76 75 74 74 72 71 71 71 | (8x) Last time: C. Kaepernick to Brandon Lloyd at StL . Larry Barnes vs. Chi. Andy Lee vs. NE. Tommy Davis vs. Min. Andy Lee at TB. Tommy Davis at StL Cardinals . Jim Miller at Den. Tommy Davis at Chi. Larry Barnes vs. Bal. Verl Lillywhite vs. Cle. Andy Lee vs. Bal. Tommy Davis vs. Chi. Jon Kilgore vs. Chi. Andy Lee at Den. Andy Lee at StL | 10/13/14 |
| 86 82 82 81 81 80 79 76 75 74 74 72 71 71 | (8x) Last time: C. Kaepernick to Brandon Lloyd at StL. Larry Barnes vs. Chi. Andy Lee vs. NE. Tommy Davis vs. Min. Andy Lee at TB. Tommy Davis at StL Cardinals . Jim Miller at Den. Tommy Davis at Chi. Larry Barnes vs. Bal. Verl Lillywhite vs. Cle. Andy Lee vs. Bal. Tommy Davis vs. Chi. Jon Kilgore vs. Chi. Andy Lee at Den. Andy Lee at Den. Andy Lee at Den. Andy Lee at StL. Tommy Davis vs. Chi. Andy Lee at StL. Tommy Davis vs. Chi. Andy Lee at StL. Tommy Davis vs. Chi. | 10/13/14 |
| 86 82 82 81 81 80 79 76 75 74 74 72 71 71 71 | (8x) Last time: C. Kaepernick to Brandon Lloyd at StL. Larry Barnes vs. Chi. Andy Lee vs. NE. Tommy Davis vs. Min. Andy Lee at TB. Tommy Davis at StL Cardinals . Jim Miller at Den. Tommy Davis at Chi. Larry Barnes vs. Bal. Verl Lillywhite vs. Cle. Andy Lee vs. Bal. Tommy Davis vs. Chi. Jon Kilgore vs. Chi. Andy Lee at Den. Andy Lee at Den. Andy Lee at Den. Andy Lee at StL. Tommy Davis vs. Chi. Andy Lee at StL. Tommy Davis vs. Chi. Andy Lee at StL. Tommy Davis vs. Chi. | 10/13/14 |
| 86 82 81 81 80 79 76 75 74 74 72 71 71 71 71 | (8x) Last time: C. Kaepernick to Brandon Lloyd at StL. Larry Barnes vs. Chi. Andy Lee vs. NE. Tommy Davis vs. Min. Andy Lee at TB. Tommy Davis at StL Cardinals. Jim Miller at Den. Tommy Davis at Chi. Larry Barnes vs. Bal. Verl Lillywhite vs. Cle. Andy Lee vs. Bal. Tommy Davis vs. Chi. Jon Kilgore vs. Chi. Andy Lee at Den. Andy Lee at Den. Tommy Davis vs. Chi. Jon Kilgore vs. Chi. Andy Lee at StL. Tommy Davis vs. Chi. LONGEST PUNT RETURNS | 10/13/14 9/29/57 10/5/08 9/30/62 11/21/04 11/25/62 9/19/82 10/14/62 12/8/57 9/30/57 10/7/07 10/30/51 12/6/69 10/19/14 9/30/07 9/16/07 9/16/07 |
| 86 82 82 81 81 80 79 76 75 74 74 74 71 71 71 71 71 95t | (8x) Last time: C. Kaepernick to Brandon Lloyd at StL. Larry Barnes vs. Chi. Andy Lee vs. NE. Tommy Davis vs. Min. Andy Lee at TB. Tommy Davis at StL Cardinals. Jim Miller at Den. Tommy Davis at Chi. Larry Barnes vs. Bal. Verl Lillywhite vs. Cle. Andy Lee vs. Bal. Tommy Davis vs. Chi. Jon Kilgore vs. Chi. Andy Lee at Den. Andy Lee at Den. Tommy Davis vs. Chi. Jon Kilgore vs. Chi. Andy Lee at StL. Tommy Davis vs. Chi. Don Kilgore vs. Chi. Andy Lee at StL. Tommy Davis vs. Chi. Jon Kilgore vs. Sea. Andy Lee at StL. Tommy Davis vs. Chi. John Taylor vs. Was. | 10/13/14 9/29/57 10/5/08 9/30/62 11/21/04 11/25/62 9/19/82 9/19/82 12/8/57 9/30/57 10/7/07 10/30/51 12/6/69 9/30/07 9/30/07 9/16/07 9/16/07 |
| 86 82 81 81 80 79 76 75 74 74 72 71 71 71 71 71 95t 94t | (8x) Last time: C. Kaepernick to Brandon Lloyd at StL. Larry Barnes vs. Chi. Andy Lee vs. NE. Tommy Davis vs. Min. Andy Lee at TB Tommy Davis at StL Cardinals Jim Miller at Den. Tommy Davis at Chi. Larry Barnes vs. Bal. Verl Lillywhite vs. Cle. Andy Lee at Den. Tommy Davis at Chi. Larry Barnes vs. Bal. Verl Lillywhite vs. Cle. Andy Lee vs. Bal. Tommy Davis vs. Chi. Jon Kilgore vs. Chi. Andy Lee at Den. Andy Lee at StL. Tommy Davis vs. Chi. Jon Kilgore vs. Chi. Andy Lee at StL. Tommy Davis vs. Chi. Jonny Lee at StL. Tommy Davis vs. Chi. John Taylor vs. Was. Hugh McElhenny at Chi. | 10/13/14 9/29/57 10/5/08 9/30/62 11/21/04 11/25/62 9/19/82 10/14/62 12/8/57 9/30/57 10/7/07 10/30/51 12/6/69 10/19/14 9/30/07 9/16/07 9/16/07 9/16/07 11/21/88 11/21/88 |
| 86 82 82 81 81 80 79 76 75 74 74 72 71 71 71 71 71 95t 94t 93t | (8x) Last time: C. Kaepernick to Brandon Lloyd at StL. Larry Barnes vs. Chi. Andy Lee vs. NE. Tommy Davis vs. Min. Andy Lee at TB. Tommy Davis at StL Cardinals Jim Miller at Den. Tommy Davis at Chi. Larry Barnes vs. Bal. Verl Lillywhite vs. Cle. Andy Lee at Den. Tommy Davis at Chi. Larry Barnes vs. Bal. Verl Lillywhite vs. Cle. Andy Lee vs. Bal. Tommy Davis vs. Chi. Jon Kilgore vs. Chi. Andy Lee at Den. Andy Lee at StL. Tommy Davis vs. Chi. Jon Kilgore vs. Chi. Andy Lee at StL. Tommy Davis vs. Chi. John Taylor vs. Was. Hugh McElhenny at Chi. Dana McLemore vs. LA Rams. | 10/13/14 9/29/57 10/5/08 9/30/62 11/21/04 11/25/62 9/19/82 10/14/62 12/8/57 9/30/57 10/7/07 10/30/51 12/6/69 10/19/14 9/30/07 9/16/07 9/16/07 9/16/07 11/21/88 10/19/52 1/2/83 |
| 86 82 82 81 81 80 79 76 75 74 74 74 71 71 71 71 71 95t 94t 93t 89t | (8x) Last time: C. Kaepernick to Brandon Lloyd at StL. LONGEST PUNTS Larry Barnes vs. Chi Andy Lee vs. NE Tommy Davis vs. Min Andy Lee at TB Tommy Davis at StL Cardinals Jim Miller at Den Tommy Davis at Chi Larry Barnes vs. Bal Verl Lillywhite vs. Cle Andy Lee vs. Bal Tommy Davis vs. Chi Jon Kilgore vs. Chi Andy Lee at Den Andy Lee at Den Andy Lee at StL Tommy Davis vs. Chi Jon Kilgore vs. Chi Andy Lee at StL Tommy Davis vs. Chi DongEST PUNT RETURNS John Taylor vs. Was Hugh McElhenny at Chi Dana McLemore vs. LA Rams Jimmy Williams vs. Sea | 10/13/14 9/29/57 10/5/08 9/30/62 11/21/04 11/25/62 9/19/82 10/14/62 12/8/57 9/30/57 10/7/07 10/30/51 12/6/69 10/19/14 9/30/07 9/16/07 9/16/07 9/16/07 9/16/07 |
| 86 82 82 81 81 80 79 76 75 74 74 72 71 71 71 71 71 71 95t 94t 93t 89t 88t | (8x) Last time: C. Kaepernick to Brandon Lloyd at StL . LONGEST PUNTS Larry Barnes vs. Chi | 10/13/14 9/29/57 10/5/08 9/30/62 11/21/04 11/25/62 9/19/82 10/14/62 12/8/57 9/30/57 10/7/07 10/30/51 12/6/69 10/19/14 9/30/07 9/16/07 9/16/07 9/16/07 11/21/88 10/19/52 1/2/83 12/1/02 1/2/84 |
| 86 82 82 81 81 80 79 76 75 74 74 72 71 71 71 71 71 95t 94t 93t 89t 85t | (8x) Last time: C. Kaepernick to Brandon Lloyd at StL . LONGEST PUNTS Larry Barnes vs. Chi | 10/13/14 9/29/57 10/5/08 9/30/62 11/21/04 12/8/57 9/30/57 10/7/07 10/30/51 12/6/69 10/19/14 9/30/07 9/30/07 9/30/07 9/30/07 9/30/07 9/30/07 9/30/07 9/16/07 1/2/59 11/21/88 10/19/52 1/2/83 12/1/02 1/2/82 |
| 86 82 82 81 81 80 79 76 75 74 74 72 71 71 71 71 71 71 95t 94t 93t 89t 85t 83t | (8x) Last time: C. Kaepernick to Brandon Lloyd at StL. LONGEST PUNTS Larry Barnes vs. Chi | 10/13/14 9/29/57 10/5/08 9/30/62 11/21/04 12/8/57 9/30/57 10/7/07 10/30/51 12/6/69 10/19/14 9/30/07 9/30/07 9/30/07 9/30/07 9/30/07 9/30/07 9/16/07 1/2/59 11/21/88 10/19/52 1/2/83 12/1/02 1/2/83 12/1/02 12/1/87 |
| 86 82 82 81 81 80 79 76 75 74 74 72 71 71 71 71 71 71 95t 94t 93t 89t 85t 83t | (8x) Last time: C. Kaepernick to Brandon Lloyd at StL . LONGEST PUNTS Larry Barnes vs. Chi | 10/13/14 9/29/57 10/5/08 9/30/62 11/21/04 12/8/57 9/30/57 10/7/07 10/30/51 12/6/69 10/19/14 9/30/07 9/30/07 9/30/07 9/30/07 9/30/07 9/30/07 9/16/07 1/2/59 11/21/88 10/19/52 1/2/83 12/1/02 1/2/83 12/1/02 12/1/87 |
| 86 82 82 81 81 80 79 76 75 74 74 72 71 71 71 71 71 71 95t 94t 93t 88t 83t 83t | (8x) Last time: C. Kaepernick to Brandon Lloyd at StL . LONGEST PUNTS Larry Barnes vs. Chi | 10/13/14 9/29/57 10/5/08 9/30/62 11/21/04 12/8/57 9/30/57 10/7/07 10/30/51 12/6/69 10/19/14 9/30/07 9/30/07 9/30/07 9/30/07 |
| 86 82 82 81 81 80 79 76 75 74 74 72 71 71 71 71 71 71 95t 94t 93t 89t 85t 83t 85t 83t | (8x) Last time: C. Kaepernick to Brandon Lloyd at StL. Larry Barnes vs. Chi. Andy Lee vs. NE. Tommy Davis vs. Min. Andy Lee at TB. Tommy Davis at StL Cardinals Jim Miller at Den. Tommy Davis at Chi. Larry Barnes vs. Bal. Verl Lillywhite vs. Cle. Andy Lee vs. Bal. Tommy Davis vs. Chi. Jon Kilgore vs. Chi. Jon Kilgore vs. Chi. Andy Lee at StL Tommy Davis vs. Chi. Jon Kilgore vs. Chi. Andy Lee at StL Tommy Davis vs. Chi. Jon Kilgore vs. Chi. Andy Lee at StL Tommy Davis vs. Chi. Donn Taylor vs. Was. Hugh McElhenny at Chi. Dana McLemore vs. Atl. Abe Woodson at GB Dana McLemore vs. Chi. Abe Woodson vs. Det. Dana McLemore at NYG | 10/13/14 9/29/57 10/5/08 9/30/62 11/21/04 12/8/57 9/30/57 10/7/07 10/30/51 12/6/69 10/19/14 9/30/07 9/30/07 9/30/07 9/30/07 9/30/07 9/30/07 9/16/07 10/2/59 11/21/88 10/19/52 1/2/83 12/1/02 12/1/02 12/1/02 12/1/87 10/21/62 11/5/61 10/8/84 |
| 86 82 82 81 81 80 79 76 75 74 74 72 71 71 71 71 71 71 71 95t 94t 93t 89t 83t 85t 83t 80t 79t 78t | (8x) Last time: C. Kaepernick to Brandon Lloyd at StL. Larry Barnes vs. Chi. Andy Lee vs. NE. Tommy Davis vs. Min. Andy Lee at TB. Tommy Davis at StL Cardinals Jim Miller at Den. Tommy Davis at Chi. Larry Barnes vs. Bal. Verl Lillywhite vs. Cle. Andy Lee vs. Bal. Tommy Davis vs. Chi. Jon Kilgore vs. Chi. Jon Kilgore vs. Chi. Andy Lee at StL Tommy Davis vs. Chi. Jon Kilgore vs. Chi. Andy Lee at StL Tommy Davis vs. Chi. Jon Kilgore vs. Chi. Andy Lee at StL Tommy Davis vs. Chi. Donn Taylor vs. Was. Hugh McElhenny at Chi. Dana McLemore vs. LA Rams. Jimmy Williams vs. Sea. Manfred Moore vs. Atl. Abe Woodson at GB Dana McLemore vs. Chi. Abe Woodson vs. Det. Dana McLemore at NYG. Ted Ginn Jr. at StL. | 10/13/14 9/29/57 10/5/08 9/30/62 11/21/04 12/8/57 9/30/57 0/7/07 10/30/51 12/6/69 10/19/14 9/30/07 9/30/07 9/30/07 9/30/07 9/30/07 9/30/07 9/30/07 9/30/07 9/16/07 12/5/59 11/21/88 10/19/52 1/2/83 12/1/02 12/1/02 12/1/02 12/1/02 12/14/87 11/5/61 10/8/84 12/26/10 |
| 86 82 82 81 81 80 79 76 75 74 74 72 71 71 71 71 71 71 71 95t 94t 93t 89t 83t 85t 83t 80t 79t 78t | (8x) Last time: C. Kaepernick to Brandon Lloyd at StL. Larry Barnes vs. Chi. Andy Lee vs. NE. Tommy Davis vs. Min. Andy Lee at TB. Tommy Davis at StL Cardinals Jim Miller at Den. Tommy Davis at Chi. Larry Barnes vs. Bal. Verl Lillywhite vs. Cle. Andy Lee vs. Bal. Tommy Davis vs. Chi. Jon Kilgore vs. Chi. Jon Kilgore vs. Chi. Andy Lee at StL Tommy Davis vs. Chi. Jon Kilgore vs. Chi. Andy Lee at StL Tommy Davis vs. Chi. Jon Kilgore vs. Chi. Andy Lee at StL Tommy Davis vs. Chi. Donn Taylor vs. Was. Hugh McElhenny at Chi. Dana McLemore vs. Atl. Abe Woodson at GB Dana McLemore vs. Chi. Abe Woodson vs. Det. Dana McLemore at NYG | 10/13/14 9/29/57 10/5/08 9/30/62 11/21/04 12/8/57 9/30/57 0/7/07 10/30/51 12/6/69 10/19/14 9/30/07 9/30/07 9/30/07 9/30/07 9/30/07 9/30/07 9/30/07 9/30/07 9/16/07 12/5/59 11/21/88 10/19/52 1/2/83 12/1/02 12/1/02 12/1/02 12/1/02 12/14/87 11/5/61 10/8/84 12/26/10 |

LONGEST KICKOFF RETURNS

| 105t | Abe Woodson at LA Rams | 11/8/59 |
|------|----------------------------|----------|
| 104t | Allen Rossum at Arz | |
| 103t | Abe Woodson vs. Min | 9/15/63 |
| 102t | Ted Ginn Jr. vs. Sea | 9/11/11 |
| 101t | Terry Kirby vs. Car | 11/16/97 |
| 101t | | 11/2/80 |
| 99t | Abe Woodson at NYG | 11/17/63 |
| 98t | Dexter Carter vs. NO | |
| 98t | Vic Washington at Atl | |
| 98t | Abe Woodson at Det | 10/1/61 |
| 97t | Vic Washington vs. Dal. | |
| 97t | Lenny Lyles vs. Bal. | |
| 96t | | |
| 96 | Joe Arenas vs. Bal | 12/16/56 |
| | LONGEST INTERCEPTION RETUI | RNS |
| 97t | Zack Bronson at Chi | |

| 571 | | |
|-----|------------------------------|----------|
| 94t | Alvin Randolph vs. Chi | 12/11/66 |
| 93t | Deion Sanders at Atl. | 10/16/94 |
| 90t | Deion Sanders at SD | 12/11/94 |
| 89t | NaVorro Bowman vs. Atl | |
| 88t | Tory Nixon at GB | 10/26/86 |
| 86t | Patrick Willis at Sea. | |
| 86t | Eric Davis vs. StL | 11/26/95 |
| 83t | Ronnie Lott at KC | 12/26/82 |
| 82 | Carlton Williamson vs. Sea | 11/25/85 |
| | Tom Holmoe vs. StL Cardinals | |
| 74t | Deion Sanders vs. NO | |
| 73 | Eric Reid at Sea | 12/14/14 |
| | | |

LONGEST FUMBLE RETURNS

| 99t | Don Griffin vs. Chi | |
|-----|---------------------------------------|----------|
| 96t | Lee Woodall vs. Buf | |
| 80t | Dwaine Carpenter at Chi. | |
| 80t | Dwight Hicks at Was | |
| 78t | Derrick Johnson at Arz. (Mexico City) | |
| 75t | Clark Miller at Det | |
| 73t | Skip Vanderbundt at Dal | |
| 71 | Gerard Williams vs. NO | 9/23/79 |
| 71t | Darnell Walker at Min | |
| 66t | Windlan Hall vs. Phi | |
| 65t | Keena Turner at Was | |
| 63t | Tommy Hart at StL Cardinals | 10/24/71 |

LONGEST FIELD GOALS

| 63 | David Akers at GB | |
|-----|---|----------|
| 56 | Phil Dawson at Arz | 12/29/13 |
| 56 | Joe Nedney at StL | |
| 56 | Mike Cofer at Atl | |
| 55 | Phil Dawson vs. KC | 10/5/14 |
| 55 | Phil Dawson at NO | 11/17/13 |
| 55 | David Akers at Det | |
| 55 | David Akers vs. Dal | |
| 54 | Phil Dawson at StL | 10/14/14 |
| 54 | David Akers at Sea | |
| 54 | Steve Mike–Mayer at LA Rams | |
| 54 | Bruce Gossett vs. NO | |
| 53 | Phil Dawson vs. Arz | 12/28/14 |
| 53 | Phil Dawson vs. Car | 11/10/13 |
| 53 | David Akers at Cin | |
| 53 | Joe Nedney vs. Phi | |
| 53 | Ray Wersching at Det | |
| 53 | Tommy Davis at LA Rams | |
| | LONGEST RETURNS OF FIELD GOAL A | ттемрт |
| 92t | Bruce Taylor at NO | |
| 74t | | |
| 62t | | |
| 58t | | |
| | Johnny Jackson at Dal Bruce Taylor at NO | |
| 41t | Johnny Jackson at Dal Bruce Taylor at NO | |

NFL RECORDS BY 49ERS

Most Consecutive Seasons Leading NFL in Passer Rating

4 Steve Young (1991-94)

Highest Single-Game Completion Percentage (min. 15 atts.) 94.7 Alex Smith at Arz. (10/29/12)

Most Seasons Leading League in Passing Touchdowns

Steve Young (1992-94, '98); tied with Johnny Unitas 4 (1957-60), Len Dawson (1962-63, 1965-66), Brett Favre (1995-97, 2003), Drew Brees (2008-09, 2011-12), Peyton Manning (2000, '04, '06, '13)

Most Receiving Touchdowns in a Game

5 Jerry Rice at Atl. (10/14/90); tied with Chi. Bob Shaw vs. Bal. (10/2/50) and SD Kellen Winslow vs. Oak. (11/22/81)

Most Interceptions in a Game

Dave Baker vs. LA Rams (12/4/60); tied with 17 others 4

Most Interceptions Returned for a Touchdown in a Game

Ken Norton vs. StL (10/22/95); tied with 26 others 2

Most Seasons Leading League in Kickoff Return Avg.

3 Abe Woodson (1959, 1962-63)

Most Points in a Season, No Touchdowns, Single Season David Akers (2011) 166

Most Field Goals Attempted in a Season

52 David Akers (2011)

Most Field Goals Made in a Season

David Akers (2011) 44

49ERS NFL LEADERS

RUSHING CHAMPIONS

| 1953 1954 | Joe Perry Joe Perry | |
|--------------|--------------------------|-----------|
| | PASSING CHAMPIONS (PASSE | R RATING) |
| 1970 | John Brodie | |
| 1987 | Joe Montana | |
| 1989 | Joe Montana | |
| 1991 | Steve Young | |
| 1992 | Steve Young | |
| 1993 | Steve Young | |
| 1994 | Steve Young | |
| 1996 | Steve Young | |
| 1997 | Steve Young | |

49ERS NFL LEADERS

RECEIVING CHAMPIONS (RECEPTIONS)

| 1954 | Billy Wilson | 60 |
|------|----------------|----|
| | Billy Wilson | |
| | Billy Wilson | |
| | Dave Parks | |
| 1968 | Clifton McNeil | 71 |
| 1982 | Dwight Clark | 60 |
| | Roger Craig | |
| | Jerry Rice | |
| | Jerry Rice | |

RECEIVING CHAMPIONS (TOUCHDOWNS)

| 1953 | Billy Wilson | 10 |
|------|-----------------|----|
| 1972 | Gene Washington | |
| 1986 | Jerry Rice | 16 |
| 1987 | Jerry Rice | 22 |
| 1989 | Jerry Rice | 17 |
| 1990 | Jerry Rice | 13 |
| 1991 | Jerry Rice | 14 |
| 1993 | Jerry Rice | 16 |
| 1994 | Jerry Rice | 13 |
| 2001 | Terrell Owens | 16 |
| 2002 | Terrell Owens | 13 |
| 2009 | Vernon Davis # | 13 |

PUNTING CHAMPIONS (BASED ON AVERAGE)

| 1962 | Tommy Davis45.6 |
|------|-----------------|
| 2011 | Andy Lee |

SCORING

| 1952 | Gordie Soltau | 94 |
|------|---------------|-----|
| 1953 | Gordie Soltau | 114 |
| 1984 | Ray Wersching | 131 |
| 1987 | Jerry Rice | 138 |
| 1989 | Mike Cofer | 136 |
| 2011 | David Akers | |

KICKOFF RETURNS (BASED ON AVERAGE)

| 1953 | Joe Arenas | |
|------|-------------|------|
| 1959 | Abe Woodson | 29.4 |
| 1962 | Abe Woodson | 31.3 |
| 1963 | Abe Woodson | |

FIELD GOALS MADE

| Tommy Davis David Akers | |
|---|-----|
| PUNT RETURNS (BASED ON YAR | DS) |
| Abe Woodson John Taylor | |
| INTERCEPTIONS | |
| Dave Baker Ronnie Lott Tony Parrish | 10 |

*NFL Record #Shared NFL Lead

ROOKIE SEASON RECORDS

RUSHING ATTEMPTS

| No | Att | Player | Year |
|-----|-----|-----------------|------|
| 1. | 191 | Vic Washington | 1971 |
| 2. | 189 | Ken Willard | 1965 |
| 3. | 174 | Wilbur Jackson | 1974 |
| 4. | 171 | Earl Cooper | 1980 |
| 5. | 129 | John H. Johnson | 1954 |
| 6. | 127 | Frank Gore | 2005 |
| 7. | 125 | Kevan Barlow | 2001 |
| 8. | 109 | Don Lisbon | 1963 |
| 9. | 98 | Hugh McElhenny | 1952 |
| 10. | 96 | Billy Kilmer | 1961 |

| RUSHING YARDS | | | | |
|---------------|-----|-----------------|------|--|
| No | Yds | <u>Player</u> | Year | |
| 1. | 811 | Vic Washington | 1971 | |
| 2. | 778 | Ken Willard | 1965 | |
| 3. | 725 | Roger Craig | 1983 | |
| 4. | 720 | Earl Cooper | 1980 | |
| 5. | 705 | Wilbur Jackson | 1974 | |
| 6. | 684 | Hugh McElhenny | 1952 | |
| 7. | 681 | John H. Johnson | 1954 | |
| 8. | 608 | Frank Gore | 2005 | |
| 9. | 512 | Kevan Barlow | 2001 | |
| 10. | 509 | Billy Kilmer | 1961 | |

| | RU | SHING TOUCHDOW | 15 |
|-----|-----------|-----------------|-------------|
| No | <u>TD</u> | <u>Player</u> | <u>Year</u> |
| 1. | 10 | Billy Kilmer | 1961 |
| 2. | 9 | John H. Johnson | 1954 |
| 3. | 8 | Roger Craig | 1983 |
| 4. | 6 | Hugh McElhenny | 1952 |
| | 6 | William Floyd | 1994 |
| 6. | 5 | Ken Willard | 1965 |
| | 5 | Dicky Moegle | 1955 |
| 8. | 4 | Carlos Hyde | 2014 |
| | 4 | Kevan Barlow | 2001 |
| 10. | 3 | Frank Gore | 2005 |
| | 3 | Earl Cooper | 1980 |
| | 3 | Delvin Williams | 1974 |
| | 3 | Vic Washington | 1971 |
| | 3 | J.D. Smith | 1958 |

| RECEPTIONS | | | | |
|------------|-----|------------------|------|--|
| No | Rec | <u>Player</u> | Year | |
| 1. | 83 | Earl Cooper | 1980 | |
| 2. | 51 | Gene Washington | 1969 | |
| 3. | 49 | Jerry Rice | 1985 | |
| 4. | 48 | Michael Crabtree | 2009 | |
| | | Roger Craig | 1983 | |
| 6. | 40 | Eric Johnson | 2001 | |
| 7. | 38 | J.J. Stokes | 1995 | |
| 8. | 36 | Dave Parks | 1964 | |
| | 36 | Vic Washington | 1971 | |
| 10. | 35 | Terrell Owens | 1996 | |

| | RECEIVING YARDS | | | | |
|-----|-----------------|------------------|------|--|--|
| No | Yds | Player | Year | | |
| 1. | 927 | Jerry Rice | 1985 | | |
| 2. | 711 | Gene Washington | 1969 | | |
| 3. | 703 | Dave Parks | 1964 | | |
| 4. | 625 | Michael Crabtree | 2009 | | |
| 5. | 567 | Earl Cooper | 1980 | | |
| 6. | 520 | Terrell Owens | 1996 | | |
| 7. | 517 | J.J. Stokes | 1995 | | |
| 8. | 402 | Alex Loyd | 1950 | | |
| 9. | 395 | R.C. Owens | 1957 | | |
| 10. | 367 | Hugh McElhenny | 1952 | | |

| | RECEIVING TOUCHDOWNS | | | |
|----|----------------------|----------------|------|--|
| No | TD | <u>Player</u> | Year | |
| 1. | 8 | Dave Parks | 1964 | |
| 2. | 5 | Jimmy Thomas | 1969 | |
| | 5 | R.C. Owens | 1957 | |
| 4. | 4 | Terrell Owens | 1996 | |
| | 4 | J.J. Stokes | 1995 | |
| | 4 | Roger Craig | 1983 | |
| | 4 | Earl Cooper | 1980 | |
| | 4 | Vic Washington | 1971 | |
| | 4 | Ken Willard | 1965 | |
| | 4 | Carroll Hardy | 1955 | |

| PASSES COMPLETED | | | |
|------------------|------|-------------------|------|
| No | Comp | <u>Player</u> | Year |
| 1. | 88 | Tom Owen | 1974 |
| 2. | 84 | Alex Smith | 2005 |
| 3. | 38 | Earl Morrall | 1956 |
| 4. | 23 | Steve Spurrier | 1967 |
| | 23 | George Mira | 1964 |
| 6. | 21 | Jim Druckenmiller | 1997 |
| | 21 | Scott Bull | 1976 |
| | 21 | Dennis Morrison | 1975 |
| 9. | 19 | Billy Kilmer | 1961 |
| 10. | 13 | Joe Montana | 1979 |

| | | PASSING YARDS | |
|-----|------------|------------------------|------|
| No | <u>Yds</u> | Players Players | Year |
| 1. | 1,327 | Tom Owen | 1974 |
| 2. | 875 | Alex Smith | 2005 |
| 3. | 621 | Earl Morrall | 1956 |
| 4. | 331 | George Mira | 1964 |
| 5. | 286 | Billy Kilmer | 1961 |
| 6. | 252 | Scott Bull | 1976 |
| 7. | 239 | Jim Druckenmiller | 1997 |
| 8. | 227 | Dennis Morrison | 1974 |
| 9. | 211 | Steve Spurrier | 1967 |
| 10. | 160 | John Brodie | 1957 |
| | | | |

PASSING TOUCHDOWNS

| No | TD | <u>Player</u> | Year |
|----|----|-------------------|------|
| 1. | 10 | Tom Owen | 1974 |
| 2. | 2 | Scott Bull | 1976 |
| | 2 | George Mira | 1964 |
| | 2 | John Brodie | 1957 |
| 5. | 1 | Alex Smith | 2005 |
| | 1 | Jim Druckenmiller | 1997 |
| | 1 | Bill Musgrave | 1991 |
| | 1 | Joe Montana | 1979 |
| | 1 | Dennis Morrison | 1974 |
| | 1 | Bob Waters | 1960 |
| | 1 | Earl Morrall | 1956 |
| | | | |
| | | DASSES ATTEMPTED | |

| | PASSES ATTEMPTED | | | | |
|---|------------------|-----|-------------------|------|--|
| ľ | No | Att | Player | Year | |
| | 1. | 184 | Tom Owen | 1974 | |
| | 2. | 165 | Alex Smith | 2005 | |
| | 3. | 78 | Earl Morrall | 1956 | |
| | 4. | 53 | George Mira | 1964 | |
| | 5. | 52 | Jim Druckenmiller | 1997 | |
| | 6. | 51 | Dennis Morrison | 1974 | |
| | 7. | 50 | Steve Spurrier | 1967 | |
| | 8. | 48 | Scott Bull | 1976 | |
| | 9. | 34 | Billy Kilmer | 1961 | |
| | 10. | 23 | Joe Montana | 1979 | |
| | | | | | |

| | 15 | | |
|---|---|--|--|
| | PA | SSES INTERCEPTED | |
| No 1. 2. 3. 4. 5. 7. | INT 15 11 7 6 5 5 4 4 4 3 | Player Tom Owen Alex Smith Steve Spurrier Earl Morrall Dennis Morrison George Mira Jim Druckenmiller Scott Bull Billy Kilmer John Brodie PUNT RETURNS | YEAR 1974 2005 1967 1956 1974 1964 1997 1976 1961 1957 |
| <u>No</u> | <u>Ret</u> | <u>Player</u> | <u>Year</u> |
| 1. 2. 3. 4. 5. 7. | 47 38 35 23 22 22 21 21 | R.W. McQuarters Don Griffin Anthony Leonard Bruce Ellington Brandon Williams Ralph McGill Vinny Sutherland Joe Arenas | 1998 1986 1976 2014 2006 1972 2001 1951 |
| | | JNT RETURN YARDS | |
| <u>No</u> 1. 2. 3. 4. 5. 6. | <u>Yds</u> 406 377 293 284 272 219 | Player R.W. McQuarters Don Griffin Anthony Leonard Hugh McElhenny Joe Arenas Ralph McGill | <u>Year</u> 1998 1986 1976 1952 1951 1972 |
| | | RETURN TOUCHDOW | |
| <u>No</u> 1. | TD 1 1 1 1 1 1 1 | Player Otis Amey R.W. McQuarters Don Griffin Dana McLemore Anthony Leonard Manfred Moore Hugh McElhenny | Year 2005 1998 1986 1982 1976 1974 1952 |
| N | | UNTING ATTEMPTS | Veen |
| NO 1. 2. 3. 4. 5. | Att 96 79 78 77 73 | <u>Player</u> Andy Lee Tom Wittum Barry Helton Jim Miller Steve Spurrier | <u>Year</u> 2004 1973 1988 1980 1967 |
| No | <u>Yds</u> | PUNTING YARDS Player | <u>Year</u> |
| 1. 2. 3. 4. 5. | 3,990 3,455 3,152 3,069 2,813 | Andy Lee Tom Wittum Jim Miller Barry Helton Jason Baker | 2004 1973 1980 1988 2001 |
| N - | | UNTING AVERAGE* | Vere |
| <u>No</u> 1. 2. 3. 4. 5. | Avg 45.7 43.7 41.6 40.9 40.7 | Player Tommy Davis Tom Wittum Andy Lee Jim Miller Jason Baker <i>*minimum of 2</i> | Year 1959 1973 2004 1980 2001 20 punts |

ROOKIE SEASON RECORDS (CONT.)

| KICKOFF RETURNS | | | | |
|-----------------|-----|------------------|-------------|--|
| No | Ret | <u>Player</u> | <u>Year</u> | |
| 1. | 50 | Vinny Sutherland | 2001 | |
| 2. | 41 | James Owens | 1979 | |
| 3. | 41 | Dexter Carter | 1971 | |
| 4. | 33 | Vic Washington | 1990 | |
| 5. | 26 | Rasheed Marshall | 2005 | |
| | 26 | Anthony Leonard | 1976 | |
| 7. | 24 | Bruce Ellington | 2014 | |

KICKOFF RETURN YARDS No <u>Yds</u> **Player** Year Vinny Sutherland James Owens 2001 1. 2. 3. 4. **5.** 6. 1,140 1,002 1979 Vic Washington 1971 858 783 Dexter Carter 1990 **Bruce Ellington** 614 2014 553 Anthony Leonard 1976

| I | KICKO | FF RETURN TOUCH | DOWNS |
|----|-------|-----------------|-------------|
| No | TD | <u>Player</u> | <u>Year</u> |
| 1. | 1 | Amos Lawrence | 1981 |
| | 1 | James Owens | 1979 |
| | 1 | Dave Williams | 1977 |

| | INTERCEPTIONS | | | | |
|----|---------------|------------------|-------------|--|--|
| No | INT | <u>Player</u> | <u>Year</u> | | |
| 1. | 7 | Ronnie Lott | 1981 | | |
| 2. | 6 | Tim McKyer | 1986 | | |
| | 6 | Dicky Moegle | 1955 | | |
| 4. | 5 | Kermit Alexander | 1963 | | |
| | 5 | Jimmy Johnson | 1961 | | |
| | 5 | Dave Baker | 1959 | | |
| | 5 | Fred Bruney | 1953 | | |
| | 5 | Jim Powers | 1950 | | |
| | | | | | |

| | INTER | CEPTION RETURN | YARDS |
|----|------------|-----------------------|-------|
| No | <u>Yds</u> | <u>Player</u> | Year |
| 1. | 138 | Alvin Randolph | 1967 |
| 2. | 117 | Ronnie Lott | 1981 |
| 3. | 116 | Jimmy Johnson | 1961 |
| 4. | 81 | Todd Shell | 1984 |
| 5. | 77 | Rex Berry | 1951 |

| IN | TERCE | PTION RETURN TOUCH | DOWNS |
|----|-------|--------------------|-------|
| No | TD | <u>Player</u> | Year |
| 1. | 3 | Ronnie Lott | 1981 |
| 2. | 1 | Dontae Johnson | 2014 |
| | 1 | Tim McKyer | 1986 |
| | 1 | Bill Belk | 1968 |
| | 1 | Alvin Randolph | 1966 |

| | T | OTAL TOUCHDOWNS | |
|-----------------------------|---------------------------|--|---|
| <u>No</u> 1. 2. 4. | TD 12 10 10 9 | Player Roger Craig Billy Kilmer Hugh McElhenny Earl Cooper | <u>Year</u> 1983 1961 1952 1980 |
| 4. | 9 9 9 | Ken Willard John H. Johnson | 1965 1954 |
| <u>No</u> 1. 2. 3. | Pts 105 103 72 | Player Doug Brien Wade Richey Roger Craig | <u>Year</u> 1994 1997 1983 |
| | | SACKS | |

| | SACKS | | | | |
|----|-------|----------------------|------|--|--|
| No | Sacks | <u>Player</u> | Year | | |
| 1. | 14.0 | LB Aldon Smith | 2011 | | |
| 2. | 12.0 | DT Charles Haley | 1986 | | |
| 3. | 10.5 | DT Dana Stubblefield | 1993 | | |
| 4. | 6.5 | DE Andre Carter | 2001 | | |
| 5. | 6.0 | LB Aaron Lynch | 2014 | | |
| | | 2 | | | |

ROOKIE SINGLE GAME RECORDS

| | RUSHING YARDS | | | | | |
|----|---------------|-----------------|-------------|--------------|--|--|
| No | <u>Yds</u> | <u>Player</u> | Date | <u> Opp.</u> | | |
| 1. | 170 | Hugh McElhenny | 10/5/52 | Dal. | | |
| 2. | 134 | Amp Lee | 12/13/92 | Min. | | |
| 3. | 131 | Billy Kilmer | 10/8/61 | LA Rams | | |
| 4. | 125 | Vic Washington | 11/28/71 | NYJ | | |
| 5. | 124 | Dexter Carter | 12/17/90 | LA Rams | | |
| | 124 | John H. Johnson | 11/20/54 | Pit. | | |
| 7. | 118 | Jimmy Thomas | 12/6/69 | Chi. | | |
| 8. | 108 | Frank Gore | 1/1/06 | Hou. | | |
| 9. | 100 | Ricky Watters | 9/6/92 | NYG | | |

| | RUSHING TOUCHDOWNS | | | | | |
|----|--------------------|---------------|-------------|--------------|--|--|
| No | TD | <u>Player</u> | Date | <u> Opp.</u> | | |
| 1. | 4 | Billy Kilmer | 10/15/61 | Min. | | |
| 2. | 3 | Ricky Watters | 10/18/92 | Atl. | | |
| | 3 | Roger Craig | 12/4/83 | ТВ | | |

| | | RECEP | TIONS | |
|----|------------|----------------|-------------|--------------|
| No | REC | <u>Player</u> | Date | <u> Opp.</u> |
| 1. | 10 | Jerry Rice | 12/9/85 | LA Rams |
| | 10 | Earl Cooper | 9/7/80 | NO |
| 3. | 9 | Earl Cooper | 9/14/80 | StL |
| 4. | 8 | Earl Cooper | 10/26/80 | TB |
| | 8 | Earl Cooper | 10/19/80 | LA Rams |
| | 8 | Monty Stickles | 9/25/60 | NYG |

| RECEIVING YARDS | | | | | |
|-----------------|------------|----------------|-------------|-------------|--|
| No | <u>Yds</u> | Player | Date | <u>Opp.</u> | |
| 1. | 241 | Jerry Rice | 12/9/85 | LA Rams | |
| 2. | 146 | Dave Parks | 10/25/64 | Min. | |
| 3. | 131 | Aaron Thomas | 11/19/61 | Chi. | |
| 4. | 125 | Clyde Conner | 12/8/56 | GB | |
| 5. | 123 | Monty Stickles | 9/25/60 | NYG | |

| | | TOTAL TOUG | CHDOWNS | |
|-----------------------|-------------------|---------------------------------|----------------------|-------------------------|
| No | <u>TD</u> | <u>Player</u> | Date | <u> Opp.</u> |
| 1. | 4 | Billy Kilmer | 10/15/61 | Min. |
| 2. | 3 | Roger Craig | 12/4/83 | TB |
| | | | | |
| | | PUNT RETU | RN YARDS | |
| Ma | | Diever | Date | 0mm |
| <u>No</u> | <u>Yds</u> | <u>Player</u> | Date | <u>opp.</u> |
| <u>1.</u> | <u>Yds</u> 141 | Anthony Leonard | 10/17/76 | <mark>Opp.</mark> NO |
| <u>No</u> 1. 2. | | | | |
| 1. | 141 | Anthony Leonard | 10/17/76 | NO |
| 1. 2. | 141 133 | Anthony Leonard Bruce Taylor | 10/17/76 11/15/70 | NO Houston |

| | KICKOFF RETURN YARDS | | | | |
|----|----------------------|------------------|-------------|--------------|--|
| No | <u>Yds</u> | <u>Player</u> | Date | <u> Opp.</u> | |
| 1. | 179 | Vic Washington | 11/14/71 | NO | |
| 2. | 172 | LaMichael James | 12/23/12 | Sea. | |
| 3. | 163 | Jamal Willis | 10/15/95 | Ind. | |
| 4. | 159 | Doug Cunningham | 10/22/67 | NO | |
| 5. | 147 | Dana McLemore | 12/2/82 | LA Rams | |
| | 147 | Vinny Sutherland | 11/18/01 | Car. | |

| | INTERCEPTIONS | | | | |
|----|---------------|--------------------|-------------|--------------|--|
| No | INT | <u>Player</u> | Date | <u> Opp.</u> | |
| 1. | 2 | Chris Borland | 11/16/14 | NYG | |
| | 2 | Tim McKyer | 12/19/86 | LA Rams | |
| | 2 | Ronnie Lott | 10/11/81 | Det. | |
| | 2 | Carlton Williamson | 11/29/81 | NYG | |
| | 2 | Ricky Churchman | 11/30/80 | NE | |
| | 2 | Jimmy Johnson | 11/5/61 | Det. | |
| | 2 | Dicky Moegle | 10/23/55 | Chi. | |
| | 2 | Rex Berry | 10/21/51 | Chi. | |
| | 2 | Jimmy Powers | 10/22/50 | Det. | |

ROOKIE HIGHLIGHTS

| | LONG RUNS FROM SCRIMMAGE | | | | |
|-----------------|--------------------------|---------------------------------|------------------------------|------------------------|--|
| <u>No</u> 1. | <u>Yds</u> 89t | <u>Player</u> Hugh McElhenny | <mark>Opp.</mark> at Dal. | <u>Date</u> 10/5/52 | |
| 2. | 82t | Hugh McElhenny | vs. Dal. | 10/26/52 | |
| 3. | 75t | Jimmy Thomas | vs. Chi. | 12/6/69 | |
| 4. | 74t | Dexter Carter | at Atl. | 10/14/90 | |
| 5. | 72t | Frank Gore | at Was. | 10/23/05 | |
| | | | | | |
| | | LONG RI | ECEPTIONS | | |
| No | <u>Yds</u> | <u>Player</u> | <u> Opp.</u> | Date | |
| 1. | 83t | Dave Parks | at LA Rams | 10/18/64 | |
| 2. | 80t | Dave Parks | vs. Min. | 10/25/64 | |
| 3. | 79t | Dave Parks | at Min. | 11/8/64 | |
| 4. | 78 | Keith Henderson | vs. Atl. | 11/12/89 | |
| | 78t | Carroll Hardy | vs. Det. | 10/30/55 | |
| | | | | | |
| | | | F PUNTS | | |
| No | <u>Yds</u> | <u>Player</u> | <u> Opp.</u> | Date | |
| 1. | 86 | Larry Barnes | vs. Chi. | 9/29/57 | |
| 2. | 81 | Andy Lee | at TB | 11/21/04 | |
| 3. | 71 | Tommy Davis | vs. Chi. | 10/25/59 | |
| 4. | 70 | Chad Stanley | at Jac. | 9/12/99 | |
| 5. | 65 | Jim Miller | at NYJ | 9/21/80 | |
| | | LONG PU | NT RETURNS | | |
| No | Yds | Player | <u> Opp.</u> | Date | |
| 1. | 94t | Hugh McElhenny | vs. Chi. | 10/16/52 | |
| 2. | 93t | Dana McLemore | vs. LA Rams | 1/2/83 | |
| 3. | 88t | Manfred Moore | vs. Atl. | 11/24/74 | |
| 4. | 76t | Don Griffin | vs. Atl. | 11/23/86 | |
| | 76 | Bruce Taylor | at Chi. | 11/8/70 | |
| | | | | | |
| | | | OFF RETURNS | | |
| <u>No</u> | <u>Yds</u> | <u>Player</u> | <u>Opp.</u> | Date | |
| 1. | 94 | Doug Cunningham | vs. NO | 11/22/67 | |
| 2. | 92t | Amos Lawrence | vs. LA Rams | 11/22/81 | |
| 3. | 85t | James Owens | vs. Den. | 11/18/79 | |
| 4. | 80t | Dave Williams | at Min. | 12/4/77 | |
| 5. | 74 | Vic Washington | vs. NE | 10/31/71 | |
| | | | | | |

100-YARD RUSHING GAMES

| TUO-TAND NUSHING GAMES | | | | |
|---|--------------------|--------------------------|--------------------------|--|
| | <u>Player</u> | <u>Game(s)</u> | <u>Yards (Att–Lg–TD)</u> | |
| 1. | Hugh McElhenny | at Dal. Texans (10/5/52) | 170 (7–89t–1) | |
| 2. | Joe Perry** | vs. Bal. (10/29/50) | 142 (16–49–0) | |
| 3. | Joe Perry** | vs. GB (12/10/50) | 135 (9–78t–1) | |
| 4. | Amp Lee | at Min. (12/13/92) | 134 (23–43–1) | |
| 5. | Billy Kilmer | vs. LA Rams (10/8/61) | 131 (19–26–2) | |
| 6. | Vic Washington | at NYJ (11/28/71) | 125 (27–20–1) | |
| 7. | Dexter Carter | at LA Rams (12/17/90) | 124 (13–74t–1) | |
| | John Henry Johnson | at Pit. (11/20/54) | 124 (17–24t–1) | |
| 9. | Jimmy Thomas | vs. Chi. (12/6/69) | 118 (6–75t–1) | |
| 10. | Billy Kilmer | at Min. (10/15/61) | 115 (20–21–4) | |
| 11. | Ken Willard | at Min. (11/28/65) | 113 (18–21–0) | |
| 12. | Frank Gore | vs. Hou. (1/1/06) | 108 (25–28–0) | |
| | Joe Arenas | vs. GB (12/9/51) | 108 (12–14–2) | |
| 14. | Billy Kilmer | at Det. (10/1/61) | 103 (16–31–2) | |
| | Hugh McElhenny | at Chi. (10/19/52) | 103 (12–25t–2) | |
| **Player who was in his 1st NFL season, but had previous prof experience. | | | | |

LONG RETUNS OF FIELD GOAL ATTEMPTS Date

| | EGRO REIGNS OF THEED CORE ATTEMITS | | | | |
|------------------|------------------------------------|----------------|-------------|----------|--|
| No | <u>Yds</u> | <u>Player</u> | <u>Opp.</u> | Date | |
| 1. | 92t | Bruce Taylor | at NO | 12/13/70 | |
| 2. | 62t | Johnny Jackson | at Dal. | 10/15/89 | |
| | | | | | |
| LONG COMPLETIONS | | | | | |

| | LONG COMPLETIONS | | | | |
|----|------------------|---------------|--------------|-------------|--|
| No | <u>Yds</u> | <u>Player</u> | <u> Opp.</u> | Date | |
| 1. | 79t | George Mira | at Min. | 11/8/64 | |
| 2. | 68t | Tom Owen | at Chi. | 11/17/74 | |
| 3. | 53t | Tom Owen | vs. Atl. | 11/24/74 | |
| 4. | 50t | Harry Sydney | vs. NO | 11/15/87 | |
| | 50 | Jim Powers | at Det. | 10/8/50 | |

| | LONG INTERCEPTION RETURNS | | | | |
|----|---------------------------|----------------|--------------|-------------|--|
| No | <u>Yds</u> | Player | <u> Opp.</u> | Date | |
| 1. | 94t | Alvin Randolph | vs. Chi. | 12/11/66 | |
| 2. | 70t | Jason Webster | vs. Atl. | 11/19/00 | |
| | 70 | Bruce Taylor | vs. GB | 11/1/70 | |
| 4. | 63 | Jimmy Johnson | vs. GB | 12/10/61 | |
| 5. | 53t | Todd Shell | at NO | 11/25/84 | |

| | LONG FIELD GOALS | | | | |
|----|------------------|------------------|--------------|-------------|--|
| No | <u>Yds</u> | <u>Player</u> | <u> Opp.</u> | Date | |
| 1. | 54 | Steve Mike-Mayer | at LA Rams | 11/9/75 | |
| 2. | 52 | Jose Cortez | vs. StL | 9/23/01 | |
| 3. | 49 | Jose Cortez | at NYJ | 10/1/01 | |
| 4. | 48 | Doug Brien | at NO | 11/28/94 | |
| 5. | 47 | Doug Brien | at LA Rams | 9/18/94 | |

| | LONG FUMBLE RETURNS | | | | |
|----|---------------------|-----------------|--------------|-------------|--|
| No | <u>Yds</u> | P <u>layer</u> | <u> Opp.</u> | Date | |
| 1. | 75t | Derrick Johnson | at Arz. | 10/2/05 | |
| 2. | 34 | Eric Davis | at LA Rams | 12/17/90 | |
| 3. | 18 | Ed Pine | at Min. | 12/2/62 | |
| 4. | 17 | Jamie Winborn | at NO | 1/6/02 | |
| 5. | 16 | Jack Capple | vs. Min. | 10/24/65 | |

| | 100-YARD RECEIVING GAMES | | | | |
|---|--------------------------|-----------------------|-----------------------|--|--|
| | <u>Player</u> | Game(s) | <u>Yards (Rec–TD)</u> | | |
| 1. | Jerry Rice | vs. LA Rams (12/9/85) | 241 (10–1) | | |
| 2. | Dave Parks | vs. Min. (10/25/64) | 146 (5–1) | | |
| 3. | Aaron Thomas | vs. Chi. (11/19/61) | 131 (3–2) | | |
| 4. | Clyde Conner | vs. GB (12/8/56) | 125 (7–1) | | |
| 5. | Monty Stickles | vs. NYG (9/25/60) | 123 (8–0) | | |
| 6. | Carroll Hardy | at GB (11/20/55) | 122 (4–2) | | |
| 7. | Bernie Casey | vs. GB (12/10/61) | 118 (5–1) | | |
| | Hugh McElhenny | at NYG (11/9/52) | 118 (4–0) | | |
| 9. | Dave Parks | at LA Rams (10/18/64) | 112 (3–1) | | |
| 10. | Jerry Rice | vs. Dal. (12/22/85) | 111 (7–0) | | |
| 11. | Terrell Owens | vs. Car. (12/8/96) | 110 (5–1) | | |
| 12. | J.J. Stokes | at Atl. (12/24/95) | 106 (5–1) | | |
| | Alyn Beals** | vs. LA Rams (10/1/50) | 106 (7–0) | | |
| 14. | Don Lisbon | vs. Dal. (11/10/63) | 102 (5–2) | | |
| | Alex Loyd | at Cle. (11/12/50) | 102 (5–0) | | |
| **Player who was in his 1st NFL season, but had previous prof experience. | | | | | |

CAREER 100/300 YARD GAMES

CAREER 100-YARD RUSHING GAMES

| No | Player | W-L-T |
|-----|--------------------|----------|
| 39 | Frank Gore | 31-8-0 |
| 20 | Joe Perry | 16-4-0 |
| 16 | Garrison Hearst | 15–1–0 |
| 14 | Roger Craig | 11-3-0 |
| 12 | Hugh McElhenny | 8-4-0 |
| 12 | J.D. Smith | 7–5–0 |
| 10 | Wendell Tyler | 8-2-0 |
| 10 | Delvin Williams | 5-5-0 |
| 9 | Ricky Watters | 8-1-0 |
| 9 | Ken Willard | 5–3–1 |
| 6 | Charlie Garner | 3-3-0 |
| 5 | Kevan Barlow | 2-3-0 |
| 4 | Billy Kilmer | 4-0-0 |
| 3 | Wilbur Jackson | 2-1-0 |
| 3 | Paul Hofer | 0-3-0 |
| 2 | Joe Cribbs | 2-0-0 |
| 2 | Larry Schreiber | 2-0-0 |
| 2 | Maurice Hicks | 2-0-0 |
| 2 | C.R. Roberts | 2-0-0 |
| 1 | Joe Arenas | 1-0-0 |
| 1 | Dexter Carter | 1-0-0 |
| 1 | Lenvil Elliott | 1-0-0 |
| 1 | Keith Henderson | 1-0-0 |
| 1 | John Henry Johnson | 1-0-0 |
| 1 | Carlos Hyde | 1-0-0 |
| 1 | Colin Kaepernick | 0-1-0 |
| 1 | Terry Kirby | 1-0-0 |
| 1 | Amp Lee | 1-0-0 |
| 1 | Gary Lewis | 1-0-0 |
| 1 | Verl Lillywhite | 1-0-0 |
| 1 | Lawrence Phillips | 1-0-0 |
| 1 | Jimmy Thomas | 1-0-0 |
| 1 | Vic Washington | 1-0-0 |
| 1 | Brian Westbrook | 1-0-0 |
| 1 | 0.J. Simpson | 0-1-0 |
| 1 | Steve Young | 0-1-0 |
| 196 | | 146-48-1 |

CAREER 300-YARD PASSING GAMES W-L-T No Player 35 Joe Montana 26-9-0 28 Steve Young 21-7-0 14 Jeff Garcia 5-9-0 6 John Brodie 4-1-1 Y.A. Tittle 5 4-1-0 5 Steve DeBerg 0-5-0 4 **Colin Kaepernick** 3-1-0 3 Elvis Grbac 2-1-0 3 Alex Smith 1-2-0 2 Steve Bono 2-0-0 2 Jeff Kemp 1 - 1 - 02 Steve Spurrier 0-2-0 Troy Smith 1-0-0 1 Tim Rattay 1 1-0-0 1 George Mira 1-0-0 1 Tom Owen 1-0-0 J.T. O'Sullivan 1-0-0 1 Shaun Hill 1 0-1-0 Mike Moroski 0-1-0 1 116 74-41-1

| | CAREER 100-YARD RECE | VING GAMES |
|---------------|----------------------|------------|
| No | | W-L-T |
| <u>NO</u> 66 | Player Jerry Rice | <u> </u> |
| 25 | Terrell Owens | 15-10-0 |
| <u></u> 17 | Gene Washington | 11-5-1 |
| - | | |
| 16 | Dwight Clark | 11-5-0 |
| 12 | John Taylor | 10-2-0 |
| 11 | Freddie Solomon | |
| 11 | Dave Parks | 2-8-1 |
| 10 | Gordie Soltau | 5-5-0 |
| 10 | Billy Wilson | 4-4-2 |
| 10 | Bernie Casey | 3-5-2 |
| 9 | Vernon Davis | 4–5–0 |
| 8 | R.C. Owens | 5-2-1 |
| <u> </u> | Michael Crabtree | 5-3-0 |
| 5 | Monty Stickles | 3-2-0 |
| 4 | Anquan Boldin | 3-1-0 |
| 4 | Paul Hofer | 2-2-0 |
| 4 | J.J. Stokes | 2-2-0 |
| 3 | Garrison Hearst | 2-1-0 |
| 3 | Dick Witcher | 2-1-0 |
| 3 | Clifton McNeil | 1-2-0 |
| 3 | Ted Kwalick | 0-2-1 |
| 3 | Brandon Lloyd | 0-3-0 |
| 2 | Clyde Conner | 2-0-0 |
| 2 | Roger Craig | 2-0-0 |
| 2 | J.R. Boone | 1-1-0 |
| 2 | Isaac Bruce | 1-1-0 |
| 2 | Antonio Bryant | 1-1-0 |
| 2 | John David Crow | 1-1-0 |
| 2 | Eric Johnson | 1-1-0 |
| 2 | Hugh McElhenny | 1-1-0 |
| 1 | Torrey Smith | 0-1-0 |
| 1 | Frank Gore | 0-1-0 |
| 1 | Danny Abramowicz | 1-0-0 |
| 1 | Jimmy Johnson | 1-0-0 |
| 1 | Brent Jones | 1-0-0 |
| 1 | Don Lisbon | 1-0-0 |
| 1 | Willie McGee | 1-0-0 |
| 1 | Jeff Moore | 1-0-0 |
| 1 | Renaldo Nehemiah | 1-0-0 |
| 1 | Ted Popson | 1_0_0 |
| 1 | Tom Rathman | |
| 1 | J.D. Smith | 1-0-0 |
| 1 | Aaron Thomas | 1-0-0 |
| 1 | Ricky Watters | 1-0-0 |
| 1 | Mike Wilson | 1-0-0 |
| 1 | Arnaz Battle | 0-1-0 |
| 1 | Alyn Beals | 0-1-0 |
| 1 | Jimmy Cason | 0-1-0 |
| 1 | Curtis Conway | 0-1-0 |
| 1 | Charlie Garner | |
| 1 | Carroll Hardy | |
| 1 | Alex Loyd | |
| 1 | Joshua Morgan | 0-1-0 |
| 1 | Joe Perry | 0-1-0 |
| 1 | Mike Sherrard | 0-1-0 |
| 1 | Jimmy Thomas | 0-1-0 |
| 1 | Cedrick Wilson | 0-1-0 |
| 284 | | 161–115–8 |

49ERS 300-YARD PASSERS

| 335 – Colin Kaepernick at Pit. | 9/20/15 (33 of 46) |
|--|---------------------|
| 343 – Colin Kaepernick at StL | 10/13/14 (22 of 36) |
| 310 – Colin Kaepernick at Arz. | 12/29/13 (21 of 34) |
| 412 – Colin Kaepernick vs. GB | 9/8/13 (27 of 39) |
| 303 – Alex Smith vs. Buf. | 10/7/12 (18 of 24) |
| 356 – Troy Smith vs. StL | 11/14/10 (17 of 28) |
| 309 – Alex Smith vs. Phi. | 10/10/10 (25 of 39) |
| 310 – Alex Smith at Sea. | 12/6/09 (27 of 45) |
| 303 – Shaun Hill at Dal. | 11/23/08 (21 of 33) |
| 321 – J.T. O'Sullivan at Sea. | 9/14/08 (20 of 32) |
| 417 – Tim Rattay vs. Arz. | |
| <u> 344 – Jeff Garcia at Cin.</u> | 12/14/03 (26 of 33) |
| <u> 337 – Jeff Garcia at SD</u> | |
| <u> 305 – Jeff Garcia at Car.</u> | 11/18/01 (34 of 54) |
| <u> 332 – Jeff Garcia at Atl.</u> | 10/11/01 (07 -1 41) |
| <u> 335 – Jeff Garcia vs. Atl.</u> | 9/9/01 (26 of 40) |
| 402 – Jeff Garcia vs. Chi. | 12/17/00 (36 of 44) |
| <u>305 – Jeff Garcia vs. NO</u> | 12/10/00 (25 of 38) |
| <u> 323 – Jeff Garcia at SD</u> | 12/3/00 (18 of 32) |
| <u> 307 – Jeff Garcia at Car.</u> | 10/22/00 (25 of 39) |
| <u> 336 – Jeff Garcia at GB</u> | 10/15/00 (27 of 42) |
| <u> 336 – Jeff Garcia vs. Oak.</u> | 10/8/00 (28 of 41) |
| <u> 373 – Jeff Garcia at Atl.</u> | 1/3/00 (26 of 34) |
| <u> 303 – Jeff Garcia at Car.</u> | 12/18/99 (29 of 46) |
| <u>437 – Jeff Garcia at Cin.</u> | 12/5/99 (33 of 49) |
| <u> 342 – Steve Young at Atl.</u> | 11/15/98 (21 of 40) |
| 331 – Steve Young vs. Ind. | 10/18/98 (33 of 51) |
| 309 – Steve Young at NO | 10/11/98 (21 of 40) |
| <u>329 – Steve Young at Buf.</u> | 10/4/98 (23 of 38) |
| 387 – Steve Young vs. Atl. | 9/27/98 (28 of 39) |
| <u> 303 – Steve Young at Was,</u> | 9/14/98 (21 of 32) |
| <u>363 – Steve Young vs. NYJ</u> | 9/6/98 (26 of 46) |
| <u>336 – Steve Young vs. Atl.</u> | 9/21/97 (17 of 24) |
| <u> 393 – Steve Young vs. Car.</u> | 12/8/96 (27 of 41) |
| <u> 316 – Steve Young at Atl.</u> | 12/24/95 (31 of 44) |
| 425 – Steve Young vs. Min. | 12/18/95 (30 of 49) |
| <u> 336 – Steve Young at Car.</u> | 12/10/95 (31 of 45) |
| <u>382 – Elvis Grbac at Mia.</u> | 11/20/95 (31 of 41) |
| <u> 305 – Elvis Grbac at Dal.</u> | 11/12/95 (20 of 30) |
| <u>327 – Elvis Grbac at Car.</u> | 11/5/95 (26 of 37) |
| <u>348 – Steve Young at Det.</u> | 9/25/95 (27 of 44) |
| <u>331 – Steve Young vs. Atl.</u> | 9/10/95 (27 of 40) |
| <u> 350 – Steve Young vs. Den.</u> | |
| 304 – Steve Young at SD | 12/11/94 (25 of 32) |
| 325 – Steve Young vs. LA Rams | 11/20/94 (30 of 44) |
| 355 – Steve Young at LA Rams | 9/18/94 (31 of 39) |
| <u> 308 – Steve Young vs. LA Raiders</u> | 9/5/94 (19 of 32) |
| 354 – Steve Young at Det. | 12/19/93 (17 of 23) |
| 462 – Steve Young at LA Rams | 11/28/93 (26 of 32) |
| 311 – Steve Young at TB | 11/14/93 (23 of 29) |
| 342 – Steve Young vs. Phi. | 11/29/92 (24 of 35) |
| 399 – Steve Young vs. Atl. | 10/18/92 (18 of 28) |
| 449 – Steve Young vs. Buf, | 9/13/92 (26 of 37) |
| <u>338 – Steve Young vs. Chi.</u> | 12/23/91 (21 of 32) |
| 347 – Steve Bono vs. NO | 10/1/01 (07 (14)) |
| 306 – Steve Bono at LA Rams | |
| 348 – Steve Young vs. Atl. | 10/10/01 (00 of 00) |
| 348 – Steve Young vs. SD | 9/8/91 (26 of 36) |
| 411 – Joe Montana at GB | 11/4/90 (25 of 40) |
| | |

| <u>476 – Joe Montana at Atl.</u> | <u>10/14/90 (32 of 49)</u> |
|--|---------------------------------------|
| 318 – Joe Montana at Hou, | 10/7/90 (20 of 28) |
| 398 – Joe Montana vs. Atl. | 9/23/90 (24 of 36) |
| <u>390 – Joe Montana vs. Was,</u> | 9/16/90 (29 of 44) |
| 458 – Joe Montana at LA Rams | 12/11/89 (30 of 42) |
| <u>325 – Joe Montana vs. GB</u> | 11/19/89 (30 of 42) |
| 302 – Joe Montana vs. NO | <u>11/6/89 (22 of 31)</u> |
| 428 – Joe Montana at Phi. | 9/24/89 (25 of 34) |
| <u> 302 – Joe Montana at Sea.</u> | 9/25/88 (20 of 29) |
| 343 – Joe Montana vs. Atl. | 9/18/88 (32 of 48) |
| <u> 308 – Joe Montana at GB</u> | 12/6/87 (26 of 35) |
| <u>342 – Joe Montana vs. Cle,</u> | 11/29/87 (23 of 31) |
| <u> 304 – Joe Montana at TB</u> | 11/22/87 (29 of 45) |
| 334 – Joe Montana vs. StL Cardinals | 10/18/87 (31 of 39) |
| <u> 316 – Joe Montana at Pit,</u> | 9/13/87 (34 of 49) |
| 441 – Joe Montana at Was, | 11/17/86 (33 of 60) |
| <u> 332 – Mike Moroski at NO</u> | 11/2/86 (23 of 40) |
| <u>359 – Jeff Kemp vs. Min.</u> | 10/12/86 (23 of 42) |
| <u>332 – Jeff Kemp vs NO</u> | 9/21/86 (29 of 44) |
| <u> 356 – Joe Montana at TB</u> | 9/7/86 (32 of 46) |
| <u> 322 – Joe Montana vs. Dal.</u> | 12/22/85 (24 of 34) |
| <u>354 – Joe Montana at NO</u> | 12/15/85 (25 of 38) |
| <u> 328 – Joe Montana vs. LA Rams</u> | 12/9/85 (26 of 36) |
| <u> 306 – Joe Montana at LA Rams</u> | 10/27/85 (22 of 30) |
| <u>429 – Joe Montana at Atl.</u> | 10/6/85 (37 of 57) |
| <u> 301 – Joe Montana vs. Cin.</u> | 11/4/84 (27 of 42) |
| <u> 365 – Joe Montana at LA Rams</u> | 10/28/84 (21 of 31) |
| <u> 353 – Joe Montana at Hou,</u> | 10/21/84 (25 of 35) |
| <u> 381 – Joe Montana vs. Was,</u> | 9/10/84 (24 of 40) |
| <u> 358 – Joe Montana at LA Rams</u> | · · · · · · · · · · · · · · · · · · · |
| <u> 316 – Joe Montana vs. LA Rams</u> | 10/9/83 (28 of 42) |
| <u> 341 – Joe Montana at StL Cardinals</u> | 9/18/83 (20 of 32) |
| <u>356 – Joe Montana vs. SD</u> | 12/11/82 (31 of 46) |
| <u> 305 – Joe Montana vs. LA Rams</u> | 12/2/82 (26 of 37) |
| <u>334 – Joe Montana vs. NO</u> | 11/28/82 (27 of 42) |
| <u>408 – Joe Montana at StL Cardinals</u> | 11/21/82 (26 of 39) |
| <u> 336 – Joe Montana at Den.</u> | 9/19/82 (26 of 37) |
| <u> 345 – Steve DeBerg at Atl.</u> | 9/28/80 (32 of 51) |
| <u>345 – Steve DeBerg vs. Atl.</u> | 12/16/79 (29 of 54) |
| <u> 348 – Steve DeBerg vs. Chi. Bears</u> | 10/28/79 (26 of 41) |
| <u> 306 – Steve DeBerg vs. Sea.</u> | 10/7/79 (31 of 40) |
| <u> 321 – Steve DeBerg at Hou,</u> | 9/17/78 (20 to 32) |
| <u>316 – Tom Owen at Chi.</u> | 11/17/74 (15 of 26) |
| <u>320 – Steve Spurrier vs. Min.</u> | 10/14/73 (31 of 48) |
| <u> 315 – Steve Spurrier at GB</u> | 11/5/72 (19 of 37) |
| <u> 317 – John Brodie at Chi.</u> | 11/8/70 (21 of 28) |
| <u> 356 – John Brodie at LAN</u> | 11/9/69 (25 of 42) |
| <u>301 – John Brodie vs. GB</u> | 12/1/68 (24 of 39) |
| <u> 324 – George Mira at Atl.</u> | 12/10/67 (20 of 34) |
| <u> 327 – John Brodie at Chi.</u> | 11/13/66 (28 of 54) |
| 328 – John Brodie vs. GB | 12/10/61 (19 of 29) |
| 322 – John Brodie vs. Chi. | 11/19/61 (11 of 19) |
| <u>316 – Y.A. Tittle at Det.</u> | 10/16/55 (15 of 31) |
| 371 – Y.A. Tittle vs. Bal. | 12/13/53 (29 of 44) |
| 301 – Y.A. Tittle at LA Rams | 11/8/53 (18 of 32) |
| 304 – Y.A. Tittle vs. Chi. | 11/1/53 (25 of 43) |
| 341 – Y.A. Tittle at NYG | 11/9/52 (16 of 29) |
| | ····· / |

49ERS 100-YARD RUSHERS SINCE 1970

| <u> 168 – Carlos Hyde vs. Min.</u> | 9/14/15 (26 carries) |
|--|-----------------------|
| 144 – Frank Gore vs. Arz. | 12/28/14 (25 carries) |
| 158 – Frank Gore vs. SD | 12/20/14 (26 carries) |
| 151 – Colin Kaepernick vs. SD | 12/20/14 (7 carries) |
| 107 – Frank Gore vs. KC | |
| 119 – Frank Gore vs. Phi. | 9/28/14 (24 carries) |
| 110 – Frank Gore vs. Sea. | 12/8/13 (17 carries) |
| 101 – Frank Gore vs. Arz. | 10/13/13 (25 carries) |
| 153 – Frank Gore at StL | 9/26/13 (20 carries) |
| <u> 131 – Frank Gore vs. Sea.</u> | 10/18/12 (16 carries) |
| 106 – Frank Gore vs. Buf. | |
| 112 – Frank Gore at GB | |
| <u> 107 – Frank Gore at Was.</u> | 11/6/11 (19 carries) |
| <u> 134 – Frank Gore vs. Cle.</u> | |
| <u> 141 – Frank Gore at Det.</u> | |
| 125 – Frank Gore vs. TB | |
| 127 – Frank Gore at Phi. | |
| 136 – Brian Westbrook at Arz. | |
| <u> 118 – Frank Gore vs. Den. (London)</u> | , , |
| 102 – Frank Gore at Car. | 10/24/10 (19 carries) |
| 149 – Frank Gore vs. Oak. | 10/17/10 (25 carries) |
| <u> 112 – Frank Gore vs. NO</u> | 9/20/10 (20 carries) |
| <u> 107 – Frank Gore at StL</u> | 1/3/10 (23 carries) |
| <u> 107 – Frank Gore at Phi.</u> | 12/20/09 (16 carries) |
| <u> 167 – Frank Gore vs. Arz.</u> | 12/14/09 (25 carries) |
| <u> 104 – Frank Gore vs. Chi.</u> | 11/12/09 (25 carries) |
| <u> 207 – Frank Gore vs. Sea.</u> | 9/20/09 (16 carries) |
| <u> 106 – Frank Gore vs. StL</u> | 11/16/08 (18 carries) |
| <u> 101 – Frank Gore vs. Phi.</u> | 10/12/08 (19 carries) |
| <u> 130 – Frank Gore vs. Det.</u> | 9/21/08 (27 carries) |
| <u> 138 – Frank Gore vs. Cin.</u> | 12/15/07 (29 carries) |
| <u> 116 – Frank Gore at Arz.</u> | 11/25/07 (21 carries) |
| <u> 153 – Frank Gore at Den.</u> | 12/31/06 (31 carries) |
| <u> 144 – Frank Gore at Sea.</u> | 12/14/06 (29 carries) |
| <u> 130 – Frank Gore vs. GB</u> | 12/10/06 (18 carries) |
| <u> 134 – Frank Gore at StL</u> | 11/26/06 (21 carries) |
| <u> 212 – Frank Gore vs. Sea.</u> | 11/19/06 (24 carries) |
| <u> 159 – Frank Gore at Det.</u> | 11/12/06 (22 carries) |
| <u> 111 – Frank Gore at Chi.</u> | 10/29/06 (12 carries) |
| <u> 134 – Frank Gore vs. Oak.</u> | 10/8/06 (27 carries) |
| 127 – Frank Gore vs. StL | 9/17/06 (29 carries) |
| <u> 108 – Frank Gore vs. Hou</u> | |
| <u> 109 – Maurice Hicks at StL</u> | |
| <u> 101 – Kevan Barlow vs. TB</u> | 10/30/05 (26 carries) |
| 103 – Kevan Barlow at NE | |
| <u> 139 – Maurice Hicks at Arz.</u> | |
| 114 – Kevan Barlow at NO | |
| 154 – Kevan Barlow at Phi. | 12/21/03 (30 carries) |
| 154 – Kevan Barlow vs. Arz. | |
| <u> 117 – Garrison Hearst vs. TB</u> | |
| <u> 124 – Garrison Hearst vs. Sea.</u> | . , |
| <u> 116 – Garrison Hearst vs. StL</u> | |
| <u>103 – Garrison Hearst vs. Mia.</u> | · · · · · · |
| <u>124 – Garrison Hearst vs. Buf</u> | · · · · · |
| <u> 106 – Garrison Hearst at Ind.</u> | 11/25/01 (12 carries) |
| | |

| 145 – Garrison Hearst vs. NO | 11/11/01 (17 carries) |
|--|---|
| 102 – Charlie Garner vs. KC | <u>11/12/00 (25 carries)</u> |
| | , , , |
| <u>109 – Charlie Garner vs. Oak.</u> | <u>10/8/00 (24 carries)</u> |
| 201 – Charlie Garner at Dal. | <u>9/24/00 (36 carries)</u> |
| 129 – Charlie Garner vs. Was | 12/26/99 (16 carries) |
| <u>107 – Charlie Garner vs. Atl.</u> | 12/12/99 (26 carries) |
| <u>166 – Charlie Garner vs. Pit</u> | 11/7/99 (20 carries) |
| <u>102 – Lawrence Phillips at Arz.</u> | <u>9/27/99 (9 carries)</u> |
| <u> 107 – Garrison Hearst at NE</u> | 12/20/98 (27 carries) |
| <u> 198 – Garrison Hearst vs. Det.</u> | 12/14/98 (24 carries) |
| <u> 139 – Garrison Hearst at Car.</u> | 12/6/98 (20 carries) |
| <u> 166 – Garrison Hearst vs. NYG</u> | 11/30/98 (20 carries) |
| <u> 138 – Garrison Hearst at Was</u> | 9/14/98 (22 carries) |
| <u> 187 – Garrison Hearst vs. NYJ</u> | 9/6/98 (20 carries) |
| <u> 104 – Garrison Hearst vs. Dal.</u> | 11/2/97 (22 carries) |
| <u> 105 – Garrison Hearst at Atl.</u> | 10/19/97 (18 carries) |
| <u> 141 – Garrison Hearst at Car.</u> | 9/29/97 (28 carries) |
| <u> 105 – Terry Kirby at Atl.</u> | 12/2/96 (12 carries) |
| 105 – Ricky Watters at NO | 11/28/94 (26 carries) |
| 103 – Ricky Watters vs. TB | 10/23/94 (14 carries) |
| 116 – Ricky Watters vs. NO | 11/22/93 (16 carries) |
| 135 – Ricky Watters at NO | 9/26/93 (25 carries) |
| <u>112 – Ricky Watters vs. Atl.</u> | 9/19/93 (19 carries) |
| 134 – Amp Lee at Min. | 12/13/92 (23 carries) |
| 163 – Ricky Watters at LA Rams | 11/22/92 (26 carries) |
| 115 – Ricky Watters vs. NO | 11/15/92 (21 carries) |
| 104 – Ricky Watters at NE | 10/11/92 (19 carries) |
| 100 – Ricky Watters at NYG | <u>9/6/92 (13 carries)</u> |
| 100 – Hicky Watters at Mrd | 10/20/91 (20 carries) |
| 100 Otava Vaura va NO | 12/23/90 (8 carries) |
| 102 – Steve Young VS. NO 124 – Dexter Carter at LA Rams | 12/17/90 (13 carries) |
| 105 – Roger Craig vs. Buf. | 12/17/89 (25 carries) |
| 109 – Roger Craig vs. Atl. | <u>11/12/89 (17 carries)</u> |
| | |
| <u> 131 – Roger Craig at Ind. 115 – Roger Craig vs. NO</u> | 9/10/89 (24 carries) |
| <u>115 – Roger Craig vs. NO</u> 103 – Roger Craig at Atl. | <u>12/11/88 (22 carries)</u> <u>12/4/88 (23 carries)</u> |
| | |
| <u>162 – Roger Craig at Phx.</u> | <u>11/6/88 (26 carries)</u> |
| <u>190 – Roger Craig at LA Rams</u> | 10/16/88 (22 carries) |
| <u>143 – Roger Craig vs. Den.</u> | 10/9/88 (26 carries) |
| <u>107 – Roger Craig at Sea.</u> | |
| <u>110 – Roger Craig at NYG</u> | |
| <u> 104 – Roger Craig at LA Rams</u> | |
| <u>107 – Joe Cribbs at NE</u> | |
| <u> 101 – Roger Craig vs. Atl.</u> | |
| <u>105 – Joe Cribbs vs. StL</u> | |
| <u> 111 – Wendell Tyler vs. KC</u> | |
| <u> 117 – Roger Craig at Den.</u> | <u>11/11/85 (22 carries)</u> |
| <u> 107 – Wendell Tyler at Det.</u> | 10/20/85 (16 carries) |
| <u> 107 – Roger Craig vs. Atl.</u> | |
| <u> 125 – Wendell Tyler at Min.</u> | |
| <u>117 – Wendell Tyler at NO</u> | |
| <u> 108 – Wendell Tyler at Hou.</u> | |
| <u> 101 – Wendell Tyler at NYG</u> | |
| <u> 113 – Wendell Tyler at Phi.</u> | |
| 102 – Wendell Tyler vs. TB | 12/4/83 (16 carries) |
| | <i>ii</i> |

49ERS 100-YARD RUSHERS SINCE 1970 (CONT.)

| <u> 108 – Wendell Tyler at StL</u> | 9/18/83 (18 carries) |
|--|-----------------------|
| <u> 107 – Wendell Tyler at Min.</u> | 9/8/83 (19 carries) |
| <u> 125 – Lenvil Elliot vs. NO</u> | 12/7/80 (20 carries) |
| <u> 147 – Paul Hofer at NO</u> | 11/11/79 (17 carries) |
| <u> 106 – Paul Hofer at Oak.</u> | 11/4/79 (13 carries) |
| <u> 104 – Paul Hofer vs. LA Rams</u> | 11/19/78 (20 carries) |
| <u>108 – 0.J. Simpson vs. Chi.</u> | 9/10/78 (27 carries) |
| <u> 107 – Delvin Williams at Min.</u> | 12/4/77 (27 carries) |
| <u> 190 – Wilbur Jackson vs. NO</u> | 11/27/77 (16 carries) |
| <u> 123 – Wilbur Jackson at NO</u> | 11/13/77 (22 carries) |
| <u> 110 – Delvin Williams at NO</u> | 11/13/77 (25 carries) |
| <u> 106 – Delvin Williams vs. Det.</u> | 10/23/77 (27 carries) |
| <u> 104 – Delvin Williams at SD</u> | 12/5/76 (26 carries) |

| <u> 156 – Wilbur Jackson vs. Min.</u> | <u>11/29/76 (30 carries)</u> |
|--|------------------------------|
| <u> 153 – Delvin Williams vs. Min.</u> | 11/29/76 (20 carries) |
| <u> 180 – Delvin Williams vs. Was.</u> | 11/7/76 (23 carries) |
| <u> 194 – Delvin Williams at StL Cardinals</u> | 10/31/76 (34 carries) |
| <u> 121 – Delvin Williams at GB</u> | 9/12/76 (25 carries) |
| <u> 104 – Delvin Williams at Atl.</u> | 12/14/75 (10 carries) |
| <u> 106 – Delvin Williams vs. Chi.</u> | 11/16/75 (12 carries) |
| <u> 106 – Larry Schreiber vs. Atl.</u> | 11/24/74 (20 carries) |
| <u>117 – Ken Willard vs. Phi.</u> | 12/2/73 (15 carries) |
| <u> 104 – Larry Schreiber vs. Bal.</u> | 11/12/72 (17 carries) |
| <u> 125 – Vic Washington at NYJ</u> | 11/28/71 (27 carries) |
| <u> 129 – Ken Willard at NYJ</u> | 11/28/71 (15 carries) |
| <u>105 – Ken Willard vs. Cle.</u> | 9/27/70 (22 carries) |
| | |

49ERS 100-YARD RECEIVERS SINCE 1970

| 107 – Anguan Boldin at NYG | 10/11/15 (8 catches) |
|--|--|
| 120 – Torrey Smith at Pit. | 9/20/15 (6 catches) |
| 137 – Anguan Boldin vs. Was. | 11/23/14 (9 catches) |
| 103 – Stevie Johnson at Arz. | 9/21/14 (9 catches) |
| <u> 149 – Anquan Boldin at Arz.</u> | 12/29/13 (9 catches) |
| 102 – Michael Crabtree vs. Atl. | 12/23/13 (5 catches) |
| <u> 180 – Vernon Davis vs. Arz.</u> | 10/13/13 (8 catches) |
| <u> 208 – Anquan Boldin vs. GB</u> | 9/8/13 (13 catches) |
| <u> 172 – Michael Crabtree vs. Arz.</u> | 12/30/12 (8 catches) |
| <u> 107 – Michael Crabtree at NE</u> | 12/16/12 (7 catches) |
| <u> 101 – Michael Crabtree at StL</u> | 12/2/12 (7 catches) |
| <u>113 – Michael Crabtree vs. Buf.</u> | <u>10/7/12 (6 catches)</u> |
| <u>106 – Vernon Davis vs. Buf.</u> | 10/7/12 (5 catches) |
| 118 – Vernon Davis at StL | 1/1/12 (8 catches) |
| <u>120 – Michael Crabtree vs. Arz.</u> | |
| <u>114 – Vernon Davis at Cin.</u> | 9/25/11 (8 catches) |
| <u>122 – Michael Crabtree at StL</u> | · · · · |
| <u>106 – Joshua Morgan at SD</u> | <u>12/16/10 (7 catches)</u> |
| 126 – Vernon Davis at GB | 12/5/10 (4 catches) |
| <u>105 – Michael Crabtree vs. Phi.</u> | 1 / |
| 104 – Vernon Davis vs. Phi. 102 – Frank Gore at KC | <u>10/10/10 (5 catches)</u> |
| | 9/26/10 (9 catches) |
| <u>111 – Vernon Davis at Sea.</u> 108 – Vernon Davis at GB | <u>12/6/09 (6 catches)</u> 11/22/09 (6 catches) |
| 100 – Vernon Davis at GB | 11/8/09 (10 catches) |
| 125 – Isaac Bruce at Dal. | 11/23/08 (8 catches) |
| 120 – Arnaz Battle at NO | 9/28/08 (7 catches) |
| 153 – Isaac Bruce at Sea. | 9/14/08 (4 catches) |
| 131 – Antonio Bryant vs. StL | |
| 114 – Antonio Bryant at Arz. | 9/10/06 (4 catches) |
| 119 – Brandon Lloyd vs. Sea. | |
| 102 – Brandon Lloyd at Arz. | |
| 142 – Brandon Lloyd vs. Dal. | 9/25/05 (4 catches) |
| 101 – Cedrick Wilson vs. Car. | |
| 162 – Eric Johnson vs. Arz. | 10/10/04 (13 catches) |
| <u> 113 – Eric Johnson vs. StL</u> | 10/3/04 (10 catches) |
| <u> 112 – Curtis Conway at NO</u> | 9/19/04 (8 catches) |
| <u> 127 – Terrell Owens at Cin.</u> | 12/14/03 (8 catches) |
| <u>155 – Terrell Owens vs. Pit.</u> | 11/17/03 (8 catches) |
| <u>152 – Terrell Owens vs. TB</u> | 10/19/03 (6 catches) |
| <u>112 – Terrell Owens vs. Chi.</u> | 9/7/03 (7 catches) |
| 123 – Terrell Owens at Dal. | 12/8/02 (12 catches) |
| 166 – Terrell Owens vs. Phi. | |
| 171 – Terrell Owens at SD | |
| <u>191 – Terrell Owens at Oak.</u> | |
| 132 – Terrell Owens vs. Arz. | |
| <u>116 – Terrell Owens at NO</u> | <u>1/6/02 (2 catches)</u> |
| <u>103 – Terrell Owens at Ind.</u> 100 – Terrell Owens vs. NO | <u>11/25/01 (6 catches)</u> |
| <u>125 – Terrell Owens vs. Det.</u> | <u>11/11/01 (8 catches)</u> |
| 105 – Garrison Hearst at Chi. | <u>11/4/01 (9 catches)</u> 10/28/01 (4 catches) |
| <u>183 – Terrell Owens at Atl.</u> | 10/14/01 (9 catches) |
| <u>118 – Terrell Owens vs. Car.</u> | |
| 283 – Terrell Owens vs. Chi. | 12/17/00 (20 catches) |
| 129 – Terrell Owens vs. NO | 12/10/00 (6 catches) |
| 115 – Terrell Owens vs. StL | 10/00/00 (0 astabas) |
| <u>112 – Charlie Garner at Car.</u> | |
| 176 – Terrell Owens vs. Oak. | |
| 108 – Terrell Owens at StL | |
| 143 – Jerry Rice at Atl. | 1/3/00 (6 catches) |
| 130 – J.J. Stokes at Atl. | |
| | 1/3/00 [3 catches] |
| 157 – Jerry Rice at Cin. | |

| 145 Torroll Owopo at Cip | 12/5/00 (0 outoboo) |
|---|---|
| <u>145 – Terrell Owens at Cin.</u> <u>120 – Terrell Owens vs. StL</u> | <u>11/21/99 (6 catches)</u> |
| <u>115 – Jerry Rice at NE</u> | |
| 140 – Terrell Owens vs. NYG | |
| <u>103 – Garrison Hearst vs. NO</u> | |
| | |
| <u> 169 – Jerry Rice at Atl.</u> 120 – Terrell Owens at StL. | 10/25/98 (5 catches) |
| 120 – Tellell Owells at StL. | 10/25/96 (5 Calches) |
| 110 – J.J. Stokes vs. Ind. | |
| <u>162 – Jerry Rice vs. Atl.</u> | <u>9/27/98 (8 calcries)</u> |
| 105 – Garrison Hearst vs. Atl. | <u>9/27/98 (4 calcries)</u> |
| <u>111 – J.J. Stokes vs. NYJ</u> | |
| 129 – Jerry Rice vs. Car. | <u>12/8/96 (10 catches)</u> |
| 110 – Terrell Owens vs. Car. | <u>12/8/96 (5 catches)</u> 10/20/96 (8 catches) |
| <u>116 – Ted Popson vs. Cin.</u> | 10/20/90 (0 Calches) |
| <u>108 – Jerry Rice at StL</u> | |
| 127 – Jerry Rice at Car. | |
| <u>153 – Jerry Rice at Atl.</u> | |
| <u>106 – J.J. Stokes at Atl.</u> | <u>12/24/95 (5 catches)</u> |
| 289 – Jerry Rice vs. Min. | <u>12/18/95 (14 catches)</u> |
| <u>121 – Jerry Rice at Car.</u> | <u>12/10/95 (6 catches)</u> |
| 149 – Jerry Rice at Mia. | |
| <u>161 – Jerry Rice at Dal.</u> | <u>11/12/95 (5 catches)</u> |
| <u>111 – Jerry Rice vs. Car.</u> | |
| <u>108 – Jerry Rice vs. NO</u> | 10/29/95 (8 catches) |
| <u>181 – Jerry Rice at Det.</u> | <u>9/25/95 (11 catches)</u> |
| <u>167 – Jerry Rice vs. Atl.</u> | <u>9/10/95 (11 catches)</u> |
| <u>121 – Jerry Rice vs. Den.</u> | 12/17/94 (9 catches) |
| <u>106 – Rickey Watters vs. Den.</u> | |
| <u>144 – Jerry Rice at SD</u> | |
| 165 – Jerry Rice vs. LA Rams | |
| 147 – Jerry Rice at LA Rams | |
| | |
| 103 – John Taylor at LA Rams | |
| 169 – Jerry Rice vs. LA Raiders | 9/5/94 (7 catches) |
| <u> 169 – Jerry Rice vs. LA Raiders</u> 132 – Jerry Rice at Det. | 9/5/94 (7 catches) 12/19/93 (4 catches) |
| <u>169 – Jerry Rice vs. LA Raiders</u> <u>132 – Jerry Rice at Det.</u> <u>115 – John Taylor at Det.</u> | 9/5/94 (7 catches) 12/19/93 (4 catches) 12/19/93 (4 catches) |
| <u>169 – Jerry Rice vs. LA Raiders</u> <u>132 – Jerry Rice at Det.</u> <u>115 – John Taylor at Det.</u> <u>105 – Jerry Rice at Atl.</u> | 9/5/94 (7 catches) 12/19/93 (4 catches) 12/19/93 (4 catches) 12/11/93 (6 catches) |
| <u>169 – Jerry Rice vs. LA Raiders</u> <u>132 – Jerry Rice at Det.</u> <u>115 – John Taylor at Det.</u> <u>105 – Jerry Rice at Atl.</u> <u>166 – Jerry Rice at LA Rams</u> | 9/5/94 (7 catches) 12/19/93 (4 catches) 12/19/93 (4 catches) 12/11/93 (6 catches) 11/28/93 (8 catches) |
| 169 – Jerry Rice vs. LA Raiders132 – Jerry Rice at Det.115 – John Taylor at Det.105 – Jerry Rice at Atl.166 – Jerry Rice at LA Rams150 – John Taylor at LA Rams | 9/5/94 (7 catches) 12/19/93 (4 catches) 12/19/93 (4 catches) 12/11/93 (6 catches) 11/28/93 (8 catches) 11/28/93 (6 catches) |
| 169 – Jerry Rice vs. LA Raiders132 – Jerry Rice at Det.115 – John Taylor at Det.105 – Jerry Rice at Atl.166 – Jerry Rice at LA Rams150 – John Taylor at LA Rams172 – Jerry Rice at TB | 9/5/94 (7 catches) 12/19/93 (4 catches) 12/19/93 (4 catches) 12/11/93 (6 catches) 11/28/93 (8 catches) 11/28/93 (6 catches) 11/14/93 (8 catches) |
| 169 – Jerry Rice vs. LA Raiders132 – Jerry Rice at Det.115 – John Taylor at Det.105 – Jerry Rice at Atl.166 – Jerry Rice at LA Rams150 – John Taylor at LA Rams172 – Jerry Rice at TB155 – Jerry Rice vs. Phx. | 9/5/94 (7 catches) 12/19/93 (4 catches) 12/19/93 (4 catches) 12/11/93 (6 catches) 11/28/93 (8 catches) 11/28/93 (6 catches) 11/14/93 (8 catches) 10/24/93 (9 catches) |
| 169 – Jerry Rice vs. LA Raiders132 – Jerry Rice at Det.115 – John Taylor at Det.105 – Jerry Rice at Atl.166 – Jerry Rice at LA Rams150 – John Taylor at LA Rams172 – Jerry Rice at TB155 – Jerry Rice vs. Phx.118 – Jerry Rice vs. TB | 9/5/94 (7 catches) 12/19/93 (4 catches) 12/19/93 (4 catches) 12/11/93 (6 catches) 11/28/93 (8 catches) 11/28/93 (6 catches) 11/14/93 (8 catches) 10/24/93 (9 catches) 12/19/92 (7 catches) |
| 169 – Jerry Rice vs. LA Raiders132 – Jerry Rice at Det.115 – John Taylor at Det.105 – Jerry Rice at Atl.166 – Jerry Rice at LA Rams150 – John Taylor at LA Rams172 – Jerry Rice at TB155 – Jerry Rice vs. Phx.118 – Jerry Rice vs. TB133 – Jerry Rice vs. Phi. | 9/5/94 (7 catches) 12/19/93 (4 catches) 12/19/93 (4 catches) 12/11/93 (6 catches) 11/28/93 (8 catches) 11/28/93 (6 catches) 11/14/93 (8 catches) 10/24/93 (9 catches) 12/19/92 (7 catches) 11/29/92 (8 catches) |
| 169 – Jerry Rice vs. LA Raiders132 – Jerry Rice at Det.115 – John Taylor at Det.105 – Jerry Rice at Atl.166 – Jerry Rice at LA Rams150 – John Taylor at LA Rams172 – Jerry Rice at TB155 – Jerry Rice vs. Phx.118 – Jerry Rice vs. TB133 – Jerry Rice vs. Phi.183 – Jerry Rice vs. Atl. | 9/5/94 (7 catches) 12/19/93 (4 catches) 12/19/93 (4 catches) 12/11/93 (6 catches) 11/28/93 (8 catches) 11/28/93 (6 catches) 11/14/93 (8 catches) 10/24/93 (9 catches) 12/19/92 (7 catches) 11/29/92 (8 catches) 10/18/92 (7 catches) |
| 169 – Jerry Rice vs. LA Raiders132 – Jerry Rice at Det.115 – John Taylor at Det.105 – Jerry Rice at Atl.166 – Jerry Rice at LA Rams150 – John Taylor at LA Rams172 – Jerry Rice at TB155 – Jerry Rice vs. Phx.118 – Jerry Rice vs. TB133 – Jerry Rice vs. Phi.183 – Jerry Rice vs. Atl.159 – Mike Sherrard vs. Buf. | 9/5/94 (7 catches) 12/19/93 (4 catches) 12/19/93 (4 catches) 12/11/93 (6 catches) 11/28/93 (8 catches) 11/28/93 (6 catches) 11/14/93 (8 catches) 10/24/93 (9 catches) 12/19/92 (7 catches) 11/29/92 (8 catches) 10/18/92 (7 catches) 9/13/92 (6 catches) |
| 169 - Jerry Rice vs. LA Raiders132 - Jerry Rice at Det.115 - John Taylor at Det.105 - Jerry Rice at Atl.166 - Jerry Rice at LA Rams150 - John Taylor at LA Rams172 - Jerry Rice at TB155 - Jerry Rice vs. Phx.118 - Jerry Rice vs. TB133 - Jerry Rice vs. Phi.183 - Jerry Rice vs. Atl.159 - Mike Sherrard vs. Buf.112 - John Taylor vs. Buf. | 9/5/94 (7 catches) 12/19/93 (4 catches) 12/19/93 (4 catches) 12/11/93 (6 catches) 11/28/93 (8 catches) 11/28/93 (6 catches) 11/14/93 (8 catches) 10/24/93 (9 catches) 12/19/92 (7 catches) 11/29/92 (8 catches) 10/18/92 (7 catches) 9/13/92 (6 catches) 9/13/92 (5 catches) |
| 169 - Jerry Rice vs. LA Raiders132 - Jerry Rice at Det.115 - John Taylor at Det.105 - Jerry Rice at Atl.166 - Jerry Rice at LA Rams150 - John Taylor at LA Rams172 - Jerry Rice at TB155 - Jerry Rice vs. Phx.118 - Jerry Rice vs. Phx.118 - Jerry Rice vs. Phi.133 - Jerry Rice vs. Phi.159 - Mike Sherrard vs. Buf.112 - John Taylor vs. Buf.125 - Jerry Rice vs. Chi. | 9/5/94 (7 catches) 12/19/93 (4 catches) 12/19/93 (4 catches) 12/11/93 (6 catches) 11/28/93 (8 catches) 11/28/93 (8 catches) 11/14/93 (8 catches) 10/24/93 (9 catches) 12/19/92 (7 catches) 11/29/92 (8 catches) 10/18/92 (7 catches) 9/13/92 (6 catches) 9/13/92 (5 catches) 12/23/91 (5 catches) |
| 169 - Jerry Rice vs. LA Raiders132 - Jerry Rice at Det.115 - John Taylor at Det.105 - Jerry Rice at Atl.166 - Jerry Rice at LA Rams150 - John Taylor at LA Rams150 - John Taylor at LA Rams155 - Jerry Rice at TB155 - Jerry Rice vs. Phx.118 - Jerry Rice vs. Phx.118 - Jerry Rice vs. Phi.183 - Jerry Rice vs. Atl.159 - Mike Sherrard vs. Buf.112 - John Taylor vs. Buf.125 - Jerry Rice vs. Chi.113 - John Taylor at Sea. | 9/5/94 (7 catches) 12/19/93 (4 catches) 12/19/93 (4 catches) 12/11/93 (6 catches) 11/28/93 (8 catches) 11/28/93 (6 catches) 11/14/93 (8 catches) 10/24/93 (9 catches) 12/19/92 (7 catches) 11/29/92 (8 catches) 10/18/92 (7 catches) 9/13/92 (6 catches) 9/13/92 (5 catches) 12/23/91 (5 catches) 12/8/91 (7 catches) |
| 169 - Jerry Rice vs. LA Raiders132 - Jerry Rice at Det.115 - John Taylor at Det.105 - Jerry Rice at Atl.166 - Jerry Rice at LA Rams150 - John Taylor at LA Rams150 - John Taylor at LA Rams155 - Jerry Rice at TB155 - Jerry Rice vs. Phx.118 - Jerry Rice vs. Phx.118 - Jerry Rice vs. Phi.183 - Jerry Rice vs. Atl.159 - Mike Sherrard vs. Buf.112 - John Taylor vs. Buf.113 - Jerry Rice vs. Chi.113 - John Taylor at Sea.154 - Jerry Rice vs. NO | 9/5/94 (7 catches) 12/19/93 (4 catches) 12/19/93 (4 catches) 12/11/93 (6 catches) 11/28/93 (8 catches) 11/28/93 (8 catches) 11/28/93 (6 catches) 11/14/93 (8 catches) 10/24/93 (9 catches) 12/19/92 (7 catches) 11/29/92 (8 catches) 10/18/92 (7 catches) 9/13/92 (6 catches) 9/13/92 (5 catches) 12/23/91 (5 catches) 12/8/91 (7 catches) 12/1/91 (9 catches) |
| 169 - Jerry Rice vs. LA Raiders132 - Jerry Rice at Det.115 - John Taylor at Det.105 - Jerry Rice at Atl.166 - Jerry Rice at LA Rams150 - John Taylor at LA Rams172 - Jerry Rice at TB155 - Jerry Rice vs. Phx.118 - Jerry Rice vs. Phx.118 - Jerry Rice vs. Phi.133 - Jerry Rice vs. Phi.159 - Mike Sherrard vs. Buf.112 - John Taylor vs. Buf.113 - Jerry Rice vs. Chi.113 - John Taylor at Sea.154 - Jerry Rice vs. NO121 - John Taylor at LA Rams | 9/5/94 (7 catches) 12/19/93 (4 catches) 12/19/93 (4 catches) 12/11/93 (6 catches) 11/28/93 (8 catches) 11/28/93 (8 catches) 11/28/93 (6 catches) 11/14/93 (8 catches) 10/24/93 (9 catches) 12/19/92 (7 catches) 11/29/92 (8 catches) 10/18/92 (7 catches) 9/13/92 (6 catches) 9/13/92 (5 catches) 12/23/91 (5 catches) 12/23/91 (7 catches) 12/1/91 (9 catches) 12/1/91 (9 catches) 11/25/91 (6 catches) |
| 169 - Jerry Rice vs. LA Raiders132 - Jerry Rice at Det.115 - John Taylor at Det.105 - Jerry Rice at Atl.166 - Jerry Rice at LA Rams150 - John Taylor at LA Rams172 - Jerry Rice at TB155 - Jerry Rice vs. Phx.118 - Jerry Rice vs. Phx.118 - Jerry Rice vs. Phi.133 - Jerry Rice vs. Phi.139 - Mike Sherrard vs. Buf.112 - John Taylor vs. Buf.113 - Jerry Rice vs. Chi.113 - John Taylor at Sea.154 - Jerry Rice vs. NO121 - John Taylor at LA Rams127 - John Taylor at LA Rams127 - John Taylor at LA Rams127 - John Taylor at Atl. | 9/5/94 (7 catches) 12/19/93 (4 catches) 12/19/93 (4 catches) 12/11/93 (6 catches) 11/28/93 (8 catches) 11/28/93 (8 catches) 11/28/93 (8 catches) 11/14/93 (8 catches) 10/24/93 (9 catches) 12/19/92 (7 catches) 11/29/92 (8 catches) 10/18/92 (7 catches) 9/13/92 (6 catches) 9/13/92 (5 catches) 12/23/91 (5 catches) 12/23/91 (7 catches) 12/1/91 (9 catches) 11/25/91 (6 catches) 11/25/91 (6 catches) 11/3/91 (2 catches) |
| 169 – Jerry Rice vs. LA Raiders132 – Jerry Rice at Det.115 – John Taylor at Det.105 – Jerry Rice at Atl.166 – Jerry Rice at LA Rams150 – John Taylor at LA Rams172 – Jerry Rice at TB155 – Jerry Rice vs. Phx.118 – Jerry Rice vs. Phx.118 – Jerry Rice vs. Phi.133 – Jerry Rice vs. Phi.133 – Jerry Rice vs. Atl.159 – Mike Sherrard vs. Buf.112 – John Taylor vs. Buf.113 – John Taylor at Sea.154 – Jerry Rice vs. NO121 – John Taylor at LA Rams127 – John Taylor at LA Rams127 – John Taylor at Atl.138 – Jerry Rice vs. Atl. | 9/5/94 (7 catches) 12/19/93 (4 catches) 12/19/93 (4 catches) 12/11/93 (6 catches) 11/28/93 (8 catches) 11/28/93 (6 catches) 11/28/93 (6 catches) 11/14/93 (8 catches) 10/24/93 (9 catches) 12/19/92 (7 catches) 11/29/92 (8 catches) 10/18/92 (7 catches) 9/13/92 (6 catches) 9/13/92 (5 catches) 12/23/91 (5 catches) 12/8/91 (7 catches) 12/1/91 (9 catches) 11/25/91 (6 catches) 11/3/91 (2 catches) 10/13/91 (7 catches) |
| 169 – Jerry Rice vs. LA Raiders132 – Jerry Rice at Det.115 – John Taylor at Det.105 – Jerry Rice at Atl.166 – Jerry Rice at LA Rams150 – John Taylor at LA Rams172 – Jerry Rice at TB155 – Jerry Rice vs. Phx.118 – Jerry Rice vs. Phx.118 – Jerry Rice vs. Phi.133 – Jerry Rice vs. Phi.133 – Jerry Rice vs. Atl.159 – Mike Sherrard vs. Buf.112 – John Taylor at Sea.154 – Jerry Rice vs. NO121 – John Taylor at LA Rams127 – John Taylor at Atl.138 – Jerry Rice vs. Atl.159 – Jerry Rice vs. Atl. | 9/5/94 (7 catches) 12/19/93 (4 catches) 12/19/93 (4 catches) 12/11/93 (6 catches) 11/28/93 (8 catches) 11/28/93 (8 catches) 11/28/93 (6 catches) 11/28/93 (6 catches) 10/24/93 (9 catches) 12/19/92 (7 catches) 12/19/92 (7 catches) 10/18/92 (7 catches) 9/13/92 (6 catches) 9/13/92 (5 catches) 12/23/91 (5 catches) 12/8/91 (7 catches) 12/1/91 (9 catches) 11/25/91 (6 catches) 11/3/91 (2 catches) 10/13/91 (7 catches) 9/8/91 (9 catches) |
| 169 – Jerry Rice vs. LA Raiders132 – Jerry Rice at Det.115 – John Taylor at Det.105 – Jerry Rice at Atl.166 – Jerry Rice at LA Rams150 – John Taylor at LA Rams172 – Jerry Rice at TB155 – Jerry Rice vs. Phx.118 – Jerry Rice vs. Phx.118 – Jerry Rice vs. Phi.133 – Jerry Rice vs. Phi.133 – Jerry Rice vs. Atl.159 – Mike Sherrard vs. Buf.112 – John Taylor vs. Buf.113 – John Taylor at Sea.154 – Jerry Rice vs. NO121 – John Taylor at LA Rams127 – John Taylor at LA Rams127 – John Taylor at Xtl.138 – Jerry Rice vs. SD118 – Jerry Rice vs. SD118 – Jerry Rice vs. SD | 9/5/94 (7 catches) 12/19/93 (4 catches) 12/19/93 (4 catches) 12/11/93 (6 catches) 11/28/93 (6 catches) 11/28/93 (6 catches) 11/28/93 (6 catches) 11/28/93 (6 catches) 10/24/93 (9 catches) 12/19/92 (7 catches) 12/19/92 (7 catches) 10/18/92 (7 catches) 9/13/92 (6 catches) 9/13/92 (5 catches) 12/23/91 (5 catches) 12/23/91 (5 catches) 12/1/91 (9 catches) 11/25/91 (6 catches) 11/3/91 (2 catches) 10/13/91 (7 catches) 9/8/91 (9 catches) 12/30/90 (9 catches) |
| 169 – Jerry Rice vs. LA Raiders132 – Jerry Rice at Det.115 – John Taylor at Det.105 – Jerry Rice at Atl.166 – Jerry Rice at LA Rams150 – John Taylor at LA Rams172 – Jerry Rice at TB155 – Jerry Rice vs. Phx.118 – Jerry Rice vs. Phx.118 – Jerry Rice vs. Phi.133 – Jerry Rice vs. Phi.133 – Jerry Rice vs. Atl.159 – Mike Sherrard vs. Buf.112 – John Taylor at Sea.154 – Jerry Rice vs. Chi.113 – John Taylor at Sea.154 – Jerry Rice vs. NO121 – John Taylor at LA Rams127 – John Taylor at LA Rams127 – John Taylor at Atl.138 – Jerry Rice vs. SD118 – Jerry Rice vs. SD118 – Jerry Rice at Min.104 – Jerry Rice at LA Rams | 9/5/94 (7 catches) 12/19/93 (4 catches) 12/19/93 (4 catches) 12/11/93 (6 catches) 11/28/93 (8 catches) 11/28/93 (8 catches) 11/28/93 (6 catches) 11/24/93 (8 catches) 10/24/93 (9 catches) 12/19/92 (7 catches) 11/29/92 (8 catches) 10/18/92 (7 catches) 9/13/92 (6 catches) 9/13/92 (5 catches) 12/23/91 (5 catches) 12/8/91 (7 catches) 11/25/91 (6 catches) 11/25/91 (6 catches) 11/3/91 (2 catches) 10/13/91 (7 catches) 10/13/91 (9 catches) 12/30/90 (9 catches) 12/17/90 (5 catches) |
| 169 - Jerry Rice vs. LA Raiders132 - Jerry Rice at Det.115 - John Taylor at Det.105 - Jerry Rice at Atl.166 - Jerry Rice at LA Rams150 - John Taylor at LA Rams150 - John Taylor at LA Rams172 - Jerry Rice at TB155 - Jerry Rice vs. Phx.118 - Jerry Rice vs. Phx.118 - Jerry Rice vs. Phi.183 - Jerry Rice vs. Phi.183 - Jerry Rice vs. Atl.159 - Mike Sherrard vs. Buf.112 - John Taylor at Sea.154 - Jerry Rice vs. Chi.113 - John Taylor at Sea.154 - Jerry Rice vs. NO121 - John Taylor at LA Rams127 - John Taylor at Atl.138 - Jerry Rice vs. SD118 - Jerry Rice vs. SD118 - Jerry Rice at Min.104 - Jerry Rice at Cin. | 9/5/94 (7 catches) 12/19/93 (4 catches) 12/19/93 (4 catches) 12/11/93 (6 catches) 11/28/93 (8 catches) 11/28/93 (8 catches) 11/28/93 (6 catches) 11/24/93 (8 catches) 10/24/93 (9 catches) 12/19/92 (7 catches) 11/29/92 (8 catches) 10/18/92 (7 catches) 9/13/92 (6 catches) 9/13/92 (5 catches) 12/23/91 (5 catches) 12/23/91 (5 catches) 12/21/91 (9 catches) 11/25/91 (6 catches) 11/3/91 (7 catches) 11/3/91 (7 catches) 10/13/91 (7 catches) 12/30/90 (9 catches) 12/17/90 (5 catches) 12/17/90 (8 catches) |
| 169 - Jerry Rice vs. LA Raiders132 - Jerry Rice at Det.115 - John Taylor at Det.105 - Jerry Rice at Atl.166 - Jerry Rice at LA Rams150 - John Taylor at LA Rams150 - John Taylor at LA Rams155 - Jerry Rice at TB155 - Jerry Rice vs. Phx.118 - Jerry Rice vs. Phx.118 - Jerry Rice vs. Phi.183 - Jerry Rice vs. Atl.159 - Mike Sherrard vs. Buf.112 - John Taylor at Sea.154 - Jerry Rice vs. Chi.113 - John Taylor at Sea.154 - Jerry Rice vs. NO121 - John Taylor at Atl.138 - Jerry Rice vs. SD118 - Jerry Rice vs. SD118 - Jerry Rice at LA Rams101 - Jerry Rice at Dal. | 9/5/94 (7 catches) 12/19/93 (4 catches) 12/19/93 (4 catches) 12/11/93 (6 catches) 11/28/93 (8 catches) 11/28/93 (8 catches) 11/28/93 (6 catches) 11/24/93 (9 catches) 10/24/93 (9 catches) 12/19/92 (7 catches) 11/29/92 (8 catches) 10/18/92 (7 catches) 9/13/92 (6 catches) 9/13/92 (6 catches) 12/23/91 (5 catches) 12/23/91 (5 catches) 12/1/91 (9 catches) 11/25/91 (6 catches) 11/3/91 (7 catches) 11/3/91 (7 catches) 12/30/90 (9 catches) 12/17/90 (5 catches) 12/9/90 (8 catches) 11/11/90 (12 catches) |
| 169 - Jerry Rice vs. LA Raiders132 - Jerry Rice at Det.115 - John Taylor at Det.105 - Jerry Rice at Atl.166 - Jerry Rice at LA Rams150 - John Taylor at LA Rams150 - John Taylor at LA Rams172 - Jerry Rice at TB155 - Jerry Rice vs. Phx.118 - Jerry Rice vs. Phx.118 - Jerry Rice vs. Phi.183 - Jerry Rice vs. Phi.183 - Jerry Rice vs. Atl.159 - Mike Sherrard vs. Buf.112 - John Taylor at Sea.154 - Jerry Rice vs. Chi.113 - John Taylor at LA Rams127 - John Taylor at LA Rams127 - John Taylor at Atl.138 - Jerry Rice vs. SD118 - Jerry Rice at Min.104 - Jerry Rice at LA Rams101 - Jerry Rice at Cin.147 - Jerry Rice at GB | 9/5/94 (7 catches) 12/19/93 (4 catches) 12/19/93 (4 catches) 12/11/93 (6 catches) 11/28/93 (8 catches) 11/28/93 (8 catches) 11/28/93 (6 catches) 11/24/93 (9 catches) 10/24/93 (9 catches) 12/19/92 (7 catches) 11/29/92 (8 catches) 10/18/92 (7 catches) 9/13/92 (6 catches) 9/13/92 (6 catches) 12/23/91 (5 catches) 12/23/91 (5 catches) 12/23/91 (6 catches) 11/25/91 (6 catches) 11/25/91 (6 catches) 11/3/91 (7 catches) 10/13/91 (7 catches) 10/13/91 (9 catches) 12/30/90 (9 catches) 12/9/90 (8 catches) 11/11/90 (12 catches) 11/4/90 (6 catches) |
| 169 - Jerry Rice vs. LA Raiders $132 - Jerry Rice at Det.$ $115 - John Taylor at Det.$ $105 - Jerry Rice at Atl.$ $166 - Jerry Rice at LA Rams$ $150 - John Taylor at LA Rams$ $150 - John Taylor at LA Rams$ $150 - John Taylor at LA Rams$ $172 - Jerry Rice at TB$ $155 - Jerry Rice vs. Phx.$ $118 - Jerry Rice vs. Phx.$ $118 - Jerry Rice vs. Phi.$ $133 - Jerry Rice vs. Phi.$ $133 - Jerry Rice vs. Atl.$ $159 - Mike Sherrard vs. Buf.$ $112 - John Taylor vs. Buf.$ $112 - John Taylor vs. Buf.$ $113 - John Taylor at Sea.$ $154 - Jerry Rice vs. NO$ $121 - John Taylor at LA Rams$ $127 - John Taylor at Atl.$ $138 - Jerry Rice vs. SD$ $118 - Jerry Rice vs. SD$ $118 - Jerry Rice at Min.$ $104 - Jerry Rice at Cin.$ $147 - Jerry Rice at Cin.$ | 9/5/94 (7 catches) 12/19/93 (4 catches) 12/19/93 (4 catches) 12/11/93 (6 catches) 11/28/93 (8 catches) 11/28/93 (8 catches) 11/28/93 (6 catches) 11/24/93 (9 catches) 10/24/93 (9 catches) 12/19/92 (7 catches) 10/18/92 (7 catches) 9/13/92 (6 catches) 9/13/92 (6 catches) 9/13/92 (5 catches) 12/23/91 (5 catches) 12/23/91 (5 catches) 12/23/91 (6 catches) 11/25/91 (6 catches) 11/25/91 (6 catches) 11/391 (7 catches) 12/30/90 (9 catches) 12/30/90 (9 catches) 12/17/90 (5 catches) 12/9/90 (8 catches) 11/11/90 (12 catches) 11/4/90 (13 catches) |
| 169 - Jerry Rice vs. LA Raiders $132 - Jerry Rice at Det.$ $115 - John Taylor at Det.$ $105 - Jerry Rice at Atl.$ $166 - Jerry Rice at Atl.$ $166 - Jerry Rice at LA Rams$ $150 - John Taylor at LA Rams$ $150 - John Taylor at LA Rams$ $157 - Jerry Rice at TB$ $155 - Jerry Rice vs. Phx.$ $118 - Jerry Rice vs. Phx.$ $118 - Jerry Rice vs. Phi.$ $133 - Jerry Rice vs. Phi.$ $133 - Jerry Rice vs. Atl.$ $159 - Mike Sherrard vs. Buf.$ $112 - John Taylor vs. Buf.$ $112 - John Taylor vs. Buf.$ $113 - John Taylor at Sea.$ $154 - Jerry Rice vs. NO$ $121 - John Taylor at LA Rams$ $127 - John Taylor at Atl.$ $138 - Jerry Rice vs. SD$ $118 - Jerry Rice at Min.$ $104 - Jerry Rice at LA Rams$ $101 - Jerry Rice at Cin.$ $147 - Jerry Rice at Cin.$ | 9/5/94 (7 catches) 12/19/93 (4 catches) 12/19/93 (4 catches) 12/11/93 (6 catches) 11/28/93 (8 catches) 11/28/93 (8 catches) 11/28/93 (6 catches) 11/24/93 (9 catches) 10/24/93 (9 catches) 12/19/92 (7 catches) 12/19/92 (7 catches) 10/18/92 (7 catches) 9/13/92 (6 catches) 9/13/92 (6 catches) 9/13/92 (5 catches) 12/23/91 (5 catches) 12/23/91 (5 catches) 12/23/91 (6 catches) 11/25/91 (6 catches) 11/25/91 (6 catches) 11/3/91 (7 catches) 12/30/90 (9 catches) 12/30/90 (9 catches) 12/17/90 (5 catches) 12/9/90 (8 catches) 11/4/90 (13 catches) 10/17/90 (4 catches) |
| 169 - Jerry Rice vs. LA Raiders132 - Jerry Rice at Det.115 - John Taylor at Det.105 - Jerry Rice at Atl.166 - Jerry Rice at LA Rams150 - John Taylor at LA Rams150 - John Taylor at LA Rams172 - Jerry Rice at TB155 - Jerry Rice vs. Phx.118 - Jerry Rice vs. Phx.118 - Jerry Rice vs. Phi.183 - Jerry Rice vs. Phi.183 - Jerry Rice vs. Atl.159 - Mike Sherrard vs. Buf.112 - John Taylor vs. Buf.113 - John Taylor at Sea.154 - Jerry Rice vs. NO121 - John Taylor at LA Rams127 - John Taylor at Atl.138 - Jerry Rice vs. SD118 - Jerry Rice at Min.104 - Jerry Rice at LA Rams101 - Jerry Rice at Cin.147 - Jerry Rice at Cin.147 - Jerry Rice at Cin.147 - Jerry Rice at Cin.132 - John Taylor at Hou.171 - Jerry Rice vs. Atl. | 9/5/94 (7 catches) 12/19/93 (4 catches) 12/19/93 (4 catches) 12/11/93 (6 catches) 11/28/93 (8 catches) 11/28/93 (8 catches) 11/28/93 (6 catches) 11/24/93 (9 catches) 10/24/93 (9 catches) 12/19/92 (7 catches) 12/19/92 (7 catches) 10/18/92 (7 catches) 9/13/92 (6 catches) 9/13/92 (6 catches) 9/13/92 (5 catches) 12/23/91 (5 catches) 12/23/91 (5 catches) 12/23/91 (6 catches) 11/25/91 (6 catches) 11/25/91 (6 catches) 11/3/91 (7 catches) 12/30/90 (9 catches) 12/30/90 (9 catches) 12/17/90 (5 catches) 12/17/90 (8 catches) 11/4/90 (13 catches) 10/13/90 (4 catches) 9/23/90 (8 catches) 9/23/90 (8 catches) |
| 169 - Jerry Rice vs. LA Raiders132 - Jerry Rice at Det.115 - John Taylor at Det.105 - Jerry Rice at Atl.166 - Jerry Rice at LA Rams150 - John Taylor at LA Rams150 - John Taylor at LA Rams172 - Jerry Rice at TB155 - Jerry Rice vs. Phx.118 - Jerry Rice vs. Phx.118 - Jerry Rice vs. Phi.183 - Jerry Rice vs. Phi.183 - Jerry Rice vs. Atl.159 - Mike Sherrard vs. Buf.112 - John Taylor vs. Buf.125 - Jerry Rice vs. Chi.113 - John Taylor at Sea.154 - Jerry Rice vs. NO121 - John Taylor at LA Rams127 - John Taylor at LA Rams127 - John Taylor at Atl.138 - Jerry Rice vs. SD118 - Jerry Rice at Min.104 - Jerry Rice at LA Rams101 - Jerry Rice at Cin.147 - Jerry Rice at GB225 - Jerry Rice at Atl.132 - John Taylor at Hou.171 - Jerry Rice vs. Atl. | 9/5/94 (7 catches) 12/19/93 (4 catches) 12/19/93 (4 catches) 12/11/93 (6 catches) 11/28/93 (8 catches) 11/28/93 (8 catches) 11/28/93 (6 catches) 11/24/93 (9 catches) 10/24/93 (9 catches) 10/24/93 (9 catches) 12/19/92 (7 catches) 11/29/92 (8 catches) 9/13/92 (6 catches) 9/13/92 (6 catches) 9/13/92 (5 catches) 12/23/91 (5 catches) 12/23/91 (5 catches) 12/23/91 (6 catches) 11/25/91 (6 catches) 11/25/91 (6 catches) 11/391 (7 catches) 12/30/90 (9 catches) 12/30/90 (9 catches) 12/17/90 (5 catches) 12/9/90 (8 catches) 11/11/90 (12 catches) 10/14/90 (13 catches) 9/23/90 (8 catches) 9/23/90 (5 catches) 9/23/90 (5 catches) |
| 169 - Jerry Rice vs. LA Raiders $132 - Jerry Rice at Det.$ $115 - John Taylor at Det.$ $105 - Jerry Rice at Atl.$ $166 - Jerry Rice at Atl.$ $166 - Jerry Rice at LA Rams$ $150 - John Taylor at LA Rams$ $150 - John Taylor at LA Rams$ $172 - Jerry Rice at TB$ $155 - Jerry Rice vs. Phx.$ $118 - Jerry Rice vs. Phx.$ $118 - Jerry Rice vs. Phi.$ $133 - Jerry Rice vs. Phi.$ $133 - Jerry Rice vs. Atl.$ $159 - Mike Sherrard vs. Buf.$ $112 - John Taylor vs. Buf.$ $112 - John Taylor vs. Buf.$ $113 - John Taylor at Sea.$ $154 - Jerry Rice vs. NO$ $121 - John Taylor at LA Rams$ $127 - John Taylor at Atl.$ $138 - Jerry Rice vs. SD$ $118 - Jerry Rice vs. SD$ $118 - Jerry Rice at Min.$ $104 - Jerry Rice at LA Rams$ $101 - Jerry Rice at Cin.$ $147 - Jerry Rice at GB$ $225 - Jerry Rice at Atl.$ $132 - John Taylor at Hou.$ $171 - Jerry Rice vs. Atl.$ | 9/5/94 (7 catches) 12/19/93 (4 catches) 12/19/93 (4 catches) 12/11/93 (6 catches) 11/28/93 (8 catches) 11/28/93 (8 catches) 11/28/93 (6 catches) 11/24/93 (9 catches) 10/24/93 (9 catches) 10/24/93 (9 catches) 12/19/92 (7 catches) 11/29/92 (8 catches) 9/13/92 (6 catches) 9/13/92 (6 catches) 9/13/92 (5 catches) 12/23/91 (5 catches) 12/23/91 (5 catches) 12/23/91 (6 catches) 11/25/91 (6 catches) 11/25/91 (6 catches) 11/391 (7 catches) 12/30/90 (9 catches) 12/30/90 (9 catches) 12/17/90 (5 catches) 12/9/90 (8 catches) 11/11/90 (12 catches) 10/14/90 (13 catches) 9/23/90 (8 catches) 9/23/90 (5 catches) 9/23/90 (5 catches) |

49ERS 100-YARD RECEIVERS SINCE 1970 (CONT.)

| 101 – Jerry Rice vs. Chi. | 12/24/89 (4 catches) |
|--|----------------------------|
| 286 – John Taylor at LA Rams | 12/11/89 (11 catches) |
| 162 – John Taylor at Atl. | 12/3/89 (5 catches) |
| 117 – Jerry Rice vs. NYG | 11/27/89 (7 catches) |
| 106 – Jerry Rice vs. GB | 11/19/89 (9 catches) |
| 112 – Jerry Rice vs. NE | 10/22/89 (6 catches) |
| 103 – Tom Rathman vs. NE | 10/22/89 (11 catches) |
| 149 – Jerry Rice at NO | 10/8/89 (7 catches) |
| 136 – John Taylor at Phi. | 9/24/89 (6 catches) |
| 164 – Jerry Rice at Phi. | 9/24/89 (6 catches) |
| 122 – Jerry Rice at TB | 9/17/89 (8 catches) |
| 163 – Jerry Rice at Ind. | 9/10/89 (6 catches) |
| 171 – Jerry Rice at SD | 11/27/88 (6 catches) |
| 105 – Jerry Rice vs. Was. | 11/21/88 (3 catches) |
| 163 – Jerry Rice at Sea. | 9/25/88 (6 catches) |
| 163 – Jerry Rice vs. Atl. | 9/18/88 (8 catches) |
| 109 – Jerry Rice at NYG | 9/11/88 (4 catches) |
| 126 – Jerry Rice vs. Cle. | 11/29/87 (7 catches) |
| 103 – Jerry Rice at TB | 11/22/87 7 catches) |
| 108 – Jerry Rice vs. NO | 11/15/87 (4 catches) |
| 104 – Mike Wilson at Cin. | 9/20/87 (7 catches) |
| 106 – Jerry Rice at Pit. | 9/13/87 (8 catches) |
| 204 – Jerry Rice at Was. | 11/17/86 (12 catches) |
| 156 – Jerry Rice vs. StL | 11/9/86 (4 catches) |
| 144 – Jerry Rice vs. Min. | 10/12/86 (7 catches) |
| 172 – Jerry Rice vs. Ind. | 10/5/86 (6 catches) |
| 120 – Jerry Rice vs. NO | 9/21/86 (7 catches) |
| 100 – Dwight Clark vs. NO | 9/21/86 (7 catches) |
| 157 – Jerry Rice at LA Rams | 9/14/86 (6 catches) |
| 100 – Dwight Clark at TB | 9/7/86 (7 catches) |
| 111 – Jerry Rice vs. Dal. | 12/22/85 (7 catches) |
| 241 – Jerry Rice vs. LA Rams | 12/9/85 (10 catches) |
| 132 – Roger Craig at LA Rams | 10/27/85 (6 catches) |
| 167 – Roger Craig at Atl. | 10/6/85 (12 catches) |
| 125 – Renaldo Nehemiah vs. Min. | 12/8/84 (6 catches) |
| 105 – Freddie Solomon at Cle. | 11/11/84 (5 catches) |
| 124 – Dwight Clark vs. Cin. | 11/4/84 (7 catches) |
| 127 – Dwight Clark at Hou. | 10/21/84 (5 catches) |
| 105 – Dwight Clark vs. Was. | <u>9/10/84 (5 catches)</u> |
| 103 – Freddie Solomon vs. Atl. | 9/25/83 (6 catches) |
| 121 – Freddie Solomon at StL | <u>9/18/83 (3 catches)</u> |
| 104 – Dwight Clark at KC | 12/26/82 (4 catches) |
| 101 – Dwight Clark vs. Atl. | 12/19/82 (8 catches) |
| 135 – Dwight Clark vs. SD | 12/11/82 (12 catches) |
| 102 – Jeff Moore at LA Rams | 12/2/82 (8 catches) |
| $\frac{102}{102} = \frac{100}{100} = $ | 1212102 (0 values) |

| | ~ |
|---|----------------------|
| <u> 103 – Dwight Clark at StL</u> | 11/21/82 (6 catches) |
| <u> 127 – Dwight Clark at Den.</u> | 9/19/82 (9 catches) |
| <u> 109 – Freddie Solomon at Den.</u> | 9/19/82 (4 catches) |
| <u> 106 – Dwight Clark vs. LA Raiders</u> | 9/12/82 (6 catches) |
| <u> 124 – Freddie Solomon at LA Rams</u> | 11/22/81 (5 catches) |
| <u> 128 – Dwight Clark vs. Atl.</u> | 11/8/81 (7 catches) |
| <u> 109 – Dwight Clark vs. LA Rams</u> | 10/25/81 (8 catches) |
| <u> 135 – Dwight Clark vs. Dal.</u> | 10/11/81 (4 catches) |
| 113 – Freddie Solomon vs. Chi. | 9/13/81 (5 catches) |
| <u> 155 – Dwight Clark vs. NO</u> | 12/7/80 (6 catches) |
| <u>104 – Freddie Solomon at GB</u> | 11/9/80 (5 catches) |
| <u> 148 – Dwight Clark at Dal.</u> | 10/12/80 (8 catches) |
| <u>132 – Freddie Solomon vs. Atl.</u> | 9/28/80 (5 catches) |
| <u> 135 – Paul Hofer vs. StL</u> | 9/14/80 (9 catches) |
| <u> 114 – Paul Hofer at NO</u> | 9/7/80 (7 catches) |
| <u> 130 – Paul Hofer at Atl.</u> | 12/16/79 (9 catches) |
| <u> 104 – Paul Hofer at NYG</u> | 10/14/79 (9 catches) |
| 144 – Freddie Solomon vs. NO | 9/23/79 (8 catches) |
| 107 – Freddie Solomon at Min. | 9/2/79 (4 catches) |
| <u> 110 – Freddie Solomon at Hou.</u> | 9/17/78 (3 catches) |
| <u>130 – Gene Washington vs. Dal.</u> | 12/12/77 (5 catches) |
| <u> 112 – Gene Washington vs. Det.</u> | 10/23/77 (4 catches) |
| <u>104 – Willie McGee at Sea.</u> | 9/26/76 (5 catches) |
| <u> 101 – Gene Washington at Phi.</u> | 11/30/75 (6 catches) |
| 144 – Gene Washington at LA Rams | 11/9/75 (5 catches) |
| <u> 121 – Gene Washington at Dal.</u> | 11/10/74 (7 catches) |
| 133 – Ted Kwalick at Det. | 11/4/73 (8 catches) |
| <u> 101 – Dan Abramowicz vs. NO</u> | 10/21/73 (4 catches) |
| <u> 118 – Gene Washington vs. Min.</u> | 10/14/73 (8 catches) |
| 119 – Gene Washington vs. Min. | 12/16/72 (4 catches) |
| <u>114 – Gene Washington at Chi.</u> | 11/19/72 (4 catches) |
| <u> 164 – Gene Washington at GB</u> | 11/5/72 (6 catches) |
| 102 – Ted Kwalick vs. NO | 10/22/72 (2 catches) |
| <u>126 – Ted Kwalick vs. NYG</u> | 10/15/72 (6 catches) |
| <u> 140 – Gene Washington vs. SD</u> | 9/17/72 (8 catches) |
| 160 – Gene Washington vs. NE | 10/31/71 (5 catches) |
| <u> 112 – Gene Washington at Phi.</u> | 10/3/71 (3 catches) |
| 131 – Gene Washington at NO | 12/13/70 (5 catches) |
| 115 – Gene Washington vs. Atl. | 12/6/70 (3 catches) |
| 119 – Gene Washington at Chi. | 11/8/70 (5 catches) |
| 126 – Gene Washington vs. NO | 10/18/70 (4 catches) |
| 145 – Gene Washington at LA Rams | 10/11/70 (7 catches) |
| | |

ALL-TIME RETURNS FOR TOUCHDOWNS

| ALL-1 | IME INTERCEPTION | I RETURN | 5 FOR TDS | Date | <u>Player</u> | <u>Yds</u> | <u> Opp.</u> |
|----------------------|----------------------------------|----------|-----------------------------|----------------------|------------------------------------|----------------------|----------------------|
| Date | Player | Yds | Opp. | 12/11/66 | Randolph, Alvin | 94 | vs. Čhi. |
| 12/20/14 | Bethea, Antoine | 49 | vs. SD | 11/24/66 | Dowdle, Mike | 27 | at Det. |
| 10/13/14 | Johnson, Dontae | 20 | at StL | 10/16/66 | Johnson, Jimmy | 35 | at Atl. |
| 12/23/13 | Bowman, NaVorro | 89 | vs. Atl. | 11/22/59 | Mertens, Jerry | 30 | at Bal. Colts |
| 10/6/13 | Brock, Tramaine | 18 | vs. Hou. | 11/30/58 | Hazeltine, Matt | 13 | at Bal. Colts |
| 11/25/12 | Whitner, Donte | 42 | at NO | 10/27/57 12/8/56 | Herchman, Bill Moegle, Dick | 54 32 | vs. Chi. vs. GB |
| 11/25/12 | Brooks, Ahmad | 50 | at NO | 10/16/55 | Berry, Rex | | at Det. |
| 10/9/11 | Rogers, Carlos | 31 | vs. TB | 10/17/54 | Brown, Hardy | 41 | at Det. |
| 1/2/11 | Brown, Tarell | 62 39 | vs. Arz. | 9/26/54 | Berry, Rex | 34 | vs. Was. |
| 12/12/10 10/24/10 | Goldson, Dashon McDonald, Ray | 39 31 | vs. Sea. at Car. | 12/6/53 | Berry, Rex | 29 | vs. GB |
| 10/4/09 | Willis, Patrick | 23 | vs. StL | 10/12/52 | Burke, Don | 35 | at Det. |
| 9/14/08 | Willis, Patrick | 86 | at Sea. | 10/14/51 | Cason, Jim | 65 | at Pit. |
| 12/31/06 | Harris, Walt | 28 | at Den. | 11/5/50 | Livingston, Howie | 35 | at LA Rams |
| 1/1/06 | Adams, Mike | 40 | vs. Hou. | | ALL-TIME FUMBLE | RETURNS FO | R TDS |
| 11/27/05 | Spencer, Shawntae | 61 | at Ten. | Date | Player | Yds | Opp. |
| 9/25/05 | Parrish, Tony | 34 | vs. Dal. | 9/7/14 | Culliver, Chris | 35 | at Dal. |
| 9/7/03 | Plummer, Ahmed | 68 | vs. Chi. | 12/15/13 | Hunter, Kendall | 2 | at TB |
| 10/6/02 11/25/01 | Webster, Jason | 37 48 | vs. StL at Ind. | 10/27/13 | Skuta, Dan | 47 | at Jax. |
| 10/28/01 | Bronson, Zack Bronson, Zack | 40 97 | at Chi. | 10/20/13 | Osgood, Kassim | end zone | at Ten. |
| 12/3/00 | Montgomery, Monty | 46 | at SD | 12/16/12 9/30/12 | Gore, Frank Rogers, Carlos | 9 51 | at NE at NYJ |
| 11/19/00 | Webster, Jason | 70 | vs. Atl. | 10/4/09 | McDonald, Ray | 11 | vs. StL |
| 10/17/99 | Walker, Darnell | 27 | vs. Car. | 10/4/09 | McKillop, Scott | end zone | vs. StL |
| 9/19/99 | Shulters, Lance | 64 | at NO | 12/7/08 | Staley, Joe | end zone | vs. NYJ |
| 1/3/98 | Norton, Ken Jr. | 23 | vs. Min.* | 11/25/07 | Banta–Cain, Tully | end zone | at Arz. |
| 12/15/97 | Hanks, Merton | 55 | vs. Den. | 10/8/06 | Oliver, Melvin | 12 | vs. Oak. |
| 9/29/96 | Pope, Marquez | 55 | vs. Atl. | 10/2/05 | Johnson, Derrick | 78 | at Arz. (Mex. City) |
| 11/26/95 10/22/95 | Davis, Eric Norton, Ken Jr. | 86 35 | vs. StL at StL | 10/2/05 | Smith, Derek | end zone | at Arz. (Mex. City) |
| 10/22/95 | Norton, Ken Jr. | 21 | at StL | 11/28/04 10/31/04 | Smith, Derek | 46 80 | vs. Mia. at Chi. |
| 9/10/95 | McDonald, Tim | 13 | vs. Atl. | 10/26/03 | Carpenter, Dwaine Harris, Kwame | 1 | at Arz. |
| 9/3/95 | McDonald, Tim | 52 | at NO | 10/28/01 | Peterson, Julian | 26 | at Chi. |
| 1/15/95 | Davis, Eric | 44 | vs. Dal.* | 10/24/99 | Walker, Darnell | 71 | at Min. |
| 12/11/94 | Sanders, Deion | 90 | at SD | 10/17/99 | McMillan, Mark | 41 | vs. Car. |
| 11/6/94 | McDonald, Tim | 73 | at Was. | 10/10/99 | Bryant, Junior | end zone | at StL |
| 10/16/94 | Sanders, Deion | 93 | at Atl. | 12/15/97 | Greene, Kevin | 40 | vs. Den. |
| 9/25/94 11/22/93 | Sanders, Deion Hanks, Merton | 74 67 | vs. NO vs. NO | 11/10/97 | Hanks, Merton | 38 | at Phi. |
| 10/31/93 | McGruder, Michael | 31 | vs. LA Rams | 11/17/96 12/24/95 | Doleman, Chris | end zone end zone | vs. Bal. at Atl. |
| 10/3/93 | Davis, Eric | 41 | vs. Min. | 12/3/95 | Rice, Jerry Woodall, Lee | 96 | vs. Buffalo |
| 9/6/92 | Johnson, John | 56 | at NYG | 11/12/95 | Hanks, Merton | 38 | at Dal. |
| 1/12/91 | Carter, Michael | 61 | vs. Was.* | 10/16/94 | McDonald, Tim | 49 | at Atl. |
| 1/6/90 | Lott, Ronnie | 58 | vs. Min.* | 11/14/93 | Tamm, Ralph | 1 | at TB |
| 1/9/88 | Fuller, Jeff | 48 | vs. Min.* | 10/17/93 | Davis, Eric | 47 | at Dal. |
| 11/9/86 10/26/86 | Holmoe, Tom Nixon, Tory | 78 88 | vs. StL Cardinals at GB | 11/1/92 | Sherrard, Mike | 38 | at Phx. Cardinals |
| 10/26/86 | Lott, Ronnie | 55 | at GB | 12/23/91 11/12/89 | Griffin, Don | 99 3 | vs. Chi. vs. Atl. |
| 10/5/86 | McKyer, Tim | 21 | vs. Ind. | 12/27/87 | Haley, Charles Taylor, John | 26 | vs. LA Rams |
| 9/28/86 | Holmoe, Tom | 66 | at Mia. | 12/1/85 | Turner, Keena | 65 | at Was. |
| 10/13/85 | Williamson, Carlton | 43 | vs. Chi. | 10/20/85 | McIntyre, Guy | end zone | at Det. |
| 12/2/84 | McLemore, Dana | 54 | at Atl. | 9/22/85 | McColl, Milt | 28 | at LA Raiders |
| 11/25/84 | Shell, Todd | 53 | at NO | 12/2/84 | Johnson, Gary | 33 | at Atl. |
| 12/19/83 | Wright, Eric | 48 | vs. Dal. | 10/23/83 | Board, Dwaine | end zone | at LA Rams |
| 10/16/83 9/18/83 | Hicks, Dwight Collier, Tim | 62 32 | at NO at StL Cardinals | 10/4/81 | Hicks, Dwight | 80 | at Was. |
| 9/18/83 | Hicks, Dwight | 32 40 | at StL Cardinals | 10/3/76 11/16/75 | Elam, Cleveland Hart, Tommy | 31 10 | vs. NYJ vs. Chi. |
| 9/8/83 | Wright, Eric | 60 | at StE Cardinais at Min. | 10/26/75 | McGill, Ralph | 10 | at NE |
| 12/26/82 | Lott, Ronnie | 83 | at KC | 12/15/74 | Belk, Bill | 19 | vs. NO |
| 1/3/82 | Lott, Ronnie | 20 | vs. NYG* | 12/2/73 | Hall, Windlan | 66 | vs. Phi. |
| 11/22/81 | Lott, Ronnie | 25 | at LA Rams | 11/23/72 | Vanderbundt, Skip | 73 | at Dal. |
| 10/11/81 | Lott, Ronnie | 41 | vs. Dal. | 12/26/71 | Hoskins, Bob | end zone | vs. Was.* |
| 10/4/81 | Hicks, Dwight | 32 | at Was. | 10/31/71 | Blue, Forrest | 25 | vs. NE |
| 9/27/81 | Lott, Ronnie | 26 | vs. NO | 10/24/71 | Hart, Tommy | 63 | at StL Cardinals |
| 10/1/78 10/19/75 | Leonard, Anthony Allen, Nate | 30 37 | vs. Cin. vs. NO | 10/19/69 | Lakes, Roland | 2 | vs. Atl. |
| 12/15/74 | Wilcox, Dave | 21 | vs. NO vs. NO | 10/27/68 10/15/67 | Witcher, Dick Windsor, Bob | 12 2 | at Det. at Phi. |
| 11/23/72 | Vanderbundt, Skip | 21 | at Dal. | 12/11/66 | Alexander, Kermit | 14 | vs. Chi. |
| 10/29/72 | Vanderbundt, Skip | 37 | at Atl. | 10/9/66 | Hazeltine, Matt | 22 | vs. GB |
| 10/1/72 | Simpson, Mike | 32 | at NO | 11/28/65 | Kopay, Dave | end zone | at Min. |
| 12/20/70 | Johnson, Jimmy | 36 | at Oak. | 11/14/65 | Miller, Clark | 75 | at Det. |
| 9/27/70 | Phillips, Mel | 35 | vs. Cle. | 11/14/65 | Wilcox, Dave | 8 | at Det. |
| 10/26/69 11/24/68 | Woitt, Johnny Belk, Bill | 57 6 | at Bal. at Pit. | 10/24/65 | Chapple, Jack | 8 | vs. Min. |
| 11/24/68 | Alexander, Kermit | 66 | at Pit. | 9/19/65 10/14/62 | Krueger, Charlie | 6 37 | vs. Chi. at Chi. |
| 9/15/68 | Hindman, Stan | 25 | at Bal. Colts | 10/14/62 | Woodson, Abe Hazeltine, Matt | 37 40 | at Det. |
| | | | | 1 10/10/03 | nazonino, man | τu | |

| ALL-TI | ME BLOCKED F | GS RETURNED FO | R TDS | | |
|--|---|---|--|--|--|
| (1970–Present) | | | | | |
| Date 9/27/09 10/19/08 10/12/08 10/15/89 9/26/71 | Player Clements, Nate Clements, Nate Strickland, Donald Jackson, Johnnie Taylor, Bruce | Yds 59 74 41 62 58 | Opp. at Min. at NYG vs. Phi. at Dal. at NO | | |
| 12/13/70 | Taylor, Bruce | 92 | at NO | | |
| A | LL-TIME PUNT | RETURNS FOR TD | 5 | | |
| Date 9/11/11 12/26/10 9/11/05 10/10/04 12/1/02 12/27/98 11/10/97 12/18/95 10/3/93 11/9/92 11/21/88 10/2/88 12/14/87 11/23/86 10/2/88 12/14/87 11/23/86 10/2/88 12/14/87 11/23/86 10/2/88 12/14/87 11/23/86 10/26/80 10/17/76 9/26/76 11/24/74 12/11/66 11/15/61 12/16/56 10/19/52 19.26/52 | Player Ginn Jr., Ted Ginn Jr., Ted Amey, Otis Battle, Arnaz Williams, Jimmy McQuarters, R.W. Levy, Chuck Carter, Dexter Carter, Dexter Hanks, Merton Taylor, John Taylor, John McLemore, Dana Griffin, Don McLemore, Dana Griffin, Don McLemore, Dana Solomon, Freddie Leonard, Anthony McGill, Ralph Moore, Manfred Alexander, Kermit Alexander, Kermit Alexander, Kermit Alexander, Kermit Alexander, Kermit Moodson, Abe Woodson, Abe Woodson, Abe McElhenny, Hugh O'Donahue, Pat Nomellini, Leo | Yds 55 78 75 71 89 72 73 78 72 48 95 77 83 76 79 56 93 57 53 60 50 88 44 70 85 80 67 94 23 | Opp. vs. Sea. at StL vs. StL vs. StL at Phi. vs. Sea. vs. StL at Phi. vs. Min. vs. Min. vs. Min. vs. Min. at Atl. vs. Was. vs. Det. vs. Chi. vs. Atl. vs. Dal. vs. LA Rams vs. NO vs. TB vs. NO at Sea. vs. Atl. vs. Chi. vs. Chi. vs. Chi. vs. Chi. at GB vs. Det. at Colts at Chi. vs. Dal. | | |

| | ALL-TIME KICKOF | F RETURNS FO | R TDS |
|-------------|------------------------|--------------|----------------|
| Date | <u>Player</u> | <u>Yds</u> | <u>Opp.</u> |
| 9/11/11 | Ginn Jr., Ted | 102 | vs. Sea. |
| 11/10/08 | Rossum, Allen | 104 | at Arz. |
| 11/2/03 | Wilson, Cedrick | 95 | vs. StL |
| 1/11/98 | Levy, Chuck | 95 | vs. GB* |
| 11/16/97 | Kirby, Terry | 101 | vs. Car. |
| 11/6/94 | Carter, Dexter | 96 | at Was. |
| 12/1/91 | Carter, Dexter | 98 | vs. NO |
| 12/20/87 | Cribbs, Joe | 92 | vs. Atl. |
| 12/1/85 | Monroe, Carl | 95 | at Was. |
| 11/22/81 | Lawrence, Amos | 92 | at LA Rams |
| 11/2/80 | Owens, James | 101 | at Det. |
| 11/18/79 | Owens, James | 85 | vs. Den. |
| 11/19/78 | Williams, Dave | 89 | vs. LA Rams |
| 12/4/77 | Williams, Dave | 80 | at Min. |
| 12/23/72 | Washington, Vic | 97 | vs. Dal.* |
| 10/29/72 | Washington, Vic | 98 | at Atl. |
| 11/17/63 | Woodson, Abe | 99 | at NYG |
| 9/29/63 | Woodson, Abe | 95 | at Min. |
| 9/15/63 | Woodson, Abe | 103 | vs. Min. |
| 10/1/61 | Woodson, Abe | 98 | at Det. |
| 12/18/60 | Lyles, Lenny | 97 | vs. Bal. Colts |
| 11/22/59 | Woodson, Abe | 105 | at LA Rams |
| 11/4/56 | Arenas, Joe | 90 | vs. Det. |

| ALL-TIME BLOCKED PUNTS RETURNED FOR TD | 5 |
|--|---|
|--|---|

| (1970–Present) | | | | | | | | | |
|----------------|-----------------|------------|----------|--|--|--|--|--|--|
| Date | <u>Player</u> | <u>Ýds</u> | Opp. | | | | | | |
| 10/3/10 | Taylor Mays | 0 | at Atl. | | | | | | |
| 9/25/77 | Mike Baldassin | 0 | vs. Mia. | | | | | | |
| 9/21/75 | Dave Washington | 15 | at Min. | | | | | | |
| 12/15/73 | Windlan Hall | 0 | vs. Pit. | | | | | | |

ALL-TIME 1,000/3,000 YARD SEASONS

| | RUSHING | | | RECEIVING | | | PASSING | |
|-------|-----------------|-------------|-------|------------------|-------------|-------|------------------|------|
| Yds | <u>Player</u> | <u>Year</u> | Yds | <u>Player</u> | <u>Year</u> | Yds | <u>Player</u> | Year |
| 1,695 | Frank Gore | 2006 | 1,848 | Jerry Rice | 1995 | 4,278 | Jeff Garcia | 2000 |
| 1,570 | Garrison Hearst | 1998 | 1,570 | Jerry Rice | 1986 | 4,170 | Steve Young | 1998 |
| 1,502 | Roger Craig | 1988 | 1,503 | Jerry Rice | 1993 | 4,023 | Steve Young | 1993 |
| 1,262 | Wendell Tyler | 1984 | 1,502 | Jerry Rice | 1990 | 3,969 | Steve Young | 1994 |
| 1,229 | Charlie Garner | 1999 | 1,499 | Jerry Rice | 1994 | 3,944 | Joe Montana | 1990 |
| 1,214 | Frank Gore | 2012 | 1,483 | Jerry Rice | 1989 | 3,910 | Joe Montana | 1983 |
| 1,211 | Frank Gore | 2011 | 1,451 | Terrell Owens | 2000 | 3,653 | Joe Montana | 1985 |
| 1,206 | Garrison Hearst | 2001 | 1,412 | Terrell Owens | 2001 | 3,652 | Steve DeBerg | 1979 |
| 1,203 | Delvin Williams | 1976 | 1,344 | Dave Parks | 1965 | 3,630 | Joe Montana | 1984 |
| 1,142 | Charlie Garner | 2000 | 1,306 | Jerry Rice | 1988 | 3,565 | Joe Montana | 1981 |
| 1,128 | Frank Gore | 2013 | 1,300 | Terrell Owens | 2002 | 3,538 | Jeff Garcia | 2001 |
| 1,120 | Frank Gore | 2009 | 1,254 | Jerry Rice | 1996 | 3,521 | Joe Montana | 1989 |
| 1,106 | Frank Gore | 2014 | 1,206 | Jerry Rice | 1991 | 3,465 | Steve Young | 1992 |
| 1,102 | Frank Gore | 2007 | 1,201 | Jerry Rice | 1992 | 3,369 | Colin Kaepernick | 2014 |
| 1,054 | Roger Craig | 1989 | 1,179 | Anquan Boldin | 2013 | 3,344 | Jeff Garcia | 2002 |
| 1,050 | Roger Craig | 1985 | 1,157 | Jerry Rice | 1998 | 3,200 | Steve Young | 1995 |
| 1,049 | Joe Perry | 1954 | 1,105 | Michael Crabtree | 2012 | 3,197 | Colin Kaepernick | 2013 |
| 1,036 | Frank Gore | 2008 | 1,105 | Dwight Clark | 1981 | 3,144 | Alex Smith | 2011 |
| 1,036 | J.D. Smith | 1959 | 1,102 | Terrell Owens | 2003 | 3,112 | John Brodie | 1965 |
| 1,024 | Kevan Barlow | 2003 | 1,100 | Gene Washington | 1970 | 3,054 | Joe Montana | 1987 |
| 1,019 | Garrison Hearst | 1997 | 1,097 | Terrell Owens | 1998 | 3,029 | Steve Young | 1997 |
| 1,018 | Joe Perry | 1953 | 1,078 | Jerry Rice | 1987 | 3,020 | John Brodie | 1968 |
| 1,013 | Ricky Watters | 1992 | 1,077 | John Taylor | 1989 | | | |
| | | | 1,062 | Anquan Boldin | 2014 | | | |
| | | | 1,032 | R.C. Owens | 1961 | | | |
| | | | 1,016 | Roger Craig | 1985 | | | |
| | | | 1,011 | John Taylor | 1991 | | | |

| 1946 \$ 1947 \$ 1948 \$ 1949 \$ 1950 \$ 1951 \$ 1951 \$ 1951 \$ 1952 \$ 1953 \$ 1954 \$ 1955 \$ 1956 \$ 1957 \$ 1958 \$ 1959 \$ 1960 \$ 1961 \$ 1962 \$ 1963 \$ 1964 \$ 1965 \$ | Player Standlee, Norm Strzykalski, John Strzykalski, John Perry, Joe Smith, J.D. Smith, J.D. | Att 134 143 141 115 124 136 158 192 173 156 185 102 125 207 174 167 258 207 174 | Yds 683 906 915 783 647 677 725 1,018 1,049 701 916 478 758 1,036 780 823 | Avg 5.1 6.3 6.5 6.8 5.2 5.0 4.6 5.3 6.1 4.5 5.0 4.7 6.1 5.0 4.7 | Lg 50 59 78t 58t 58t 58t 51t 51t 58 42 86t 61 73t 73t 41 | TD 2 5 4 8 5 3 8 10 8 2 8 1 4 10 | Rank | Year 1946 1947 1948 1949 1950 1951 1952 1953 1954 1955 1956 1957 1958 1959 | Play Alber Alber Alber Alber Alber Tittle Tittle Tittle Tittle Tittle Tittle Tittle |
|---|---|--|---|---|---|--|--|--|---|
| 1947 \$ 1948 \$ 1949 \$ 1950 \$ 1951 \$ 1951 \$ 1952 \$ 1953 \$ 1954 \$ 1955 \$ 1956 \$ 1957 \$ 1958 \$ 1959 \$ 1960 \$ 1961 \$ 1962 \$ 1963 \$ 1964 \$ 1965 \$ | Strzykalski, John Strzykalski, John Perry, Joe Perry, Joe Perry, Joe Perry, Joe Perry, Joe Perry, Joe Perry, Joe Perry, Joe McElhenny, Hugh Perry, Joe Smith, J.D. Smith, J.D. Smith, J.D. Smith, J.D. | 143 141 115 124 136 158 192 173 156 185 102 125 207 174 167 258 | 906 915 783 647 677 725 1,018 1,049 701 916 478 758 1,036 780 823 | $\begin{array}{c} 6.3 \\ 6.5 \\ 6.8 \\ 5.2 \\ 5.0 \\ 4.6 \\ 5.3 \\ 6.1 \\ 4.5 \\ 5.0 \\ 4.7 \\ 6.1 \\ 5.0 \\ 4.5 \\ \end{array}$ | 59 78t 58t 51t 58 42 86t 61 73t 73t | 5 4 8 5 3 8 10 8 2 8 2 8 1 4 10 | 5 3 1 5 3 15 3 2 | 1947 1948 1949 1950 1951 1952 1953 1954 1955 1956 1957 1958 1959 | Alber Alber Alber Alber Tittle Tittle Tittle Tittle Tittle Tittle Tittle Tittle |
| 1947 \$ 1948 \$ 1949 \$ 1950 \$ 1951 \$ 1951 \$ 1952 \$ 1953 \$ 1954 \$ 1955 \$ 1956 \$ 1957 \$ 1958 \$ 1959 \$ 1960 \$ 1961 \$ 1962 \$ 1963 \$ 1964 \$ 1965 \$ | Strzykalski, John Strzykalski, John Perry, Joe Perry, Joe Perry, Joe Perry, Joe Perry, Joe Perry, Joe Perry, Joe Perry, Joe McElhenny, Hugh Perry, Joe Smith, J.D. Smith, J.D. Smith, J.D. Smith, J.D. | 141 115 124 136 158 192 173 156 185 102 125 207 174 167 258 | 915 783 647 725 1,018 1,049 701 916 478 758 1,036 780 823 | $\begin{array}{c} 6.5 \\ 6.8 \\ 5.2 \\ 5.0 \\ 4.6 \\ 5.3 \\ 6.1 \\ 4.5 \\ 5.0 \\ 4.7 \\ 6.1 \\ 5.0 \\ 4.5 \end{array}$ | 59 78t 58t 51t 58 42 86t 61 73t 73t | 4 8 5 3 8 10 8 2 8 8 1 4 10 | 5 3 1 5 3 15 3 2 | 1948 1949 1950 1951 1952 1953 1954 1955 1956 1957 1958 1959 | Alber Alber Alber Tittle Tittle Tittle Tittle Tittle Tittle Tittle Tittle |
| 1949 F 1950 F 1951 F 1952 F 1953 F 1954 F 1955 F 1956 F 1957 F 1958 F 1959 S 1960 S 1961 S 1963 S 1963 S 1964 F 1965 N | Perry, Joe Perry, Joe Perry, Joe Perry, Joe Perry, Joe Perry, Joe Perry, Joe McElhenny, Hugh McElhenny, Hugh Perry, Joe Smith, J.D. Smith, J.D. Smith, J.D. Smith, J.D. | 115 124 136 158 192 173 156 185 102 125 207 174 167 258 | 783 647 677 725 1.018 1.049 701 916 478 758 1.036 780 823 | 6.8 5.2 5.0 4.6 5.3 6.1 4.5 5.0 4.7 6.1 5.0 4.7 6.1 5.0 4.5 | 78t 58t 51t 51t 58 42 86t 61 73t 73t | 8 5 3 8 10 8 2 8 2 8 1 4 10 | 5 3 1 5 3 15 3 2 | 1949 1950 1951 1952 1953 1954 1955 1956 1957 1958 1959 | Alber Alber Tittle Tittle Tittle Tittle Tittle Tittle Tittle Tittle |
| 1950 F 1951 F 1952 F 1953 F 1954 F 1955 F 1956 F 1957 F 1958 F 1959 S 1960 S 1961 S 1963 S 1964 F 1965 N | Perry, Joe Perry, Joe Perry, Joe Perry, Joe Perry, Joe Perry, Joe McElhenny, Hugh McElhenny, Hugh Perry, Joe Smith, J.D. Smith, J.D. Smith, J.D. Smith, J.D. | 124 136 158 192 173 156 185 102 125 207 174 167 258 | 647 677 725 1,018 1,049 701 916 478 758 1,036 780 823 | 5.2 5.0 4.6 5.3 6.1 4.5 5.0 4.7 6.1 5.0 4.5 | 78t 58t 51t 51t 58 42 86t 61 73t 73t | 5 3 8 10 8 2 8 1 4 10 | 5 3 1 5 3 15 3 2 | 1950 1951 1952 1953 1954 1955 1956 1957 1958 1959 | Alber Alber Tittle Tittle Tittle Tittle Tittle Tittle Tittle Tittle |
| 1951 F 1952 F 1953 F 1954 F 1955 F 1956 F 1957 F 1958 F 1959 S 1960 S 1961 S 1963 S 1964 F 1965 N | Perry, Joe Perry, Joe Perry, Joe Perry, Joe Perry, Joe McElhenny, Hugh McElhenny, Hugh Perry, Joe Smith, J.D. Smith, J.D. Smith, J.D. Smith, J.D. | 136 158 192 173 156 185 102 125 207 174 167 258 | 677 725 1,018 1,049 701 916 478 758 1,036 780 823 | 5.0 4.6 5.3 6.1 4.5 5.0 4.7 6.1 5.0 4.5 | 58t 78t 51t 58 42 86t 61 73t 73t | 3 8 10 8 2 8 1 4 10 | 5 3 1 5 3 15 3 2 | 1951 1952 1953 1954 1955 1956 1957 1958 1959 | Alber Tittle Tittle Tittle Tittle Tittle Tittle Tittle Tittle |
| 1952 F 1953 F 1954 F 1955 F 1956 F 1957 F 1958 F 1959 S 1960 S 1961 S 1963 S 1963 S 1964 F 1965 N | Perry, Joe Perry, Joe Perry, Joe McElhenny, Hugh McElhenny, Hugh Perry, Joe Smith, J.D. Smith, J.D. Smith, J.D. Smith, J.D. Smith, J.D. | 158 192 173 156 185 102 125 207 174 167 258 | 725 1,018 1,049 701 916 478 758 1,036 780 823 | 4.6 5.3 6.1 4.5 5.0 4.7 6.1 5.0 4.5 | 78t 51t 58 42 86t 61 73t 73t | 8 10 8 2 8 1 4 10 | $3 \\ 1 \\ 5 \\ 3 \\ 15 \\ 3 \\ 2 \\ 2 \\ 2 \\ 2 \\ 2 \\ 2 \\ 2 \\ 2 \\ 2$ | 1952 1953 1954 1955 1956 1957 1958 1959 | Tittle Tittle Tittle Tittle Tittle Tittle Tittle Tittle |
| 1953 F 1954 F 1955 F 1956 F 1957 F 1958 F 1959 S 1960 S 1961 S 1963 S 1964 F 1965 N | Perry, Joe Perry, Joe McElhenny, Hugh McElhenny, Hugh Perry, Joe Smith, J.D. Smith, J.D. Smith, J.D. Smith, J.D. Smith, J.D. | 192 173 156 185 102 125 207 174 167 258 | 1,018 1,049 701 916 478 758 1,036 780 823 | 4.6 5.3 6.1 4.5 5.0 4.7 6.1 5.0 4.5 | 51t 58 42 86t 61 73t 73t | 10 8 2 8 1 4 10 | 1 5 3 15 3 2 | <u>1953</u> <u>1954</u> <u>1955</u> <u>1956</u> <u>1957</u> <u>1958</u> <u>1959</u> | Tittle Tittle Tittle Tittle Tittle Tittle Tittle Tittle |
| 1954 I 1955 I 1956 I 1957 I 1958 I 1959 S 1960 S 1961 S 1962 S 1963 S 1964 I 1965 N | Perry, Joe Perry, Joe McElhenny, Hugh McElhenny, Hugh Perry, Joe Smith, J.D. Smith, J.D. Smith, J.D. Smith, J.D. Smith, J.D. | 173 156 185 102 125 207 174 167 258 | 1,049 701 916 478 758 1,036 780 823 | 6.1 4.5 5.0 4.7 6.1 5.0 4.5 | 58 42 86t 61 73t 73t | 8 2 8 1 4 10 | 1 5 3 15 3 2 | <u>1954</u> <u>1955</u> <u>1956</u> <u>1957</u> <u>1958</u> <u>1959</u> | Tittle Tittle Tittle Tittle Tittle Tittle |
| 1955 F 1956 F 1957 F 1957 F 1958 F 1959 S 1960 S 1961 S 1962 S 1963 S 1964 F 1965 N | Perry, Joe McElhenny, Hugh McElhenny, Hugh Perry, Joe Smith, J.D. Smith, J.D. Smith, J.D. Smith, J.D. Smith, J.D. | 156 185 102 125 207 174 167 258 | 701 916 478 758 1,036 780 823 | 4.5 5.0 4.7 6.1 5.0 4.5 | 42 86t 61 73t 73t | 2 8 1 4 10 | 5 3 15 3 2 | <u>1955</u> <u>1956</u> <u>1957</u> <u>1958</u> <u>1959</u> | Tittle Tittle Tittle Tittle Tittle |
| 1956 1 1957 1 1958 1 1959 5 1960 5 1961 5 1962 5 1963 5 1964 1 1965 1 | McElhenny, Hugh McElhenny, Hugh Perry, Joe Smith, J.D. Smith, J.D. Smith, J.D. Smith, J.D. Smith, J.D. | 185 102 125 207 174 167 258 | 916 478 758 1,036 780 823 | 5.0 4.7 6.1 5.0 4.5 | 86t 61 73t 73t | 8 1 4 10 | 5 3 15 3 2 | <u>1956</u> <u>1957</u> <u>1958</u> <u>1959</u> | Tittle Tittle Tittle Tittle |
| 1956 1 1957 1 1958 1 1959 5 1960 5 1961 5 1962 5 1963 5 1964 1 1965 1 | McElhenny, Hugh McElhenny, Hugh Perry, Joe Smith, J.D. Smith, J.D. Smith, J.D. Smith, J.D. Smith, J.D. | 185 102 125 207 174 167 258 | 478 758 1,036 780 823 | 4.7 6.1 5.0 4.5 | 61 73t 73t | 1 4 10 | 3 15 3 2 | <u>1957</u> <u>1958</u> <u>1959</u> | Tittle Tittle Tittle |
| 1957 1 1958 1 1959 3 1960 3 1961 3 1963 3 1964 1 1965 1 | McElhenny, Hugh Perry, Joe Smith, J.D. Smith, J.D. Smith, J.D. Smith, J.D. Smith, J.D. | 102 125 207 174 167 258 | 758 1,036 780 823 | 4.7 6.1 5.0 4.5 | 73t 73t | 4 10 | <u>15</u> <u>3</u> 2 | <u>1958</u> 1959 | <u>Tittle</u> Tittle |
| 1958 F 1959 \$ 1960 \$ 1961 \$ 1962 \$ 1963 \$ 1964 F 1965 \$ | Perry, Joe Smith, J.D. Smith, J.D. Smith, J.D. Smith, J.D. Smith, J.D. | 125 207 174 167 258 | 758 1,036 780 823 | 6.1 5.0 4.5 | 73t | 10 | <u>3</u> 2 | 1959 | Tittle |
| 1959 3 1960 3 1961 3 1962 3 1963 3 1964 4 1965 1 | Smith, J.D. Smith, J.D. Smith, J.D. Smith, J.D. Smith, J.D. | 207 174 167 258 | 1,036 780 823 | 5.0 4.5 | 73t | 10 | 2 | | Tittle |
| 1960 9 1961 9 1962 9 1963 9 1964 1 1965 1 | Smith, J.D. Smith, J.D. Smith, J.D. Smith, J.D. | 174 167 258 | 780 823 | 4.5 | | | | | |
| 1961 9 1962 9 1963 9 1964 1 1965 1 | Smith, J.D. Smith, J.D. Smith, J.D. | 167 258 | 823 | | | 5 | 5 | 1960 | Brod |
| 1962 9 1963 9 1964 1 1965 1 | Smith, J.D. Smith, J.D. | 258 | | 4.9 | 33 | 8 | 5 | 1961 | Brod |
| <u>1963</u> <u>1964</u> <u>1965</u> | Smith, J.D. | | 907 | 3.5 | 28 | 6 | 6 | 1962 | Brod |
| <u>1964</u> 1965 \ | | 162 | 560 | 3.5 | 52t | 5 | 13 | 1963 | McH |
| 1965 \ | | 75 | 271 | 3.6 | 18 | 0 | 32 | 1964 | Brod |
| | Willard, Ken | 189 | 778 | 4.1 | 32 | 5 | 4 | 1965 | Brod |
| 1900 \ | Willard, Ken | 191 | 763 | 4.0 | 49 | 5 | 5 | 1966 | Brod |
| | Nillard, Ken | 169 | 510 | 3.0 | 20 | 5 | 17 | 1967 | Brod |
| | Nillard, Ken | 227 | 967 | 4.3 | 69t | 7 | 2 | 1968 | Brod |
| | Nillard, Ken | 171 | 557 | 3.3 | 18 | 7 | 13 | 1969 | Brod |
| | Nillard, Ken | 236 | 789 | 3.3 | 20 | 7 | 9/6 | 1970 | Brod |
| | Nillard, Ken | 216 | 855 | 4.0 | 49 | 4 | 15/9 | 1971 | Brod |
| | Washington, Vic | 141 | 468 | 3.3 | 33 | 3 | 42/20 | 1972 | Spur |
| | Nashington, Vic | 151 | 534 | 3.5 | 25 | 8 | 32/15 | 1973 | |
| | Jackson, Wilbur | 174 | 705 | 4.1 | 64 | 0 | 17/8 | 1974 | Owe |
| | Nilliams, Delvin | 117 | 631 | 5.4 | 52 | 3 | 21/13 | 1975 | Snea |
| | Nilliams, Delvin | 248 | 1,203 | 4.9 | 80t | 7 | 3/2 | 1976 | Plun |
| | Nilliams, Delvin | 268 | 931 | 3.5 | 40 | 7 | 10/5 | 1977 | Plun |
| | Simpson, O.J. | 161 | 593 | 3.7 | 34 | 1 | 39/19 | 1978 | DeBe |
| | Hofer, Paul | 123 | 615 | 5.0 | 47 | 7 | 33/17 | 1979 | DeBe |
| | Cooper, Earl | 171 | 720 | 4.2 | 47 | 5 | 23/12 | 1980 | Debe |
| | Patton, Ricky | 152 | 543 | 3.6 | 28 | 4 | 35/16 | 1981 | Mon |
| | Moore, Jeff | 85 | 281 | 3.3 | 19 | 4 | 37/16 | 1982 | Mon |
| | Fyler, Wendell | 176 | 856 | 4.9 | 39 | 4 | 19/10 | 1983 | Mon |
| | Fyler, Wendell | 246 | 1,262 | 5.1 | 40 | 7 | 5/5 | 1984 | Mon |
| | Craig, Roger | 214 | 1,050 | 4.9 | 62t | 9 | 13/8 | 1985 | Mon |
| | Craig, Roger | 204 | 830 | 4.1 | 25 | 7 | 13/8 | 1986 | Mon |
| | Craig, Roger | 215 | 815 | 3.8 | 25 | 3 | 8/5 | 1987 | Mon |
| | Craig, Roger | 310 | 1,502 | 4.8 | 46t | 9 | 3/2 | 1988 | Mon |
| | Craig, Roger | 271 | 1,054 | 3.9 | 27 | 6 | 10/5 | 1989 | Mon |
| | Carter, Dexter | 114 | 460 | 4.0 | 74t | 1 | 39/19 | 1990 | Mon |
| | Henderson, Keith | 137 | 561 | 4.1 | 25 | 2 | 30/11 | 1991 | Youn |
| | Natters, Ricky | 206 | 1,013 | 4.9 | 43 | 9 | 13/8 | 1992 | Youn |
| | Natters, Ricky | 200 | 950 | 4.6 | 39 | 10 | 12/8 | 1993 | Youn |
| | Natters, Ricky | 239 | 877 | 3.7 | 23 | 6 | 15/8 | 1994 | Youn |
| | _oville, Derek | 218 | 723 | 3.3 | 27 | 10 | 24/13 | 1995 | Youn |
| | Lovine, Derek Kirby, Terry | 134 | 559 | 4.2 | 31 | 3 | 33/15 | 1996 | Youn |
| | Hearst, Garrison | 234 | 1,019 | 4.2 | 51 | 4 | 15/7 | <u>1990</u> | Youn |
| | learst, Garrison | <u>234</u> 310 | 1,570 | <u>4.4</u> 5.1 | 96t | 7 | 3/2 | 1997 | Youn |
| | Garner, Charlie | 241 | 1,229 | <u>5.1</u> | 53 | 4 | <u> </u> | 1998 | Garc |
| | Garner, Charlie Garner, Charlie | 258 | 1,142 | <u> </u> | <u> </u> | 4 | 16/7 | 2000 | Garc |
| | Hearst, Garrison | 250 | 1,142 | 4.4 | 42 43t | 4 | 10/7 | 2000 | Garci |

| | P/ | SSI | NG (B/ | ASED | ON YAF | RDS) | | | |
|-------------|-----------------|------------|-------------------|-------------|--------|-----------|----------|--------------|--------------|
| Year | Player | | Cmp | Pct | Yds | TD | INT | Rtg | Rank |
| 1946 | Albert, Frank | 197 | 104 | 52.9 | 1,404 | 14 | 14 | | |
| 1947 | Albert, Frank | 242 | 128 | 52.9 | 1,692 | 18 | 15 | _ | |
| 1948 | Albert, Frank | 264 | 154 | 58.3 | 1,990 | 29 | 10 | | |
| 1949 | Albert, Frank | 260 | 129 | 49.6 | 1,862 | 27 | 16 | _ | |
| 1950 | Albert, Frank | 306 | 155 | 50.7 | 1,767 | 14 | 23 | 52.6 | 8 |
| 1951 | Albert, Frank | 166 | 90 | 50.7 | 1,116 | 5 | 10 | 60.2 | 8 |
| 1952 | Tittle, Y.A. | 208 | 106 | 51.0 | 1,407 | 11 | 12 | 66.4 | 5 |
| 1953 | Tittle, Y.A. | 259 | 149 | 57.5 | 2,121 | 20 | 16 | 84.0 | 3 |
| 1954 | Tittle, Y.A. | 295 | 170 | 57.6 | 2,205 | 9 | 9 | 78.7 | 7 |
| 1955 | Tittle, Y.A. | 287 | 147 | 51.2 | 2,185 | 17 | 28 | 56.6 | 4 |
| 1956 | Tittle, Y.A. | 218 | 124 | 56.9 | 1,641 | 7 | 12 | 68.6 | 7 |
| 1957 | Tittle, Y.A. | 279 | 176 | 63.1 | 2,157 | 13 | 15 | 80.6 | 6 |
| 1958 | Tittle, Y.A. | 208 | 120 | 57.7 | 1,467 | 9 | 15 | 63.9 | 3 |
| 1959 | Tittle, Y.A. | 199 | 102 | 51.3 | 1,331 | 10 | 15 | 58.0 | 4 |
| 1960 | Brodie, John | 207 | 103 | 49.8 | 1,111 | 6 | 9 | 57.5 | 5 |
| 1961 | Brodie, John | 283 | 155 | 54.8 | 2,588 | 14 | 12 | 84.7 | 4 |
| 1962 | Brodie, John | 304 | 175 | 57.6 | 2,272 | 18 | 16 | 79.0 | 6 |
| 1963 | McHan, Lamar | 195 | 83 | 42.3 | 1,243 | 8 | 11 | 54.3 | 15 |
| 1964 | Brodie, John | 392 | 193 | 49.2 | 2,498 | 14 | 16 | 64.6 | 12 |
| 1965 | Brodie, John | 391 | 242 | 61.9 | 3,112 | 30 | 16 | 95.3 | 3 |
| 1966 | Brodie, John | 427 | 232 | 54.3 | 2,810 | 16 | 22 | 65.8 | 8 |
| 1967 | Brodie, John | 349 | 168 | 48.1 | 2,013 | 11 | 16 | 57.6 | 11 |
| 1968 | Brodie, John | 404 | 234 | 57.9 | 3,020 | 22 | 21 | 78.0 | 3 |
| 1969 | Brodie, John | 347 | 194 | 55.9 | 2,405 | 16 | 15 | 74.9 | 7 |
| 1970 | Brodie, John | 378 | 223 | 59.0 | 2,941 | 24 | 10 | 93.8 | 1/1 |
| 1971 | Brodie, John | 387 | 208 | 53.7 | 2,642 | 18 | 24 | 65.0 | 12/6 |
| 1972 | Spurrier, Steve | 269 | 147 | 54.6 | 1,983 | 18 | 16 | 75.9 | 8/5 |
| <u>1973</u> | Brodie, John | 194 | 98 | 50.5 | 1,126 | 3 | 12 | 43.0 | N/A |
| 1974 | Owen, Tom | 184 | 88 | 47.8 | 1,327 | 10 | 15 | 56.1 | 25/11 |
| 1975 | Snead, Norm | 189 | 108 | 57.1 | 1,337 | 9 | 10 | 73.0 | 11/5 |
| 1976 | Plunkett, Jim | 243 | 126 | 51.9 | 1,592 | 13 | 16 | 63.0 | 17/8 |
| 1977 | Plunkett, Jim | 248 | 128 | 51.6 | 1,693 | 9 | 14 | 62.1 | 17/8 |
| 1978 | DeBerg, Steve | 302 | 137 | 45.4 | 1,570 | 8 | 22 | 40.0 | 28/17 |
| 1979 | DeBerg, Steve | 578 | 347 | 60.0 | 3,652 | 17 | 21 | 73.1 | 13/5 |
| 1980 | Deberg, Steve | 321 | 186 | 57.9 | 1,998 | 12 | 17 | 66.7 | 25/13 |
| 1981 | Montana, Joe | 488 | 311 | 63.7 | 3,565 | 19 | 12 | 88.4 | 4/1 |
| 1982 | Montana, Joe | 346 | 213 | 61.6 | 2,613 | 17 | 11 | 88.0 | 5/3 |
| 1983 | Montana, Joe | 515 | 332 | 64.5 | 3,910 | 26 | 12 | 94.6 | 5/3 |
| 1984 | Montana, Joe | 432 | 279 | 64.6 | 3,630 | 28 | 10 | 102.9 | 2/1 |
| 1985 | Montana, Joe | 494 | 303 | 61.3 | 3,653 | 27 | 13 | 91.3 | 3/1 |
| 1986 | Montana, Joe | 307 | 191 | 62.2 | 2,236 | 8 | 9 | 80.7 | 9/2 |
| 1987 | Montana, Joe | 398 | 266 | 66.8 | 3,054 | 31 | 13 | 102.1 | 1/1 |
| 1988 | Montana, Joe | 397 | 238 | 59.9 | 2,981 | 18 | 10 | 87.9 | 6/3 |
| 1989 | Montana, Joe | 386 | 271 | 70.2 | 3,521 | 26 | 8 | 112.4 | 1/1 |
| 1990 | Montana, Joe | 520 | 321 | 61.7 | 3,944 | 26 | 16 | 89.0 | 7/3 |
| 1991 | Young, Steve | 279 | 180 | 64.5 | 2,517 | 17 | 8 | 101.8 | 1/1 |
| 1992 | Young, Steve | 402 | 268 | 66.7 | 3,465 | 25 | 7 | 107.0 | 1/1 |
| 1993 | Young, Steve | 462 | 314 | 68.0 | 4,023 | 29 | 16 | 101.5 | 1/1 |
| 1994 | Young, Steve | 461 | 324 | 70.3 | 3,969 | 35 | 10 | 112.8 | <u>1/1</u> |
| 1995 | Young, Steve | 216 | 299 | 66.9 | 3,200 | 20 | 11 | 92.3 | 5/4 |
| 1996 | Young, Steve | 316 | 214 | 67.7 | 2,410 | 14 | 6 | 97.2 | 1/1 |
| 1997 | Young, Steve | 356 | 241 | 67.7 | 3,029 | <u>19</u> | <u>6</u> | 104.7 | <u>1/1</u> |
| 1998 | Young, Steve | <u>517</u> | 322 | 62.3 | 4,170 | <u>36</u> | 12 | <u>101.1</u> | 3/2 |
| <u>1999</u> | Garcia, Jeff | 375 | 225 | 60.0 | 2,544 | <u>11</u> | 11 | 77.9 | <u>17/10</u> |
| 2000 | Garcia, Jeff | 561 | <u>355</u> 216 | <u>63.3</u> | 4,287 | 31 | 10 | 97.6 | <u>5/4</u> |
| 2001 | Garcia, Jeff | 504 | 316 | 62.7 | 3,538 | 32 | 12 | 94.8 | 3/2 |

49ERS YEARLY STATISTICAL LEADERS (CONT.)

| | RUSHING (BASED ON YARDS) | | | | | | | | | | | | |
|-------------|--------------------------|-----|-------|-----|-----|----|--------|--|--|--|--|--|--|
| Year | Player | Att | Yds | Avg | Lg | TD | Rank | | | | | | |
| 2002 | Hearst, Garrison | 215 | 972 | 4.5 | 40 | 8 | 21/9 | | | | | | |
| 2003 | Barlow, Kevan | 201 | 1,024 | 5.1 | 78t | 6 | 17t/6t | | | | | | |
| 2004 | Barlow, Kevan | 244 | 822 | 3.4 | 60 | 7 | 26/12 | | | | | | |
| 2005 | Gore, Frank | 127 | 608 | 4.8 | 72t | 3 | 32/14 | | | | | | |
| 2006 | Gore, Frank | 312 | 1,695 | 5.4 | 72 | 8 | 3/1 | | | | | | |
| 2007 | Gore, Frank | 260 | 1,102 | 4.2 | 43t | 5 | 13/5 | | | | | | |
| 2008 | Gore, Frank | 240 | 1,036 | 4.3 | 41t | 6 | 13t/9 | | | | | | |
| 2009 | Gore, Frank | 229 | 1,120 | 4.9 | 80t | 10 | 11t/5 | | | | | | |
| <u>2010</u> | Gore, Frank | 203 | 853 | 4.2 | 64 | 3 | 21/8 | | | | | | |
| 2011 | Gore, Frank | 282 | 1,211 | 4.3 | 55 | 8 | 6/3 | | | | | | |
| 2012 | Gore, Frank | 258 | 1,214 | 4.7 | 37 | 8 | 10/5 | | | | | | |
| 2013 | Gore, Frank | 276 | 1,128 | 4.1 | 51 | 9 | 9/7 | | | | | | |
| 2014 | Gore, Frank | 255 | 1,106 | 4.3 | 52t | 4 | 9/5 | | | | | | |
| 2015 | Hyde, Carlos | 83 | 375 | 4.5 | 22 | 3 | N/A | | | | | | |

| | D | ICCU | | ACED | | DC) | | | |
|------|----------------|------|-------|------|--------|------|-----|------|--------------|
| | P | 1991 | NU (D | | ON YAF | נכשו | | | |
| Year | Player | Att | Cmp | Pct | Yds | TD | INT | Rtg | Rank |
| 2002 | Garcia, Jeff | 528 | 328 | 62.1 | 3,344 | 21 | 10 | 85.6 | <u>11t/4</u> |
| 2003 | Garcia, Jeff | 392 | 225 | 57.4 | 2,704 | 18 | 13 | 80.1 | 15/8 |
| 2004 | Rattay, Tim | 325 | 198 | 60.9 | 2,169 | 10 | 10 | 78.1 | 20/10 |
| 2005 | Smith, Alex | 165 | 84 | 50.9 | 875 | 1 | 11 | 40.8 | N/A |
| 2006 | Smith, Alex | 442 | 257 | 58.1 | 2,890 | 16 | 16 | 74.8 | 22/11 |
| 2007 | Dilfer, Trent | 219 | 113 | 51.6 | 1,166 | 7 | 12 | 55.1 | N/A |
| 2008 | Hill, Shaun | 288 | 181 | 62.8 | 2,046 | 13 | 8 | 87.5 | 12/7 |
| 2009 | Smith, Alex | 372 | 225 | 60.5 | 2,350 | 18 | 12 | 81.5 | 19/9 |
| 2010 | Smith, Alex | 342 | 204 | 59.6 | 2,370 | 14 | 10 | 82.1 | 21/9 |
| 2011 | Smith, Alex | 445 | 273 | 61.3 | 3,144 | 17 | 5 | 90.7 | 9/7 |
| 2012 | Kaepernick, C. | 218 | 136 | 62.4 | 1,814 | 10 | 3 | 98.3 | N/A |
| 2013 | Kaepernick, C. | 416 | 243 | 58.4 | 3,197 | 21 | 8 | 91.6 | 20/10 |
| 2014 | Kaepernick, C. | 452 | 274 | 60.6 | 3,165 | 17 | 10 | 85.1 | 17/9 |
| 2015 | Kaepernick, C. | 151 | 95 | 62.9 | 989 | 4 | 5 | 76.8 | N/A |

| | RECEIVING |) (BAS | ED ON (| CATCHE | S) | | | | PUNTING (BASED | ON G | ROSS AVG | .) (MIN. | 25 PUNTS) | |
|---------------------|---|-----------------|-----------------------|---------------------|-------------------|-----------------|-----------------------|---------------------|--|-----------------|---------------------|-----------------|-----------------------|--------------------|
| Year | Player | No | Yds | Avq | Lg | TD | Rank | Year | Player | No | Avq | Lq | | ink |
| 1946 | Beals, Alyn | 40 | 586 | 14.7 | _ | 10 | | 1946 | Albert, Frank | 54 | 41.0 | 73 | 0 | _ |
| 1947 | Beals, Alyn | 47 | 655 | 13.9 | 54 | 10 | | 1947 | Albert, Frank | 40 | 44.0 | 69 | 1 | _ |
| <u>1948</u> 1949 | Beals, Alyn Beals, Alyn | <u>46</u> 44 | <u>591</u> 678 | <u>12.8</u> 15.4 | | <u>14</u> 12 | | 1948 | Albert, Frank | 35 | 44.8 | 82 | 0 | _ |
| 1950 | Lovd. Alex | 32 | 402 | 12.6 | 38 | 0 | 18 | <u>1949</u> 1950 | Albert, Frank Lillywhite, Verl | <u>31</u> 26 | <u>48.2</u> 39.1 | <u>72</u> 57 | 0 | 11 |
| 1951 | Soltau, Gordy | 59 | 826 | 14.0 | 48t | 7 | 2 | 1950 | Albert, Frank | 34 | 44.3 | 66 | 0 | 2 |
| 1952 | Soltau, Gordy | 55 | 774 | 14.1 | <u>49t</u> | 7 | 4 | 1952 | Albert, Frank | 68 | 42.6 | 70 | 0 | 5 |
| 1953 | Wilson, Billy | 51 | 840 | 16.5 | 61t | <u>10</u> 5 | 6 | 1953 | Powers, Jim | 42 | 40.6 | 55 | 1 | 8 |
| <u>1954</u> 1955 | Wilson, Billy Wilson, Billy | <u>60</u> 53 | <u>830</u> 831 | <u>13.8</u> 15.7 | <u>43</u> 72t | <u> </u> | <u>1</u> 2 | <u>1954</u> | Brown, Pete | 49 | 37.5 | 51 | | 11 |
| 1956 | Wilson, Billy | 60 | 889 | 14.8 | 77t | 5 | 1 | <u>1955</u> | Luna, Bob | 63 | 40.6 | 63 | 3 | 8 |
| 1957 | Wilson, Billy | 52 | 757 | 14.6 | 40 | 6 | 1 | 1956 | Morrall, Earl | 45 | 37.9 | <u> </u> | | 16 |
| <u>1958</u> | Conner, Clyde | 49 | 512 | 10.4 | 26 | 5 | 5 | <u>1957</u> 1958 | Jessup, Bill Atkins, Bill | <u>38</u> 25 | <u>43.6</u> 39.3 | 51 | | <u>13</u> 11 |
| <u>1959</u> 1960 | Wilson, Billy Conner, Clyde | <u>44</u> 38 | <u>540</u> 531 | <u>12.3</u> 14.0 | <u>57t</u> 65t | 4 | <u>6</u> 1 | 1959 | Davis, Tommy | 59 | 45.7 | 71 | 0 | 3 |
| 1960 | Owens, R.C. | <u> </u> | 1,032 | 18.8 | <u> </u> | <u> </u> | 7 | 1960 | Davis, Tommy | 62 | 44.1 | 74 | 0 | 3 |
| 1962 | Casey, Bernie | 53 | 819 | 15.5 | 48t | 6 | 11 | 1961 | Davis, Tommy | 50 | 45.4 | 67 | 0 | 3 |
| 1963 | Casey, Bernie | 47 | 762 | 16.2 | 68t | 7 | 14 | 1962 | Davis, Tommy | 48 | 45.6 | 82 | 0 | 1 |
| 1964 | Casey, Bernie | 58 | 808 | 13.9 | <u>63t</u> | 4 | 6 | 1963 | Davis, Tommy | 73 | 45.4 | 64 | 2 | 4 |
| <u>1965</u> 1966 | Parks, Dave Parks, Dave | <u>80</u> 66 | <u>1,344</u> 974 | <u>16.8</u> 14.8 | <u>53t</u> 65t | <u>12</u> 5 | <u>1</u> 3 | <u>1964</u> 1965 | Davis, Tommy Davis, Tommy | <u>79</u> 54 | <u>45.6</u> 45.8 | <u>68</u> 65 | 0 | 4 |
| 1967 | Witcher, Dick | 46 | 705 | 15.3 | 63t | 3 | 17 | 1966 | Davis, Tommy | 63 | 41.4 | 60 | 0 | 6 |
| 1968 | McNeil, Clifton | 71 | 994 | 14.0 | 65t | 7 | 1 | 1967 | Spurrier, Steve | 73 | 37.6 | 61 | | 12 |
| 1969 | Washington, Gene | 51 | 711 | 13.9 | 52 | 3 | 10 | 1968 | Spurrier, Steve | 68 | 39.0 | 54 | 0 | 12 |
| 1070 | Cunningham, Doug, RB | <u>51</u> | 484 | 9.5 | 58 | 0 | 11 | 1969 | Kilgore, Jon | 36 | 40.3 | 72 | 0 | 9 |
| <u>1970</u> 1971 | Washington, Gene Kwalick, Ted | <u>53</u> 52 | <u>1,100</u> 664 | <u>20.8</u> 12.8 | <u>79t</u> 42t | <u>12</u> 5 | <u>4/3</u> 4/2 | 1970 | Spurrier, Steve | 75 | 38.4 | 58 | 0 14/ | |
| 1972 | Washington, Gene | 46 | 918 | 20.0 | 62t | 12 | 13/7 | <u>1971</u> 1972 | McCann, Jim McCann, Jim | <u>49</u> 64 | <u>38.7</u> 39.7 | <u>54</u> 63 | <u>1 25/</u> 1 21/ | |
| 1973 | Kwalick, Ted | 47 | 729 | 15.5 | 48 | 5 | 10/6 | 1972 | Wittum, Tom | 79 | 43.7 | 62 | | 4/1 |
| 1974 | Schreiber, Larry, RB | 30 | 217 | 7.2 | 16 | 1 | 60/36 | 1974 | Wittum, Tom | 68 | 41.2 | 67 | | 4/2 |
| 1975 | Washington, Gene | 44 | 735 | 16.7 | <u>68t</u> | 9 | 31/10 | 1975 | Wittum, Tom | 67 | 41.9 | 64 | | 3/2 |
| 1976 | Washington, Gene Jackson, Wilbur, RB | <u>33</u> 33 | <u>457</u> 324 | <u>13.8</u> 9.8 | <u>55t</u> 32 | <u>6</u> 1 | <u>52/25</u> 53/27 | 1976 | Wittum, Tom | 89 | 40.8 | 68 | 2 3 | 3/2 |
| 1977 | Washington, Gene | 32 | 638 | 19.9 | 47t | 5 | 52/22 | <u>1977</u> | Wittum, Tom | 77 | 36.4 | 54 | | /13 |
| 1978 | Solomon, Freddie | 31 | 458 | 14.8 | 58t | 2 | 83/42 | <u>1978</u> | Connell, Mike | 96 | 37.3 | 59 | 1 21/ | |
| 1979 | Hofer, Paul, RB | 58 | 662 | 11.4 | 44 | 2 | 17/7 | <u>1979</u> 1980 | Melville, Dan Miller, Jim | <u>71</u> 77 | <u>37.0</u> 40.9 | <u>53</u> 65 | <u>1 25/</u> 0 10 | 0/5 |
| 1980 | Cooper, Earl, RB | 83 | 567 | 6.8 | 66t | 4 | 2/1 | 1981 | Miller, Jim | 93 | 41.5 | 65 | | 5/6 |
| <u>1981</u> 1982 | <u>Clark, Dwight</u> Clark, Dwight | <u>85</u> 60 | <u>1,105</u> 913 | <u>13.0</u> 15.2 | <u>78t</u> 51 | <u>4</u> 5 | <u>2/1</u> 1/1 | 1982 | Miller, Jim | 44 | 38.1 | 80 | | /13 |
| 1983 | Clark, Dwight | 70 | 840 | 12.0 | 46t | 8 | 11/5 | 1983 | Orosz, Tom | 65 | 39.3 | 61 | 1 25/ | |
| 1984 | Craig, Roger, RB | 71 | 675 | 9.5 | 64t | 3 | 11/6 | 1984 | Runager, Max | 56 | 41.8 | 59 | 1 17/ | |
| 1985 | Craig, Roger, RB | 92 | 1,016 | 11.0 | 73 | 6 | 1/1 | <u>1985</u> 1986 | Runager, Max Runager, Max | <u>86</u> 83 | <u>39.8</u> 41.6 | <u>57</u> 62 | | / <u>13</u> 0/6 |
| <u>1986</u> 1987 | Rice, Jerry Craig, Roger, RB | <u>86</u> 66 | <u>1,570</u> 492 | <u>18.3</u> 7.5 | <u>66t</u> 35t | <u>15</u> 1 | <u>2/1</u> 3/2 | 1987 | Runager, Max | <u> </u> | 39.2 | 56 | 1 22/ | |
| 1988 | Craig, Roger, RB | 76 | 534 | 7.0 | 22 | 1 | 7/5 | 1988 | Helton, Barry | 78 | 39.3 | 53 | 1 21/ | |
| 1989 | Rice, Jerry | 82 | 1,483 | 18.1 | 68t | 17 | 5/4 | 1989 | Helton, Barry | 55 | 40.5 | 56 | 1 12 | 2/8 |
| 1990 | Rice, Jerry | 100 | 1,502 | 15.0 | 64t | 13 | 1/1 | 1990 | Helton, Barry | 69 | 36.8 | 56 | | 8/1 |
| 1991 | Rice, Jerry | 80 | 1,206 | 15.1 | 73t | 14 | 5/3 | <u>1991</u> | Prokop, Joe | 40 | 38.5 | 58 | | /13 |
| <u>1992</u> 1993 | Rice, Jerry Rice, Jerry | <u>84</u> 98 | <u>1,201</u> 1,503 | <u>14.3</u> 15.3 | <u>80t</u> 80t | <u>10</u> 15 | <u>5/3</u> 2/2 | 1992 | Wilmsmeyer, Klaus | 49 | 39.1 | 58 | | /14 |
| 1994 | Rice, Jerry | 112 | 1,499 | 13.4 | 69t | 13 | 2/1 | <u>1993</u> 1994 | Wilmsmeyer, Klaus Wilmsmeyer, Klaus | <u>42</u> 54 | <u>40.9</u> 41.4 | <u>61</u> 60 | 0 23/ 0 14t | /// t/7t |
| 1995 | Rice, Jerry | +122 | *1,848 | 15.1 | 81t | 15 | 2/2 | 1994 | Thompson, Tommy | <u>54</u> 57 | 40.6 | 65 | 0 141 | |
| 1996 | Rice, Jerry | 108 | 1,254 | 11.6 | 39 | 8 | 1/1 | 1996 | Thompson, Tommy | 73 | 44.1 | 65 | | 0/4 |
| 1997 | Owens, Terrell | 60 | 936 | 15.6 | 56t | | 32t/13t | 1997 | Thompson, Tommy | 78 | 40.8 | 55 | 1 30/ | /15 |
| <u>1998</u> 1999 | <u>Rice, Jerry</u> Rice, Jerry | <u>82</u> 67 | <u>1,157</u> 830 | <u>14.1</u> 12.4 | <u>75t</u> 62 | <u>9</u> 5 | 7t/3t 31t/19 | 1998 | Roby, Reggie | 60 | 41.9 | 66 | | 2/9 |
| 2000 | Owens, Terrell | 97 | 1,451 | 15.0 | 69t | 13 | 5/2 | 1999 | Stanley, Chad | 69 | 39.7 | 70 | 2 26/ | |
| 2001 | Owens, Terrell | 93 | 1,412 | 15.2 | 60t | 16 | 9/4 | 2000 | Stanley, Chad | 69 | 39.5 | 56 | | /12 |
| 2002 | Owens, Terrell | 100 | 1,300 | 13.0 | 76t | 13 | 4t/2 | <u>2001</u> 2002 | Baker, Jason Baker, Jason | <u>69</u> 42 | 40.8 | <u>64</u> 51 | 0 23/ 0 25t/ | /13 |
| 2003 | Owens, Terrell | 80 | 1,102 | 13.8 | <u>75t</u> | 9 | 12/7 | 2002 | LaFleur, Bill | 68 | 38.7 | 56 | 1 29t/ | |
| <u>2004</u> 2005 | Johnson, Eric, TE Lloyd, Brandon | <u>82</u> 48 | <u>825</u> 733 | <u>10.1</u> 15.3 | <u>25</u> 89t | <u>2</u> 5 | <u>35/14</u> 44/20 | 2004 | Lee, Andy | 96 | 41.6 | 81 | 0 20/ | /10 |
| 2005 | Gore, Frank, RB | 61 | 485 | 8.0 | <u> </u> | | 40t/21t | 2005 | Lee, Andy | 107 | 41.6 | 58 | 1 25/ | /12 |
| 2007 | Gore, Frank, RB | 53 | 436 | 8.2 | 23t | 1 | 54t/27t | 2006 | Lee, Andy | 81 | 44.8 | 66 | | 7/6 |
| 2008 | Bruce, Isaac | 61 | 835 | 13.7 | 63 | 7 | 37/19 | 2007 | Lee, Andy | 105 | 47.3 | 74 | | 2/1 |
| 2009 | Davis, Vernon, TE | 78 | 965 | 12.4 | 73t | | 19t/10 | <u>2008</u> 2009 | Lee, Andy Lee, Andy | <u>66</u> 99 | 47.8 47.6 | 82 64 | | <u>4/3</u> 2/2 |
| <u>2010</u> 2011 | Davis, Vernon, TE Crabtree, Michael | 56 72 | 914 874 | <u>16.3</u> 12.1 | 66t 52t | <u>7</u> | 51/23 24t/15t | 2009 | Lee, Andy Lee, Andy | <u>99</u> 91 | 46.2 | 64 | | <u>2/2</u> 4/2 |
| 2012 | Crabtree, Michael | 85 | 1,105 | 13.0 | 49t | 9 | 14/9 | 2010 | Lee, Andy | 78 | 50.9 | 68 | | 1/1 |
| 2013 | Boldin, Anguan | 85 | 1,179 | 13.9 | 63 | 7 | 16/10 | 2012 | Lee, Andy | 67 | 48.1 | 66 | 0 4 | 4/2 |
| 2014 | Boldin, Anguan | 83 | 1,062 | 12.8 | 76t | 5 | <u>18/11</u> | 2013 | Lee, Andy | 79 | 48.2 | 62 | | 3/1 |
| 2015 | Boldin, Anquan | 23 | 231 | 10.0 | 37 | 2 | N/A | 2014 | Lee, Andy | 72 | 46.8 | 71 | | 6/2 |
| ⊥ Tean | Record * NFL Record | 4 | | | | | | 2015 | Pinion, Bradley | 22 | 44.5 | 59 | 0 N | I/A |

| | 660DIN | 6 (D.5 | | | | | | FIEL D | 2011 | DEDOE | | | |
|---------------------|----------------------------|-----------------|----------------|----------------|------------------|--------------------|---------------------|----------------------------------|------------------------|-----------------|----------------------|------------------|------------------------|
| Veeu | | <u> </u> | SED ON I | | | Damla | Maar | FIELD | | | | 1.0 | Daula |
| <u>Year</u> 1946 | Player Doolo Alve | TD 10 | PAT | <u>FG</u> | Pts 61 | Rank | <u>Year</u> 1946 | Player Vetrano, Joe | <u>Απ</u> 7 | Made 4 | <u>Pct</u> .571 | <u>Lg</u> 26 | Rank |
| <u>1946</u> 1947 | Beals, Alyn Beals, Alyn | 10 | <u>1</u> 0 | 0 | 60 | | <u>1946</u> 1947 | Vetrano, Joe | 8 | 4 | .500 | 30 | |
| <u>1947</u> 1948 | Beals, Alyn | 14 | 0 | 0 | 84 | | 1948 | Vetrano, Joe | 8 | 5 | .625 | 47 | |
| 1940 | Beals, Alyn | 12 | 1 | 0 | 73 | | 1949 | Vetrano, Joe | 4 | 3 | .750 | 28 | _ |
| 1949 | Soltau, Gordie | 1 | 26 | 4 | 44 | 22 | 1950 | Soltau, Gordie | 8 | 4 | .500 | 26 | DNQ |
| 1951 | Soltau, Gordie | 7 | 30 | 6 | 90 | 5 | 1951 | Soltau, Gordie | 18 | 6 | .333 | 42 | 9 |
| 1952 | Soltau, Gordie | 7 | 34 | 6 | 94 | | 1952 | Soltau, Gordie | 12 | 6 | .500 | 31 | 5 |
| 1953 | Soltau, Gordie | 6 | 48 | 10 | 114 | 1 | 1953 | Soltau, Gordie | 15 | 10 | .667 | 39 | 2 |
| 1954 | Soltau, Gordie | 2 | 31 | 11 | 76 | 4 | 1954 | Soltau, Gordie | 18 | 11 | .611 | 37 | 3 |
| 1955 | Soltau, Gordie | 1 | 27 | 3 | 42 | 24 | 1955 | Soltau, Gordie | 12 | 3 | .250 | 28 | 11 |
| 1333 | Wilson, Billy | 7 | 0 | 0 | 42 | 24 | 1956 | Soltau, Gordie | 20 | 13 | .650 | 40 | 3 |
| 1956 | Soltau, Gordie | 1 | 26 | 13 | 71 | 6 | 1957 | Soltau, Gordie | 15 | 9 | .600 | 37 | 5 |
| 1957 | Soltau, Gordie | 0 | 33 | 9 | 60 | 9 | 1958 | Soltau, Gordie | 21 | 8 | .381 | 39 | 9 |
| 1958 | Soltau, Gordie | 0 | 29 | 8 | 53 | 20 | <u>1959</u> | Davis, Tommy | 26 | 12 | .462 | 43 | 5 |
| 1959 | Davis, Tommy | 0 | 31 | 12 | 67 | 9 | 1960 | Davis, Tommy | 32 | 19 | .594 | 40 | 7 |
| 1960 | Davis, Tommy | 0 | 21 | 19 | 78 | 9 | <u>1961</u> | Davis, Tommy | 22 | 12 | .545 | 46 | 6 |
| 1961 | Davis, Tommy | 0 | 44 | 12 | 80 | 8 | 1962 | Davis, Tommy | 23 | 10 | .435 | 42 | 15 |
| 1962 | Davis, Tommy | 0 | 36 | 10 | 66 | 16 | <u>1963</u> | Davis, Tommy | 31 | 10 | .323 | 46 | 22 |
| 1963 | Davis, Tommy | 0 | 24 | 10 | 54 | 21 | <u>1964</u> | Davis, Tommy | 25 | 8 | .320 | *53 | 19 |
| 1964 | Davis, Tommy | 0 | 30 | 8 | 54 | 24 | <u>1965</u> | Davis, Tommy | 27 | 17 | .630 | *53 | <u>5t</u> |
| 1965 | Davis, Tommy | 0 | 52 | 17 | 103 | 4 | <u>1966</u> | Davis, Tommy | 31 | 16 | .516 | 46 | <u>15t</u> |
| 1966 | Davis, Tommy | 0 | 38 | 16 | 86 | 12 | <u>1967</u> | Davis, Tommy | 33 | 14 | .424 | 50 | 23 |
| 1967 | Davis, Tommy | 0 | 33 | 14 | 75 | 10 | <u>1968</u> | Davis, Tommy | 16 | 9 | .563 | 38 | 14 |
| 1968 | Davis, Tommy | 0 | 26 | 9 | 53 | 10 | 1969 | Davis, Tommy | 10 | 3 | .300 | 48 | DNQ |
| 1969 | Willard, Ken | 10 | 0 | 0 | 60 | 21 | <u>1970</u> | Gossett, Bruce | 31 | 21 | .677 | 48 | 5/3 |
| 1970 | Gossett, Bruce | 0 | 39 | 21 | 102 | 6/4 | <u>1971</u> | Gossett, Bruce | 36 | 23 | .639 | 48 | 9/5 |
| 1971 | Gossett, Bruce | 0 | 32 | 23 | 101 | 5/3 | 1972 | Gossett, Bruce | 29 | 18 | .621 | 50 | 15/6 |
| 1972 | Gossett, Bruce | 0 | 41 | 18 | 95 | 13/7 | <u>1973</u> | Gossett, Bruce | 33 | 26 | .788 | 54 | 1**/1 |
| 1973 | Gossett, Bruce | 0 | 26 | 26 | 104 | 7/4 | <u>1974</u> | Gossett, Bruce | 24 | 11 | .458 | 46 | 22/11 |
| 1974 | Gossett, Bruce | 0 | 25 | 11 | 58 | 25/8 | <u>1975</u> | Mike-Mayer, Steve | 28 | 14 | .500 | 54 | 22t/11 |
| 1975 | Mike-Mayer, Steve | 0 | 27 | 14 | 69 | 22/9 | <u>1976</u> | Mike-Mayer, Steve | 28 | 16 | .571 | 45 | <u>16t/9</u> |
| 1976 | Mike-Mayer, Steve | 0 | 26 | 16 | 74 | 25/9 | <u>1977</u> | Wersching, Ray | 17 | 10 | .588 | 50 | 15/5 |
| 1977 | Williams, Delvin | 9 | 0 | 0 | 54 | 14/10 | <u>1978</u> | Wersching, Ray | 23 | 15 | .652 | 45 | 12/6 |
| 1978 | Wersching, Ray | 0 | 24 | 15 | 69 | 22/9 | <u>1979</u> 1980 | Wersching, Ray Wersching, Ray | <u>24</u> 19 | <u>20</u> 15 | <u>.833</u> .789 | <u>47</u> 47 | <u>2/1</u> 2/1 |
| 1979 | Wersching, Ray | 0 | 32 | 20 | 92 | 12/5 | 1980 | Wersching, Ray | 23 | 17 | .739 | 47 | 5/4 |
| 1980 | Wersching, Ray | 0 | 33 | 15 | 78 | 18/10 | 1982 | Wersching, Ray | 17 | 12 | .706 | 40 | 15/8 |
| 1981 | Wersching, Ray | 0 | 30 | 17 | 81 | 22/13 | 1983 | Wersching, Ray | 30 | 25 | .833 | <u>45</u> 52 | 5t/1t |
| 1982 | Wersching, Ray | 0 | 23 | 12 | 59 | 9/4 | 1984 | Wersching, Ray | 35 | 25 | .714 | 53 | 17/11 |
| 1983 | Wersching, Ray | 0 | 51 | 25 | 126 | 3/3 | 1985 | Wersching, Ray | 21 | 13 | .619 | 45 | 22/11 |
| 1984 | Wersching, Ray | 0 | 56 | 25 | 131 | 1/1 | 1986 | Wersching, Ray | 35 | 25 | .714 | 50 | 11t/5t |
| 1985 | Wersching, Ray | 0 | 52 | 13 | 91 | 21/11 | 1987 | Wersching, Ray | 17 | 13 | .765 | 45 | 12/6 |
| 1986 | Wersching, Ray | 0 | 41 | 25 | 116 | 3/3 | 1988 | Cofer, Mike | 38 | 27 | .711 | 52 | 17/10 |
| 1987 | Rice, Jerry | 23 | 0 | 0 | 138 | 1/1 | 1989 | Cofer, Mike | 36 | 29 | .806 | 47 | 4/2 |
| 1988 | Cofer, Mike | 0 | 40 | 27 | 121 | 2/1 | 1990 | Cofer, Mike | 36 | 24 | .667 | *56 | 26t/11t |
| 1989 | Cofer, Mike | 0 | 49 | 29 | 136 | 1/1 | 1991 | Cofer, Mike | 28 | 14 | .500 | 50 | 28/14 |
| | Cofer, Mike | 0 | 39 | 24 | 111 | 4/3 | 1992 | Cofer, Mike | 27 | 18 | .667 | 46 | 21/11 |
| 1991 | Cofer, Mike | 0 | 49 | 14 | 91 | 17/8 | 1993 | Cofer, Mike | 26 | 16 | .615 | 46 | 26/12 |
| 1992 | Cofer, Mike | 0 | 53 | 18 | 107 | 8/4 | 1994 | Brien, Doug | 20 | 15 | .750 | 48 | 20/7 |
| 1993 | Cofer, Mike | 0 | 59 | 16 | 107 | 11t/6 | <u>1995</u> | Wilkins, Jeff | 13 | 12 | .923 | 40 | DNQ |
| 1994 | Brien, Doug | 0 | 60 | 15 | 105 | 11t/4 | 1996 | Wilkins, Jeff | 34 | 30 | .882 | 49 | 4/3 |
| 1995 | Rice, Jerry | 17 | 1(2PT) | 0 | 104 | 19/10 | 1997 | Anderson, Gary | 36 | 29 | .806 | 51 | 11/7 |
| 1996 | Wilkins, Jeff | 0 | 40 | 30 | 130 | 4/2 | <u>1998</u> | Richey, Wade | 27 | 18 | .667 | 46 | 27t/13t |
| 1997 | Anderson, Gary | 0 | 38 | 29 | 125 | 3/2 | <u>1999</u> | Richey, Wade | 23 | 21 | .913 | 52 | 1**/1 |
| 1998 | Richey, Wade | 0 | 49 | 18 | 103 | 14/6 | 2000 | Richey, Wade | 22 | 15 | .682 | 47 | 28/14 |
| 1999 | Richey, Wade | 0 | 30 | 21 | 93 | 21/8 | 2001 | Cortez, Jose | 25 | 18 | .720 | 52 | 21/12 |
| 2000 | Richey, Wade | 0 | 43 | 15 | 88 | 28/13 | 2002 | Cortez, Jose | 24 | 18 | .750 | 45 | <u>26/13t</u> |
| 2001 | Cortez, Jose | 0 | 47 | 18 | 101 | 16/8 | 2003 | Peterson, Todd | 15 | 12 | .800 | 48 | DNQ |
| 2002 | Owens, Terrell | 14 | 0 | 0 | 84 | 8t/3* | 2004 | Peterson, Todd | 22 | 18 | .818 | <u>51</u> | <u>15t/6t</u> |
| 2003 | Peterson, Todd | 0 | 22 | 12 | 58 | 30/14 | 2005 | Nedney, Joe | 28 | 26 | .929 | 56 | 3/2 |
| 2004 | Peterson, Todd | 0 | 23 | 18 | 77 | 42/18 | 2006 | Nedney, Joe | 35 | 29 | .829 | 51 | 16/9 |
| 2005 | Nedney, Joe | 0 | 19 | 26 | 97 | 22t/8t | 2007 | Nedney, Joe | 19 | 17 | .895 | 50 | 5/1 |
| 2006 | Nedney, Joe | 0 | 29 | 29 | 116 | 7t/4t | 2008 | Nedney, Joe | 33 | 29 | .878 | 53 | 12/7 |
| 2007 | Nedney, Joe | 0 | 22 | 17 | 73 | 35/17 | 2009 | Nedney, Joe | 21 | 17 | .810 | 51 | <u>21/9</u> |
| 2008 | Nedney, Joe | 0 | 34 | 29 | 121 | 15/9 | 2010 2011 | Reed, Jeff | <u>10</u> | 9 | .900 | 47 | <u>NA</u> |
| 2009 | Nedney, Joe | 0 | 33 | 17 | 84 | 28t/14 | 2011 | Akers, David | 52 | <u>44</u> 29 | .846 | <u>55</u> | <u> </u> |
| 2010 | Nedney, Joe | 0 | 17 | 11 | 50 | 65t/31t | <u>2012</u> 2013 | Akers, David Dawson, Phil | <u>42</u> 36 | <u></u> 32 | .690 . 889 | <u>63*</u> 56 | <u>30/14</u> 14t/6t |
| 2011 | Akers, David | 0 | 34 | 44 | 166 | 1/1 | <u>2013</u> 2014 | Dawson, Phil Dawson, Phil | <u>30</u> 31 | <u>32</u> 25 | .809 | <u> </u> | 25/13 |
| 2012 | Akers, David | 0 | 44 | 29 | 131 | 9/5 | <u>2014</u> 2015 | Dawson, Phil | <u> </u> | <u></u> 7 | <u>.800</u> | <u> </u> | <u>25/13</u> N/A |
| 2013 | Dawson, Phil | 0 | 44 | 32 | 140 | 6t/3 | | ST FIELD GOAL IN NFL TH | | - | | | |
| | | | | | | | | | | | | | |
| 2014 2015 | | 0 | <u>33</u> 7 | <u>25</u> 6 | <u>108</u> 25 | <u>19/9</u> N/A | | WITH 15-OR-MORE MADE | | | | | |

| KICK | (OFF RETURNS (I | BASI | ED ON AVO | 5.) (MI | N. 20 | RETU | RNS) | PUN | IT RETURNS (BAS | ED O | N AVERA | GE) (M | IN. 10 | RETU | RNS) |
|---------------------|--|------------------|---------------------|---------------------|-------------------|---------------|-----------------------|---------------------|---------------------------------------|-----------------|-------------------|--------------------------|-------------------|---------------|----------------------|
| YEAR | Player | No | Yds | Avg | Lg | TD | Rank | Year | Player | No | Yds | Avg | Lg | TD | Rank |
| 1946 | Eshmont, Len | 10 | 264 | 26.4 | | 0 | DNQ | 1946 | Casanega, Ken | 18 | 248 | 13.8 | | 0 | DNQ |
| 1947 | Eshmont, Len | 9 | 177 | 19.7 | | 0 | DNQ | 1947 | Vetrano, Joe | 12 | 137 | 11.4 | | 0 | DNQ |
| <u>1948</u> 1949 | Hall, Forrest Perry, Joe | <u>13</u> 14 | <u>369</u> 337 | <u>28.4</u> 24.1 | | 0 | <u>3</u> 5 | <u>1948</u> 1949 | Cason, Jim Cason, Jim | <u>22</u> 21 | <u>309</u> 351 | <u>14.0</u> 16.7 | | 0 | <u>DNQ</u> DNQ |
| 1949 | Cathcart, Sam | 14 | 329 | 23.9 | 62 | 0 | 20 | 1950 | Cathcart, Sam | 16 | 185 | 11.6 | 29 | 0 | 10 |
| 1951 | Arenas, Joe | 21 | 542 | 25.8 | 49 | 0 | 8 | 1951 | Arenas, Joe | 21 | 272 | 13.0 | 51 | 0 | 6 |
| 1952 | McElhenny, Hugh | 18 | 396 | 22.0 | 40 | 0 | 16 | 1952 | McElhenny, Hugh | 20 | 284 | 14.2 | 94t | 1 | 5 |
| 1953 | Arenas, Joe | 16 | 551 | 34.4 | 82 | 0 | 1 | <u>1953</u> | McElhenny, Hugh | 15 | 104 | 6.9 | 25 | 0 | 7 |
| 1954 | Arenas, Joe | <u>16</u> 24 | <u>362</u> 594 | 22.6 | <u>41</u> 42 | 0 | | 1954 | Arenas, Joe | 23 | <u> </u> | 5.1 | <u>23</u> 7 | 0 | <u>6</u> 17 |
| <u>1955</u> 1956 | Arenas, Joe Arenas, Joe | 24 | <u> </u> | <u>24.8</u> 29.7 | <u>42</u> 96t | <u> </u> | 7 | <u>1955</u> 1956 | Arenas, Joe Arenas, Joe | <u>21</u> 19 | <u>55</u> 117 | <u>2.6</u> 6.2 | 67t | 1 | 8 |
| 1957 | Arenas, Joe | 24 | 657 | 27.4 | <u> </u> | 0 | 2 | 1957 | Arenas, Joe | 25 | 80 | 3.2 | 26 | 0 | 13 |
| 1958 | Smith, J.D. | 15 | 356 | 23.7 | 39 | 0 | 8 | 1958 | McElhenny, Hugh | 24 | 93 | 3.9 | 18 | 0 | 16 |
| 1959 | Lyles, Lenny | 25 | 565 | 22.6 | 46 | 0 | 10 | 1959 | Woodson, Abe | 15 | 143 | 9.5 | 65 | 0 | 6 |
| 1960 | Lyles, Lenny | 17 | 526 | 30.9 | <u>97t</u> | | 2 | 1960 | Woodson, Abe | 13 | 174 | 13.4 | 48 | 0 | 1 |
| <u>1961</u> | Woodson, Abe Woodson, Abe | <u>27</u> 37 | 782 | 29.0 | <u>98t</u> 79 | 1 | 3 | 1961 | Woodson, Abe Woodson, Abe | 16 | 172 | 10.8 | 80t | <u>1</u> | 4 |
| <u>1962</u> 1963 | Woodson, Abe | <u>-37</u> 29 | <u>1,157</u> 935 | <u>31.3</u> 32.2 | 103t | <u>0</u> 3 | <u>1</u> | <u>1962</u> 1963 | Woodson, Abe | <u>19</u> 13 | <u>179</u> 95 | <u>9.4</u> 7.3 | <u>85t</u> 13 | 0 | <u>4</u> 13 |
| 1964 | Woodson, Abe | 32 | 880 | 27.5 | 70 | 0 | 4 | 1964 | Alexander, Kermit | 21 | 189 | 9.0 | 70t | 1 | |
| 1965 | Alexander, Kermit | 32 | 741 | 23.2 | 46 | 0 | 20 | 1965 | Alexander, Kermit | 35 | 262 | 7.5 | 40 | 0 | 8 |
| 1966 | Alexander, Kermit | 37 | 984 | 26.6 | 56 | 0 | 7 | 1966 | Alexander, Kermit | 30 | 198 | 6.6 | 44t | 4 | <u>6</u> 3 |
| 1967 | Cunningham, Doug | | 826 | 26.6 | 94 | 0 | 5 | 1967 | Cunningham, Doug | 27 | 249 | 9.2 | 57 | 0 | 3 |
| 1968 | Alexander, Kermit | 20 | 360 | 18.0 | 35 | 0 | 24 | 1968 | Alexander, Kermit | 24 | 87 | 3.6 | 26 | 0 | 16 |
| <u>1969</u> 1970 | Smith, Noland Tucker, Bill | <u>14</u> 25 | <u>310</u> 577 | <u>22.1</u> 23.1 | <u>60</u> 43 | 0 | <u>DNQ</u> 16/9 | <u>1969</u> 1970 | Smith, Noland Taylor, Bruce | <u>10</u> 43 | <u>46</u> 516 | <u>4.6</u> 12.0 | <u>18</u> 76 | 0 | <u>19</u> 2/1 |
| 1970 | Washington, Vic | 33 | 858 | 26.0 | 74 | 0 | 12/8 | 1971 | Taylor, Bruce | 34 | 235 | 6.9 | 38 | 0 | 15/6 |
| 1972 | Washington, Vic | 27 | 771 | 28.6 | 98t | 1 | 4/3 | 1972 | McGill, Ralph | 22 | 219 | 10.0 | 33 | 0 | 4/3 |
| 1973 | Washington, Vic | 24 | 549 | 22.9 | 38 | 0 | 26/10 | 1973 | Taylor, Bruce | 15 | 207 | 13.8 | 61 | 0 | 1/1 |
| 1974 | Holmes, Mike | 25 | 612 | 24.5 | 57 | 0 | 15/6 | <u>1974</u> | McGill, Ralph | 20 | 161 | 8.3 | 47 | 0 | 20/13 |
| 1975 | Moore, Manfred | 26 | 650 | 25.0 | 52 | 0 | 10/5 | 1975 | McGill, Ralph | 31 | 290 | 9.4 | 34 | 0 | 18/9 |
| <u>1976</u> 1977 | Leonard, Anthony Hofer, Paul | <u>26</u> 36 | <u>553</u> 871 | <u>21.3</u> 24.2 | <u>39</u> 48 | 0 | <u>29/13</u> 12/7 | <u>1976</u> 1977 | Leonard, Anthony Leonard, Anthony | <u>35</u> 22 | <u>293</u> 154 | <u>8.4</u> 7.0 | <u>60t</u> 19 | <u>1</u> 0 | <u>20/9</u> 30/13 |
| 1978 | Williams, Dave | 34 | 745 | 21.9 | 89t | 1 | 23/8 | 1978 | Steptoe, Jack | 11 | 129 | 11.7 | 28 | 0 | DNQ |
| 1979 | Owens, James | 41 | 1.002 | 24.4 | 85t | 1 | 5/3 | 1979 | Solomon, Freddie | 23 | 142 | 6.2 | 14 | 0 | 23/9 |
| 1980 | Owens, James | 31 | 726 | 23.4 | 101t | 1 | 4/3 | 1980 | Solomon, Freddie | 27 | 298 | 11.0 | 57t | 2 | 3/2 |
| 1981 | Lawrence, Amos | 17 | 437 | 25.7 | <u>92t</u> | 1 | 3/2 | <u>1981</u> | Hicks, Dwight | 19 | 171 | 9.0 | 39 | 0 | DNQ |
| 1982 | McLemore, Dana | 16 | 353 | 22.1 | 45 | 0 | 18/9 | 1982 | McLemore, Dana | 7 | 156 | 22.3 | 93t | 1 | DNQ |
| <u>1983</u> 1984 | McLemore, Dana Monroe, Carl | <u>30</u> 27 | <u> </u> | <u>19.2</u> 20.8 | <u>39</u> 44 | 0 | <u>30/14</u> 19/9 | <u>1983</u> 1984 | McLemore, Dana McLemore, Dana | <u>31</u> 45 | <u>331</u> 521 | <u> 10.7 </u> 11.6 | <u> </u> | 1 | <u>6/2</u> 4/2 |
| 1985 | Monroe, Carl | 28 | 717 | 25.6 | 95t | 1 | 4/3 | 1985 | McLemore, Dana | 38 | 258 | 6.8 | 22 | 0 | 21/9 |
| 1986 | Crawford, Derrick | 15 | 280 | 18.7 | 34 | 0 | DNQ | 1986 | Griffin, Don | 38 | 377 | 9.9 | 76t | 1 | 5/2 |
| 1987 | Rodgers, Del | 17 | 358 | 21.1 | 50 | 0 | DNQ | 1987 | McLemore, Dana | 21 | 265 | 12.6 | 83t | 1 | 2/2 |
| 1988 | DuBose, Doug | 32 | 608 | 19.0 | 44 | 0 | 27/11 | <u>1988</u> | <u>Taylor, John</u> | 44 | 556 | 12.6 | <u>95t</u> | 2 | 1/1 |
| 1989 | Flagler, Terrence | 32 | 643 | 20.1 | <u>41</u> 35 | 0 | <u>18/11</u> 21/11 | 1989 | Taylor, John | 36 | <u>417</u> 212 | 11.6 | <u>37</u> 30 | 0 | 5/4 |
| <u>1990</u> 1991 | Carter, Dexter Carter, Dexter | <u>41</u> 37 | <u>783</u> 839 | <u>19.1</u> 22.7 | <u> </u> | <u>0</u> 1 | 5/3 | <u>1990</u> 1991 | Taylor, John Taylor, John | <u>26</u> 31 | 212 | <u>8.2</u> 8.6 | 24 | 0 | <u>13/8</u> 9/5 |
| 1992 | Logan, Marc | 22 | 478 | 21.7 | 82 | 0 | 9/6 | 1992 | Grant, Alan | 29 | 249 | 8.6 | 46 | 0 | 12/6 |
| 1993 | Carter, Dexter | 25 | 494 | 19.8 | 60 | 0 | 18/11 | 1993 | Carter, Dexter | 34 | 411 | 12.1 | 72t | 1 | 5/2 |
| 1994 | Carter, Dexter | 48 | 1,105 | 23.0 | 96t | 1 | 15/11 | 1994 | Carter, Dexter | 38 | 321 | 8.4 | 26 | 0 | 14/11 |
| 1995 | Carter, Dexter | 23 | 522 | 22.7 | 46 | 0 | <u>DNQ</u> | 1995 | Taylor, John | 11 | 56 | 5.1 | <u>11</u> | 0 | |
| <u>1996</u> 1997 | Carter, Dexter Levy, Chuck | <u>41</u> 36 | <u>909</u> 793 | 22.2 | <u>71</u> 59 | 0 | <u>21/10</u> 22/12 | <u>1996</u> 1997 | Carter, Dexter Uwaezuoke, Iheanyi | <u>36</u> 34 | <u>317</u> 373 | <u>8.8</u> 11.0 | <u>52</u> 36 | 0 | <u>18/9</u> 11/6 |
| 1997 | Levy, Chuck | 22 | 383 | <u>22.0</u> 17.4 | <u> </u> | 0 | DNQ | 1997 | McQuarters, R.W. | <u>34</u> 47 | 406 | 8.6 | <u> </u> | 1 | 19/10 |
| 1999 | McQuarters, R.W. | 26 | 568 | 21.8 | 37 | 0 | DNQ | 1999 | McQuarters, R.W. | 18 | 90 | 5.0 | 32 | 0 | DNQ |
| 2000 | Williams, Kevin | 30 | 536 | 17.9 | 33 | 0 | DNQ | 2000 | Williams, Kevin | 26 | 220 | 8.5 | 25 | 0 | DNQ |
| 2001 | Sutherland, Vinny | 50 | 1,140 | 22.8 | 65 | 0 | 19/11 | 2001 | Sutherland, Vinny | 21 | 147 | 7.0 | 19 | 0 | DNQ |
| 2002 | Williams, Jimmy | 35 | 765 | 21.9 | 50 | 0 | 29/18 | 2002 | Williams, Jimmy | 20 | 336 | <u>16.8</u> | <u>89t</u> | 1 | 1/1 |
| 2003 | Wilson, Cedrick | 37 | 836 | 22.6 | <u>95t</u> | <u>1</u> 0 | <u>16/10</u> 11/5 | 2003 | Williams, Jimmy Battle, Arnaz | 35 | 240 | 6.9 | 20 | 0 | 26/11, |
| 2004 2005 | Robertson, Jamal Hicks, Maurice | <u>25</u> 34 | <u> </u> | <u>22.4</u> 20.3 | <u> </u> | 0 | 36/18 | <u>2004</u> 2005 | Amey, Fred | <u>31</u> 11 | <u>266</u> 125 | <u>8.6</u> 11.4 | <u>71t</u> 75t | 1 | <u>15/6</u> DNQ |
| 2005 | Hicks, Maurice | 57 | 1,428 | 25.1 | 64 | 0 | | 2005 | Williams, Brandon | 22 | 147 | 6.7 | 25 | 0 | 28/15 |
| 2007 | Hicks, Maurice | 63 | 1,502 | 23.8 | 55 | 0 | 20/9 | 2007 | Lewis, Michael | 44 | 336 | 7.6 | 51 | Ő | 18/9 |
| 2008 | Rossum, Allen | 47 | 1,259 | 26.8 | 104t | 1 | 6/3 | 2008 | Rossum, Allen | 15 | 223 | 14.9 | 45 | 0 | DNQ |
| 2009 | Robinson, Michael | 18 | 414 | 23.0 | 40 | 0 | | 2009 | Battle, Arnaz | 21 | 61 | 2.9 | 18 | 0 | 28/13 |
| 2010 | Ginn Jr., Ted | 47 | 992 | 21.1 | <u>61</u> | 0 | | 2010 | Ginn Jr., Ted | 24 | 321 | 13.4 | 78t | 1 | 3/2 |
| <u>2011</u> 2012 | <u>Ginn Jr., Ted</u> James, LaMichael | <u>29</u> 14 | <u>800</u> 417 | <u>27.6</u> 29.8 | <u>102t</u> 62 | <u>1</u> | <u> </u> | <u>2011</u> 2012 | <u>Ginn Jr., Ted</u> Ginn Jr., Ted | <u>38</u> 32 | <u>466</u> 326 | 12.3 10.2 | <u> </u> | <u>1</u> 0 | <u>4/3</u> 11/3 |
| 2012 | James, LaMichael | 12 | 321 | 26.8 | 41 | 0 | DNQ | 2012 | James, LaMichael | 23 | 251 | 10.2 | 40 | 0 | 10t/6t |
| 2014 | Ellington, Bruce | 24 | 614 | 25.6 | 38 | Ő | | 2014 | Ellington, Bruce | 23 | 188 | 8.2 | 23 | Ŭ | 13/7 |
| 2015 | DeAndrew White | 6 | 142 | 23.7 | 30 | 0 | | 2015 | Jarryd Hayne | 7 | 72 | 10.3 | 37 | 0 | N/A |
| | cient returns to quali | · · · | | | | | | *1 | ficient returns to qualit | c . c | NICI usulting | | | | |

* Insufficient returns to qualify for NFL rankings

* Insufficient returns to qualify for NFL rankings

INTERCEPTIONS

| Year | Player | No | Yds | Avg | Lg | TD | Rank | <u>Year</u> |
|-------------|-------------------|----|----------|----------|----------|---------------|-----------------|-------------|
| 1946 | Casanega, Ken | 8 | 146 | 18.3 | 68 | 0 | | <u>1981</u> |
| 1947 | Eshmont, Len | 6 | 72 | 12.0 | — | 0 | | <u>1982</u> |
| 1948 | Carr, Eddie | 7 | 144 | 20.6 | 56 | 1 | | <u>1983</u> |
| 1949 | Cason, Jim | 9 | 152 | 19.9 | | 0 | | <u>1984</u> |
| 1950 | Powers, Jim | 5 | 42 | 8.4 | 26 | 0 | <u>18t</u> | |
| 1951 | Wagner, Lowell | 9 | 115 | 12.8 | 40 | 0 | <u>3t</u> | <u>1985</u> |
| 1952 | Wagner, Lowell | 6 | 69 | 11.5 | 30 | 0 | <u>10t</u> | <u>1986</u> |
| 1953 | Berry, Rex | 7 | 142 | 20.3 | 29 | 1 | <u>8t</u> | <u>1987</u> |
| 1954 | Berry, Rex | 3 | 69 | 23.0 | 34t | 1 | <u>29t</u> | |
| | Brown, Hardy | 3 | 42 | 14.0 | 41t | 1 | <u>29t</u> | <u>1988</u> |
| | Williams, Johnny | 3 | 28 | 9.3 | 15 | 0 | 29t | 1989 |
| | Arenas, Joe | 3 | 26 | 8.7 | 26 | 0 | 29t | 1990 |
| 1955 | Moegle, Dick | 6 | 50 | 8.3 | 37 | 0 | 7t | 1991 |
| 1956 | Moegle, Dick | 6 | 75 | 12.5 | 31t | 1 | 9t | 1992 |
| 1957 | Moegle, Dick | 8 | 107 | 13.4 | 40 | 0 | 6 | 1993 |
| 1958 | Ridlon, Jim | 4 | 10 | 2.5 | 3 | 0 | 14t | 1994 |
| 1959 | Baker, Dave | 5 | 75 | 15.0 | 29 | 0 | 6t | 1995 |
| 1960 | Baker, Dave | 10 | 96 | 9.6 | 28 | 0 | 2t | |
| 1961 | Baker, Dave | 6 | 123 | 20.5 | 10 | 0 | 17t | 1996 |
| 1962 | Woodson, Abe | 2 | 31 | 15.5 | 31 | 0 | 92t | 1997 |
| 1002 | Hazeltine, Matt | 2 | 24 | 12.0 | 12 | 0 | 92t | 1998 |
| | Pine, Ed | 2 | 16 | 8.0 | 13 | 0 | 92t | |
| | Mertens, Jerry | 2 | 0 | 0.0 | 0 | 0 | <u>92t</u> | |
| 1963 | Alexander, Kermit | 5 | 72 | 17.4 | 38 | 0 | 25t | |
| 1964 | Alexander, Kermit | 5 | 65 | 13.0 | 24 | 0 | 22t | 1999 |
| 1965 | Johnson, Jimmy | 6 | 47 | 7.8 | 26 | 0 | 8t | 2000 |
| 1966 | Alexander, Kermit | 4 | 73 | 18.3 | 55 | 0 | 32t | 2000 |
| 1300 | Johnson, Jimmy | 4 | 57 | 14.3 | 35t | 1 | 32t | 2001 |
| 1967 | Alexander, Kermit | 5 | 72 | 14.4 | 48 | 0 | 21t | 2001 |
| 1968 | Alexander, Kermit | 9 | 155 | 17.2 | 66t | 1 | 3 | 2002 |
| 1969 | Alexander, Kermit | 5 | 39 | 7.8 | 22 | 0 | <u>5</u> 15t | 2002 |
| 1909 | Johnson, Jimmy | 5 | <u> </u> | 3.6 | 18 | 0 | 15t | 2003 |
| 1970 | Taylor, Bruce | 3 | 70 | 23.3 | 70 | 0 | 46t/23t | 2004 |
| 1970 | Phillips, Mel | 3 | 49 | <u> </u> | 35t | | | 2003 |
| | | 3 | 49 42 | | <u> </u> | <u>1</u> 0 | 46t/23t | 2006 |
| | Nunley, Frank | 3 | 27 | 14.0 | | | 46t/23t | 2000 |
| 1071 | Taylor, Roosevelt | | | 9.0 | 19 | 0 | 46t/23t | 2007 |
| 1971 | Taylor, Bruce | 3 | 68 | 22.7 | 49 | 0 | 58t/29t | 2008 |
| | Johnson, Jimmy | 3 | 16 | 5.3 | 10 | 0 | 58t/29t | 2000 |
| 1070 | Taylor, Roosevelt | 3 | 13 | 4.3 | 13 | 0 | 58t/29t | - 0000 |
| 1972 | Johnson, Jimmy | 4 | 18 | 4.5 | 15 | 0 | 20t/7t | 2009 |
| 1973 | Taylor, Bruce | 6 | 30 | 5.0 | 22 | 0 | <u>4t/2t</u> | 2010 |
| 1974 | McGill, Ralph | 5 | 71 | 14.2 | 45 | 0 | <u>13t/6t</u> | |
| <u>1975</u> | Taylor, Bruce | 3 | 29 | 9.7 | 15 | 0 | <u>54t/26t</u> | |
| 1976 | Rhodes, Bruce | 3 | 42 | 14.0 | 30 | 0 | 43t/24t | <u>2011</u> |
| 1977 | Washington, Dave | 2 | 68 | 34.0 | 50 | 0 | <u>91t/37t</u> | |
| | Phillips, Mel | 2 | 23 | 11.5 | 23 | 0 | <u>91t/37t</u> | 2012 |
| <u>1978</u> | Crist, Chuck | 6 | 59 | 26.5 | 32 | 0 | <u>10t/9t</u> | <u>2013</u> |
| 1979 | Hicks, Dwight | 5 | 57 | 11.4 | 29 | 0 | <u>17t/8t</u> | <u>2014</u> |
| <u>1980</u> | Hicks, Dwight | 4 | 73 | 18.3 | 44 | 0 | <u>39t/17t</u> | <u>2015</u> |
| | Churchman, Ricky | 4 | 7 | 1.8 | 7 | 0 | <u>39t/17t</u> | |
| | | | | | | | | |

| Year | Player | No | Yds | Avq | Lg | TD | Rank |
|-------------|----------------------------------|--------------------|-----------------|--------------------|-------------------|----|---------------------------|
| 1981 | Hicks, Dwight | 9 | 239 | 26.6 | 72 | 1 | 3t/2t |
| 1982 | Hicks, Dwight | 3 | <u>5</u> | 1.7 | 3 | 0 | 21t/8t |
| 1983 | Wright, Eric | 7 | 164 | 23.4 | 60t | 2 | 6t/4t |
| 1984 | Turner, Keena | 4 | 51 | 12.8 | 21 | 0 | 33t/17t |
| 1304 | Lott. Ronnie | 4 | 26 | 6.5 | 15 | 0 | 33t/17t |
| 1985 | Lott, Ronnie | 6 | 68 | 11.3 | 25 | 0 | 10t/3t |
| 1986 | Lott, Ronnie | 10 | 134 | 13.4 | 57t | 1 | 1/1 |
| 1987 | Lott, Ronnie | 5 | 62 | 12.4 | 34 | 0 | 7t/4t |
| | Griffin. Don | 5 | 1 | 0.2 | 1 | 0 | 7t/4t |
| 1988 | McKyer, Tim | 7 | 11 | 1.6 | 7 | 0 | 6t/5 |
| 1989 | Lott. Ronnie | 5 | 34 | 6.8 | 28 | 0 | 17t/9t |
| 1990 | Waymer, Dave | 7 | 64 | 9.1 | 24 | 0 | 3t/2t |
| 1991 | Waymer, Dave | 4 | 77 | 19.3 | 42 | 0 | 23t/13t |
| 1992 | Griffin, Don | 5 | 4 | 0.8 | 2 | 0 | 15t/5t |
| 1993 | McGruder, Michael | 5 | 89 | 17.8 | 37 | 1 | 14t/6t |
| 1994 | Hanks, Merton | 7 | 93 | 13.3 | 38 | 0 | 4t/4t |
| 1995 | Drakeford, Tyronne | 5 | 54 | 10.8 | 37 | 0 | 15t/10t |
| | Hanks, Merton | 5 | 31 | 6.2 | 23 | 0 | 15t/10t |
| 1996 | Pope, Marquez | 6 | 98 | 16.3 | 55t | 1 | 4t/2t |
| 1997 | Hanks, Merton | 6 | 103 | 17.2 | 55t | 1 | <u>5t/3t</u> |
| 1998 | Walker, Darnell | 4 | 78 | 19.5 | 36 | 0 | 24t/11t |
| | Hanks, Merton | 4 | 37 | 9.3 | 37 | 0 | 24t/11t |
| | Bronson, Zack | 4 | 34 | 8.5 | 28 | 0 | 24t/11t |
| | McDonald, Tim | 4 | 22 | 5.5 | 18 | 0 | 24t/11t |
| <u>1999</u> | Schulters, Lance | 6 | 127 | 21.2 | 64t | 1 | <u>6t/3t</u> |
| 2000 | Bronson, Zack | 3 | 75 | 25.0 | 43 | 0 | 46t/21t |
| | Montgomery, Monty | | 68 | 22.7 | 46t | 1 | 46t/21t |
| 2001 | Bronson, Zack | 7 | 165 | 23.6 | <u>97t</u> | 2 | <u>7t/4t</u> |
| | Plummer, Ahmed | 7 | 45 | 6.4 | 24 | 0 | <u>7t/4t</u> |
| 2002 | Parrish, Tony | 7 | 204 | 29.1 | 60 | 0 | <u>3t/2t</u> |
| 2003 | Parrish, Tony | 9 | 202 | 22.4 | 49 | 0 | <u>1t/1t</u> |
| 2004 | Parrish, Tony | 4 | 64 | 16.0 | 26 | 0 | 21t/10t |
| 2005 | Spencer, Shawntae | 4 | 85 | 21.3 | <u>61t</u> | | <u>19t/9t</u> |
| 0000 | Adams, Mike | 4 | 36 | 9.0 | <u>40t</u> | | <u>19t/9t</u> |
| 2006 | Harris, Walt | 8 | 84 | 10.5 | 42 | 1 | <u>3t/1t</u> |
| 2007 | Clements, Nate | 4 | 74 | 18.5 | 62 | 0 | 23t/11t |
| 2008 | Harris, Walt | <u>4</u> 3 | <u>42</u> 25 | 10.5 | <u>23</u> 24 | 0 | 23t/11t |
| 2000 | Harris, Walt | 3 | | 8.3 | | 0 | <u>30t/13t</u> |
| 2009 | Spikes, Takeo Goldson, Dashon | <u> 3 </u> 4 | <u>14</u> 39 | <u>4.7</u> 9.8 | <u>13</u> 34 | | <u>30t/13t</u> 23t/14t |
| 2009 | Clements, Nate | 3 | <u> </u> | <u>9.0</u> 15.3 | <u>34</u> 39 | 0 | 31t/21t |
| 2010 | Spikes, Takeo | 3 | <u>40</u> 9 | 3.0 | <u> </u> | 0 | 31t/21t |
| | Spencer, Shawntae | 3 | 0 | 0.0 | 0 | 0 | 31t/21t |
| 2011 | Goldson, Dashon | 6 | 53 | 8.8 | 21 | 0 | 4t/2t |
| 2011 | Rogers, Carlos | 6 | 106 | 17.7 | 31t | 1 | 4t/2t |
| 2012 | Goldson, Dashon | 3 | 21 | 7.0 | 20 | 0 | 29t/17t |
| 2012 | Brock, Tramaine | 5 | 82 | 16.4 | <u>- 20</u> 41 | 1 | <u>5t/5t</u> |
| 2014 | Cox. Perrish | 5 | 12 | 2.4 | 10 | 0 | 3t/2t |
| 2015 | Brock. Tramaine | 2 | 26 | 13.0 | 26 | Ŏ | N/A |
| | Acker, Kenneth | ĩ | 0 | 0.0 | 0 | Ő | N/A |
| | , | | | | | | |

| | | | | ALL-PUR | POSEY | ARDS (SINC | E 1950) | | | | | | |
|---------------------|--------------------------------------|-------------------|-----------------------|-----------------|-----------------------|-----------------------|----------------|-----------------|-----------------|-------------------|-------------------|---------------|------------------------------|
| | | | Rush | | Rec | Off | | unt Ret | | ick Ret | | Def | Tot |
| Year 1950 | Player Perry, Joe | <u>No</u> 124 | <u>Yds</u> 647 | <u>No</u> 13 | <u>Yds</u> 69 | <u>Yds</u> 716 | <u>No</u> | <u>Yds</u> 0 | <u>No</u> 12 | <u>Yds</u> 223 | <u>Yds</u> 0 | Yds 0 | <u>Yds</u> 939 |
| 1950 | Perry, Joe | 124 | 677 | 13 | 167 | 844 | 0 | 0 | 12 | 32 | 0 | 0 | 876 |
| 1952 | McElhenny, Hugh | 98 | 684 | 26 | 367 | 1,051 | 20 | 284 | 20 | 284 | 680 | 0 | 1,731 |
| 1953 | McElhenny, Hugh | 112 | 503 | 30 | 474 | 977 | 15 | 104 | 15 | 368 | 472 | 0 | 1,449 |
| 1954 | Perry, Joe | 173 | 1,049 | 26 | 203 | 1,252 | 0 | 0 | 0 | 0 | 0 | 0 | 1,252 |
| <u>1955</u> 1956 | Wilson, Billy McElHenny, Hugh | <u> </u> | <u>0</u> 916 | <u>53</u> 16 | <u>831</u> 193 | <u>831</u> 1,109 | <u> </u> | 0 | <u> </u> | <u>0</u> 300 | <u>0</u> 338 | 0 | <u>831</u> 1,447 |
| 1957 | McElhenny, Hugh | 103 | 478 | 37 | 458 | 936 | 0 | 0 | 0 | 0 | 0 | 0 | 936 |
| 1958 | Perry, Joe | 125 | 758 | 23 | 218 | 976 | 0 | 0 | 0 | 0 | 0 | 0 | 976 |
| 1959 | Smith, J.D. | 207 | 1,036 | 13 | 133 | 1,169 | 0 | 0 | 0 | 0 | 0 | 0 | 1,169 |
| 1960 | Smith, J.D. | 174 | 780 | 36 | 181 | 961 | 0 | 0 | 0 | 0 | 0 | 0 | 961 |
| <u>1961</u> 1962 | Smith, J.D. Woodson, Abe | <u>167</u> 0 | <u>823</u> | <u>28</u> 0 | <u>343</u> 0 | <u> </u> | <u> </u> | <u>0</u> 179 | <u>0</u> 37 | <u>0</u> 1,157 | <u>0</u> 1,336 | 0 | <u>1,166</u> 1,336 |
| 1963 | Woodson, Abe | 0 | 0 | 0 | 0 | 0 | 13 | 95 | 29 | 935 | 1.030 | 0 | 1,030 |
| 1964 | Woodson, Abe | 0 | 0 | 0 | 0 | 0 | 22 | 133 | 32 | 880 | 1,013 | 0 | 1,013 |
| 1965 | Parks, Dave | 0 | 0 | 80 | 1,344 | 1,344 | 0 | 0 | 0 | 0 | 0 | 0 | 1,344 |
| 1966 | Alexander, Kermit | 0 | 0 | 0 | 0 | 0 | 30 | 198 | 37 | 984 | 1,182 | 0 | 1,182 |
| <u>1967</u> 1968 | Cunningham, Doug Willard, Ken | <u>0</u> 227 | <u> </u> | <u> </u> | <u>0</u> 232 | 0 1,199 | <u> </u> | <u>249</u> 0 | <u>31</u> 0 | <u>826</u> | <u>1,075</u> 0 | <u>0</u> 0 | <u>1,075</u> 1,199 |
| 1969 | Cunningham, Doug | 147 | <u> </u> | <u> </u> | 484 | 1,025 | 0 | 0 | 0 | 0 | 0 | 0 | 1,025 |
| 1970 | Washington, Gene | 0 | 0 | 53 | 1,100 | 1,100 | 0 | 0 | 0 | 0 | 0 | 0 | 1,100 |
| 1971 | Washington, Vic | 191 | 811 | 36 | 317 | 1,128 | 0 | 0 | 33 | 858 | 858 | 0 | 1,986 |
| 1972 | Washington, Vic | 141 | 468 | 43 | 393 | 861 | 0 | 0 | 27 | 771 | 771 | 0 | 1,632 |
| <u>1973</u> 1974 | McGill, Ralph Jackson, Wilbur | <u> </u> | <u> </u> | <u> </u> | <u>0</u> 190 | <u> </u> | <u>22</u> | <u>186</u> 0 | <u>17</u> 0 | <u> </u> | <u> </u> | 0 | <u>560</u> 895 |
| 1975 | Williams, Delvin | 117 | 631 | 34 | 370 | 1,001 | 0 | 0 | 0 | 0 | 0 | 0 | 1.001 |
| 1976 | Williams, Delvin | 248 | 1,203 | 27 | 283 | 1,486 | 0 | 0 | 0 | 0 | 0 | 0 | 1,486 |
| 1977 | Williams, Delvin | 268 | 931 | 20 | 179 | 1,110 | 0 | 0 | 0 | 0 | 0 | 0 | 1,110 |
| 1978 | Williams, Dave | 0 | 0 | 0 | 0 | 0 | 0 | 0 | 34 | 745 | 745 | 0 | 745 |
| <u>1979</u> 1980 | Hofer, Paul Cooper, Earl | <u>123</u> 171 | <u>615</u> 720 | <u>58</u> 83 | <u> </u> | <u>1,277</u> 1,287 | 0 | 0 | 0 | 0 | 0 | <u>0</u> 0 | <u>1,277</u> 1,287 |
| 1980 | Clark, Dwight | 3 | 32 | 85 | 1,105 | 1,137 | 0 | 0 | 0 | 0 | 0 | 0 | 1,137 |
| 1982 | Clark, Dwight | 0 | 0 | 60 | 913 | 913 | 0 | 0 | 0 | 0 | 0 | 0 | 913 |
| 1983 | Craig, Roger | 176 | 725 | 48 | 427 | 1,152 | 0 | 0 | 0 | 0 | 0 | 0 | 1,152 |
| 1984 | Tyler, Wendell | 246 | 1,262 | 28 | 230 | 1,492 | 0 | 0 | 0 | 0 | 0 | 0 | 1,492 |
| <u>1985</u> 1986 | Craig, Roger Rice, Jerry | <u>214</u> 10 | <u>1,050</u> 72 | <u>92</u> 86 | <u>1,016</u> 1,570 | <u>2,066</u> 1,642 | 0 | 0 | 0 | 0 | 0 | <u>0</u> 0 | <u>2,066</u> 1,642 |
| 1987 | Craig, Roger | 215 | 815 | 66 | 492 | 1,307 | 0 | 0 | 0 | 0 | 0 | 0 | 1,307 |
| 1988 | Craig, Roger | 310 | 1,502 | 76 | 534 | 2,036 | 0 | Ō | Ő | 0 | 0 | 0 | 2,036 |
| 1989 | Taylor, John | 1 | 6 | 60 | 1,077 | 1,083 | 36 | 417 | 2 | 51 | 468 | 0 | 1,551 |
| 1990 | Rice, Jerry | <u>2</u> 1 | 0 | 100 | 1,502 | <u>1,502</u> 1,208 | 0 | 0 | 0 | 0 | 0 | 0 | 1,502 |
| <u>1991</u> 1992 | Rice, Jerry Watters, Ricky | 206 | <u>2</u> 1,013 | <u>80</u> 43 | <u>1,206</u> 405 | 1,208 | 0 | 0 | 0 | 0 | 0 | 0 | <u>1,208</u> <u>1,418</u> |
| 1993 | Rice, Jerry | 3 | 69 | 98 | 1,503 | 1,410 | 0 | 0 | 0 | 0 | 0 | 0 | 1,572 |
| 1994 | Watters, Ricky | 239 | 877 | 66 | 719 | 1,596 | 0 | Ő | Ō | Ō | Ū | 0 | 1,596 |
| 1995 | Rice, Jerry | 5 | 36 | 122 | 1,848 | 1,884 | 0 | 0 | 0 | 0 | 0 | 0 | 1,884 |
| 1996 | Rice, Jerry | 11 | 77 | 108 | 1,254 | 1,331 | 0 | 0 | 0 | 0 | 0 | 0 | 1,331 |
| <u>1997</u> 1998 | Hearst, Garrison Hearst, Garrison | <u>234</u> 310 | <u>1,019</u> 1,570 | <u>21</u> 39 | <u>194</u> 535 | <u>1,213</u> 2,105 | 0 | 0 | 0 | 0 | 0 | <u>0</u> 0 | <u>1,213</u> 2,105 |
| 1999 | Garner, Charlie | 241 | 1,229 | 56 | 535 | 1,764 | 0 | 0 | 0 | 0 | 0 | 0 | 1,764 |
| 2000 | Garner, Charlie | 258 | 1,142 | 68 | 647 | 1,789 | 0 | 0 | 0 | 0 | 0 | 0 | 1,789 |
| 2001 | Hearst, Garrison | 252 | 1,206 | 41 | 347 | 1,553 | 0 | 0 | 0 | 0 | 0 | 0 | 1,553 |
| 2002 | Owens, Terrell | <u>7</u> 201 | <u>79</u> 1,024 | 100 | <u>1,300</u> 307 | <u>1,379</u> 1,331 | 0 | 0 | 0 | 0 | 0 | 0 | 1,379 |
| <u>2003</u> 2004 | Barlow, Kevan Barlow, Kevan | 201 | 1,024 822 | <u>35</u> 35 | <u> </u> | 1,331 | 0 | 0 | 0 | 0 | <u> </u> | <u>0</u> 0 | <u>1,331</u> 1,034 |
| 2004 | Hicks, Maurice | 59 | 308 | 3 | 12 | 320 | 0 | 0 | 34 | 689 | 689 | 0 | 1,009 |
| 2006 | Gore, Frank | 312 | 1,695 | 61 | 485 | 2,180 | 0 | 0 | 0 | 0 | 0 | 0 | 2,180 |
| 2007 | Gore, Frank | 260 | 1,102 | 53 | 436 | 1,538 | 0 | 0 | 0 | 0 | 0 | 0 | 1,538 |
| 2008 | Rossum, Allen | 220 | 1 100 | <u>1</u> | 4 | 1 526 | 15 | 223 | 47 | 1,259 | 1,482 | 0 | 1,487 |
| <u>2009</u> 2010 | Gore, Frank Ginn Jr., Ted | <u>229</u> 2 | <u>1,120</u> 11 | <u> </u> | <u>406</u> 163 | <u>1,526</u> 174 | <u>0</u> 24 | <u>0</u> 321 | <u>0</u> 47 | <u>0</u> 992 | <u>0</u> 1,313 | <u>0</u> 0 | <u>1,526</u> <u>1,487</u> |
| 2010 | Gore, Frank | 282 | 1,211 | 17 | 114 | 1,325 | 0 | 0 | 0 | 0 | 0 | 0 | 1,325 |
| 2012 | Gore, Frank | 258 | 1,214 | 28 | 234 | 1,448 | 0 | Ũ | Ũ | 0 | 0 | 0 | 1,448 |
| 2013 | Gore, Frank | 292 | 1,128 | 16 | 141 | 1,269 | 0 | 0 | 0 | 0 | 0 | 0 | 1,269 |
| 2014 | Gore, Frank | 255 | 1,106 | 11 | 111 | 1,217 | 0 | 0 | 0 | 0 | 0 | 0 | 1,217 |
| 2015 | Hyde, Carlos | 83 | 375 | 9 | 48 | 423 | 0 | 0 | 0 | 0 | 0 | 0 | 423 |

BEST PERFORMANCES VS. 49ERS

SCORING

Points

- 36 Gale Sayers, at Chi. (12/12/65) Touchdowns
 - 6 Gale Sayers, at Chi. (12/12/65)
- PATs
 - 8 Rafael Septien, at Dal. (10/12/80)
 - 8 Paige Cothren, vs. LA Rams (10/5/58)
- **PAT Attempts**
 - 8 Rafael Septien, at Dal. (10/12/80)
 - 8 Paige Cothren, vs. LA Rams (10/5/58)

Field Goals

- 6 Neil Rackers, at Arz. in Mexico City (10/2/05)
- 5 Morten Andersen, at Atl. (9/3/00)
- 5 Chris Jacke, at GB (10/14/96)
- 5 Morten Andersen, at NO (10/25/87)
- 5 Lou Michaels, at Bal. (9/25/66)

Field Goal Attempts

- 7 Morten Andersen, at NO (10/25/87)
- Long Field Goal
 - 59 Graham Gano, at Car. (11/6/11)
 - 59 Morten Andersen, at Atl. (12/24/95)
 - 56 Al Del Greco, at Hou. (10/27/96)
 - 55 John Kasay, at Car. (10/24/10)
 - 54 Josh Brown, at StL (1/3/10)
 - 54 Jan Stenerud, vs. KC (12/6/71)

RUSHING

Attempts

- 35 Clinton Portis, vs. Was. (12/18/04) Marcel Shipp, at Arz. (10/26/03)
- 32 Calvin Hill, at Dal. (11/10/74) Steven Jackson, at StL Rams (12/21/08)
- **Yards**
- 192 Erric Pegram, vs. Atl. (9/19/93), 27 att.
- 181 Willie Galimore, vs. Chi. (9/16/62), 22 att.
- 175 Barry Sanders, vs. Det. (12/23/96), 28 att.
- 174 Rudi Johnson, at Cin. (12/14/03), 21 att.
- 174 Leroy Kelly, vs. Cle. (11/3/68), 27 att.

Touchdowns

4 LaDainian Tomlinson, vs. SD (10/15/06) Gale Sayers, at Chi. (12/12/65) Rick Casares, vs. Chi. (10/28/56)

Long

84t Chester Taylor, vs. Min. (12/9/07)

PASSING

Attempts

- 65 Tom Brady, at NE (12/16/12)
- 61 Brett Favre, at GB (10/14/96) 60
- Richard Todd, at NYJ (9/21/80) 58 Glenn Foley, vs. NYJ (9/6/98)
- Jay Schroeder, at Was. (12/1/85) 58
- Completions

42 Richard Todd, at NYJ (9/21/80)

- Eli Manning, at NYG (10/11/15) 41
- 37 Matt Ryan, vs. Atl. (12/23/13)
- Tom Brady, at NE (12/16/12) 36
- Dieter Brock, at LA Rams (10/27/85) 35

Yards

- 484 Kurt Warner, at Arz. (11/25/07)
- 471 Brad Johnson, vs. Was. (12/26/99)
- 460 Don Meredith, vs. Dal. (11/10/63)
- Richard Todd, at NYJ (9/21/80) 447
- 444 Dan Fouts vs. SD (12/11/82)

Touchdowns

- 5 Donovan McNabb, at Phi. (9/18/05)
- 5 Kurt Warner, at StL (10/10/99)
- 5 Vince Ferragamo, at LA Rams (10/23/83)
- 5 Dan Fouts, vs. SD (12/11/82)

Interceptions

- 7 Steve DeBerg, at TB (9/7/86)
- 6 Steve Grogan, vs. NE (11/30/80)

Long

96t Tobin Rote to Billy Grimes, vs. GB (12/10/50)

Times Sacked

- 10 Phil Simms, vs. NYG (11/23/80)
- 10 James Harris, at LA Rams (10/11/76)
- 10 Bill Munson, vs. LA Rams (12/6/64)

RECEIVING

Receptions

- 17 Clark Gaines, at NYJ (9/21/80)
- Roy Helu Jr. at Was. (11/6/11) 14
- 12 Roddy White, vs. Atl. (12/23/13)
- 12 Reggie Wayne, at Ind. (11/1/09)
- Tim Hightower, at Ari. (9/13/09) 12
- 12 Cris Carter, vs. Min. (12/18/95)
- Michael Irvin, at Dal. (10/17/93) 12

Yards

- Don Beebe, at GB (10/14/96) 220
- 214 Harlon Hill, vs. Chi. (10/31/54)
- 213 Terrell Owens, at Dal. (11/23/08)
- 210 Roddy White, vs. Atl. (10/11/09)
- 202 Paul Flatley, vs. Min. (10/24/65) Touchdowns

- 4 Isaac Bruce, at StL (10/10/99)
- 4 Ahmad Rashad, at Min. (9/2/79)
- 4 Harlon Hill, vs. Chi. (10/31/54)

Long

96t Billy Grimes, vs. GB (12/10/50)

INTERCEPTIONS

Interceptions

101

Long

Sacks

Punts

Average

Returns

7

7

7

Yards

Long

184

Returns

Yards

208

101

Long

Long

3.0 13 Players

- 3 Bill Simpson, vs. LA Rams (11/20/77)
- 3 Gene Howard, at LA Rams (11/21/71)
- 3 Roy Winston, vs. Min. (10/25/64)
- 3 Jerry Richardson, at LAN (10/18/64)

107 Aaron Martin, at LA Rams (10/18/64)

Tom Pridemore, at Atl. (9/20/81)

SACKS

4.5 Kevin Greene, vs. LA Rams (12/18/88)

PUNTING

12 Wilbur Summers, vs. Det. (10/23/77)

12 Rusty Jackson, vs. LA Rams (11/21/76)

58.5 Reggie Roby, at Mia. (9/28/86) (min. 4 pts)

PUNT RETURNS

8 Rolland Lawrence, vs. Atl. (10/9/77)

7 Nate Burleson, at Sea. (12/6/09)

7 Alvin Pearman, at Jac. (12/18/05)

Robbie Martin, vs. Ind. (10/5/86)

Tom Watkins, at Det. (10/6/63)

90t Tom Watkins, at Det. (10/6/63)

9 Ahmad Merritt, vs. Chi. (9/7/03)

222 Leon Washington, vs. Sea. (12/12/10)

Ron Smith, at Chi. (11/19/72)

Percy Harvin, at Min. (9/27/09)

101 Mel Gray, vs. NO (9/21/86)

9 Eric Metcalf, vs. Atl. (9/29/96)

LeRoy Irvin, vs. LA Rams (10/25/81)

Roland Lawrence, vs. Atl. (10/23/76)

KICKOFF RETURNS

7 J.T. Smith. at Phy. (11/6/88)

90 Don Chandler, at GB (10/10/65)

Donald Doll, at Det. (10/8/50) 3 **Yards**

101t Tom Pridemore, at Atl. (9/20/81)

49ERS SINGLE-SEASON TEAM RECORDS

SCORING **Most Points Scored** 505 (1994, 16 games) 479 (1998, 16 games) 475 (1984, 16 games) **Highest Average** 31.6 (1994, 16 games) 31.0 (1953, 12 games) 30.6 (1987, 15 games) **Fewest Points Scored** 198 (1963, 14 games) 208 (1960, 12 games) 209 (1982, 9 games) 213 (1950, 12 games) **Lowest Average** 13.7 (2007, 16 games) 13.7 (1978, 16 games) 14.1 (1963, 14 games) TOUCHDOWNS **Most Scored** 66 (1994, 16 games) 61 (1998, 16 games) (1993, 16 games) 59 (1987, 16 games) **Fewest Scored** 21 (1960, 12 games) 23 (2005, 16 games) Most Allowed 54 (2004, 16 games) 54 (1979, 16 games) 53 (1999, 16 games) **Fewest Allowed** 23 (2011, 16 games) 23 (1971, 14 games) 24 (1984, 16 games) 24 (1982, 9 games) 24 (1951, 12 games) Most by Rushing 24 (1979, 16 games) (1955, 12 games) 23 (1956, 12 games) Most by Passing 36 (1999, 16 games) 29 (1980, 16 games) 28 (2005, 16 games) KICKING **Most Field Goals Made** 44 (2011, 16 games) 32 (2013, 16 games) 30 (1996, 16 games) 29 (2012, 16 games) (2008, 16 games) (2006, 16 games) (1997, 16 games) (1989, 16 games) **Most PATs Made** 60 (1994, 16 games) 59 (1993, 16 games) 56 (1984, 16 games)

| | RUSHING |
|--------------|--|
| Most | Attempts |
| | (1978, 16 games) |
| | (1976, 14 games) |
| 564 | (1977, 14 games) |
| | /ards Gained |
| | (1998, 16 games) |
| | (1988, 16 games) |
| | (1954, 12 games) |
| 5.7 | st Average |
| 5.2 | (1954, 12 games) (1998, 16 games) |
| 5.1 | (2012, 16 games) |
| | Touchdowns |
| 28 | (1954, 12 games) |
| | (1961, 14 games) |
| 26 | (1993, 16 games) |
| 26 | (1953, 12 games) |
| | PASSING |
| Most / | Attempts |
| 644 | |
| 602 | (1979, 16 games) (1980, 16 games) |
| 597 | (1980, 16 games) (2000, 16 games) |
| 583 583 | |
| | Completions |
| 432 | (1995, 16 games) |
| 366 | (2000, 16 games) |
| 363 | (2000, 16 games) (1980, 16 games) |
| 361 | (1979, 16 games) |
| 360 | (1990, 16 games) |
| Highe | st Completion Pct. |
| 70.3 | (1994, 16 games) |
| 70.2 | (1989, 16 games) (1993, 16 games) |
| 67.6 | (1993, 16 games) |
| 67.1 66.5 | (1995, 16 games) (1992, 16 games) |
| | (1992, 16 games) (ds Gained (Gross) |
| | (1995, 16 games) |
| | |
| 4,510 | (1989, 16 games) (1998, 16 games) |
| 4,480 | (1993, 16 games) |
| 4,400 | (2000, 16 games) |
| | Fouchdowns |
| 44 | (1987, 16 games) |
| 41 | (1998, 16 games) (1994, 16 games) |
| 37 | (1994, 16 games) |
| 35 35 | (1965, 14 games) (1989, 16 games) |
| | st Avg. Gain Per Att. |
| 9.49 | (1989, 16 games) |
| 8.84 | (1961, 14 games) |
| 8.55 | (1961, 14 games) (1993, 16 games) |
| TC | TAL NET YARDS |
| | /ards Gained |
| 6,800 | |
| 6.435 | (1993, 16 games) |
| | (1984, 16 games) |
| | (1989, 16 games) |
| 6,195 | (1992, 16 games) |

| | FIRST DOWNS |
|------------------------------------|--|
| Most I | First Downs |
| 381 | (1998, 16 games) |
| 372 | (1993, 16 games) |
| 362 | (1994, 16 games) (1987, 15 games) |
| 357 | (1987, 15 games) |
| 356 | (1984, 16 games) |
| | by Rushing |
| 141 | |
| 141 | (1988, 16 games) |
| 138 | (, 0 , |
| Most I | by Passing |
| | (1995, 16 games) |
| | (1998, 16 games) |
| | (1986, 16 games) |
| | by Penalty |
| 34 | (2014, 16 games) (1978, 16 games) |
| 34 | (1978, 16 games) (2011, 16 games) |
| 31 | (2011, 16 games) (1994, 16 games) |
| 30 | |
| | FUMBLES |
| | Opp. Fumbles Recovered |
| | (1978, 16 games) |
| | (1959, 12 games) |
| | (1981, 16 games) |
| | (1950, 12 games) |
| | NTERCEPTIONS |
| Most 1 | Fhrown |
| 36 | (1978, 16 games) |
| 29 | (1958, 12 games) |
| 28 | (1974, 14 games) |
| | (1955, 12 games) |
| | ntercepted |
| | (1986, 16 games) |
| | (1951, 12 games) |
| 27 | (1981, 16 games) |
| | PENALTIES |
| Most I | Penalties |
| 134 | (2000, 16 games) |
| | (1998, 16 games) |
| 120 | |
| | Yards Penalized |
| 1,156 | (1998, 16 games) (2000, 16 games) |
| 1,135 | (2000, 16 games) |
| 1,045 | (1999, 16 games) |
| OU/ | ARTERBACK SACKS |
| | Sacks Recorded |
| | (1976, 14 games) |
| 60 | (1985, 16 games) |
| | (1983, 16 games) |
| 54 | |
| | (1997, 16 games) |
| | (, 5) |
| Most \$ | Sacks Allowed |
| Most 9 55 | Sacks Allowed |
| Most \$ | Sacks Allowed (2008, 16 games) (2007, 16 games) |
| Most \$ 55 55 53 | Sacks Allowed (2008, 16 games) (2007, 16 games) (1998, 16 games) |
| Most \$ 55 53 Fewes | Sacks Allowed (2008, 16 games) (2007, 16 games) (1998, 16 games) tt Sacks Allowed |
| Most \$ 55 53 Fewes 20 | Sacks Allowed (2008, 16 games) (2007, 16 games) (1998, 16 games) t Sacks Allowed (1982, 9 games) |
| Most \$ 55 53 Fewes 20 | Sacks Allowed (2008, 16 games) (2007, 16 games) (1998, 16 games) tt Sacks Allowed (1982, 9 games) (2002, 16 games) |

Best Season, Win Percentage .938 - 1984**Best Season, Win Total** Won 15, Lost 1 - 1984 Worst Season, Win Percentage .125 - 1978, 1979, 2004 Longest Winning Streak 15 - 11/27/89 to 11/18/90 **Longest Winning Streak at Home** 19 - 12/23/96 to 10/3/99 **Longest Losing Streak at Home** 7 - 10/28/62 to 9/22/63 **Longest Winning Streak on Road** 18 - 11/27/88 to 12/30/90 **Longest Losing Streak on Road** 18 - 12/4/77 to 12/16/79 **Longest Losing Streak** 9 - 10/8/78 to 12/3/78 **Most Consecutive Wins to Start Season** 10 - 1990**Most Consecutive Wins to End Season** 9 - 1984 Most Consecutive Losses to Start Season 7 - 1979 **Most Consecutive Losses to End Season** 5 - 1963 **Total Shutouts by 49ers** 29 - Last at NYJ (9/30/12) **Most Shutouts in a Season** 3 - 2001**Most Consecutive Games Scored Points** 420 - 10/16/77 to 9/19/04 Largest Comeback Victory 38-35 (OT) victory vs. New Orleans at Candlestick Park, December 7, 1980 (came back from 35-7 deficit in 2nd qtr.)

49ERS SINGLE-GAME TEAM RECORDS

SCORING Most Points Scored 56 vs. Atl. (10/18/92) 55 at Det. (12/19/93) 52 vs. Chi. (12/23/91) 52 vs. Chi. (12/19/65) 51 vs. Min. (12/8/84) Most Points Allowed 61 at Chi. (12/12/65) 59 at Dal. (10/12/80) 56 vs. LAN (11/9/58) Most Points by Both Teams 83 49ers 41, Vikings 42 (at SF), 10/24/65 81 49ers 20, Bears 61 (at Chi.), 12/12/65 81 49ers 38. Saints 43 (at NO), 11/23/69 **Most Points Scored in 1st Quarter** 27 vs. GB (12/7/58) 21 (Several times) Last: vs. Min. (12/18/95) Most Points Allowed in 1st Quarter 24 at Chi. (10/29/06) **Most Points Scored in 2nd Quarter** 28 at Min. (9/8/83) 28 vs. LA Rams (10/28/51) 24 (Several times) Last: vs. Atl. (12/4/94) Most Points Allowed in 2nd Quarter 28 at Min. (9/29/63) 27 at NYG (10/14/79) Most Points Scored in 1st Half 42 vs. Atl. (10/18/92) 41 at Min. (9/8/83) 38 vs. LA Rams (10/28/51) Most Points Allowed in 1st Half 41 at Chi. (10/29/06) 38 at Dal. (10/12/80) Most Points Scored in 3rd Quarter 21 vs. Arz. (1/2/11) 21 at NO (9/4/88) 21 at StL (9/18/83) 21 vs. Hou. (12/13/81) 21 vs. NO (10/21/73) Most Points Allowed in 3rd Quarter 24 vs. StL (10/6/74) 21 (Several times) Last: at Ten. (11/27/05) Most Points Scored in 4th Quarter 28 vs. Chi. (12/22/91) 28 at Phi. (9/24/89) 28 at LA Rams (10/23/83) Most Points Allowed in 4th Quarter 28 at StL (12/30/02) 24 at NE (12/16/12) 23 vs. Phi. (10/12/08) Most Points Scored in 2nd Half 35 vs. Atl. (9/15/85) 31 at LA Rams (10/23/83) 30 vs. NO (10/21/73) Most Points Allowed in 2nd Half 36 at NO (11/23/69) 35 at Jac. (9/12/99) **Most Decisive Victory** 49 49ers 49 at Lions 0, 10/1/61 **Most Decisive Loss**

45 Cowboys 59 vs. 49ers 14, 10/12/80

```
TOUCHDOWNS
Most Scored
   8 vs. Atl. (10/18/92)
    7 vs. Arz. (12/7/03)
    7
      at Det. (12/19/93)
      vs. Chi. (12/23/91)
    7
      vs. LA Rams (12/27/87)
    7
      at Atl. (10/29/72)
    7
    7
      vs. Chi. (9/19/65))
   7
      at Det. (10/1/61)
    7
      vs. GB (12/7/58)
    7 vs. Dal. Texans (10/26/52)
Most Allowed
    9 at Chi. (12/12/65)
    8 at Dal. (10/12/80)
    8 at LA Rams (11/9/58)
Most Scored by Rushing
    6 at Det. (10/1/61)
Most Allowed by Rushing
   5 at Chi. (12/12/65)
    5 vs. Chi. (10/28/56)
    5 vs. Cle. (10/2/55)
Most Scored by Passing
    6 at Atl. (10/14/90)
Most Allowed by Passing
    5 (6 times) Last: at Phi. (9/18/05)
                 KICKING
Most Field Goals Made
```

6 vs. Atl. (9/29/96) 6 at NO (10/16/83) Most Field Goals Allowed 6 vs. Arz. (10/2/05), Mex. City

NET YARDS

Most Yards Gained

- 621 vs. Buf. (10/7/12) (311 rush, 310 pass) 598 vs. Buf. (9/13/92) (159 rush, 439 pass) 597 vs. Bal. (12/13/53) (252 rush, 345 pass) 590 vs. Atl. (10/18/92) (191 rush, 399 pass) Most Yards Allowed 584 at Chi. (12/12/65) (183 rush, 401 pass) 583 at Phi. (9/18/05) (140 rush, 443 pass) 577 vs. LA Rams (11/9/58) (324 rush, 253 pass) **Fewest Yards Gained** 61 at Det. (10/6/63) (71 rush, -10 pass) 81 vs. GB (12/10/60) (71 rush, 10 pass) 88 vs. LA Rams (11/21/76) (70 rush, 18 pass) **Fewest Yards Allowed** 44 vs. Atl. (10/23/76) (83 rush, -39 pass) 65 at Det. (10/12/52) (40 rush, 25 pass)
 - 82 vs. NO (10/21/73) (97 rush, -15 pass)

FIRST DOWNS Most First Downs 36 vs. Ind. (10/18/98) 33 vs. Hou. (11/8/87) 32 vs. LA Rams (11/20/94) **Most First Downs Allowed** 32 at NE (12/16/12) 32 at StL (9/17/00) **Fewest First Downs** 3 vs. Bal. (11/22/59) 5 at Bal. (10/13/63) **Fewest First Downs Allowed** 2 vs. NO (10/21/73) 4 at Det. (10/12/52) Most by Rushing 21 vs. Det. (12/14/98) 20 at Min. (10/15/61) Fewest by Rushing 0 at Min. (12/14/69) 0 at Bal. (10/13/63) Most Allowed by Rushing 19 at GB (10/11/59) Fewest Allowed by Rushing 0 (8 times) Last: at StL (9/26/13) Most by Passing 24 at Cin. (12/5/99) 24 at Atl. (10/14/90) Most Allowed by Passing 25 at NYJ (9/21/80) 23 vs. Dal. (11/10/63) Fewest by Passing 1 (6 times) Last: vs. TB (10/30/05) Fewest Allowed by Passing 0 vs. N0 (10/21/73) 0 vs. LA Rams (10/10/71) Most by Penalty 8 at NO (10/11/98) Most Allowed by Penalty 8 vs. 0ak. (10/8/00)

RUSHING

Most Attempts 59 at Min. (12/4/77) 56 vs. Det. (10/25/63) 56 at GB (Milw.) (10/10/54) 56 vs. Bal. (10/29/50) Most Attempts Allowed 62 at Chi. (11/19/50) 59 at Dal. (10/12/80) **Fewest Attempts** 10 at GB (11/22/09) **Most Yards Gained** 355 vs. SD (12/20/14) 328 vs. Det. (12/14/98) 324 at Min. (10/15/61) **Most Yards Allowed** 324 at LA Rams (11/9/58) **Fewest Yards Gained** 5 vs. Hou. (12/7/75) 12 at Min. (12/14/69) **Fewest Yards Allowed** 7 at Arz. (10/29/12) 7 at NO (10/1/72)

49ERS SINGLE-GAME TEAM RECORDS

PASSING Most Attempts 63 vs. Phi. (11/25/02) 60 at Was. (12/17/86) 57 vs. Arz. (10/10/04) 57 at Atl. (10/6/85)

Most Attempts Allowed 65 at NE (12/16/12) 61 at GB (10/14/96) 60 at NYJ (9/21/80) 58 vs. NYJ (9/6/98) 58 at Mia. (9/28/86) 58 at Was. (12/1/85) **Fewest Attempts** 8 vs. NO (11/27/77) 8 vs. Min. (11/29/76) 12 at Atl. (11/6/77) 12 at GB (9/12/76) 12 vs. LAN (10//28/51) **Fewest Attempts Allowed** 4 vs. NO (10/15/78) 6 at NYG (10/16/77) 7 at NO (11/13/77) **Most Completions** 38 vs. Arz. (10/10/04) 37 at Atl. (10/6/85) 36 at Dal. (12/8/02) 36 vs. Phi. (11/25/02) 36 vs. Chi. (12/17/00) Most Completions Allowed 42 at NYJ (11/21/80) 37 vs. Atl. (12/23/13) 36 at NE (12/16/12) 35 at Arz. (11/25/07) 35 at LA Rams (10/27/85) 35 at Mia. (9/28/86) **Fewest Completions** 1 at Chi. (11/13/05) 3 vs. Min. (11/29/76) 4 vs. Pit. (9/19/77) **Fewest Completions Allowed** 2 vs. NO (10/15/78) 2 at NYG (10/16/77) 2 vs. LA Rams (10/10/71) Most Yards Gained (gross) 488 at LA Rams (11/29/93) 476 at Atl. (10/14/90) 458 at LA Rams (12/11/89) Most Yards Allowed (gross) 486 at Arz. (11/25/07) 471 vs. Was. (12/26/99) 460 vs. Dal. (11/10/63) **Fewest Yards Gained (gross)** 28 at Chi. (11/13/05) 32 vs. Min. (11/29/76) 33 at LAN (11/4/51) 34 vs. GB (12/10/60) **Fewest Yards Allowed (gross)** 13 vs. Chi. (9/16/62) 13 vs. LA Rams (10/10/71) 17 vs. NO (10/21/73)

31 vs. NO (10/15/78)

PENALTIES

Most Penalties 22 at Buf. (10/4/98) 16 at Atl. (1/3/00) 15 at Det. (10/16/11) 15 vs. Car. (12/8/96) 15 at Was. (11/17/86) **Most Penalties by Opponent** 17 at Atl. (11/5/78) **Fewest Penalties** 0 (3 times) Last: at NO (1/6/02) **Fewest Penalties by Opponent** 0 (5 times) Last: at Bal. (10/26/69) **Most Yards Penalized** 178 at Buf. (10/4/98) 177 at LA Rams (9/18/94) 168 at StL (10/24/71) Most Yards Opponent Penalized 165 at Min. (10/13/66) 136 at LA Rams (10/8/78) 135 vs. StL (11/14/10) 133 vs. Cin. (10/1/78) **Fewest Yards Penalized** 0 (3 times) Last: at NO (1/6/02) **Fewest Yards Opponent Penalized** 0 (5 times) Last: at Bal. (10/26/69)

FUMBLES

Most Committed 10 at Det. (12/17/78) Most Lost 6 at Min. (10/15/61) 6 at Cle. (11/12/50) Most Committed by Opponent 8 vs. Min. (10/24/65) 8 at NYG (12/1/57)

Most Lost by Opponent 6 at NYG (12/1/57)

INTERCEPTIONS

Most Intercepted

- 7 at TB (9/7/86)
- 6 vs. NO (9/14/97)
- 6 vs. NE (11/30/80)
- 6 at Chi. (10/17/54)
- 6 vs. LA Rams (10/28/51)

Most Thrown

- 7 at LA Rams (10/18/64)
- 6 vs. Bal. (12/5/59)

6 at Det. (11/4/73)

- Most Interception Yards
- 171 vs. StL (11/26/95)
- 163 at GB (10/26/86)
- Most Interception Yards By Opponent
- 314 at LA Rams (10/18/64)
- 147 vs. Was. (12/18/04)

TURNOVERS

- Most Forced by Defense
 - 9 at Oak. (12/20/70), 4 FRs, 5 INTs
 - 8 vs. NO (9/14/97), 2 FRs, 6 INTs 8 vs. Cin. (10/1/78), 3 FRs, 5 INTs
- 8 at Chi. (10/17/54), 2 FRs, 6 INTs
- Most Committed
- - 10 at Dal. (10/12/80), 5 FRs, 5 INTs 9 at Cle. (11/12/50), 6 FRs, 3 INTs

PUNTS

Most Punts 11 vs. LA Rams (11/21/76) 11 at Chi. (10/17/54) Most Punts by Opponent 12 vs. Det. (10/23/77) 12 vs. LA Rams (11/21/76) Fewest Punts 0 (7 times) Last at Det. (12/19/93) **Fewest Punts by Opponent** 0 (2 times) Last: at NO (10/20/02) **PUNT RETURNS** Most Punt Returns 9 vs. NO (10/17/76) 9 at Atl. (10/29/72) 8 (6 times) Last: vs. StL (11/21/82) Most Punt Returns by Opponent 9 at Det. (10/6/63)

- 9 vs. Atl. (10/9/77)
- Most Punt Return Yards
- 146 vs. Phi. (9/27/59)
- 141 vs. NO (10/17/76)
- 137 vs. LAN (1/2/83)
- Most Punt Return Yards by Opponent 231 at Det. (10/6/63)
- 166 vs. LA Rams (10/25/81)

KICKOFF RETURNS

Most Kickoff Returns 10 vs. SD (10/15/06) 9 (6 times): Last vs. Phi. (10/12/08) Most Kickoff Returns by Opponent 10 vs. Atl. (9/29/96) 9 (6 times) Last vs. Chi. (9/7/03) Most Kickoff Return Yards 256 at Det. (11/14/54) 248 at Det. (9/23/62) Most Kickoff Return Yards by Opponent 260 at Dal. (11/11/65) 233 vs. N0 (9/21/86)

SACKS

Most Sacks Made 10 vs. NYG (11/23/80) 10 at LA Rams (10/11/76) 10 vs. LA Rams (12/6/64) Most Sacks Allowed 9 at Bal. (11/24/11) 9 at GB (11/1/98) 9 vs. LA Rams (12/18/88)

ALL-TIME TEAM HIGHS AND LOWS

| | 49ERS HIGH | <u>S</u> | <u>CATEGORY</u> | | 49ERS LOWS | |
|---|--|--|---|--|--|--|
| 56 | vs. Atl. | 10/18/92 | POINTS | 0 | (13 times) last vs. TB | 11/21/10 |
| 8 | vs. Atl. | 10/18/92 | TOUCHDOWNS | 0 | last vs. GB | 10/4/15 |
| 6 | at Det. | 10/1/61 | RUSHING TOUCHDOWNS | 0 | last vs. GB | 10/4/15 |
| 6 | at Atl. | 10/14/90 | PASSING TOUCHDOWNS | 0 | last vs. GB | 10/4/15 |
| 6 | last vs. Arz. | 11/20/11 | FIELD GOALS ATTEMPTED | 0 | last at Arz. | 9/27/15 |
| 6 | last vs. Atl. | 9/29/96 | FIELD GOALS MADE | 0 | last at Arz. | 9/27/15 |
| 36 | vs. Ind. | 10/18/98 | TOTAL FIRST DOWNS | 3 | vs. Bal. | 11/22/59 |
| 21 | vs. Det. | 12/14/98 | RUSHING FIRST DOWNS | 0 | last at Min. | 12/14/69 |
| 24 | (2 times) last at Cin. | 12/5/99 | PASSING FIRST DOWNS | 1 | (6 times) last vs. TB | 10/30/05 |
| 621 | vs. Buf. | 10/7/12 | TOTAL NET YARDS | 61 | at Det. | 10/6/63 |
| 59 | at Min. | 12/4/77 | RUSHING ATTEMPTS | 10 | at GB | 11/22/09 |
| 355 | vs. SD | 12/20/14 | NET RUSHING YARDS | 5 | vs. Hou. | 12/7/75 |
| 475 | at LA Rams | 11/29/93 | NET YARDS PASSING | 10 | at Det. | 10/6/63 |
| 9 | (3 times) last at GB | 11/1/98 | QB SACKS ALLOWED | 0 | last at StL | 10/13/14 |
| 488 | at LA Rams | 11/29/93 | GROSS YARDS PASSING | 28 | at Chi. | 11/13/05 |
| 63 | vs. Phi. | 11/25/02 | PASS ATTEMPTS | 8 | (2 times) last vs. NO | 11/27/77 |
| 38 | vs. Arz. | 10/10/04 | PASS COMPLETIONS | 1 | at Chi. | 11/13/05 |
| 7 | at LA Rams | 10/18/64 | INTERCEPTIONS THROWN | 0 | last at NYG | 10/11/15 |
| 9 | at Oak. | 12/20/70 | TOTAL TAKEAWAYS | 0 | last vs. GB | 10/4/15 |
| 10 | at Det. | 12/17/78 | FUMBLES BY | 0 | last vs. Arz. | 12/28/14 |
| 6 | at Min. | 10/15/61 | FUMBLES LOST | 0 | last at NYG | 10/11/15 |
| 11 | (2 times) last vs. LAN | 11/21/76 | PUNTS | 0 | (7 times) last at Det. | 12/19/93 |
| 61.0 | at Cle. | 9/13/93 | PUNTING AVERAGE | 0 | (7 times) last at Det. | 12/19/93 |
| 22 | at Buf. | 10/4/98 | PENALTIES | 0 | (3 times) last at NO | 1/6/02 |
| 178 | at Buf. | 10/4/98 | YARDS PENALIZED | 0 | (3 times) last at NO | 1/6/02 |
| | | | | | | |
| | | | | | | |
| | OPPONENT'S HIG | | CATEGORY | | OPPONENT'S LOWS | _ |
| 61 | at Chi. | 12/12/65 | POINTS | 0 | (29 times) last at NYJ | 9/30/12 |
| 9 | at Chi. at Chi. | 12/12/65 12/12/65 | POINTS TOUCHDOWNS | 0 0 | (29 times) last at NYJ (91 times) last at Was. | 9/30/12 11/25/13 |
| | at Chi. | 12/12/65 12/12/65 12/12/65 | POINTS | | (29 times) last at NYJ | 9/30/12 |
| 9 | at Chi. at Chi. (3 times) last at Chi. (6 times) last at Phi. | 12/12/65 12/12/65 12/12/65 9/18/05 | POINTS TOUCHDOWNS RUSHING TOUCHDOWNS PASSING TOUCHDOWNS | 0 | (29 times) last at NYJ (91 times) last at Was. last at NYG last vs. Min. | 9/30/12 11/25/13 10/11/15 9/14/15 |
| 9 5 5 7 | at Chi. at Chi. (3 times) last at Chi. (6 times) last at Phi. vs. NO | 12/12/65 12/12/65 12/12/65 9/18/05 10/25/87 | POINTS TOUCHDOWNS RUSHING TOUCHDOWNS PASSING TOUCHDOWNS FIELD GOALS ATTEMPTED | 0 0 0 0 | (29 times) last at NYJ (91 times) last at Was. last at NYG last vs. Min. last at Pit. | 9/30/12 11/25/13 10/11/15 9/14/15 <u>9/20/15</u> |
| 9 5 7 6 | at Chi. at Chi. (3 times) last at Chi. (6 times) last at Phi. vs. NO at Arz. | 12/12/65 12/12/65 12/12/65 9/18/05 10/25/87 10/2/05 | POINTS TOUCHDOWNS RUSHING TOUCHDOWNS PASSING TOUCHDOWNS | 0 0 0 0 | (29 times) last at NYJ (91 times) last at Was. last at NYG last vs. Min. | 9/30/12 11/25/13 10/11/15 9/14/15 |
| 9 5 5 7 | at Chi. at Chi. (3 times) last at Chi. (6 times) last at Phi. <u>vs. NO</u> at Arz. at StL | 12/12/65 12/12/65 12/12/65 9/18/05 10/25/87 | POINTS TOUCHDOWNS RUSHING TOUCHDOWNS PASSING TOUCHDOWNS FIELD GOALS ATTEMPTED | 0 0 0 0 | (29 times) last at NYJ (91 times) last at Was. last at NYG last vs. Min. <u>last at Pit.</u> last at Pit. vs. NO | 9/30/12 11/25/13 10/11/15 9/14/15 <u>9/20/15</u> |
| 9 5 7 6 32 19 | at Chi. at Chi. (3 times) last at Chi. (6 times) last at Phi. vs. NO at Arz. at StL at GB | 12/12/65 12/12/65 9/18/05 10/25/87 10/2/05 9/17/00 10/11/59 | POINTS TOUCHDOWNS RUSHING TOUCHDOWNS PASSING TOUCHDOWNS FIELD GOALS ATTEMPTED FIELD GOALS MADE | 0 0 0 0 | (29 times) last at NYJ (91 times) last at Was. last at NYG last vs. Min. last at Pit. last at Pit. vs. NO (8 times) last at StL | 9/30/12 11/25/13 10/11/15 9/14/15 9/20/15 9/20/15 10/21/73 9/26/13 |
| 9 5 7 6 32 | at Chi. at Chi. (3 times) last at Chi. (6 times) last at Phi. vs. NO at Arz. at Arz. at StL at GB at NYJ | 12/12/65 12/12/65 9/18/05 <u>10/25/87</u> 10/2/05 9/17/00 10/11/59 9/21/80 | POINTS TOUCHDOWNS RUSHING TOUCHDOWNS PASSING TOUCHDOWNS FIELD GOALS ATTEMPTED FIELD GOALS MADE TOTAL FIRST DOWNS | 0 0 0 0 2 0 0 0 | (29 times) last at NYJ (91 times) last at Was. last at NYG last vs. Min. <u>last at Pit.</u> last at Pit. vs. NO | 9/30/12 11/25/13 10/11/15 9/14/15 9/20/15 9/20/15 10/21/73 9/26/13 10/21/73 |
| 9 5 7 6 32 19 | at Chi. at Chi. (3 times) last at Chi. (6 times) last at Phi. vs. NO at Arz. at StL at GB | 12/12/65 12/12/65 9/18/05 10/25/87 10/2/05 9/17/00 10/11/59 9/21/80 12/12/65 | POINTS TOUCHDOWNS RUSHING TOUCHDOWNS PASSING TOUCHDOWNS FIELD GOALS ATTEMPTED FIELD GOALS MADE TOTAL FIRST DOWNS RUSHING FIRST DOWNS | 0 0 0 2 0 0 44 | (29 times) last at NYJ (91 times) last at Was. last at NYG last vs. Min. <u>last at Pit.</u> last at Pit. vs. NO (8 times) last at StL (2 times) last vs. NO vs. Atl. | 9/30/12 11/25/13 10/11/15 9/14/15 9/20/15 9/20/15 10/21/73 9/26/13 10/21/73 10/21/73 |
| 9 5 7 6 32 19 25 <u>584</u> 62 | at Chi. at Chi. (3 times) last at Chi. (6 times) last at Phi. vs. NO at Arz. at Arz. at StL at GB at NYJ at Chi. vs. Chi. | 12/12/65 12/12/65 9/18/05 <u>10/25/87</u> 10/2/05 9/17/00 10/11/59 9/21/80 <u>12/12/65</u> 9/24/50 | POINTS TOUCHDOWNS RUSHING TOUCHDOWNS PASSING TOUCHDOWNS FIELD GOALS ATTEMPTED FIELD GOALS MADE TOTAL FIRST DOWNS RUSHING FIRST DOWNS PASSING FIRST DOWNS TOTAL NET YARDS RUSHING ATTEMPTS | 0 0 0 2 0 0 44 8 | (29 times) last at NYJ (91 times) last at Was. last at NYG last vs. Min. <u>last at Pit.</u> last at Pit. vs. NO (8 times) last at StL (2 times) last vs. NO | 9/30/12 11/25/13 10/11/15 9/14/15 9/20/15 9/20/15 10/21/73 9/26/13 10/21/73 10/23/76 11/2/03 |
| 9 5 7 6 32 19 25 584 62 324 | at Chi. at Chi. (3 times) last at Chi. (6 times) last at Phi. vs. NO at Arz. at StL at GB at NYJ at Chi. vs. Chi. at LA Rams | 12/12/65 12/12/65 9/18/05 <u>10/25/87</u> 10/2/05 9/17/00 10/11/59 9/21/80 <u>12/12/65</u> 9/24/50 11/9/58 | POINTS TOUCHDOWNS RUSHING TOUCHDOWNS PASSING TOUCHDOWNS FIELD GOALS ATTEMPTED FIELD GOALS MADE TOTAL FIRST DOWNS RUSHING FIRST DOWNS PASSING FIRST DOWNS TOTAL NET YARDS RUSHING ATTEMPTS NET RUSHING YARDS | 0 0 0 2 0 0 44 8 7 | (29 times) last at NYJ (91 times) last at Was. last at NYG last vs. Min. last at Pit. last at Pit. vs. NO (8 times) last at StL (2 times) last vs. NO vs. Atl. vs. StL (2 times) last at Arz. | 9/30/12 11/25/13 10/11/15 9/14/15 9/20/15 10/21/73 9/26/13 10/21/73 10/23/76 11/2/03 10/29/12 |
| 9 5 7 6 32 19 25 584 62 324 456 | at Chi. at Chi. (3 times) last at Chi. (6 times) last at Phi. vs. NO at Arz. at Arz. at StL at GB at NYJ at Chi. vs. Chi. | 12/12/65 12/12/65 9/18/05 <u>10/25/87</u> 10/2/05 9/17/00 10/11/59 9/21/80 <u>12/12/65</u> 9/24/50 | POINTS TOUCHDOWNS RUSHING TOUCHDOWNS PASSING TOUCHDOWNS FIELD GOALS ATTEMPTED FIELD GOALS MADE TOTAL FIRST DOWNS RUSHING FIRST DOWNS PASSING FIRST DOWNS TOTAL NET YARDS RUSHING ATTEMPTS NET RUSHING YARDS NET YARDS PASSING | 0 0 0 2 0 0 44 8 | (29 times) last at NYJ (91 times) last at Was. last at NYG last vs. Min. last at Pit. last at Pit. vs. NO (8 times) last at StL (2 times) last vs. NO vs. Atl. vs. StL (2 times) last at Arz. vs. Atl. | 9/30/12 11/25/13 10/11/15 9/14/15 9/20/15 9/20/15 10/21/73 9/26/13 10/21/73 10/23/76 11/2/03 10/29/12 10/23/76 |
| 9 5 7 6 32 19 25 584 62 324 456 10 | at Chi. at Chi. (3 times) last at Chi. (6 times) last at Phi. vs. NO at Arz. at StL at GB at NYJ at Chi. vs. Chi. at LA Rams | 12/12/65 12/12/65 9/18/05 10/25/87 10/2/05 9/17/00 10/11/59 9/21/80 12/12/65 9/24/50 11/9/58 11/25/07 11/23/80 | POINTS TOUCHDOWNS RUSHING TOUCHDOWNS PASSING TOUCHDOWNS FIELD GOALS ATTEMPTED FIELD GOALS MADE TOTAL FIRST DOWNS RUSHING FIRST DOWNS PASSING FIRST DOWNS TOTAL NET YARDS RUSHING ATTEMPTS NET RUSHING YARDS | 0 0 0 2 0 0 44 8 7 -39 0 | (29 times) last at NYJ (91 times) last at Was. last at NYG last vs. Min. last at Pit. last at Pit. vs. NO (8 times) last at StL (2 times) last vs. NO vs. Atl. vs. StL (2 times) last at Arz. | 9/30/12 11/25/13 10/11/15 9/14/15 9/20/15 10/21/73 9/26/13 10/21/73 10/23/76 11/2/03 10/29/12 |
| 9 5 7 6 32 19 25 584 62 324 456 10 486 | at Chi. at Chi. (3 times) last at Chi. (6 times) last at Phi. vs. NO at Arz. at StL at GB at NYJ at Chi. vs. Chi. at LA Rams at Arz. (3 times) last vs. NYG at Arz. | 12/12/65 12/12/65 9/18/05 <u>10/25/87</u> 10/2/05 9/17/00 10/11/59 9/21/80 <u>12/12/65</u> 9/24/50 11/9/58 11/25/07 11/23/80 11/25/07 | POINTS TOUCHDOWNS RUSHING TOUCHDOWNS PASSING TOUCHDOWNS PASSING TOUCHDOWNS FIELD GOALS ATTEMPTED FIELD GOALS MADE TOTAL FIRST DOWNS RUSHING FIRST DOWNS PASSING FIRST DOWNS TOTAL NET YARDS RUSHING ATTEMPTS NET RUSHING YARDS NET YARDS PASSING QB SACKS ALLOWED GROSS YARDS PASSING | 0 0 0 2 0 0 44 7 -39 | (29 times) last at NYJ (91 times) last at Was. last at NYG last vs. Min. last at Pit. last at Pit. vs. NO (8 times) last at StL (2 times) last vs. NO vs. Atl. vs. StL (2 times) last at Arz. vs. Atl. last at NYG (2 times) last vs. LAN | 9/30/12 11/25/13 10/11/15 9/14/15 9/20/15 9/20/15 10/21/73 9/26/13 10/21/73 10/23/76 11/2/03 10/29/12 10/23/76 10/11/15 10/10/71 |
| 9 5 7 6 32 19 25 584 62 324 456 10 | at Chi. at Chi. (3 times) last at Chi. (6 times) last at Phi. vs. NO at Arz. at StL at GB at NYJ at Chi. vs. Chi. at LA Rams at Arz. (3 times) last vs. NYG | 12/12/65 12/12/65 9/18/05 10/25/87 10/2/05 9/17/00 10/11/59 9/21/80 12/12/65 9/24/50 11/9/58 11/25/07 11/23/80 11/25/07 12/16/12 | POINTS TOUCHDOWNS RUSHING TOUCHDOWNS PASSING TOUCHDOWNS PASSING TOUCHDOWNS FIELD GOALS ATTEMPTED FIELD GOALS MADE TOTAL FIRST DOWNS RUSHING FIRST DOWNS PASSING FIRST DOWNS TOTAL NET YARDS RUSHING ATTEMPTS NET RUSHING YARDS NET YARDS PASSING QB SACKS ALLOWED GROSS YARDS PASSING PASS ATTEMPTS | 0 0 0 2 0 0 44 8 7 -39 0 | (29 times) last at NYJ (91 times) last at Was. last at NYG last vs. Min. last at Pit. last at Pit. vs. NO (8 times) last at StL (2 times) last vs. NO vs. Atl. (2 times) last at Arz. vs. StL (2 times) last at Arz. vs. Atl. last at NYG (2 times) last vs. LAN vs. NO | 9/30/12 11/25/13 10/11/15 9/14/15 9/20/15 9/20/15 10/21/73 9/26/13 10/23/76 11/2/03 10/23/76 10/23/76 10/11/15 10/10/71 10/15/78 |
| $9 \\ 5 \\ 5 \\ 7 \\ 6 \\ 32 \\ 19 \\ 25 \\ 584 \\ 62 \\ 324 \\ 456 \\ 10 \\ 486 \\ 65 \\ 42 \\ $ | at Chi. at Chi. (3 times) last at Chi. (6 times) last at Phi. vs. NO at Arz. at StL at GB at NYJ at Chi. vs. Chi. at LA Rams at Arz. (3 times) last vs. NYG at Arz. at NE vs. NYJ | 12/12/65 12/12/65 9/18/05 10/25/87 10/2/05 9/17/00 10/11/59 9/21/80 12/12/65 9/24/50 11/9/58 11/25/07 11/23/80 11/25/07 12/16/12 9/21/80 | POINTS TOUCHDOWNS RUSHING TOUCHDOWNS PASSING TOUCHDOWNS PASSING TOUCHDOWNS FIELD GOALS ATTEMPTED FIELD GOALS MADE TOTAL FIRST DOWNS RUSHING FIRST DOWNS PASSING FIRST DOWNS TOTAL NET YARDS RUSHING ATTEMPTS NET RUSHING YARDS NET YARDS PASSING QB SACKS ALLOWED GROSS YARDS PASSING PASS ATTEMPTS PASS COMPLETIONS | $\begin{array}{c} 0 \\ 0 \\ 0 \\ 0 \\ 2 \\ 0 \\ 0 \\ 2 \\ 0 \\ 0 \\$ | (29 times) last at NYJ (91 times) last at Was. last at NYG last vs. Min. last at Pit. last at Pit. vs. NO (8 times) last at StL (2 times) last vs. NO vs. Atl. vs. StL (2 times) last at Arz. vs. Atl. last at NYG (2 times) last vs. LAN vs. NO (3x) vs. NO | 9/30/12 11/25/13 10/11/15 9/14/15 9/20/15 9/20/15 10/21/73 9/26/13 10/21/73 10/23/76 11/2/03 10/29/12 10/23/76 10/11/15 10/10/71 10/15/78 10/15/78 |
| $9 \\ 5 \\ 5 \\ 7 \\ 6 \\ 32 \\ 19 \\ 25 \\ 584 \\ 62 \\ 324 \\ 456 \\ 10 \\ 486 \\ 65 \\ 42 \\ 7 \\ $ | at Chi. at Chi. (3 times) last at Chi. (6 times) last at Phi. vs. NO at Arz. at StL at GB at NYJ at Chi. vs. Chi. at LA Rams at Arz. (3 times) last vs. NYG at Arz. at NE vs. NYJ at TB | 12/12/65 12/12/65 9/18/05 10/25/87 10/2/05 9/17/00 10/11/59 9/21/80 12/12/65 9/24/50 11/9/58 11/25/07 11/23/80 11/25/07 12/16/12 9/21/80 9/7/86 | POINTS TOUCHDOWNS RUSHING TOUCHDOWNS PASSING TOUCHDOWNS PASSING TOUCHDOWNS FIELD GOALS ATTEMPTED FIELD GOALS MADE TOTAL FIRST DOWNS RUSHING FIRST DOWNS PASSING FIRST DOWNS PASSING FIRST DOWNS PASSING FIRST DOWNS PASSING FIRST DOWNS NET RUSHING ATTEMPTS NET RUSHING YARDS NET YARDS PASSING QB SACKS ALLOWED GROSS YARDS PASSING PASS ATTEMPTS PASS COMPLETIONS INTERCEPTIONS THROWN | 0 0 0 2 0 2 0 0 44 8 7 -39 0 13 4 2 0 | (29 times) last at NYJ (91 times) last at Was. last at NYG last vs. Min. last at Pit. last at Pit. vs. NO (8 times) last at StL (2 times) last vs. NO vs. Atl. vs. StL (2 times) last at Arz. vs. Atl. last at NYG (2 times) last vs. LAN vs. NO (3x) vs. NO last vs. GB | 9/30/12 11/25/13 10/11/15 9/14/15 9/20/15 9/20/15 10/21/73 9/26/13 10/21/73 10/23/76 11/2/03 10/29/12 10/23/76 10/11/15 10/10/71 10/15/78 10/4/15 |
| 9 5 7 6 32 19 25 584 62 324 456 10 486 65 42 7 10 | at Chi. at Chi. (3 times) last at Chi. (6 times) last at Phi. vs. NO at Arz. at StL at GB at NYJ at Chi. vs. Chi. at LA Rams at Arz. (3 times) last vs. NYG at Arz. at NE vs. NYJ at TB at Dal. | 12/12/65 12/12/65 9/18/05 <u>10/25/87</u> 10/25/87 10/2/05 9/17/00 10/11/59 9/21/80 <u>12/12/65</u> 9/24/50 11/9/58 11/25/07 11/23/80 <u>11/25/07</u> 12/16/12 9/21/80 9/7/86 10/12/80 | POINTS TOUCHDOWNS RUSHING TOUCHDOWNS PASSING TOUCHDOWNS PASSING TOUCHDOWNS FIELD GOALS ATTEMPTED FIELD GOALS MADE TOTAL FIRST DOWNS RUSHING FIRST DOWNS PASSING FIRST DOWNS PASSING FIRST DOWNS TOTAL NET YARDS TOTAL NET YARDS NET RUSHING YARDS NET YARDS PASSING QB SACKS ALLOWED GROSS YARDS PASSING PASS COMPLETIONS INTERCEPTIONS THROWN TOTAL TAKEAWAYS | 0 0 0 2 0 2 0 0 44 8 7 -39 0 13 4 2 0 0 0 | (29 times) last at NYJ (91 times) last at Was. last at NYG last vs. Min. last at Pit. last at Pit. vs. NO (8 times) last at StL (2 times) last vs. NO vs. Atl. vs. StL (2 times) last at Arz. vs. Atl. last at NYG (2 times) last vs. LAN vs. NO (3x) vs. NO last vs. GB last at NYG | 9/30/12 11/25/13 10/11/15 9/14/15 9/20/15 9/20/15 10/21/73 9/26/13 10/21/73 10/23/76 11/2/03 10/29/12 10/23/76 10/11/15 10/15/78 10/4/15 10/11/15 |
| $\begin{array}{c} 9\\ 5\\ 5\\ 7\\ 6\\ 32\\ 19\\ 25\\ 584\\ 62\\ 324\\ 456\\ 10\\ 486\\ 65\\ 42\\ 7\\ 10\\ 8\end{array}$ | at Chi. at Chi. (3 times) last at Chi. (6 times) last at Phi. vs. NO at Arz. at StL at GB at NYJ at Chi. vs. Chi. at LA Rams at Arz. (3 times) last vs. NYG at Arz. at NE vs. NYJ at TB at Dal. (2 times) last vs. Min. | 12/12/65 12/12/65 9/18/05 10/25/87 10/2/05 9/17/00 10/11/59 9/21/80 12/12/65 9/24/50 11/9/58 11/25/07 11/23/80 11/25/07 12/16/12 9/21/80 9/7/86 10/12/80 10/24/65 | POINTS TOUCHDOWNS RUSHING TOUCHDOWNS PASSING TOUCHDOWNS PASSING TOUCHDOWNS FIELD GOALS ATTEMPTED FIELD GOALS MADE TOTAL FIRST DOWNS RUSHING FIRST DOWNS PASSING FIRST DOWNS PASSING FIRST DOWNS TOTAL NET YARDS TOTAL NET YARDS RUSHING ATTEMPTS NET RUSHING YARDS NET YARDS PASSING QB SACKS ALLOWED GROSS YARDS PASSING PASS COMPLETIONS INTERCEPTIONS THROWN TOTAL TAKEAWAYS FUMBLES BY | $\begin{array}{c} 0 \\ 0 \\ 0 \\ 0 \\ 2 \\ 0 \\ 0 \\ 2 \\ 0 \\ 0 \\$ | (29 times) last at NYJ (91 times) last at Was. last at NYG last vs. Min. last at Pit. last at Pit. vs. NO (8 times) last at StL (2 times) last vs. NO vs. Atl. (2 times) last vs. NO vs. Atl. last at NYG (2 times) last vs. LAN vs. NO (3x) vs. NO last vs. GB last at NYG last at NYG last at NYG | 9/30/12 11/25/13 10/11/15 9/14/15 9/20/15 9/20/15 10/21/73 9/26/13 10/21/73 10/23/76 10/23/76 10/12/173 10/29/12 10/23/76 10/11/15 10/11/15 10/11/15 |
| $\begin{array}{c} 9\\ 5\\ 5\\ 7\\ 6\\ 32\\ 19\\ 25\\ 584\\ 62\\ 324\\ 456\\ 10\\ 486\\ 65\\ 42\\ 7\\ 10\\ 8\\ 6\end{array}$ | at Chi. at Chi. (3 times) last at Chi. (6 times) last at Phi. vs. NO at Arz. at StL at GB at NYJ at Chi. vs. Chi. at LA Rams at Arz. (3 times) last vs. NYG at Arz. at NE vs. NYJ at TB at Dal. (2 times) last vs. Min. at NYG | 12/12/65 12/12/65 9/18/05 10/25/87 10/2/05 9/17/00 10/11/59 9/21/80 12/12/65 9/24/50 11/9/58 11/25/07 11/23/80 11/25/07 12/16/12 9/21/80 9/7/86 10/12/80 10/24/65 12/1/57 | POINTS TOUCHDOWNS RUSHING TOUCHDOWNS PASSING TOUCHDOWNS PASSING TOUCHDOWNS FIELD GOALS ATTEMPTED FIELD GOALS MADE TOTAL FIRST DOWNS RUSHING FIRST DOWNS PASSING FIRST DOWNS PASSING FIRST DOWNS PASSING FIRST DOWNS TOTAL NET YARDS RUSHING ATTEMPTS NET RUSHING YARDS NET YARDS PASSING QB SACKS ALLOWED GROSS YARDS PASSING PASS COMPLETIONS INTERCEPTIONS THROWN TOTAL TAKEAWAYS FUMBLES BY FUMBLES LOST | $\begin{array}{c} 0 \\ 0 \\ 0 \\ 0 \\ 2 \\ 0 \\ 0 \\ 44 \\ 8 \\ 7 \\ -39 \\ 0 \\ 13 \\ 4 \\ 2 \\ 0 \\ 13 \\ 4 \\ 2 \\ 0 \\ 0 \\ 0 \\ 0 \\ 0 \\ 0 \\ 0 \\ 0 \\ 0$ | (29 times) last at NYJ (91 times) last at Was. last at NYG last vs. Min. last at Pit. last at Pit. vs. NO (8 times) last at StL (2 times) last vs. NO vs. Atl. (2 times) last vs. NO vs. Atl. last at NYG (2 times) last vs. LAN vs. NO (3x) vs. NO last vs. GB last at NYG last at NYG last at NYG | 9/30/12 11/25/13 10/11/15 9/14/15 9/20/15 9/20/15 10/21/73 9/26/13 10/23/76 11/2/03 10/23/76 10/12/73 10/23/76 10/11/15 10/11/15 10/11/15 10/11/15 |
| $\begin{array}{c} 9\\ 5\\ 5\\ 7\\ 6\\ 32\\ 19\\ 25\\ 584\\ 62\\ 324\\ 456\\ 10\\ 486\\ 65\\ 42\\ 7\\ 10\\ 8\\ 6\\ 12\\ \end{array}$ | at Chi. at Chi. (3 times) last at Chi. (6 times) last at Phi. vs. NO at Arz. at StL at GB at NYJ at Chi. vs. Chi. at LA Rams at Arz. (3 times) last vs. NYG at Arz. at NE vs. NYJ at TB at Dal. (2 times) last vs. Det. | 12/12/65 12/12/65 9/18/05 10/25/87 10/2/05 9/17/00 10/11/59 9/21/80 12/12/65 9/24/50 11/9/58 11/25/07 11/23/80 11/25/07 12/16/12 9/21/80 9/7/86 10/12/80 10/24/65 12/1/57 10/23/77 | POINTSTOUCHDOWNSRUSHING TOUCHDOWNSPASSING TOUCHDOWNSPASSING TOUCHDOWNSFIELD GOALS ATTEMPTEDFIELD GOALS MADETOTAL FIRST DOWNSRUSHING FIRST DOWNSPASSING FIRST DOWNSPASSING FIRST DOWNSNET RUSHING ATTEMPTSNET RUSHING YARDSNET YARDS PASSINGQB SACKS ALLOWEDGROSS YARDS PASSINGPASS COMPLETIONSINTERCEPTIONS THROWNTOTAL TAKEAWAYSFUMBLES BYFUMBLES LOSTPUNTS | $\begin{array}{c} 0 \\ 0 \\ 0 \\ 0 \\ 2 \\ 0 \\ 0 \\ 44 \\ 8 \\ 7 \\ -39 \\ 0 \\ 13 \\ 4 \\ 2 \\ 0 \\ 13 \\ 4 \\ 2 \\ 0 \\ 0 \\ 0 \\ 0 \\ 0 \\ 0 \\ 0 \\ 0 \\ 0$ | (29 times) last at NYJ (91 times) last at Was. last at NYG last vs. Min. last at Pit. last at Pit. vs. NO (8 times) last at StL (2 times) last at StL (2 times) last vs. NO vs. Atl. vs. StL (2 times) last at Arz. vs. Atl. last at NYG (2 times) last vs. LAN vs. NO (3x) vs. NO last vs. GB last at NYG last at NYG (2 times) last at NO | 9/30/12 11/25/13 10/11/15 9/14/15 9/20/15 9/20/15 10/21/73 9/26/13 10/21/73 10/23/76 11/2/03 10/29/12 10/23/76 10/11/15 10/15/78 10/15/78 10/4/15 10/11/15 10/11/15 10/11/15 10/11/15 |
| $\begin{array}{c} 9\\ 5\\ 5\\ 7\\ 6\\ 32\\ 19\\ 25\\ 584\\ 62\\ 324\\ 456\\ 10\\ 486\\ 65\\ 42\\ 7\\ 10\\ 8\\ 6\\ 12\\ 62.0 \end{array}$ | at Chi. at Chi. (3 times) last at Chi. (6 times) last at Phi. vs. NO at Arz. at StL at GB at NYJ at Chi. vs. Chi. at LA Rams at Arz. (3 times) last vs. NYG at Arz. at NE vs. NYJ at TB at Dal. (2 times) last vs. Det. at NYG (2 times) last vs. Det. at GB | 12/12/65 12/12/65 9/18/05 10/25/87 10/2/05 9/17/00 10/11/59 9/21/80 12/12/65 9/24/50 11/9/58 11/25/07 11/23/80 11/25/07 12/16/12 9/21/80 9/7/86 10/12/80 10/24/65 12/1/57 10/23/77 10/21/62 | POINTSTOUCHDOWNSRUSHING TOUCHDOWNSPASSING TOUCHDOWNSPASSING TOUCHDOWNSFIELD GOALS ATTEMPTEDFIELD GOALS MADETOTAL FIRST DOWNSRUSHING FIRST DOWNSPASSING FIRST DOWNSPASSING FIRST DOWNSTOTAL NET YARDSRUSHING ATTEMPTSNET RUSHING YARDSNET YARDS PASSINGQB SACKS ALLOWEDGROSS YARDS PASSINGPASS ATTEMPTSPASS COMPLETIONSINTERCEPTIONS THROWNTOTAL TAKEAWAYSFUMBLES BYFUMBLES LOSTPUNTING AVERAGE | $\begin{array}{c} 0\\ 0\\ 0\\ 0\\ 0\\ 0\\ 2\\ 0\\ 0\\ 0\\ 44\\ 8\\ 7\\ -39\\ 0\\ 13\\ 4\\ 2\\ 0\\ 13\\ 4\\ 2\\ 0\\ 0\\ 0\\ 0\\ 0\\ 0\\ 0\\ 21.0\\ \end{array}$ | (29 times) last at NYJ (91 times) last at Was. last at NYG last vs. Min. last at Pit. last at Pit. vs. NO (8 times) last at StL (2 times) last at StL (2 times) last vs. NO vs. Atl. vs. StL (2 times) last at Arz. vs. Atl. last at NYG (2 times) last vs. LAN vs. NO (3x) vs. NO last vs. GB last at NYG last at NYG last at NYG (2 times) last at NO at Bal. | 9/30/12 11/25/13 10/11/15 9/14/15 9/20/15 10/21/73 9/26/13 10/21/73 10/23/76 11/2/03 10/29/12 10/23/76 10/11/15 10/15/78 10/4/15 10/11/15 10/11/15 10/20/02 10/1/67 |
| 9 5 7 6 32 19 25 584 62 324 456 10 486 65 42 7 10 8 65 42 7 10 8 6 12 62.0 17 | at Chi. at Chi. (3 times) last at Chi. (6 times) last at Phi. vs. NO at Arz. at StL at GB at NYJ at Chi. vs. Chi. at LA Rams at Arz. (3 times) last vs. NYG at Arz. at NE vs. NYJ at TB at Dal. (2 times) last vs. Det. at GB at Atl. | 12/12/65 12/12/65 9/18/05 10/25/87 10/2/05 9/17/00 10/11/59 9/21/80 12/12/65 9/24/50 11/9/58 11/25/07 11/23/80 11/25/07 12/16/12 9/21/80 9/7/86 10/12/80 10/22/65 12/1/57 10/23/77 10/23/77 | POINTSTOUCHDOWNSRUSHING TOUCHDOWNSPASSING TOUCHDOWNSPASSING TOUCHDOWNSFIELD GOALS ATTEMPTEDFIELD GOALS MADETOTAL FIRST DOWNSRUSHING FIRST DOWNSPASSING FIRST DOWNSPASSING FIRST DOWNSTOTAL NET YARDSNET RUSHING YARDSNET YARDS PASSINGQB SACKS ALLOWEDGROSS YARDS PASSINGPASS COMPLETIONSINTERCEPTIONS THROWNTOTAL TAKEAWAYSFUMBLES BYFUMBLES LOSTPUNTING AVERAGEPENALTIES | $\begin{array}{c} 0\\ 0\\ 0\\ 0\\ 0\\ 0\\ 2\\ 0\\ 0\\ 0\\ 44\\ 8\\ 7\\ -39\\ 0\\ 13\\ 4\\ 2\\ 0\\ 13\\ 4\\ 2\\ 0\\ 0\\ 0\\ 0\\ 0\\ 0\\ 0\\ 21.0\\ 0\\ 0\\ 0\\ 0\\ 0\\ 0\\ 0\\ 0\\ 0\\ 0\\ 0\\ 0\\ 0$ | (29 times) last at NYJ(91 times) last at Was.last at NYGlast at NYGlast at Pit.last at Pit.last at Pit.vs. NO(8 times) last at StL(2 times) last at StL(2 times) last at Arz.vs. StL(2 times) last at Arz.vs. Atl.vs. StL(2 times) last at Arz.vs. Atl.last at NYG(2 times) last vs. LANvs. NO(3x) vs. NOlast at NYGlast at NYGlast at NYGlast at NYGlast at NYG(2 times) last at NOat Bal.(5 times) last at Bal. | 9/30/12 11/25/13 10/11/15 9/14/15 9/20/15 10/21/73 9/26/13 10/21/73 10/23/76 11/2/03 10/29/12 10/23/76 10/11/15 10/15/78 10/15/78 10/15/78 10/4/15 10/11/15 10/11/15 10/20/02 10/26/69 |
| $\begin{array}{c} 9\\ 5\\ 5\\ 7\\ 6\\ 32\\ 19\\ 25\\ 584\\ 62\\ 324\\ 456\\ 10\\ 486\\ 65\\ 42\\ 7\\ 10\\ 8\\ 6\\ 12\\ 62.0 \end{array}$ | at Chi. at Chi. (3 times) last at Chi. (6 times) last at Phi. vs. NO at Arz. at StL at GB at NYJ at Chi. vs. Chi. at LA Rams at Arz. (3 times) last vs. NYG at Arz. at NE vs. NYJ at TB at Dal. (2 times) last vs. Det. at NYG (2 times) last vs. Det. at GB | 12/12/65 12/12/65 9/18/05 10/25/87 10/2/05 9/17/00 10/11/59 9/21/80 12/12/65 9/24/50 11/9/58 11/25/07 11/23/80 11/25/07 12/16/12 9/21/80 9/7/86 10/12/80 10/24/65 12/1/57 10/23/77 10/21/62 | POINTSTOUCHDOWNSRUSHING TOUCHDOWNSPASSING TOUCHDOWNSPASSING TOUCHDOWNSFIELD GOALS ATTEMPTEDFIELD GOALS MADETOTAL FIRST DOWNSRUSHING FIRST DOWNSPASSING FIRST DOWNSPASSING FIRST DOWNSTOTAL NET YARDSRUSHING ATTEMPTSNET RUSHING YARDSNET YARDS PASSINGQB SACKS ALLOWEDGROSS YARDS PASSINGPASS ATTEMPTSPASS COMPLETIONSINTERCEPTIONS THROWNTOTAL TAKEAWAYSFUMBLES BYFUMBLES LOSTPUNTING AVERAGE | $\begin{array}{c} 0\\ 0\\ 0\\ 0\\ 0\\ 0\\ 2\\ 0\\ 0\\ 0\\ 44\\ 8\\ 7\\ -39\\ 0\\ 13\\ 4\\ 2\\ 0\\ 13\\ 4\\ 2\\ 0\\ 0\\ 0\\ 0\\ 0\\ 0\\ 0\\ 21.0\\ \end{array}$ | (29 times) last at NYJ (91 times) last at Was. last at NYG last vs. Min. last at Pit. last at Pit. vs. NO (8 times) last at StL (2 times) last at StL (2 times) last vs. NO vs. Atl. vs. StL (2 times) last at Arz. vs. Atl. last at NYG (2 times) last vs. LAN vs. NO (3x) vs. NO last vs. GB last at NYG last at NYG last at NYG (2 times) last at NO at Bal. | 9/30/12 11/25/13 10/11/15 9/14/15 9/20/15 10/21/73 9/26/13 10/21/73 10/23/76 11/2/03 10/29/12 10/23/76 10/11/15 10/15/78 10/15/78 10/4/15 10/11/15 10/11/15 10/11/15 10/20/02 10/1/67 |



2015 Feature Clips



Week 6 San Francisco vs. Baltimore Ravens



| San Francisco 49ers Feature Clips | 2 |
|--------------------------------------|-------|
| Head Coach Jim Tomsula | 14 |
| Defensive Coordinator Eric Mangini | 40 |
| Defensive Line Coach Scott Brown | 49 |
| Defensive Assistant Aubrayo Franklin | 51 |
| Quarterbacks Coach Steve Logan | 52 |
| WR Dres Anderson | 53 |
| DL Arik Armstead | 57 |
| TE Blake Bell | 62 |
| WR Anquan Boldin | 67 |
| LB NaVorro Bowman | 71 |
| OL Trent Brown | 74 |
| TE Garrett Celek | 76 |
| DT Quinton Dial | 78 |
| LB Eli Harold | 80 |
| RB Jarryd Hayne | 82 |
| DT Tony Jerod-Eddie | 85 |
| G/C Daniel Kilgore | 87 |
| G Erik Pears | 89 |
| P Bradley Pinion | 91 |
| NT Mike Purcell | 92 |
| CB Keith Reaser | 94 |
| LB Shayne Skov | 97 |
| WR DeAndre Smelter | 99 |
| WR Torrey Smith | . 100 |
| S Jaquiski Tartt | . 103 |
| G Brandon Thomas | . 108 |



| QB Dylan Thompson | 111 |
|-------------------|-----|
| WR DeAndrew White | 112 |



49ers make grief-stricken fan's wish come true

By Tom Friend ESPN.com July 20, 2015

SANTA CLARA, Calif. -- My Wish morphed into My 49ers last month. A 14-year-old who brought along a story of love and football took center stage at a Niners team meeting, asked Colin Kaepernick and company to follow him on Instagram ... and then admonished them for losing to the Raiders last season.

New 49ers head coach Jim Tomsula then facetiously told young Anthony Pineda to tone it down, saying "Hey Anthony, we gotta get another spin on this." The 75 or so players in the room laughed, but this was anything but spin. Fourteen-year-olds who just beat cancer don't hold back the truth -- especially when they are there speaking for one of the biggest 49ers fans on Earth. Or, specifically, the one who used to be on Earth.

The most popular NFL team in San Bernardino, California, 61 miles east of L.A., is probably the Oakland Raiders, which used to bug Robert Sandoval to no end. Robert had been a fan since the Steve Young/Jerry Rice 49ers era in the 1990s and would wear his San Francisco gear wherever and whenever he pleased. He even wore it to his new job at Del Taco, where one night he met an effervescent young woman named Desiree Segura.

Robert was a cook there, while Desiree worked as a cashier, but whenever they crossed paths, he noticed her easy-going smile. Robert's cousin also worked the grill and offered to give Desiree a ride home one night. Robert tagged along.

Robert wasn't shy. He asked Desiree all about herself, and when she realized he was flirting, she said, "Oh, OK, I have two kids. Like, really?"

The fact that she had two young sons -- Anthony and Daniel -- never deterred Robert. He asked questions about the boys, asked her who their favorite football team was. Eventually, he asked for her phone number. She gave it to him.

The phone calls turned into dates, and then the dates turned into football Sundays at Desiree's home. And that's when Anthony, Desiree's oldest son, began pulling his chair up close to Robert's. At first, Robert and Anthony had bonded over their love for paintball, which thrilled Desiree. She had given birth to Anthony when she was 15, and she felt her son needed a male to emulate. But Robert's passion for the 49ers reeled Anthony in even more.

Anthony was around 10 at the time. He would see Robert living and dying with every 49er win or loss, howling at the TV set, sitting in his same lucky seat on the couch, always dressed in a Niners jersey, always reveling in Raiders defeats. Eventually, Robert and Desiree moved in together, and Anthony proclaimed right about then that he was unequivocally a 49ers fan.

"You're not a fan," Robert would rib him.

"Yes, I am," Anthony would shout.

"Prove it," Robert would say. "Who's the quarterback?"

Admittedly, Anthony's knowledge of the team was limited. He didn't know a Bill Walsh from a George Seifert or a Joe Montana from a Dwight Clark. So he began to read up on franchise's history, studied its all-time stat records, memorized its Super Bowl years. He even dressed their dog in a 49ers jersey, and Robert's work was done.



From there, the Sundays at the house were raucous -- Robert and Anthony two peas in a pod. Robert would wear his "lucky" white Michael Crabtree jersey, while Anthony would be decked out in a Patrick Willis get-up. "Watching the games got me, like, real excited," Anthony says. "... Like once he gets mad, I'll get mad. ... We're jumping up, yelling and screaming. ... We, like, bonded when we watched 49er games. ... It was just, like, he was my dad."

The 2012 season was then the time of their lives. As the 49ers began riding Colin Kaepernick's coattails to the playoffs, Anthony -- now an extroverted sixth-grader -- would mimic the quarterback and kiss his biceps after Niners touchdowns. Robert would belly-laugh at the sight of it.

The Super Bowl against the Ravens in February 2013 was bittersweet. Desiree and Robert hosted a party that day, and Robert and Anthony each took their "lucky" seats on the couch. When Anthony got up midgame to fetch a drink, someone stole his place, and Anthony swears that's why the 49ers lost the game 34-31. "It was horrible," Anthony says.

On the other hand, both figured there'd be more 49ers Super Bowls to come. Their wish was to eventually fly to San Francisco for a game. Maybe they'd even get to meet the players.

A few months into the 2013 season, something about Anthony was off. At first, he would come home from school every day, close his bedroom door and sleep. Desiree thought it was the grind of seventh-grade homework catching up to him. But on 49ers Sundays, Robert also noticed that Anthony's energy was bottoming out early in the afternoon. Anthony didn't want to go to school sometimes, and Robert ribbed him that he was faking to get out of class.

But next came the headaches and the nausea. One day, Anthony fell at school and vomited. He seemed pale, and his grandmother urged Desiree to take him to a doctor. It was early November, the beginning of the cold and flu season. They figured he had a virus. But to be safe, Anthony's doctor ordered blood work.

A few days later, the doctor called back and left a voicemail in the middle of a 49ers game. "It's not like a doctor to call somebody on a Sunday," Desiree said. "So I knew, like, something was really wrong." The message was to get Anthony to the nearest hospital right away, that his blood cell counts were low. That was disturbing enough. But once they got to St. Bernadine Medical Center, the front nurse asked Desiree, "Does cancer run in your family?"

Her answer was no, but Anthony was still transferred in an ambulance to nearby Loma Linda University Medical Center. After a battery of tests, it was confirmed that he had acute myeloid leukemia, a cancer that requires an aggressive course of chemotherapy. Anthony didn't realize at first what leukemia was. "You mean, it's cancer?" he asked. He wondered if there was a cure, and the hospital staff told him there was every reason to believe he could be cancer-free in six months. "Oh, I'm going to fine then," he said. His goal was to be home for the Super Bowl.

More than ever, Desiree needed Robert to be her rock. By then, they had three children together -- two girls and a boy -- and he had recently asked her to marry him. They set a date: July 5, 2014. Here she was, just 29 years old, with five children under the age of 14. They also had six pit bulls -- three puppies, three grown. So Robert did what he could. He would work his job as a tire technician, help with the kids, feed the dogs, visit Anthony and get back to work.

He got run down, and perhaps that is why he fell ill. No one knows exactly how these things happen. But the more wiped out he got, the more stubborn he was about not seeing a doctor. Compared to what Anthony was going through, he thought a little headache was nothing. Eventually, his fever grew too persistent and too high to ignore. He was having trouble breathing, and in January 2014, Desiree ordered him to the hospital.

He was evaluated for his flu-like symptoms, then sent home with medication. But overnight, his condition worsened. She drove him back to the ER, and he was diagnosed definitively with the potentially deadly H1N1 flu.



Desiree was a wreck. Her son and husband were at separate hospitals, and she was frightened of visiting Anthony and contaminating him with the germs from the ICU, where she had visited Robert. So she sent her mother, Josephine, to stay with her son and hung closely by Robert's bedside. When Anthony asked where his mom was, Josephine told him she was taking care of an ill Robert. Josephine didn't want to say much more -- for fear of how Anthony would react -- and put Anthony on the phone with his mom. That's when she told Anthony that Robert was terribly sick in the hospital.

"I was like, 'Man, I can't do this,'" Anthony remembers. "I was just so sad. I just wanted to hurry up and get out of here. ... I wanted to open the window and climb out. ... I just felt like I had to go see him. Because, like, he was always there for me. ... When I first heard about it, I was like, 'Why, why does it have to be him? Just put me through the pain he's going through. Just make my pain twice as bad, like, not him."

During all of this mayhem, the 49ers were in the midst of another Super Bowl run, minus Robert and Anthony. They were each in their hospital beds when San Francisco fell to Seattle in the NFC title game 23-17, although Robert was not lucid enough to watch. By then, doctors were urging him to be placed on a respirator, something he refused to do over and over.

"Robert didn't want to be put to sleep with the breathing machine," Desiree says. "He didn't want to. And then finally he was like, 'You just do what you gotta do to make me feel better.' So they sent him up to ICU and they put him to sleep. That's the last time I ..."

In February 2014, almost exactly a year after the 49ers-Ravens Super Bowl, Robert Robert died. An inconsolable Anthony was released from the hospital to attend the funeral, and upon return, his blood work came back pristine. He was cancer-free.

"When I found out I beat it, I was like, 'Whoa, for really?" Anthony says. "They're like, 'You beat it two months early. I was like, 'Oh my God.' I was like, 'I knew I could beat it. I told you guys. You didn't believe me."

That was a day that the entire family could not stop thinking about Robert. They were convinced it was Robert who cured Anthony, Robert who had rescued young Anthony one more time.

"It was just wonderful," Desiree says. "Like a lot of my friends -- they feel like Robert lost his life so Anthony could gain his."

Somehow, some way, Anthony wished he could repay him.

The doctors, just to ensure the cancer wouldn't return, ordered an extra course of chemotherapy. It meant more time in the hospital, and it also meant a visit from Make-A-Wish.

Anthony being Anthony, he joked around with the foundation's officials at first. He asked if they would buy his family a house and was told, "We don't buy cars, we don't buy houses and we don't give large amounts of money." Then, without batting an eye, he told them he had a better idea, anyway.

"My wish is to meet the 49ers," he said. "For Robert."

This is ESPN's 10th year of My Wish, a partnership with Make a Wish, granting sports wishes to kids with life-threatening conditions.

But he would not learn that his wish had been granted until his eighth-grade graduation day, where a video was played in front of the entire school. Niners tackle Joe Staley -- backed up by several teammates -- announced in the video that the team was inviting Anthony to be a 49er-for-a-day.

The middle school principal asked Anthony if he would accept, to which the 14-year-old replied: "Heck yeah!"



The student body chanted, "Anthony ... Anthony ... Anthony." A few days later, he and his family were off to the Bay Area for the 49ers' June minicamp. Anthony had never been on an airplane and had never stayed in a hotel. But he packed up Robert's favorite Michael Crabtree jersey, hoping the entire team would autograph it -- even though Crabtree was no longer a 49er.

The day began with a limo ride to the 49ers practice facility adjacent to Levi's Stadium. He ate breakfast with Reggie Bush, Torrey Smith and head coach Jim Tomsula. He was then directed toward the locker room, and out walked his favorite player, Kaepernick.

"Hey Kaepernick, what's up?" Anthony said, eyes wide, wide, wide open. "Me and you gotta play catch."

Anthony had his iPad with him -- although the screen was cracked -- so he could snap a photo of whomever and whatever came his way. His locker was set up in between offensive linemen Alex Boone and Joe Looney, and after dropping his backpack in his cubicle, he was invited to the equipment room. He was fitted with a helmet, shoulder pads, cleats and gloves. After trying it all on, he flashed a Heisman pose.

From there, he was ushered to the office of general manager Trent Baalke, who asked him to sign his one-day contract. He puffed out his chest and asked Baalke for \$3 million, although Baalke told him the contract was for \$3 -- take it or leave it. "Three dollars is close enough," Anthony said

When he then bumped into 49ers owner Jed York, he asked for a Lamborghini.

When he addressed the players in the team meeting, he was dead serious about that 2014 loss to Oakland, saying he took abuse the next day from all the Raiders fans in school.

When he was asked by 49ers employees to sign autographs, he signed every one of them "A" -- short for Anthony.

When he ended his day playing catch all by himself with tight end Vernon Davis, he told Davis, "Sign my forehead."

It all was over-the-top, but Anthony thinks it was exactly what Robert would have wanted him to do. Robert wouldn't have been shy around 49ers players, coaches and executives. Robert would have treated them like buddies, would have told them what was on his mind, would have wanted to be one of the Niners himself.

As the afternoon was winding down and after tight end Vernon Davis and Anthony had played catch at Levi's Stadium for nearly a half-hour, Davis told Anthony he was headed back to the locker room. Anthony followed him.

"Hey Anthony, you're not coming with me!" Davis told him facetiously. "I'm not signing anything else!"

But, still, Anthony followed him.

"You're signing this," Anthony said, pointing to Robert's lucky Michael Crabtree jersey.

Davis took one look at the jersey. It sat on a table, already autographed by every 49er but him. The tight end signed it, and a beaming Anthony folded it up and brought it back with him to San Bernardino.

My Wish had morphed into Robert's Wish, and Anthony had it all planned out. He would have the jersey framed, and he would make sure it hung over the couch -- for every football Sunday.



49ers in Haiti

By Tyler Emerick 49ers.com July 16, 2015

A Haitian boy sits cross-legged on a Port-au-Prince sidewalk sipping water out of a tiny plastic bag.

His feet are bare, his shirt is tattered and dirt smudges his skin, from his forehead to his ankles.

Stopped at an intersection a few feet away is a van full of NFL players and their wives and girlfriends. The American travelers peer out of the backseat window and make eye contact with the stone-faced boy.

As the passengers begin to wave, the boy lifts his arm to block his eyes from the sunlight. He looks both ways, then back at the van before revealing a soft, warm smile. He gestures back at the visitors for a few more moments before the van accelerates out of view.

The story of the San Francisco 49ers contingent driving along this empty street in this forgotten country began with the word of a pastor, the action of another and – in between – the inspiration of a few football players.

Late in the 2014 season, the 49ers invited Bay Area native and world-renowned preacher Francis Chan to speak to their players at the team's facility in Santa Clara. Second-year tight end Vance McDonald felt particularly moved by Chan's charitable work in Africa, so he enlisted two of his best friends, tight ends Garrett Celek and Derek Carrier, to take similar action.

The trio approached team pastor Earl Smith with their offseason objective: Travel to a foreign country and make an impact.

Pastor Earl, an 18-year veteran in the organization, took the reins from there, eliciting support from the team's front office to make the trip possible.

Haiti was one of the first countries discussed. Nobody knew much about the nation – the poorest in the western hemisphere – but they all knew what occurred in January 2010.

Undeveloped and unprepared, Haiti was hit by a catastrophic magnitude 7.0 earthquake just a few miles off of the coast of its capital and most populous city, Port-au-Prince. More than three million people were affected by the earthquake, and although the exact number is not known, an estimated 230,000-to-316,000 people lost their lives.

In a third-world country with many complex sociological and economic problems, the devastation exacerbated Haiti's existing wounds. Global aid has helped the country in the five years since the earthquake – but only marginally. According to The World Food Programme, two out of every three Haitians live on less than two dollars per day.

When the 49ers chose Haiti, a partnership was formed with Convoy of Hope, a U.S.-based organization that feeds children in 11 countries and responds to disasters around the world.

Convoy of Hope organized a three-day itinerary for the 49ers players to learn about the issues facing Haiti, work on the front lines of the recovery effort and spend time with local children affected by the earthquake.

Arrangements were made for the traveling party – comprising the three tight ends, defensive lineman Tank Carradine, Pastor Earl, staffers from Convoy of Hope, the players' significant others, a videographer and a reporter – me. We met in Miami in early April and flew to Haiti from there.



What occurred over that spring weekend left those involved not with a sense of guilt, but with a sense of responsibility.

"We went there thinking we were going to be the ones helping them," McDonald said. "But they helped us way more than they'll ever understand."

Day 1: 'Convoy Moving out'

9 a.m. EDT, Port-au-Prince International Airport: The first step off the American Airlines jet is like stepping through a portal. It's almost as if there's an invisible wall leading from the airplane cabin into the main terminal of the airport.

Sure, I can see a striking contrast in infrastructure between Haiti and the neighboring Dominican Republic during our descent, but until my feet hit the concrete, I don't really know what to expect.

The heat and humidity hits me first. A dusty, ineffective swamp cooler welcomes passengers into a tapered hallway.

Kimarie Paige, the director of special events for Convoy of Hope, tells us that chickens freely roamed the terminal just a few years back.

Paige, a veteran of these trips whose Staten Island accent is simultaneously commanding and comforting, ushers the group through various security checkpoints with three words that become our marching orders over the next few days, "Convoy moving out!"

At baggage claim, Carradine is an instant attraction. The 6-foot-4, 273-pound pass-rusher draws several curious glances before a brave bystander approaches him. The Haitian man cranes his neck up to meet eye-level and begins speaking in Creole French, his country's official language.

Carradine, who has three half-brothers of Haitian decent, removes his Beats by Dre headphones, flashes an uncomfortable smile and politely tells the man he only speaks English. He then turns to the group and says, "Man, I think I'm some kind of celebrity here."

Carradine was a late addition to the traveling party. When Pastor Earl first announced the trip to the 30 players in his 49ers chapel, many expressed interest but only Carradine ultimately joined the three tight ends.

He stuck with his commitment even after friend and fellow defensive lineman Quinton Dial withdrew from the trip due to the birth of his first child.

"I texted and called Pastor Earl and let him know that I still really wanted to go," Carradine said later. "This was something I just needed to do."

After we collect our luggage, we link up with the rest of the Convoy of Hope staff accompanying us on the journey. The crew includes field teams director Matt Wilkie, vice president of philanthropy Dan Clark, and Rocky Lewis-Martin, a Haiti native and the head of our security detail.

As we near the doors to the parking lot, a Haitian woman in a long floral dress notices the players and speeds up her walk to cut them off at the exit. "What are you guys doing here?" she asks them. "Are you some famous football or basketball players?"

"No, Ma'am," McDonald replies, "We're just here to work."

2:30 p.m., Turpin, Haiti: After lunch and a bumpy drive through the chaotic streets of Port-au-Prince, we arrive at a small community called Turpin tucked away in the Cul-de-Sac Plain mountain range surrounding the country's capital city.



Here, boys and girls ride donkeys for transportation, carry heavy bags of grain and produce atop their heads and bathe in water runoff caught in small ravines.

The players and their significant others emerge from our vehicle caravan and circle around Wilkie, a former Christian radio station host whose broadcast experience is evident even without a microphone. Wilkie tells us that the small town was one of the first communities to embrace Convoy of Hope's agriculture initiative, which teaches local farmers techniques that not only increase yields but promote sustainability.

The program has trained more than 3,600 farmers, all of whom are required to give 10 percent of their harvest to Convoy of Hope's children's feeding initiative. Since 2013, roughly three million meals have been locally grown and purchased in Haiti.

"Our plan is unique because it includes a built-in exit strategy," Clark, a Midwestern father who brought along his teenage daughter, Megan, to learn about Haiti's plight, said later. "We're happy to be feeding these kids, but we don't want to be feeding their children's children.

"In fact, if that happens, we've failed. One day, we want Convoy of Hope to work itself out of a job."

The players follow along as the Convoy of Hope staff details the area's transformation, pointing to renovations at the church and its adjacent school as examples of progress. Many parents allow their children to be educated here solely because their kids will be fed at least once during the day. Otherwise, they'd stay at home and work.

The tour continues. The group walks on a narrow path surrounded by lush fields of sugarcane. Pastor Earl, a graying 59-year-old whose soulful eyes pierce even the toughest exteriors, helps each person cross a puddle on a steep incline before taking the elongated step himself. The hike stops under the shade of massive mango tree, and we learn about how farmers grow crops without the use of expensive and harmful pesticides.

"Did you know one caterpillar can kill three stocks of corn?" one Haitian guide asks us.

To combat the infestation, Convoy of Hope instructs farmers to cook spicy peppers in water, and then spray the concoction onto the leaves. The alternative, which Carradine seemed to prefer, is crushing the bugs between your fingers.

"What are we waiting for?" Carradine asks the group. "Let's go squeeze some caterpillars."

Paige leans over and whispers to me, "I love his heart."

Back at the church entrance, we meet the local pastor who tells the group that he has brought several orphan children into his home. He thanks Convoy of Hope for its aid work before emphasizing the need for additional support.

"How many more kids are there to help?" Carradine asks.

Eyes widen and lock onto the middle-aged Haitian man as the players wait for an answer. He tells the group that resources are stretched far too thin to reach every child in the area. Ambassadors are needed to champion the cause.

"More than what you do and see," Wilkie says, "it's about what you set in motion."

The group huddles in prayer with the pastor, returns to the vans and drives back into the city to rest for the night.

Day 2: 'An Inspiration to Us'



9:00 a.m., Mission of Hope warehouse: It's a picturesque day in Titanyen (pronounced Ti-ta-yen by the locals). It's the type of day tourists across the island in the Dominican Republic might spend sunbathing on the beach. No clouds are in sight. The temperature is in the mid-80s. And off on the horizon, it's difficult to tell where the sky ends and the ocean begins.

Here, we travel in our eight-seater white vans to a compound on the outskirts of Port-au-Prince fortified by cement walls and armed guards. We are just a few miles away from a mass grave site of earthquake victims.

The sprawling grounds, owned by a non-profit partner of Convoy of Hope, houses and educates orphaned children. Our destination, however, is the site's 35,000-square foot warehouse, which serves as a hub for the imported food that feeds 70,000 Haitian children daily.

As we walk into the building, we again huddle around Wilkie, who tells us that \$120 nourishes one child for an entire year. With those funds, truckloads of food leave the facility every morning, destined for five of the 10 provinces in Haiti.

"We keep this warehouse filled," Wilkie says.

The group (minus me, cameraman Nick Burton and the Convoy of Hope staff) is then instructed to put on hair nets and gloves. The learning portion of the trip is complete. The NFL players have new jobs: to help process a shipment of crops.

The fresh hires are positioned down a makeshift assembly line with workers on each side. At one end, Carradine scoops perfectly-portioned servings of uncooked rice from a plastic container and dumps the grain into a packaging funnel.

Further down the line, McDonald does the same with black beans, filling the plastic bag before passing it to the final station. There, Carrier operates a sealing machine to keep the food fresh.

Celek oversees the operation as floor manager, checking for quality control and stepping in whenever someone needs assistance. This isn't Celek's first experience in a warehouse. He studied packaging in college at Michigan State and thought about a career at The Kroger Company if football hadn't panned out.

One bag doesn't quite seal properly and splits open, spilling its contents across the floor. The team stops its work and proceeds to pick up every last morsel before returning to the stations.

When the containers are empty, 76 ready-to-ship bags sit at the end of the assembly line. The packaged food represents 300 meals that will eventually reach the mouths of hungry children.

"We should do something like this back at home and get the whole team involved," Carradine says.

"I can help organize," Pastor Earl replies. "There's no reason we can't do that."

11:00 a.m., Pastor Samuel's: Our next stop is at a school and church located in a recently-reconstructed neighborhood off of one of Port-au-Prince's main arteries. Stray dogs clutter the streets, wet laundry flutters in the wind and homes are not much more than four concrete slabs positioned together.

We're told that the church, simply referred to as Pastor Samuel's, has been rebuilt since the earthquake. It sits just across the street from the partnering school that teaches elementary-aged children.

Inside the antiquated schoolhouse, narrow hallways make for a tight fit as the players move from classroom to classroom. The walls are painted bright blue and green. Small, grated windows provide the only lighting – there is no electricity. And the flooring is not carpet or wood, but concrete.



Students begin swarming the group. They know we are there to serve a hot meal, but for now, the children just want attention – and to be picked up by the larger-than-life Americans.

"Wow, is he really on TV? Can I see a picture of him?" one child asks Lewis-Martin, the head of our security detail, in Haitian.

"Why would they come here and help us?" another asks.

"Because Jesus loves you," Lewis-Martin replies. "Did you know these football players pray to God just like you do? And they feel your hunger and they know your need. They're here to help. They're here to be kids with you and feed you."

Lunch is cooked inside a wooden shed in the school's backyard. An elderly woman stirs a large metal cauldron filled with rice, beans and meat. An open fire is the "cafeteria's" only appliance. The meal is heavy in island spices and smells akin to Jamaican cuisine.

Players take turns filling plastic bins with the food and hauling it back into the school. There, the group serves each child a plate at their desk.

A few of the students hide their initial helpings beneath their seats. Pastor Earl's wife, Angel, watches one boy walk up from his desk at least four times to ask for more food. Today's bounty is a rare treat.

When everyone is fed, McDonald steps to the front of a classroom and addresses the students.

"We want to thank you for allowing us to be here," he says. "You're an inspiration to us. We will remember you. The love you show to us, we will share with others."

One young girl, donning a Rastafarian hat and dress, asks Lewis-Martin to translate a message of her own to the players.

"Thank you for all you're doing for our school," she says in her native tongue. "You left your country for us. Thank you not only for coming, but for serving."

12:00 p.m.: In the grass lot behind the church, we hand out 49ers T-shirts. The white tees hang loosely off the children's lean frames.

"How many of you have ever seen an American football?" Wilkie asks.

Only a few kids raise their hands.

Pastor Earl tries to set up pass, rush and kick drill stations, but after a few minutes of confusion, the football clinic devolves into recess.

Carradine chases after a few kids running with a ball, McDonald and Celek play keep-away with another group and Celek lifts several children onto "monkey bars" – a metal cross post that typically is used as a soccer goal.

Many kids have no shoes, but that doesn't stop them from kicking the ball around barefoot. One boy attempts to dribble it the length of the field. Frustrated by the foreign shape's bounce, he picks it up and fires a spiral to McDonald.

Once the children leave for the afternoon, the 49ers swap footballs for shovels and pickaxes. In the same lot behind the church, a construction crew is digging out a basketball court. The players join the Haitian workmen while Burton and I document their lighthearted conversations.

"The goal is to finish this today so I can dunk on Derrek," Carradine says.



"We all know that's not possible," Carrier responds. "You can maybe put a telephone book under Tank's ups. Maybe."

Inside the church, we meet up with the players' better halves, who are teaching conversational English to a youth group. A teenager walks in unannounced and sits off to the side. He raises his hand a few times, knowing more English than most of the other kids in the class.

It's then that we notice he's wearing a green 49ers hat.

"You know what kind of hat you're wearing?" Lewis-Martin asks.

The boy has no idea. Lewis-Martin points to the players sitting in the adjacent pews, and then points to the logo on the kid's hat.

"Ohhhh," the teenager says.

The boy says later that he had never heard of the 49ers. He showed up on a whim only after friends told him that American travelers would be hosting an English class. And as he readied to leave home, he simply grabbed his favorite cap.

The players shook the boy's hand and took turns autographing the bill of the hat.

The twist of fate nearly had Paige, the New York-born special events director, in tears. She never took her eyes off of the boy's beaming face as he mingled with stars from his new favorite team.

Day 3: 'So Much for So Little'

2:00 p.m., Foyer des orphelins d'haiti: The final stop on our trip takes us to the place we know the least about. We arrive at the gates of the Port-au-Prince orphanage, again constructed entirely of concrete, and our vans' rumbling engines are the only breaks from the silence.

Outside, Wilkie tells us that close to 75 children live here. The building, no bigger than an average Walgreens, looks far too cramped to house that many kids – especially when we learn that the orphanage is also a school.

We meet Madame Jeannette, the owner. A lawyer by trade, she was kidnapped by Port-au-Prince teenagers a few years back. During her captivity, she found out that her abductors were orphans and needed the ransom money to buy food. When she was released, she left her job and started taking in wayward children.

"It brings me great joy to see you," she tells the group. "Please come in and make yourself at home."

A corridor divides the orphanage into two parts. On the left are classrooms similar to the ones we saw a day earlier. On the right are the living quarters, where 10-by-10-foot rooms are filled to capacity with bunk beds. The smell of urine-soaked sheets is overwhelming. Many of the beds are shared.

"This is crazy," Celek whispers to McDonald.

Carradine peaks his head into one of the rooms and sees curious eyes gazing back at him.

"What you see with the kids, it's hurtful," Carradine said later. "Seeing them live like that, it hit me hard."

The players expect the kids to be dejected and distant but are instead welcomed with smiles and raised arms. At one point, McDonald has one kid on his shoulders, one on each arm and one hanging from each leg.

But as the kids lose steam, the commotion from the initial excitement dwindles into comfort.



Pastor Earl takes the reigns of a kite. Nearby children laugh as his string gets tangled with another.

Celek takes out his Apple iPhone 6 and turns on "Guardians of the Galaxy." At least a dozen kids surround him, huddling close together to get a better view.

Carrier joins a game of keep-away, kicking a basketball around in the courtyard.

McDonald collects Dum-Dum lollipop wrappers, walks up to an overhanging balcony and pelts his teammates with the wadded-up paper.

Carradine approaches a few of the older residents and challenges them to dominoes. The teenagers are much more reserved than the younger kids, but Carradine waits his turn and earns a seat at the table. The third-year pass-rusher talks a big game but loses every time. The children use an interpreter to gloat.

Near the end of our visit, they line up single-file by age. Pastor Earl addresses them.

"Our hearts are blessed to be with you," he says. "We hope you've enjoyed us as we've enjoyed you. We care about you, and we will tell everyone about you."

The players begin handing out presents: crayons, pencils, puzzles, Nerf footballs and more. The parting gifts aren't much, but the kids clutch them like lottery tickets.

The sun sets, and we load into the vans. Several children hurry to the orphanage's roof to watch us depart. One lingers a little while longer than the rest, waving until our caravan is finally out of sight.

7:00 p.m., Hotel Montana: We drive up switchbacks to a resort atop a hillside overlooking the capital. During the car ride, I read on our itinerary that we are having a "celebration dinner." But our last meal in Haiti is actually about reflection.

We eat our food, enjoy conversation and share a laugh as Celek recalls a moment during the trip when a local mistook him for Tim Tebow.

Soon after, we spot a celebrity sitting nearby that we know is no doppelgänger. Wilkie met the bearded man earlier in the evening, and boldly invites him over to our table. It's Rainn Wilson of "The Office." And although he's wearing a Seattle Seahawks hat, the actor turns one player into a star-struck mess.

"I'm in awe," McDonald says. "I'm you're biggest fan."

Wilson turns his head and deadpans, "OK, stalker."

The players tell Wilson about their first trip to Haiti. This, however, is far from the actor's first visit. He started an educational initiative called Lidè with his wife in 2013 to empower at-risk adolescent girls through creative arts.

"You can do so much for so little," Wilson says. "You can change someone's life for \$450. What can you get in the United States? I love the United States, but I'm a world citizen, and I love this country too. So I'm glad you guys could come down. It's awesome."

When Wilson returns to his family and our dinner comes to an end, Clark stands up from his chair and addresses the group. He wants to every person around the table to talk about what they took away from the trip.

Carradine, the 26-year-old on his first relief trips overseas, catches us off-guard.

"Sometimes you need to see something to know it's true," he says. "And what I've seen is incredible. But once you've seen it, what are you going to do about it? Are you going to talk to your friends? Are you



actually going to do something about it? How are you going to make an impact? Ask yourself what you can do to help."

Tears stream down several faces as the spotlight moves around the table. McDonald talks about the fleeting nature of football careers and their accompanying pedestals. Pastor Earl tells the group that he and his wife have already discussed a monthly donation for the children of Haiti.

"We're going to have a Convoy of Hope team," Pastor Earl says. "I think four people, plus four people, plus four people, can have a big impact. The big thing isn't what you've done. It's what you're going to do."

The group sets a goal of raising \$120,000 to feed 1,000 Haitian kids. Everyone has an idea to reach that mark, and they usually start with outreach. Next year's trip will have more than four players, this much is certain. The next chapters, however, are still being written.



Jim Tomsula

Family comes first for 49ers coach and West Homestead native Tomsula

By Chris Adamski Pittsburgh Tribune-Review September 20, 2015

This time, when Little Jimmy from West Homestead comes home, he won't be coming home.

Jim Tomsula's trip to his beloved Pittsburgh this weekend isn't just to see his beloved ones. He won't be crashing at the same brick ranch house he grew up at in Calhoun Manor, the same place his parents still live and the same place that up to about a dozen family members regularly gather each Sunday to watch San Francisco 49ers games.

"This isn't a family trip," Tomsula, the 49ers rookie head coach, said through a Pittsburgh accent that hasn't deserted him despite living away from Western Pennsylvania for virtually all of the past 30 years.

It's a business trip, which means Tomsula won't interrupt his team's routine at the hotel.

Of course, Tomsula's family and friends won't congregate at the home of Jim Sr. and Betty Jo Tomsula on Sunday as they routinely have for the past eight years, either. That's because they'll be at Heinz Field to watch Tomsula lead the 49ers against the Steelers.

"We're all so very excited," said Tomsula's mother, a breast cancer survivor who has beaten the disease five times. "And we're very proud of him. He's a very good young man. Very good.

"He's our Jimmy. That's what I always say, 'Little Jimmy from West Homestead.' Lil' Jimmy Tomsula."

At 5-foot-10, Tomsula is little only by defensive end standards — certainly not little by measure of personality or heart. After taking part in a football instruction clinic for athletes with Down syndrome in Northern California early in his tenure as a 49ers assistant about seven years ago, Tomsula immediately knew he wanted to bring the multiday Football Camp for the Stars to his hometown.

So he invited close childhood friend Bill Cherpak; their former high school coach, George Novak; and his uncle, Robert "Tic" Cloherty, to take part in a camp so they could help run one in Pittsburgh.

"You walk around with him, and everybody from the owner and the president of the team to all the coaches an people who worked in office, secretaries, chefs at the dining hall, all the waiters — every one of them he knew them all by name, and they knew him," said Novak, who has won five of his six WPIAL championships at Woodland Hills but won his first at Tomsula's alma mater, Steel Valley.

Tomsula's popularity among so many within the organization — particularly the players, who had come to know him well since he became defensive line coach in 2007 — helped him get the head coaching job after Jim Harbaugh and the team parted ways after last season.

"If he was here and there were people he didn't know, he'd walk up to them and (say), 'Hi, my name is Jim,' " said Cherpak, who has won four WPIAL titles as a coach. "Being a coach is not who he is. That's is job, but that's not who he is. That hasn't changed anything about him."

The Tomsula family, which includes a brother and sister along with Jim, plus three aunts (and their eventual husbands and children), is a football family. Tomsula's sister, Jill Conway, has a son, Jackson, who is a freshman on Cherpak's Thomas Jefferson team. Her daughter cheers for the junior high teams.

"It's all about football in our family," Jill Conway said with laugh. "Of course it is."



Not quite all the time, though. Conway said her brother calls regularly just to chat about family.

"Work your tail off. Take care of your family," Tomsula said. "That's my family. That's what they do."

Tomsula is an unabashed proud Pittsburgher. During a meet-and-greet style interview session at the owner's meetings last spring, he lit up when he detected a Pittsburgh accent and promptly spent the next hour chatting with media members from his hometown.

"I can guarantee you," Cherpak said, "that if it was him and a reporter from the McKeesport Daily News, or like (ESPN's) Adam Schefter, you know whom he's going to first. There's no question."

Tomsula's annual two-week trip home — the one where he has stayed at the house he grew up in, and his kids and his sister's kids sleep over at each other's — is planned around the Football Camp for the Stars.

Like everything else for Tomsula, it's a family affair. Some cook, some welcome the families, some decorate. The children serve as waterboys and cheerleaders. Friends help run it, donating food, equipment and their time.

"We look forward to it every year," Betty Jo said. "We get so excited. Those children are just wonderful."

Sunday at Heinz Field, Novak will be as proud to have a former player — Tomsula — on one sideline as an NFL coach as he is to have Steve Meyer on the other. A former receiver at Woodland Hills, Meyer is in his first season as a Steelers coaching assistant after spending two years as a scouting intern.

Meyer met Tomsula through Novak.

"(Tomsula) is an awesome individual," Meyer said. "He's someone you kind of always knew about because he is a Pittsburgh guy. He's hard-working and has that Pittsburgh mentality."

Both Meyer and Tomsula were shaped by Novak, who said he was brought to tears when he heard from Tomsula the day he was going to help coach the 49ers in the 2013 Super Bowl.

"I was in church, and I got a message from him that said, 'Coach, I just wanted to thank you for everything,' " Novak said.

"I'm just so proud of him. He doesn't forget where he came from. Nothing about him is fake. He's really just an honest and sincere, caring person. And nobody is going to outwork him.

"He's a true success story."



Pittsburgh cradle of coaches grows with 49ers' Jim Tomsula

By Gerry Dulac Pittsburgh Post-Gazette September 20, 2015

Jim Tomsula loves the drive through the Fort Pitt Tunnel to Downtown, especially the way the city opens its arms on the other side. "The only city in the world with an entrance," Tomsula says with more than a sprinkle of hometown pride.

And he especially enjoys going home to West Homestead, to his parents' home on Dogwood Drive, to sit in the backyard, drinking a beer and eating pizza, probably from Pizza King in Munhall.

"My mother and father are the world to me," Tomsula said. "My father worked three jobs my whole life. My mother took care of the family. Our mother was diagnosed with breast cancer when she was very young. Five times later, she is still with us. Talk about tough and fighting.

"Those things stick with you. Don't let your pride get in the way of a day's work. Work your tail off. Take care of your family. That's my family. That's what they do. They all just go to work. They have a responsibility, like everybody in that area. That's why we are so proud to be from Pittsburgh."

Coming back to his hometown is nothing rare for Tomsula, a Mon Valley kid through and through. He does it for a couple of weeks every summer with his wife and three kids, embracing the steps he took as a youth that ultimately led him to where he is today as the rookie head coach of the San Francisco 49ers.

Tomsula, 46, went to St. Therese Grade School in Munhall, spent two years at Central Catholic High School because Father Joseph Nee said he needed a little discipline, then transferred to Steel Valley, where he played football for George Novak and learned a lot of what he knows about coaching.

Today, though, when he is on the sideline at Heinz Field, approximately seven miles from where he grew up, none of that will matter to Tomsula, the grandson of a Hungarian immigrant.

"This isn't a family trip," Tomsula said. "We got a game to play."

Tomsula might seem out of the place in San Francisco, which is as much like Homestead as the Golden Gate bridge is to Hi-Level Bridge. His Pittsburgh accent, unmistakable to this day, draws quizzical looks in the Bay Area. But, so far, he is undefeated as head coach of the 49ers, bearing a 2-0 record that includes his one-game stint as an interim coach in 2010 when Mike Singletary was fired.

And he is focused on facing the team he worshipped when he was a kid in the Mon Valley.

"Yeah, I am from there, I love it there, but I am not making that kind of connection on this," Tomsula said. "This is a football game. We have to go. I am going to try to make sure I don't let myself go there. I am not there now. There's no social activities scheduled."

Tomsula is not the first head coach to experience such a return to Western Pennsylvania.

Join the club

Tomsula is the latest Western Pennsylvania native to become a head coach in the NFL, joining a list as long as it is impressive.



He joins two other current coaches who are from the area — Mike McCarthy of the Green Bay Packers, who grew up in Greenfield, not far from Tomsula, and went to Bishop Boyle High School; and Marvin Lewis of the Cincinnati Bengals, who grew up in McDonald and went to Fort Cherry High School.

Tomsula's brother-in-law went to high school with McCarthy, who is in his 10th season with the Packers. Lewis, the second-longest tenured coach in the NFL, and McCarthy worked on the same Pitt staff under Paul Hackett.

"There are two two types of people — people who are from Western Pennsylvania and people who wish they were from Western Pennsylvania," McCarthy said.

They are just the latest wave. Before them, the list includes Bill Cowher (Crafton), Mike Ditka (Aliquippa), Marty Schottenheimer (McDonald), Jim Haslett (Ben Avon), Dave Wannstedt (Baldwin) and Todd Haley (Upper St. Clair). They were all NFL head coaches in the 1990s and 2000s.

At one point, Western Pennsylvania products made up nearly 16 percent of the head coaches in the NFL. In 2006, five from that list — Cowher, McCarthy, Schottenheimer, Lewis and Haslett — were running NFL teams.

In 2003, Lewis and Schottenheimer had a rare meeting when the Bengals played the San Diego Chargers — two head coaches from the same high school. It is believed to be the first time in NFL history that has happened. Lewis and Schottenheimer went to Fort Cherry. When Schottenheimer was young, his babysitter was Lewis' aunt.

But that's not all. Go back further and the list grows some more: Joe Walton (Beaver Falls), Joe Bugel (Munhall), Chuck Knox (Sewickley) and Ted Marchibroda (Franklin) were NFL head coaches. So was Mike Nixon (Masontown), who coached the Steelers and Washington Redskins in the 1960s.

It used to be that Western Pennsylvania was known as the cradle of quarterbacks. Now the area has become a cradle of coaches.

"They were talking about all the quarterbacks from Western Pennsylvania one time and they asked Joe Montana what's with all the great quarterbacks," Wannstedt said. "Joe said, 'I don't think it's the water, it's the Iron City beer.' So that's my statement and I'm standing by it."

Wannstedt coached two NFL teams — he compiled an 82-86 regular-season record with the Chicago Bears and Miami Dolphins — before becoming the head coach at Pitt, his alma mater. Like so many of the other coaches, he came from a working-class family — his dad was employed at J&L Steel — and learned the importance of work ethic and commitment.

"We all kind of came up with the mentality that nothing was for nothing," said Wannstedt, who graduated from Baldwin High School ijn 1970 and was the head coach at Pitt from 2005-2010. "You had to earn everything. If it was tough times, you had to work your way for it.

"My dad worked in the J&L steel mill. My way out of the steel mills was going to be in athletics. If I was going to college, it was going to be through football."

Cowher, McCarthy and Ditka are the only coaches from Western Pennsylvania to win a Super Bowl. Tomsula's 49ers have won five of them — one fewer than the Steelers — but they were all before he first joined the franchise as a defensive line coach in 2007.

"When someone grew up here, you just kind of know the environment they grew up with," said Cowher, who won his only Super Bowl in 15 years with the Steelers in 2005. "We all had the same environment, the same work ethic, the same values, and they're very strong values. They kind of permeated in us and led us on our paths. It all started back here and how you were brought up."



They all came from working class families. Tomsula's dad taught at Boyle High School among his several jobs. McCarthy's dad, Joe, owned a bar in Greenfield. Cowher's dad was an insurance auditor.

"We all know there's a little bit of a pulse here in Western Pennsylvania," said Cowher, who went to Carlynton High School. "Football is very important, it's important to the communities. You see football around the country, but in western Pennsylvania it kind of represents your area.

"Those suburban cities are identified through its football teams. You're kind of brought up that way. You represent more than your team, you represent your community. It's bred in you early."

Big break

That's what happened with Tomsula.

Too small to play offensive line at a Division I-A college after high school, he accepted a scholarship to Middle Tennessee State and later transferred to Division II Catawba College in North Carolina.

He began his coaching career as a high-school assistant under Novak at Woodland Hills, then coached in volunteer positions at Catawba and Charleston Southern, all the while working odd jobs at night to make extra money to support his family.

Tomsula finally got a break when Lionel Taylor, a former NFL player who worked as an assistant coach with the Steelers in the 1970s, hired him to coach in NFL Europe. He spent nine years coaching in Europe, eventually rising to defensive coordinator and finally head coach of the Rhein Fire in 2006.

One year later, he was in the NFL as a defensive line coach with the 49ers. Eight years later, he is returning home to the city he loves, where his mom and dad and sister Jill still live, as their head coach.

"It's good people, tough-nosed people," Tomsula said of Western Pennsylvania. "If they have a problem with you, they are going to let you know. Other than that, they are going to be good people and help you out. They aren't going to play around with a lot of B.S. You do things because they are the right thing to do. That's what I get from my family. My family is straight Pittsburgh."

So is Tomsula.



The Big Interview: Jim Tomsula

By Neil Reynolds NFLUK.com September 8, 2015

After driving six hours through the night for an early morning meeting with Jim Tomsula in August, I'm in dire need of a caffeine boost as I enter the office of the 19th head coach in the history of the San Francisco 49ers.

Following the obligatory rib-busting hug that he has been dishing out since we first met on an England Monarchs practice field in 1998, Tomsula cuts straight to the chase and offers me some "fancy s***" coffee from a machine in his office, while he goes in search of his preferred "rocket fuel" that sits off to one side in a well-used pot.

And there, in a nutshell, is the essence of a man who has been much talked about during this past offseason. There are no airs and graces when it comes to Jim Tomsula. There is no façade or false front – what you see is very much what you get from the man charged with holding the 49ers together following the franchise's high-profile parting of ways with Jim Harbaugh.

Tomsula is an excellent teacher and a great motivator of players. It is rare to find a Tomsula-coached player who would not run through a wall for him. But he has, largely, operated in the NFL shadows. A bit of grunt work is perfectly fine with this former defensive tackle – he is at home among the expletives, blood, sweat and tears that frequent the world of the defensive lineman.

With that in mind, it should not have been that surprising to see the former defensive line coach struggle through his first few media duties after being named the new leader of the 49ers on January 14, 2015. Thrust into the spotlight, Tomsula had some new challenges to tackle.

"The biggest thing I've needed help on is dealing with the media," Tomsula admits. "I'm not an eloquent speaker. If it comes into my mind, it comes out of my mouth. And I'm fine with telling you, 'I don't like you' or 'I don't like your shirt.'

"Now I understand that if I stand up in front of a microphone and say that, I've just spilled a whole lot of stuff on a whole lot of people. So there is a responsibility that goes with being a head coach. I don't read the newspaper and I don't turn on the TV because I stay in my little football Ia-Ia land. But I have to get better at that."

Tomsula learned very quickly that there is a lot of attention on an NFL head coach. Sitting with us in his office as we chat about life in the NFL is 49ers Vice-President of Communications Bob Lange. One of the very best in the business, Lange has offered plenty of tips to Tomsula but also understands that while his new head coach may become more polished in the coming months, his true personality and approach will not change all that much because of a job title.

"Bob comes in every morning and tells me what I need to know," Tomsula reveals. "I've never been an internet guy and I'm not a newspaper guy. And he came in the first couple of weeks and months I was here and his face would be down. Then he would laugh and say, 'You really don't know? You're getting crushed!'

"I said, 'Well, my wife was happy with me and the six friends I have were happy with me. My family's good, my friends are good and I'm watching how hard my players are working. I'm not worried about all that stuff."

When you consider Tomsula's long and globe-trotting route to the NFL, it's little wonder he refuses to let some media criticism get him down. The 47-year-old has coached in America, England, Scotland and

Germany and there have been plenty of sacrifices made along the way. He has gone from working in relatively small schools in the United States to holding one of the 32 most coveted coaching jobs in the world.

"Nothing I have done in my coaching life has been traditional," Tomsula laughs. "It's not a clean path like going to college and then taking the next job and so on. That's not happened – it's all non-traditional."

Tomsula's coaching journey has been well documented, if not a little over-hyped, in his opinion. After playing as an unheralded defensive lineman at Middle Tennessee State and then Catawba College in North Carolina until 1988, Tomsula took a graduate assistant job at his alma mater for the 1989 season.

In 1990, he spent a year coaching defensive line at Woodland Hills High School in Pennsylvania but then moved away from the gridiron, opting instead to take a six-figure job selling medical equipment for a company called Thera-Kinetics.

But he wasn't happy.

The coaching bug never stopped nipping away at Tomsula and in 1992 he eventually relented and took an assistant's job at Charleston Southern for a mere \$9,100 per year, supplementing his salary by working as a janitor, a newspaper delivery man and a wood-cutter.

After another two years out football during which time he worked as a sales rep for Cisco Foods, Tomsula dived fully into coaching as an unpaid volunteer assistant at Catawba College during the 1997 season. It was a time that required great sacrifice from Tomsula and his family.

Tomsula refers to that season as "the homeless period." He packed his wife, Julie, and their young daughters, Britney and Brooke, off to family in Florida and then lived out of the back of an old red Cadillac that had been given to him by an uncle.

Tomsula would coach during the day and return to his car at night to sleep, with only his black Labrador dog and his cat – complete with litter box in the car – for company. He would hang his suits on a rail in the back of the Cadillac, slept in car parks and showered in the school's locker rooms.

But he refuses to believe it was a tough time, even to this day.

"Some people live in their car because they have to," Tomsula stresses. "I did not and that is the point I like to make. That was a choice we made. That is a big difference. There are some people who have terrible times and deal with terrible hardships. I did not.

"People try to take those who are going through terrible things and put me in that category. That's not where we were."

Tomsula worked his way back onto the pay roll in 1998 and called his family back from Florida. They lived in a modest house without heating but they did have a phone and when he received a call from England Monarchs head coach Lionel Taylor, his European adventure was about to begin.

For the next nine seasons, the always-energetic Tomsula would work his springs in Europe and his college football campaigns at Catawba College. He started out with the Monarchs in 1998, served as defensive line coach for the Scottish Claymores from 1999-2003, defensive coordinator of the Berlin Thunder in 2004-2005 and as head coach of the Rhein Fire in 2006 before the 49ers and the NFL came calling in 2007.

Every step of the way, Tomsula's reputation as a teacher grew and he became a favourite – with his players, the fans and the media in each of those markets. He always gave his time freely and made everyone who met him feel important and special.



"Football is 100 per cent about people," Tomsula states. "Why did you get in it? Why did I get in it? Because this game – if you let it – teaches you so much about life. It affects your life. It teaches you all those wonderful things that people like to talk about... teamwork, doing something bigger than yourself, helping your buddy, giving somebody a hand and picking them up off the ground, fighting through something and having mental toughness.

"All those wonderful bastions in life that you get sappy about, you can get from the game of football. It's all personal relationships."

As he built relationships across Europe, Tomsula learned from some wise mentors and constantly filled notebooks with ideas ranging from blitz packages on certain downs to how to run a practice and even an entire football team. While he was teaching his players on the field, Tomsula was learning and growing as a coach.

So how much did NFL Europe help him get to where he is today?

"That was my entire development," Tomsula insists. "Think about some of the coaches I worked with... Lionel Taylor, Tony Allen, Jim Criner, Rick Lantz, Bob Valesente, Don Lawrence, Ray Willsey. Think about how many hotel lobbies – I don't want to say bars – I was sitting in with those guys who had been in Super Bowls and had spent their coaching lives in the NFL.

"I would be sitting in a town in Germany or in a pub outside London and they would sit there and teach me football for three or four hours at a time. We were running plays with cups and napkins and salt shakers and pints. We're moving all these things around on the table and those guys were teaching me football. Everybody was getting developed in that league from the PR intern to the general manager."

As they travelled around Europe, the entire Tomsula family embraced the experience, which made their sometimes-nomadic lifestyle much easier to handle.

"I had it easy," Tomsula states. "I was coaching football and I had that group that no matter where I went in the world I instantly had a connection to those people. My wife did not. So my wife had to move to a lot of different places. I thought it was great but she would tell you that she thought it was great, too."

As someone who worked hard to develop the sport of American football and to help locate and tutor international stars such as Sebastian Vollmer, of the New England Patriots, Tomsula is delighted to see the NFL's growth and success overseas – but he is not all that surprised.

"We lived it and we can't expect everybody else to see it through our eyes," Tomsula suggests. "They can't fathom it. I'm not blown away by it because I've seen it. The British fan base is passionate, it's there and they want it. They want to grab the NFL and run with it and they want their own.

"Right now, we're talking London and that city in itself is awesome and the venue is great. But it's there in all of Europe and those fans want something. I happen to be excited about the fact the NFL is not kneejerking. I refrain from getting into the business side of things because those people have been doing it every day and I've been away from it, but the one thing that excites me is that it's not a quick decision type of thing. It's very methodical, it's thought through and it's being rooted for the long term and that excites me."

When I met Tomsula in Santa Clara in August, the start of the regular season was still a few weeks away. But his excitement and enthusiasm for the task at hand was clearly evident, even though the 49ers have been rocked by more than a dozen high profile departures including the likes of Patrick Willis, Justin Smith, Aldon Smith and Chris Borland since last season.

"We're really excited about the roster we have," Tomsula insists. "We talk about outside the building and inside the building – I'm only concerned about what's inside the building. I see the energy levels of the guys who are here and I couldn't ask for any more.



"I am not a perception guy, I'm a reality guy. When we talk perception, we're worrying for no reason. If we can just handle the reality, we're good. The reality is that we have enough older guys to keep everybody on the tracks and we have enough young guys to bring that energy and to fly around. It's a great mix."

One young player who will be key for the 49ers is fifth-year quarterback Colin Kaepernick. Like Tomsula, Kaepernick made plenty of headlines during the off-season for working out with Kurt Warner in Arizona. The media talk suggested Warner was heavily involved in making Kaepernick more of a pocket passer with greater awareness through the playing of flag football.

Again, keeping it as real as ever, Tomsula cut that relatively big story down to size when he revealed that Kaepernick spends every off-season working on some aspect of his game and his work with Warner has been no different in that regard this time around.

"Colin Kaepernick was not broken," Tomsula stresses. "He was not a guy who was broken and who had to go and get fixed. Every year he works on the things that he and (offensive coordinator) Geep Chryst talk about. He and Geep make a list and then Colin goes and finds somebody to work with because he can't be here doing it because of the Collective Bargaining Agreement and the timings associated with that.

"We were 8-8 last season and Colin Kaepernick was our quarterback. He's going to get way more credit than he deserves when we win and he's going to shoulder all of it when we lose. That's just the way it is. But Colin is very intelligent and he works like crazy – he is one of those guys you have to throw out of the building. He works like crazy with the physical and he works like crazy with the mental."

As we wrap up our time together, I think about some of the great names associated with the 49ers over the years... Joe Montana, Steve Young, Jerry Rice and the great Bill Walsh. And part of me wonders if Tomsula will take time to think about his place in this great franchise's history when he serves as San Francisco's full-time head coach for the first time when they host the Minnesota Vikings on Monday September 14.

I should have known Tomsula would be all business and have little time for such sentiment. He cannot waste a single second thinking about himself when he is adamant his team comes together and fights for each other in Week 1 and every day beyond that during the 2015 season.

"I feel a sense of responsibility and this team is getting everything I've got," Tomsula concludes. "I don't have a confidence problem and I think I enjoy every day. If it's funny we laugh, if we're sad we cry and if we're mad we yell. But we have to make sure we dot every 'I' and we don't go screwing it up.

"I've got to be able to do my job. People are depending on me to do my part and I'm depending on everyone else to do their part. We all just need to do our part. I don't care who comes up with the right answer, so long as we get the right answer. That's a team, isn't it?

"I'm so fired up because we have good men who are really good at what they do. We're the San Francisco 49ers and we're a collection of people coming together.

"This is not the Jim Tomsula Show."



49ers coach Jim Tomsula: Man of steel

By Matt Barrows Sacramento Bee September 7, 2015

SANTA CLARA -- "Just pop it back in."

Bill Cherpak heard that request perhaps a half-dozen times while playing football at Steel Valley High School a few meandering miles down the Monongahela River from Pittsburgh. The appeal came from his best friend and fellow defensive lineman, Jim Tomsula, whose shoulder had come out of its socket yet again.

Nowadays that type of injury would halt the game. Tears would flow. Trainers and doctors would rush onto the field. The player would see a specialist, and his arm would be in a sling for weeks.

During the early 1980s in steel-forged Homestead, Pa., if your shoulder came out, you merely got the guy next to you to shove it back with the palm of his hand as if he was jamming a loose floorboard back in place.

"If Jimmy's shoulder popped out today, he'd be sitting on the oak for the rest of the game and maybe two or three more," said Tomsula's uncle, Robert Cloherty.

In the working-class neighborhoods where Tomsula grew up, everyone had a nickname. Cherpak was, and still is, "Cherp." Cloherty is called "Uncle Tic."

"My name is Cloherty – C-L-O-H-E-R-T-Y," he said. "And everybody would pronounce the name 'Clockerty.' Clock. Tick-tock. That's how I got this name."

The population is African American, German, Hungarian, Irish, Italian, Polish, Slovak and every combination in between. It's egalitarian and emphatically without pretense. (For example, while Tomsula and his groomsmen wore tuxedos to his wedding, they didn't wear shoes.)

The unifying force: Homestead Steel Works.

At its peak during World War II, the mill employed 15,000 people who made the armor plate that fortified tanks and battleships. Homestead steel forms the backbone of the Empire State Building, the Verrazano-Narrows Bridge and the Willis Tower, still commonly referred to as the Sears Tower, in Chicago.

The sports teams at Steel Valley High are the Ironmen.

"His parents, my parents all grew up around the mill," Cherpak recalled. "That's what you did. I remember when we were young, we'd go pick up our grandparents at the mill after they worked 4 (p.m.) to 12 (a.m.). Everyone had that work ethic from early on because you saw that all the time. It was instilled in you. It was expected more than anything."

After the war, the mill began a slow decline, and the sprawling facility closed in 1986. But the ethic remained.

It's what impelled Tomsula to mop floors at a Piggly Wiggly supermarket, split wood for \$55 a truckload and deliver newspapers to boost his \$9,000-a-year income when he was an assistant coach at Charleston (S.C.) Southern in 1992. It kept him going when he was living out of a red Cadillac Deville – given to him by Uncle Tic – when he took a post as an unpaid volunteer coach at Catawba College in Salisbury, N.C., in 1997.



"He's a worker," Cherpak said. "It never bothered him, and he never complained. If something needed to get done, he did it."

The 47-year-old Tomsula, who stands 5-foot-10, has the out-of-central-casting physique of a plumber or a worker eating from a metal lunch pail high atop a steel girder. Knee and hip injuries from his college playing days give him a waddling gait. He keeps the top of his shirts decidedly unbuttoned, showing off a mane of hair and a gold chain. He has an impressive Tom Selleck-like mustache that has inspired not one, but two, parody Twitter accounts.

He got into weightlifting at an early age and used the power he gained to become a standout high school wrestler and interior lineman on both sides of the football.

"Jim Tomsula is a very, very strong person physically," said Uncle Tic, who recalled that Tomsula, Cherpak and their buddies used to get around town in an orange, 1979 Chevy Chevette with racing stripes. Once, when they encountered a particularly tight parking spot, the guys stepped out of the car, lifted it and walked it into the space.

Tomsula's coach at Steel Valley High was George Novak, who has coached in the area for 38 years. Twelve of his former players have reached the NFL, and more than 100 have received Division I scholarships.

Novak – 'Nov' to those who know him – noted that Tomsula was neither his most talented nor his brightest pupil.

"He clowned around a lot," he said.

One of his favorite stories involves a playoff game in which Tomsula and Cherpak were given 15-yard penalties because they weren't wearing the proper pads. Novak had warned them of the infraction many times. He figured they didn't want to wear their girdle padding because they didn't want to seem lumpy to the girls watching from the stands.

Cherpak laughed at the coach's interpretation.

"We didn't want to wear any pads in our pants because we just didn't like them," Cherpak said. "We just pretended like we didn't know. We felt like we were he-men, (that) we didn't need them."

Cherpak went on to play offensive guard at Pitt. He's now the head coach at Thomas Jefferson High in nearby Jefferson Hills, Pa. He said that if Tomsula had been a few inches taller, he would have been in high demand from all the top schools. Instead, he went to Division I-AA Middle Tennessee State before transferring to Division II Catawba.

Still, he was one of Novak's favorites because he was tough, tenacious and had strong morals.

"He never backed down from a fight, and he always stood up for the right side," Novak said. "If someone was being a bully, he wouldn't stand for it."

When Tomsula's college career ended, Novak hired him as an assistant. Tomsula spent only a season there but honed perhaps his greatest coaching gift, his compassion and understanding for his players. Apologies to Vince Lombardi, but winning wasn't the only thing in the neighborhoods downriver from Pittsburgh.

Early that season, Tomsula groused about one of the team's defensive players. He was bad news and a poor fit in the locker room. Get rid of him, he told Novak.

The older coach first calmly dismissed the complaint. But when Tomsula persisted, he called the young assistant into his office and spelled out the situation as forcefully as Tomsula had ever witnessed from his



former coach: As long as the player was on the team, he stays in school, Novak said. If we take football away from him, then he drops out and he's back behind the bar on Braddock Avenue selling drugs.

Novak closed with this: "He's going to be here tomorrow. Are you?" Then he turned and walked out the door.

Tomsula said he'll never forget the conversation and the lesson.

"George Novak looked through his decisions – what's going to happen afterward? What's the domino effect? Where do the dominoes fall?" he said. "I think that's why I look at things the way I do. He really gave me the true essence of what sports should be about, the purity of it that makes it awesome. Sadly, in this day and age ... well, we've got to get back to it."

Like Novak, Tomsula has a soft spot for the underdog. Players with odd backgrounds or atypical body types never are dismissed outright. Tomsula says it means you just have to work a little harder to develop them, something he did first at Catawba, then NFL Europe and finally with the 49ers.

The team's roster has been filled with late-round or undrafted defensive linemen, from Ricky Jean Francois to Ian Williams to Tony Jerod-Eddie, all of whom credit Tomsula with their NFL careers.

And it isn't only players who are loyal to him.

Tomsula was universally roasted in January for his introductory news conference in which he seemed to go off on a bizarre tangent in recognizing "Joan in payroll," "Vilma at the front desk" and "the boys downstairs making that great Mexican feast at Christmas."

The delivery may have been awkward, but the sentiment was real.

Cherpak spent time with Tomsula in Santa Clara after his friend became the 49ers' interim coach at the close of the 2010 season. One night, they watched game film for hours in his office before going downstairs to the equipment room.

"The maintenance guys were down there in the pool," Cherpak said. "And Jim's like, 'Oh, these are my guys!' So we went in and talked to all those guys. He turns to me and goes, 'This is where you find the real people."

The 49ers went on to beat the Cardinals in the season finale, 38-7. Among the first to greet Tomsula after the game were the same crew from a few days earlier.

"There they were waiting for him to congratulate him," Cherpak said. "And that's just him. Everybody's the same to him. It doesn't matter who you are, if you're on top of the world or struggling. That's who he is."



Tomsula learned to connect with players at tiny Catawba

By Ann Killion San Francisco Chronicle August 23, 2015

Catawba College is a small Division II school and, as such, not a place with a lot of amenities. But when Jim Tomsula was on the coaching staff, he made sure his players had a training table and an academic tutoring center. Of sorts.

The training table was a loaf of bread, a bunch of bananas, and jars of peanut butter and jelly that Tomsula would bring to the field to feed his players.

The academic center? That was Tomsula's dining-room table, where 19- and 20-year-old football players would study alongside his 7- and 9-year-old daughters, learning geography together on a light-up globe.

"This wasn't USC or Notre Dame, with a \$4 million tutoring center," Tomsula said. "They just needed a quiet place to study. They needed to eat some real food to gain weight. At Division II Catawba, kids — no matter where they came from — they don't have money."

Universal lessons

Tiny Catawba College, enrollment 1,300, is certainly not USC or Notre Dame. Nor is it a traditional launching pad for a head-coaching career in the NFL. But Tomsula's approach to coaching and to players, developed at Catawba, is the same one he brings into his first season as head coach of the 49ers.

The 49ers promoted Tomsula, who never spent a season as anything more than a position coach, in large part to heal a culture the bosses had decided was broken. To be a friendlier, more nurturing presence than his predecessor, Jim Harbaugh. While Tomsula's mastery of the technical side of the job is unknown, his credentials as a motivator and mentor are strong. And that path began at Catawba.

Tomsula once described himself as "Jim nobody from nowhere," and while Catawba isn't quite nowhere, you might be able to see nowhere from its front porch. The school was founded in 1851 in Salisbury, a sleepy southern town most famous for being the site of a prisoner-of-war camp during the Civil War. Catawba sits outside of town on West Innes Street — if you cross Grants Creek, you've gone too far.

The football team plays in the South Atlantic Conference, against opponents like Lenoir-Rhyne, Tusculum and Mars Hill.

Non-traditional path

The little school is the incubator for Tomsula's career, first as a player and then as a coach.

"There's nothing about my path that's traditional," Tomsula said. "I just wanted to coach and pay the bills. I never said, 'I want to get to the NFL."

Tomsula, 47, grew up in a mill town outside Pittsburgh. He became noteworthy among his childhood friends because he could cornrow hair. He went to Middle Tennessee State out of high school, but a shoulder injury derailed his career there. He found a landing spot at Catawba and played for two years. There, he met his future wife, Julie, who was in the school's sports medicine program. When a knee injury ended his career for good, Tomsula became an assistant in his final year of school.

He tried coaching after college — high school, then at Charleston Southern. But he had two young daughters and felt the need to make better money than coaching could offer. Finally the pull of coaching

was too strong, and with Julie's encouragement, he packed up his car and drove back to Catawba to become an unpaid assistant, working with the defensive line.

One-car apartment

Julie and their daughters went to Florida to stay with family. Tomsula — the story is now lore — lived in his car with the family dog, the cat ... and the cat's litter box. His suits were hung in the back seat for his day job selling entryway matting on straight commission, and he did his best to make sure the cat hair didn't stick to his work clothes.

"I parked under a nice shade tree," he said. "I'd take the dog out to the field. Walk across the parking lot to the gym and have a shower."

His players didn't know he was living in the car.

"I just knew he had a lot of stuff in there," said Radell Lockhart, now an assistant coach at Catawba.

Lockhart said Tomsula was one of the best coaches he ever had.

"He was a very good teacher," Lockhart said. "But it's more than what he does on the field. He was like a father figure."

Eventually, Tomsula moved out of his car and into a rundown little house across the street from campus, owned by the school. Julie and the kids joined him, and they became part of the Catawba family.

"My main takeaway with him is how he interacted with players," said Curtis Walker, who was an assistant on the staff alongside Tomsula and is now the head coach at Catawba. "He has the ability to get the best out of players. He truly cared for them and would do everything to make them successful. Not just on the field."

Tomsula didn't want his players wasting their money on unproven supplements, so he brought them peanut butter sandwiches. Julie would bring cookies and snacks to the field after practice. Their front door was never locked, and players would walk right in, to chat or study. At Thanksgiving they would invite the entire team and line up tables through the living room and dining room, into the kitchen, commandeering neighbors' ovens for multiple turkeys as well as china and silverware because Julie wanted a properly set table, not paper and plastic.

"I've always said the greatest gift I could give my children was to raise them with football players," Tomsula said. "And I think my wife and children brought out the best in them."

Hands-on approach

Tomsula began spending his summers coaching in NFL Europe, also living in the same hotels with his players. That path eventually brought him to the 49ers in 2007.

But no one back at Catawba expected him to end up as head coach of the NFL team.

"I didn't," Lockhart said. "He doesn't have the personality. He doesn't like a lot of attention. But he'll get used to it."

Tomsula's hands-on approach to his players, his strongest asset coming into his new challenge, was developed at Catawba.

"Due to limited resources available at schools this size, you have to interact with so many different circles in a young man's life," Walker said. "It's very intimate, personal. How to schedule class, handle their academics. You have to be involved in all aspects of the development of a player." "You can give a player a great sense of family," Walker continued. "Of home and comfort. And Jim did that, along with Julie and Britney and Brooke. The players saw that he was more than just a guy on the field. That he was the best father and husband he could be."

Lockhart said he thinks what Tomsula perfected at Catawba was "connection."

"You've got to make people want to run through a brick wall for you," Lockhart said. "And everyone he coaches, that's what they do. If you show respect to players, they'll show respect to you. He has the knack of getting anyone to do stuff."

New 49ers fans

In this small Carolina hollow, most residents are Panthers fans or Steelers fans. But on Sundays this fall, many will be rooting for the 49ers.

"We here at Catawba appreciate the level of exposure that Jim Tomsula and his association with the 49ers have brought to Catawba," Walker said. "We're very proud of him having this opportunity."

An opportunity that few along this untraditional path expected.



Football: 49ers coach Jim Tomsula talks social media & more at high school media day

By Darren Sabedra San Jose Mercury News July 24, 2015

For nearly five hours in the 49ers' plush interview theater at Levi's Stadium, representatives from one high school football team after another were ushered onto the stage that the pros use.

It was media day, for high school football.

In those nearly five hours Wednesday at the MaxPreps/USA Football/49ers Youth Football event, we learned that coaches take the sport's increasing safety standards seriously, that virtually everyone is optimistic in the weeks leading up to preseason practice and that Serra is certain its season will end when the regular season does because of section sanctions.

We also learned that 49ers coach Jim Tomsula is frightened to death of social media and willing to share his views about the dangers of off-field troubles — something that has put his team in the headlines far too often.

The rookie head coach entered the theater a couple of hours into the program and spoke for about 10 minutes.

"Be careful, gosh, be careful," Tomsula said about social media. "I'm learning a lot about it. I don't know a lot about it, other than my children, my daughters, are teaching me something about it. I'm a paranoid mess with it. But I'm learning about it, and there are ways to use it the right way, and there are things are you can do with it that are good, and I am learning that side of it.

"But it still scares the heck out of me. So please, please, please, please, please be careful and go back to your guys and the things are you're learning, pass it on."

Tomsula reminded the players, most of whom senior captains, that leadership includes a lot of responsibility.

"The big thing we talk about with the 49ers is what happens between 5 o'clock in the afternoon and 8 o'clock in the morning," Tomsula said. "Guys, that affects what happens on the field. Can't separate it. You don't live like a champion for two hours.

"You don't live like a special guy. People think they can take this hat off, put another hat on. You can't do that. It's all about one way of living. Unfortunately, we learn too hard in our society right now. It's good to wake up in the morning and not try to figure out what you did last night. It's good to wake up in the morning and not try to figure out, oh gosh, that sinking feeling in your stomach because you did something wrong.

"Try to do the right things. Listen to your coaches. They're trying to help you. But you guys have been put in a position to help the other guys. This is huge, man. This is high school football, senior year. It's huge. It's exciting. It should get you fired up. You should enjoy every minute of it. It's the last thing you think about when you fall asleep and the first thing you think about when you wake up in the morning."

Tomsula, of Pennsylvania roots, said he had just spent time in his home state, visiting his high school head coach and assistants.

He noted that they had a "profound effect" on his life.



So much that Tomsula still goes to high school games even now. He said it is the one level of football he pays to see.

"What we do, used to do it with my daughters, now we do it with my son, on home games on Friday nights, we get in the car and we look for lights," Tomsula said. "Don't know where we're going. I"ve been out here nine years now, but I am from the East Coast.

"We get in the car. We look for lights. We start about 6:30, 7 o'clock, sometimes I'm running late, gotta work. Then we find a field. We go to a game. We get out, we go to a snack bar and that's dinner and then watch high school football. I usually know one team that's playing because it usually says so on the scoreboard of the stadium.

"Then we figure out who they're playing against. Does't matter. It does not matter. You are playing the game at its greatest time. High school football. Friday night football. That is just the absolutely perfect time. Enjoy the heck out of it."



Don't Bludgeon the Man

By Emily Kaplan MMQB.com July 22, 2015

The most recognizable man in San Francisco is going unnoticed in his hometown. It's an overcast Friday in late June, and new 49ers coach Jim Tomsula is nursing a 31-ounce coffee on the patio of a Starbucks in Homestead, Pa., just on the outskirts of Pittsburgh. He's packing a wad of tobacco in his left cheek (a regular habit), wearing a nylon tracksuit (his sartorial preference) and sporting the kind of thick, dark mustache that harkens back to the leading men of 1980s TV shows ("a mustache to be reckoned with," according to his mustache's parody Twitter account). A group of teens loudly gossips at an adjacent table, and a steady stream of shoppers walk through the strip mall. Nobody stops to look twice at Tomsula.

If he had his way, this would be the norm. No fame, no media attention, no conjecturing about who he is or what his team will be.

"I don't care about perception, I care about reality," Tomsula says in a husky voice that sounds like the natural bark of football coach. "I try not to read what's out there, but sometimes I do and just laugh. I mean, some of the reports out there couldn't be further from the truth. It's the exact opposite of the reality that I'm dealing with. The exact opposite! Seriously, the exact opposite!"

He spits out the tobacco.

"But, I guess, that's the NFL."

In a league in which perception is everything, Jim Tomsula was a nobody before mid-January, when he made the gargantuan leap from defensive line coach to one of the NFL's Chosen 32. After being introduced to the press, he sat down for an exclusive one-on-one with the TV network CSN Bay Area that had all the makings of an SNL skit. Like his press conference, this four-minute interview was full of uncomfortable pauses, mutterings, contradictions and non-answers. To one question he replied, "I wouldn't not say that. I wouldn't say it either." His predecessor—the gauche and irascible Jim Harbaugh, he of the khaki pants and beige answers—suddenly seemed as eloquent as a Shakespearean actor. Asked to define a successful first season, Tomsula said, "Uh...that's yet to be determined. I mean, uh, we're gonna, uh, we're gonna win today. That's, our, uh, uh, you know, it's, it's one week calendars once you get into the season. So that's the way I look at it."

And so everyone looked at Tomsula for what he was: an unpolished assistant who had been promoted so far out of his depths that it was impossible not to wonder if the front office, having grown tired of clashing with Harbaugh, had installed a puppet whom the powers-that-be could control. As Tim Kawakami from the San Jose Mercury News wrote, "Tomsula will say the things the 49ers want him to say, in the way they want him to say it."

Then, as if perception couldn't get any worse, Tomsula's players started bailing on him.

General manager Trent Baalke shoots down the idea of a "mass exodus" or a "domino effect," but it was hard not to wonder about the sudden departures.

In March, stalwart linebacker Patrick Willis said a teary goodbye to football. A week later his heir apparent, Chris Borland, stunned everyone by retiring at 24. In May, defensive lineman Justin Smith walked away from the game after 14 seasons. A month later, 25-year-old offensive tackle Anthony Davis cryptically quit. The 49ers also bid farewell to wideout Michael Crabtree, guard Mike lupati and the franchise's alltime leading rusher, Frank Gore, in free agency. Rumors that quarterback Colin Kaepernick was being dangled for a trade only added to the offseason malaise. "Let's put that to rest," Baalke told The MMQB in June. "That's absolutely untrue."



What's undeniable is that Tomsula, who has never been a coordinator in the NFL, is now juggling the most intense expectations of his career. San Francisco's run of three straight trips to the NFC Championship Game went sideways during a tempestuous 2014 season, and fans aren't likely to give the least qualified of eight coaching candidates an extended honeymoon period. But Tomsula isn't fazed. With pop music blaring through nearby speakers and threatening skies looming overhead, he retraces his unlikely journey and ascension, never at a loss for words when describing the obstacles he's already overcome.

"I feel bad when people talk about the grind of coaching," Tomsula says. "My people? They work. That's all they know. And they weren't working for a job they loved, just for the responsibility for their family. Growing up, I was always told never to let pride get in the way of a job."

His great-grandfather was a Hungarian immigrant who worked in the coal mills of Indiana, Pa, where he was hit by a coal pulverizer and died on the job. Despite not knowing how to drive, his widow packed her four kids in the car and crashed twice on her way to Homestead, where she was able to find work washing the floors of churches. Years later Tomsula's grandfather opened a restaurant, Hungarian Village, in the shadow of Forbes Field, the one-time home of the Steelers and Pirates. Tomsula's father worked in the kitchen. When Forbes Field closed in 1970, so did the business. Everyone had to find new jobs.

"I never had a dream to coach in the NFL in my life," Tomsula says. "I'd be happy coaching at any level, anywhere. I just wanted to coach and pay the bills."

Jim Tomsula himself has always been a worker. Uncle Dave taught him how to weld stainless steel in third grade—"that was a big deal," Jim says—and his teenage summers were spent laying bricks, a backbreaking trade that helped mold him into a stout defensive end in high school. In 1985, he left home to play football at Middle Tennessee State, then transferred to Catawba College, a Division II school in North Carolina. That's where he met his future wife, Julie, a student athletic trainer.

"When he graduated, everyone said he should become a coach," Julie says. "He said, 'No, I'm going to go make a lot of money.' "

So Tomsula got a six-figure job in Greensboro selling medical equipment. But it didn't take long for Julie to realize he wasn't happy, and at her urging he walked away from the money. In 1992, Tomsula became an assistant football coach at Charleston Southern for \$9,100 a year.

"They also said we could get our masters," Julie says. "So we thought it was a great deal."

But they couldn't afford books or much else. Tomsula supplemented his income with side gigs, working as a janitor, delivering newspapers, and chopping wood for \$55 every third truckload. It still wasn't enough. His father visited and was flabbergasted to find the cabinets bare. Not even a jar of peanut butter. "What are you doing?" he asked. "You can't provide for a family like this!"

After three seasons, Tomsula returned to Pittsburgh and became a sales rep for a food distributor. But, he says, "I wasn't good at the whole networking thing." Division II and III college teams often called about coaching opportunities, but Tomsula always passed on them—until Julie intervened again. "Life is too short," she said. "Do what you love."

In 1997, Julie took their two daughters, Britney, 4, and Brooke, 2, to stay with relatives in Florida while everything they owned was put in storage. And so began the year that Tomsula lived in a car, a red Cadillac given to him by his Uncle Tic. Tomsula drove the 430 miles down to Catawba and became an unpaid volunteer assistant at his alma mater, charged with strength and conditioning. He slept in parking lots and cleaned himself up in the locker room. To combat loneliness, he kept a black lab and a cat as roommates. Tomsula hung his suits in the back seat, right above the litter box.

"Ah, the homeless period," he says. "Everyone makes it out to be a bad thing, but it really wasn't."



Tomsula sold carpets for commission on the side. The next season, he became a salaried coach. His wife and daughters joined him, and Tomsula moved his family into a \$650-a-month fishing cottage 25 miles away from campus. They didn't have heat.

But they did have a phone line, and former NFL wide receiver Lionel Taylor cold-called Tomsula in 1998 and asked him if he'd be interested in joining his staff in NFL Europe. Tomsula had never met Taylor, but Tomsula had established a reputation as a teacher of fundamentals, making him a desirable assistant for the developmental league.

For the next nine years, the Tomsulas spent their autumns in Catawba, where the school provided oncampus housing, and their summers overseas. He was the defensive line coach for the English Monarchs for one season, the defensive line coach for the Scottish Claymores for five, the defensive coordinator for the Berlin Thunder for two, and then the head coach of the Rhein Fire in 2006.

Every August, Tomsula toured about a dozen NFL training camps, looking for fringe players who might play in Europe. Some teams allowed him to sit in on personnel meetings, and he'd walk away with dozens of notebooks filled with observations of how coaches talked, what they talked about, how they conducted themselves.

In January 2007, Tomsula received a most unexpected call: 49ers coach Mike Nolan was looking for a defensive line coach. Though they played on the other side of the ball, offensive linemen Harvey Dahl and Tony Wragge had returned from Europe raving about Tomsula's mentorship. The 49ers flew Tomsula out for an interview; it was the first time he ever rode first class. Tomsula accepted the job, but first asked Nolan an important question: "I don't know anything about money. Can I live with my family in California and provide for them with that salary?"

Nolan told him yes, and then boosted his salary \$10,000 on the spot.

"I never had a dream to coach in the NFL in my life," Tomsula says. "I'd be happy coaching at any level, anywhere. I just wanted to coach and pay the bills."

It's true that Jim Tomsula knows very little about money. One of the first people he thanked during his introductory press conference on Jan. 15 was Joan from payroll, who doubles as his personal finance adviser. Tomsula has come a long way from that \$9,100 a year job. The 49ers signed him to a four-year deal worth \$3.5 million a year, but the new riches haven't changed him. He also gave shout-outs to Vilma at the front desk and the kitchen crew—the "boys downstairs [for] making that great Mexican feast at Christmas." Every day at 8 a.m. ET, the coach calls his parents at their home in Pennsylvania. He is usually in his office, and he has usually just pulled an all-nighter.

Over the course of Tomsula's eight seasons coaching the defensive line in San Francisco, the 49ers ranked fourth in rushing yards allowed (98.4 per game) and third in points allowed (19.4). He molded Ahmad Brooks (supplemental draft), Isaac Sopoaga (fourth round) and Ian Williams (undrafted) into productive starters. Justin Smith never made a Pro Bowl until he worked with Tomsula.

"As an X's and O's coach, there's nobody better," Smith says. "But he's not going to be doing as much of that anymore. As head coach, he has to do the stuff he hates: dealing with media, dealing with ownership."

Tomsula knows he didn't handle his introductory press conference or the ensuing CSN Bay Area interview with the greatest aplomb. He didn't sleep the night before and was in crunch mode trying to assemble his staff. The communications department carved out an hour to go over any possible questions that reporters might ask, and Tomsula aced the run-through. But he froze in the spotlight. Tomsula says he was singularly focused on returning to his office to continue calling potential assistants. Plus, he didn't want to say anything that could be used against him. If, for example, he said he preferred a certain blocking scheme, would Tony Sparano be hesitant to become the tight ends coach?



The next day, 49ers CEO Jed York told his new coach, "Don't act or try to be someone you think the media wants you to be. From now on, just be yourself."

"If there's ever a time I mess up or seem awkward in an interview, it's because I don't want to lie," Tomsula says. "Really, that's all it is."

"As an X's and O's coach, there's nobody better," Smith says. "But he's not going to be doing as much of that anymore. As head coach, he has to do the stuff he hates: dealing with media, dealing with ownership."

Tomsula handled himself with greater authority in assembling his staff. His first call was to Bill Nayes, the longtime director of football operations under Mike Holmgren in Seattle and Mike Singletary in San Francisco. The job is essentially a chief of staff: part-assistant, part-confidant. From booking travel to scheduling mini-camps, Nayes knows the minute-to-minute needs of a coach. This was crucial for Tomsula, whose only previous head-coaching experience in Europe doesn't quite translate to the NFL. When Tomsula first joined the NFL, he told friends, "It's amazing, I no longer have to carry the equipment!"

Tomsula sought out assistants who would challenge him. Eleven of the 19 have been head coaches or coordinators either in the NFL or at the elite levels of college football. The next order of business was logistical. The head coach's office was on the second floor. Tomsula felt it was too far removed from the action, especially during the summer months when the NFL limits the contact he can have with players. The locker room, training room and meeting rooms are all on the first floor, so Tomsula chose a new space in the middle of a hallway where players would have to pass by him every day. While maintenance crews prepared the room this summer, Tomsula set up shop in a small enclave next to the showers.

"Culture is huge. That's the difference between a championship-caliber team and a championship team," York says. "You look at the Golden State Warriors. They were the dumbest team in the NBA for letting Mark Jackson go, who won the most games in the franchise's history. How could you be so dumb? They bring in Steve Kerr, who has been around the game for a long period of time but has never coached before. Kerr changes the culture, comes in with a different perspective, and look what happens."

But Tomsula actually has been an NFL head coach before. During the final game of the 2010 season, he served as the interim head coach after Singletary was fired and rallied the 49ers to a 38-7 win over the Cardinals. A year later, according to York, the team identified a few internal candidates who could be potential future head coaches. Tomsula was on the list.

"No player has seen a position coach get promoted to head coach just like that, without being a coordinator first," Smith says. "That's a huge jump. But I think it just shows the respect Jimmy T. has from management, which is a good thing. Imagine the star wide receiver is upset and wants to complain to management. If he goes upstairs, he knows which side they are going to fall on."

Players love him, too. He's fiery when he needs to be—just do a quick search for "Jim Tomsula Bludgeon"—but tries to be low-key in meetings rooms to avoid overloading players with information. He'll often say, "Hey, here's what I'm thinking. What do you think?" Last season, when Frank Gore was distraught after losing a fumble in a 13-10 loss to the Rams, it was Tomsula who sat hunched on a stool by the running back's locker to console him.

Even still, there was a nervous energy in the auditorium just before Tomsula was set to address his players for the first time as the head coach during April's minicamp. "Everyone kind of looked around like, How's it going to be?" says defensive end Ian Williams.

Was it going to be the same Jimmy T. who struts around the facility yelling to no one in particular, "We're going to do some ass-kicking this week!"? Or would this be a buttoned-up Jim Tomsula?

The coach opened his mouth to speak and was loud, passionate and even a bit goofy. The nervous energy dissipated. He was exactly the same.



"I've only been here a short time," says veteran running back Reggie Bush, a free agency addition. "But I can already tell how much respect this team has for him."

Jim Tomsula, 47, spent his first summer vacation as an NFL head coach crashing at his parents' splitlevel colonial in suburban Pittsburgh. His wife, Julie, and 8-year-old son Bear, came along. Britney and Brooke, now college-age, stayed in the Bay Area. Tomsula woke up to mom's bacon and eggs, threw the pigskin in the backyard with Bear, and washed loads of workout clothes emblazoned with 49ers logos in the basement.

On one humid afternoon in June, he loaded two sedans with three generations of Tomsulas and headed to Thomas Jefferson High School for the highlight of his homecoming: his sixth annual football clinic for teenagers with Down syndrome. The coach knows he could ask the NFL to help sponsor the event, but says, "It's a Tomsula thing." Campers dine on burgers flipped by Jim Tomsula Sr. and cookies baked by the coach's aunts. They even prepared a gluten-free batch, to which Tomsula Jr. scoffs: "Kids these days."

Camp for the Stars began in San Francisco, in 2007, to give kids who have Down syndrome an authentic football experience. Tomsula loved it so much he brought the camp back home to Pennsylvania. Throughout the two-day camp, Tomsula co-leads drills with his old football coach from Steel Valley High. Even though the campers wear nametags, Tomsula remembers most of their names without looking. He puts players through one drill that has them catching a ball in the air before falling onto a thick mat. For those wearing red bracelets, signifying a greater risk of injury, Tomsula holds them up in the air and then flops onto the foam with them to brace their fall.

"Hey coach," one camper says after such a fall, extending his arm to Tomsula. "I have to help you get up a lot this year."

While Julie is off scouring two Targets and a Michael's to make sure every participant leaves with a framed certificate, Bear is working the field as a water boy. Two 49ers scouts are also here volunteering, as well as retired defensive tackle Dana Stubblefield, who never played for Tomsula but says, "He's just a really good dude." So Stubblefield booked a cross-country ticket and a room at the local Spring Hill Suites.

It's all smiles until the scrimmage. Before one snap, a camper tells another that he is stupid. The recipient of the slight responds with an uppercut. He then rips off his own hat and storms off into the locker room.

Tomsula tells Stubblefield to continue coaching and follows the player into the locker room. He sits the boy down and talks about the importance of sportsmanship. "The game teaches us to become men," Tomsula says. "And we need to act like that." Fifteen minutes later, the camper and Tomsula emerge. The boy walks to his opponent, says he's sorry, and shakes his hand.

Around 10:30 p.m. on Friday, once the last camper has hugged Tomsula goodbye and once the cafeteria has been wiped clean, an after-party commences at the house of Tomsula's sister, Jill. Nearly 50 relatives, neighbors, friends and one 300-pound former All-Pro lineman grab Miller Lites from a porch cooler and munch on potato chips and leftover burgers in the kitchen. There's a glow inside the house. No music, but laughter. Old stories are retold about karaoke nights gone awry and summers at the Jersey Shore. When midnight strikes, Jill notices something isn't quite right.

"Where the heck is Jimmy?" she asks. "He's the toast of this damn thing!"

Soon the door swings open. It's Jimmy, and he's wearing one of his signature nylon tracksuits that leaves him perpetually sweaty. "I'm sorry, I'm sorry," he huffs. "I had to drive Uncle Tic home."

"It took that long?" Jill asks.

"It's late! It's dark!" he says. "I had to make sure he got in OK." Consider it part of Tomsula's code: When someone gives you a car, the least you can do is make sure he always has a ride. And this too: he downs



a beer and devours an Italian hoagie with the urgency of a two-minute drill. Then he goes about working the room with salami-and-suds-doused breath, doling kisses and pats on the back.

"We did great work today," he says. "I love you people." He grabs another beer. "Really, I love you people."

Tomsula's mother, Betty Jo, beams with pride.

"Folks in San Francisco or around the country might say this or that about Jim Tomsula the football coach," she says, "but I know this is the real him."



The NFL Team That Is Solving Millennials

By Kevin Clark Wall Street Journal June 16, 2015

The San Francisco 49ers are getting ready for the fall, when they'll face their most daunting opponents. The Seattle Seahawks and the Arizona Cardinals come to mind. At the moment, however, they are preparing to face a force many find truly terrifying: millennials.

The 49ers coaching staff, led by new head coach Jim Tomsula, realized that they are dealing with the same problem as millions of parents, even if they are dealing with massive, athletic millionaires. The issue is how to relate to a generation—generally described as 18-to-34-year-olds—that has been raised on smartphones and instant information.

So the team consulted with experts ranging from Stanford University researchers to advertising executives to learn how, exactly, the young brain works.

As players arrived for voluntary workouts and minicamps this spring and summer, they noticed sweeping changes designed to cater to how research shows millennials learn. That means making concessions for people with shorter attention spans, a desire to multitask and, yes, a need to check their phones all the time.

Facing this new reality, the 49ers turned the typical meeting, which on some teams can go for as long as two hours, into 30-minute blocks, each followed by 10-minute breaks that allow players to do what young people do. That is, as Tomsula puts it, to "go grab your phone, do your multitasking and get your fix" before returning the meeting.

"The [experts] are telling me about attention spans and optimal learning," he said. "I'm thinking, 'My gosh, we sit in two-hour meetings. You are telling me after 27 minutes no one's getting anything?' "

The bulk of the changes—from enhanced digital playbooks to weekly briefings on social media—have a common theme. Instead of the coaches making millennials change, the coaches are changing to better work with the millennials, even if that means allowing some necessary evils.

"You'd hate to think someone would want to bring a phone in and text in a meeting...but that's what you're facing," running-backs coach and former 49ers fullback Tom Rathman said of the youngest generation of NFL players. "So Jimmy is doing a great job giving them enough time to do all that stuff so they don't want to bring it into a meeting."

Another change involves sending alerts to players' calendars instead of a printed schedule. Coaches were fearful of this move at first. In football, missing a meeting is a grave offense; now you're introducing the chance that a technological bug could cause a player to miss one? But after a few weeks of meetings, which are used in the NFL to discuss strategy and review film, that concern has proved unfounded. No one has missed anything.

The changes might seem simple to outsiders, but in the fiercely conservative world of pro football, they represent a culture change. "We haven't handed out a piece of paper to a player this year and they love it," Tomsula said.

The 49ers, whose average age last season was 25.2 years, have a locker room of typical millennials, at least in their interests. Tight end Vance McDonald, 25, spent the off-season binge-listening to "Serial," a popular podcast. Eli Harold, a 21-year-old rookie linebacker, plays so much of the soccer videogame FIFA that he put his online gamer username on Twitter so that fans could challenge him.



The coaches say that they have learned more about technology from players than they thought possible. The biggest advancement, defensive-line coach Scott Brown said, is that the younger players have been raised in an NFL where practice tape can be downloaded to tablets before meetings, meaning every piece of information is available to them at all times. That is compounded, Tomsula said, by new playbooks with video clips of plays attached to the drawing of the play—a benefit to visual learners and those in tune with tablets and smartphones.

"This is what they expect, instant information," quarterbacks coach Steve Logan said.

Tomsula sat in a panel at the league meetings this year that featured, among others, NFL chief marketing officer Dawn Hudson, who previously worked as an executive at PepsiCo Inc. The panel mostly focused on marketing to children, but Tomsula was enthralled by the details on how younger brains work. The youngest generation—those born since the mid-1990s, known as Generation Z—are on five screens of media at a time and communicate in images, not texts. Attention spans can last as little as eight seconds. Tomsula joked that he was devastated to learn that texting was "prehistoric."

Tomsula said that he is in a meeting a week learning about new apps and technologies that his players might be involved with. The 49ers' video department briefs him on how to use technology. This is all in an effort to not curtail the use of technology but "to make sure you can utilize it and make it a good thing," Rathman said.

As he and his staff learned more about the topic, they met to discuss potential changes. Special-teams coach Thomas McGaughey Jr. said he had realized the long, uninterrupted meetings had become "counterproductive" and that the 30-minute blocks are helping. But the biggest change, McGaughey said, involved learning new teaching styles. "You have to be quick and get to the point," he said.

Not everyone wants these breaks. In position-group meetings, Logan, the quarterbacks coach, said he offers the break to his players, including 27-year-old starter Colin Kaepernick. "Every 30 minutes I say, 'You want to take a break?' and they rarely do," Logan said. "They want to go go go."

The task now is to keep up with the learning curve, coaches say. "Our whole lives, we've gone with a paper and pad," Tomsula said. "Next week, a young person's phone will be outdated. We decided we have to be on top of that."

But personally, Tomsula is still the same 47-year-old guy. "I'm like, 'Well, I still need my piece of paper.' "



Jim Tomsula, Erik Pears Share NFL Europe Roots

By Tyler Emerick 49ers.com June 5, 2015

Erik Pears and Jim Tomsula may only be a few months into their player-coach relationship, but their history dates back nearly a decade and spans halfway across the globe.

After going undrafted in 2005 out of Colorado State, Pears spent his rookie season on the Denver Broncos practice squad. The following spring, the offensive lineman was assigned to play in NFL Europe for the Cologne Centurions.

That year, Pears' team, which included former 49ers special teams ace Bubba Ventrone, faced off twice against the Rhein Fire – coached by none other than Tomsula himself.

When Pears visited the San Francisco 49ers facility as a free agent earlier this offseason, the lineman and coach bonded over their international experience.

"He mentioned it. It was a good little connection there," Pears told 49ers.com last week. "I remember playing that team, and I can still remember seeing him and thinking, 'That's a crazy dude right there."

For what it's worth, Tomsula holds all bragging rights as his Fire won both meetings.

"We've had a couple of good laughs about it," Tomsula said. "It was a cool deal."

Tomsula has often spoke fondly of his time in Europe, crediting the experience for much of his success in the NFL coaching ranks. Pears has a similar appreciation for his season abroad.

"Honestly, it was some of the most fun football I've played," Pears said. "I grew up in Denver, played at Colorado State and immediately went down to the Broncos.

"I had never really left the state of Colorado, so it was awesome to get out on my own and do my own thing. The football aspect helped a ton with just getting some more experience."

When Pears returned stateside after the summer in Germany, he made the Broncos 53-man roster out of training camp and went on to start 10 games that season.

Now eight years later, Pears will look to compete for a starting job on the 49ers offensive line after signing a two-year deal with the team in March. Pears started 16 games at right tackle for the Buffalo Bills in 2013 and 16 games at right guard in 2014.

"I love the guy," Tomsula said. "He's one of those family guys that has that toughness and doesn't say much. Just when you talk to him, you feel like he gets it.

"That guy 11 years ago was in NFL Europe. And here he is. That guy has lined up and played tackle in this league. He's played guard, too. That guy's a neat dude."



Mangini in the Middle

By Jenny Vrentas MMQB.com June 19, 2015

Eric Mangini was a defensive coordinator at age 34, a first-time head coach at 35 and fired from his second head-coaching gig at 39. Where do you go from there? For Mangini, the answer was working his way back into the NFL as a senior offensive consultant for the 49ers in 2013—a chance to work on the other side of the ball—followed by a season as San Francisco's tight ends coach. Now, a decade after his first coordinator job, with the Patriots, he's returned to that seat again as the Niners' defensive coordinator under new coach Jim Tomsula. After the team's veteran minicamp, Mangini talked to The MMQB about what his experiences have taught him and about how he's retooling a defense that lost stalwarts Patrick Willis and Justin Smith and rising star Chris Borland all in one offseason.

VRENTAS: Before Jim Tomsula asked you to be his defensive coordinator, had you given any thought to returning to the role soon?

MANGINI: Yeah, it was something I wanted to do. When I came to San Francisco, just in talking to Jim [Harbaugh] about the [offensive consultant] job, I thought it would be really interesting to spend some time on offense, to sit in the meetings, to be able to sit in the booth, to go through the game-planning, to see and hear what caused problems from the other side, and challenge myself by doing something I hadn't done in 15 years. I started on offense in Cleveland and Baltimore, but it had been a while. That was the thought process. Also, the idea of coaching the tight ends last year—that was out of my comfort zone, but I thought it would be great experience for when I did go back to defense. And it has been.

VRENTAS: What's something you learned from being part of offensive game-planning that will help you on the other side of the ball?

MANGINI: It's interesting, when you sit in the meetings and talk about the running game or talk about protections, to hear how some things defensively create problems for the offense. It may be the shade of a defensive lineman, how much of a problem a slight shade can create, and how much of a conversation that can create for the offense. It's really not that big a deal to us on defense, but it's really interesting to hear what a big deal it is to you on offense. Thinking back to those meetings, I was making sure, when I go back to defense, that we create those conversations for opposing coaches.

VRENTAS: It's been a decade since you've been a defensive coordinator. What about the job is different now from what it was in 2005?

MANGINI: The offseason is pretty different, because with the new rules, in the first part of the program you can't actually have any routes run against you. You can't have any plays run against you. And so much of defense is adjustments and then reaction. We could get the adjustment component with a walkthrough, but you couldn't go through with the guys and take that time and teach pattern reads with routes or teach the fits in the run game. All that had to be from tape.

The typical offseason program in the past gave you a lot more time leading into OTAs to get things the way you want to see them and to teach at a slower tempo. This year we went from adjustments to competition against the offense in OTAs. While the offense can run its routes, run its plays, and they've all got designed spots based on the calls, we didn't have any of that until OTAs. That was interesting—that transition from walkthrough to reaction.

VRENTAS: How do you respond as a coordinator when your defense loses Willis, Justin Smith and Borland all to retirement in the same offseason?



MANGINI: As much as there have been guys who have retired or left for whatever reason, we also have a lot of guys coming back from injuries. NaVorro Bowman [torn knee ligaments in January 2014] is back. So are lan Williams [minor leg fracture in November last season] and Glenn Dorsey [missed 2014 with a torn biceps]. So there are quality players who weren't part of last year's defense in a significant way or who missed significant time. Those guys are coming back, which is great. That gets a little bit lost in the whole conversation.

VRENTAS: How have you melded your defensive playbook between your ideas, the system Vic Fangio ran with this team last season, Tomsula's ideas, etc.?

MANGINI: I have always seen playbooks the same way: It's a living, breathing thing that evolves each year. Every time some new ideas come into the system, they become part of our playbook, the 49ers playbook. It was the same thing when I was in New England [as defensive backs coach beginning in 2000]. We did things a certain way, then Rob Ryan came into the system and we incorporated elements of the 46 and things that were from that family tree. We did the same thing here. We have three other guys on the staff [Tim Lewis, Clancy Pendergast and Jason Tarver] who were former NFL defensive coordinators. During the offseason we looked at the calls we had, the ways we wanted to play, and talked about how we wanted to play the different calls to get the answer we thought best fit us.

From my perspective, it's good because you hear so many different ideas, and all those guys have been coordinators and have had to deal with the problems of the job. So they've got great perspective. Why did you do it this way, and why did you find it to be effective? We have great conversations, saying, I think this is the best way to go, let's see how it works, and if not, we can default to this way. On a lot of staffs, only one person has been a coordinator, and there are younger guys who are just position coaches, so you don't necessarily get the same infusion of ideas.

VRENTAS: Your head coach is also a defensive guy. Will you call the defensive plays?

MANGINI: Yeah, I'll call the plays. There's always the head coach's prerogative, just like I had when I was head coach. There are certain things he wants at a certain time, and that's no problem.

VRENTAS: How has your defensive philosophy changed since the last time you were a coordinator?

MANGINI: Drawing from the experience of the past two years, and bringing that in. Being on offense, I got to watch a lot of defense. Every week I was watching defensive tape. It was a good look at trends in the league, the things that are effective, and that's another part of the evolution of the playbook. Things become in vogue offensively. I remember when empty formations first came out. That was the rage, and then you had the Wildcat quarterback, and then you had the Pistol. On defense it was the zone blitz that Pittsburgh started back in the day, and then press quarters. There are always different systems that come in, both offensively and defensively, and become a trend. My general defensive philosophy—to be flexible enough to react to whatever we have to deal with, to having a solid core we can always default back to— is still in place. And then you hear about being game-plan specific. Sometimes that's just a catch phrase, but I grew up that way defensively, and I believe in that, where each week we are going to have challenges we have to deal with, and we have to have the tools and flexibility both physically and mentally to get that done in a very short time frame. So I'm a big believer in building flexibility into the defense, too.

VRENTAS: What trends did you observe while studying opposing defenses the past two years?

MANGINI: Typically what happens is, whoever wins the Super Bowl, people will emulate that defense. Seattle has had an impact on a lot of teams around the league with the things they do. We saw them twice a year, and they do what they do really well. There are definitely huge advantages to some of the stuff they do. You won't necessarily adopt that, but you adopt elements of that. There are other teams that are really effective at blitzing and creating pressure, and you look at it and say, What makes them effective, what do they do well, what's been the biggest challenge for offenses that face them? Let's see if we can take components of that and do that well.



VRENTAS: You have had an interesting career arc in that you were a head coach at a very young age and now you are working your way back up again. How have you reinvented yourself as a coach the past few years?

MANGINI: Nothing really prepares you for that experience of being a head coach. You go through and make a ton of mistakes, and you learn from your mistakes, and you take the time to sit back and say, OK, when I get the next opportunity, what do I want to do differently? It's also a function of watching other coaches. I got a chance to see the way Jim Harbaugh coached, and to see how Jim Tomsula is approaching it. You take different things away from it. It really is like anything else—when you see ideas work that are different from what you've been raised on, you start to incorporate those into your approach and philosophy. At the end of the day, though, the biggest thing I've learned is you've just got to do things that fit your personality, your voice, and be authentic.

VRENTAS: Are you hoping to be a head coach again?

MANGINI: I think that's every coach's eventual goal is to do that. That's definitely something I'd want to do again.

VRENTAS: How have you tried to be a resource to Jim as he navigates being a first-time head coach?

MANGINI: The biggest goal I have is to try to keep problems off his plate when I can. I know as a head coach I always appreciated coaches who limited the amount of problems I had to deal with on a daily basis. That has huge value. He has so many things on his plate and so many different areas that need his time and attention. I want to make sure my area isn't one of them. If I can help in any way or provide insight in any way, that's what I am going to do. But outside of that, I'm not going to try to push any philosophies or approaches that I had. It's more important to just be there to help him in whatever way he needs on whatever time frame he needs it.

VRENTAS: How would you describe your vision for the 49ers defense this season?

MANGINI: Ideally, it's sound, disciplined, tough, physical, aggressive and smart.



Eric Mangini Q&A: 49ers new DC on finding his 'own voice'

By Eric Branch San Francisco Chronicle July 29, 2015

As the 49ers defensive coordinator, Eric Mangini will incorporate plenty of ideas from his legendary mentors: Patriots coach Bill Belichick and Hall of Famer Bill Parcells.

In his latest coaching role, however, Mangini will make sure to also incorporate his own voice when communicating with players.

Mangini, 44, the 49ers tight ends coach last year, hasn't had such a high-profile position since his last season as the head coach of the Browns in 2010. He was fired after his two-year tenure in Cleveland featured a pair of 5-11 seasons. He previously went 23-25 as the head coach of the Jets from 2006-08. What did he learn from his humbling head-coaching stints?

"I think the biggest thing is that you've got to speak in your own voice," Mangini said last month. "I had very strong football fathers in Bill Parcells and Bill Belichick and they do things a certain way that works really well for them. There's a lot of things I firmly believe in that they do that I did.

"But I tried to do it in their voice and I should have just done it my way. You take those good ideas and you use them, but you have to do it in the style that's consistent with your personality."

Mangini, the youngest head coach in the NFL (35) when the Jets hired him, went from "Mangenius" to man in a studio after leaving Cleveland. He spent 2011-12 as an ESPN analyst before he joined the 49ers as an offensive consultant in 2013. He's now a defensive coordinator for the first time since his one-season stint in that role with the Patriots in 2005, which was preceded by five seasons as New England's secondary coach.

When asked how he failed to use his own voice during his head-coaching tenure, Mangini said he was too "rigid." He acknowledged he could have dealt better with the media, and that presumably extended to his players.

Former NFL tight end Nate Jackson painted an unflattering portrait of Mangini in his memoir "Slow Getting Up." Jackson, who spent about a week with the Browns in August 2009, described Mangini as a hard-driving, morale-killer.

When I asked about Jackson's characterization, Mangini, who said he hadn't read the book, jokingly made tentative plans to pick up a copy.

"Maybe that will be summer reading," he said. "Something light on the beach."

Here's the transcript from a conversation with Mangini last month that also included Janie McCauley of the Associated Press:

As a longtime defensive coach what was it like last year coaching tight ends?

EM: It was weird. I coached offense when I first got in the league. So when I was first in Cleveland (in 1995) with Bill (Belichick), I was a coaching assistant and I was with offense, with the quarterbacks. Then I was an offensive assistant with (current Iowa head coach) Kirk Ferentz with the O-line (with the Ravens in 1996). That experience was great for me ... It was huge when I went over to defense because you understand protections, you understand route combinations, you understand quarterbacks reads. That was a big thing in the New England system. You start young guys on one side of the ball and then you flip



them (to the other side) so they have that background. So when I had the chance to do it at this point in my career (with the 49ers), I really wanted to.

I had sat in the meetings as a head coach and gotten some perspective of it. But I wasn't in all the gameplan meetings. So to do that and actually coach a position? Totally out of my comfort zone. But I had a great group. What a pleasure to coach those guys. So it was fun and it does give you a renewed perspective on what causes problems.

I'd sit in offensive meetings sometimes where we'd talk about technique by a defensive player for 15 minutes and in the back of my mind I'm thinking 'Man, we really don't care on defense that much about where a guy is shaded, but when I go back to defense I'm going to make sure they line up there. Because I want some other person to sit in this meeting this long talking about this detail. So that part was really good.

In your only season as a defensive coordinator, the Patriots weren't great statistically, but you dealt with a lot of injuries. What was that experience like? (New England ranked 26th in yards allowed in 2005, but used 23 defensive starters, including 13 at the four spots in the secondary. In answering this question, however, I think Mangini was talking about 2004 when he was the Patriots secondary coach).

EM: I felt like we always had a lot of guys in and out on defense. We moved Troy Brown over to defensive back. Troy was a 12-year veteran at wide receiver. He'd never played any defense. We moved him to play the inside-slot position in training camp. He played, I think, 240 snaps and had the highest numbers of balls defensed. He was close on interceptions. He had never played defense. That year we also had to take Don Davis, he was a sub-linebacker, he had to play safety in a game. Another guy who was like a street free agent - we got him on a Wednesday - he had to play.

So one game it was Troy Brown playing inside, the guy we got on Wednesday playing outside at corner, Don Davis playing safety, another rookie free agent we had during camp, he was at the other corner ... It was fun though. I mean, it was a little stressful during the game. But we won. We beat the Rams (40-22). It was great. It's one of those coaching experiences where you look back and you think 'I'm going to remember this forever.' And they're going to remember it forever, too.

Those situations obviously stretch you as coach ...

EM: Yeah, taking an offensive player and moving him to defense at that point in his career, that was a really good experience. Because you have to relate things to things that he does. But all that mixing and matching. In one Super Bowl, we had both (starting safeties) Rodney Harrison and Eugene Wilson go down and we were playing with backup safeties late in the game. They were core special-teams guys. With things like that, you earn your money and learn a lot.

When you first got here you were candid about the fact that you'd like to be a head coach again. What did you learn from your head-coaching stints?

EM: There's a ton of stuff that I've learned. I think the biggest thing is that you've got to speak in your own voice. I had very strong football fathers in Bill Parcells and Bill Belichick and they do things a certain way that works really well for them. There's a lot of things I firmly believe in that they do that I did. But I tried to do it in their voice and I should have just done it my way. You take those good ideas and you use them, but you have to do it in the style that's consistent with your personality.

That was probably one of the biggest lessons that I learned. You're going to make a ton of mistakes throughout that process and I've talked to plenty of new head coaches about that. You go in with an expectation that it's going to be one way and things can dramatically change daily. And you have to have the ability to adjust to that. There's a laundry list of things I learned the first time, and even the second. You go through it, you experience it. Looking back on it, even seeing other head coaches operate now, there's things that I like and I'll incorporate if I do it again.

What kind of guidance have you given to Jim Tomsula? Is he leaning on you a lot?



EM: Well, (ex-NFL head coach) Tony (Sparano) is here, too, and he's very valuable. But it could be dayto-day stuff where he might have a question. I also know that as a head coach you're so busy that it's hard to allocate a lot of time for different things. So I try to make sure that I can make life as easy as possible for him. The things that were challenges for me as a head coach, I want to make sure I'm not presenting those challenges to him as a head coach. I work really hard to do that. My main focus is to be a resource. So if he needs anything, has a question and I can help, I'm happy to. But it's also important for Jim to do things Jim's way. That's the lesson I learned.

You mentioned learning to have your own voice and not speak like Parcells or Belichick. Is that in the way you present things to players? Your tone?

EM: The best example, I think, when you're dealing with your kids - do you ever say things that your parents said to you to them? I think it's kind of the same thing when you're coaching the team. I know with my kids, I'll say stuff that my dad said to me and I probably didn't love that my dad said it to me. But I'm saying the same thing? And it's a little bit like that with any experience. You hear that voice, you know how well that system works, but now you have to use your perspective. So I was definitely too rigid with certain things.

Like what?

EM: Probably dealing with the media. A little rigid there. I don't know if you heard that. I think I had done one press conference (as an assistant) because the coordinators didn't have to talk (weekly) at that point. So I did one press conference during training camp and there were about three people there - they must have all gone out to lunch when I showed up. And then my next press conference was in the auditorium in front of the New York media (as head coach of the Jets). There were like 50 cameras - I could have been better prepared for that. That was a totally different experience.

Working as an analyst at ESPN for two years, did that you give you a better insight into the media?

EM: Yeah. I got a lot of insight. You hear the conversations. I sat in the room watching games with everyone at ESPN that covers games. It was interesting to hear their perspective. One of the things I wanted to do when I was there was not tell anybody what to think. Just say 'OK, this is what happened. You can agree with it or disagree with it, but this was the thought process.' Instead of directing it one way or the other.

What's you reaction to the retirement of three defensive players in the offseason and how are you prepared to deal with those losses?

EM: Every offseason that I've been part of there's huge changes. And sometimes it's free agency. Sometimes it's retirements. Sometimes it's things you can never anticipate or plan for. But there has been really good depth built up here. There are guys with a lot of playing time due to injuries. And we have guys that were injured last season that are coming back that weren't a part of the defense last season. And really good, quality players. That's been exciting.

And getting out here and working with the guys, and learning about the guys and spending time with the guys, has been really good. I know all of them because I've been here for two years, but it's different. You don't interact with them the same way when (you're not the defensive coordinator). I'm sure you're going to outline everything about your scheme ...

EM: Yeah, I was going to bring a playbook up here ...

... but players have indicated there will be more pressure, a wider variety of looks that what they had in the past under Vic (Fangio). In general terms, is that an accurate assessment?

EM: One of the things I believe in defensively is you have your core things that you do and you do really well. But you have to be in a position to build in flexibility. And I've called games where we've blitzed 30



times and I've called games where we've blitzed three times. I've always been a big believer -- and I've been raised defensively -- to be game-plan specific.

I know that term gets thrown out a lot, but it's identifying 'OK, what can we attack? What do we have to stop?' And having enough flexibility within the system to get those things done. Because Week 1 is going to be dramatically different from Week 2 and right on down the line. To say, we're going to be, percentage-wise, one way or the other, I couldn't tell you. It will kind of evolve based on the opponents. Vic was known for his blitzes when he came here, but he didn't do it as much because he was getting enough pressure with a standard rush. Do you have to feel out your defense a little as well to figure things out?

EM: I think that's a great point. That's a perfect example of what I'm talking about. You might go in saying 'Hey, we need to pressure this much,' but when you pressure it ends up hurting you and it's not worth doing. If you can pressure with four and you don't need to add bodies to get to the quarterback? There's real value in that, too, to keep guys back in coverage.

I read Nate Jackson's book "Slow Getting Up" and he is not complimentary of you at all ... EM: I've never read Nate Jackson's book.

Have you ever come across any excerpts? You are not portrayed in the greatest light ... EM: I didn't know he wrote a book ... Maybe that will be summer reading. Something light on the beach. I don't think that's a good idea.

EM: OK (laughs). I'll get to some other books.



49ers DC Eric Mangini Talks Philosophy, Defensive Personnel Changes

By Tyler Emerick 49ers.com June 12, 2015

More than a few eyebrows were raised when the San Francisco 49ers announced that Eric Mangini would be the defensive coordinator on Jim Tomsula's staff.

Not because Mangini was at all underqualified or undeserving. Mangini's defensive coaching roots run deep. He won three Super Bowls with the New England Patriots as a defensive assistant and translated that success into two head-coaching opportunities (New York Jets and Cleveland Browns).

No, the initial double-take occurred because Mangini had just finished a pair of seasons as the 49ers tight ends coach, and such a move from one side of the ball to a high-ranking position on the other is rare in the NFL.

But then again, a football mind like Mangini's is probably just as uncommon. He didn't earn the nickname "Mangenius" for nothing.

When asked about his two years as an offensive assistant on Friday afternoon after the 49ers wrapped up their three-day minicamp, Mangini hinted that, at times, he almost felt like he was undercover.

For the first time in his career, the veteran defensive coach got to see the detailed inner workings of how an offensive staff prepares each week.

"It was great to sit in those meetings and hear what their problems are," Mangini said. "You realize what creates a ton of discussion. You see what's going to give them headaches when they're getting ready to gameplan."

Now back on the defensive side, Mangini said that he is a more well-rounded coach because of the experience. And what did he learn that he's now applying to the 49ers defense?

"One of the things that I believe in defensively is you have your core things that you do really well but you have to be in a position to be flexible," Mangini said. "As a play-caller, I've called games where we blitzed 30 times, and I've called games where we blitzed three times.

"I've always been a big believer to be game-plan specific. It's identifying what we can attack and what we have to stop. Then you have to have enough flexibility in the system to get those things done. So we'll evolve as the opponents go."

Something that will be a priority in Mangini's system is disguising coverages.

"If good quarterbacks know what you're in, there's always something in a pattern that can beat that coverage," Mangini said. "So I'm a big believer in making an offense make post-snap decisions, so that they have to react."

New 49ers Coaching Staff's First Offseason

Mangini, who hasn't decided yet whether he'll stand on the sideline or in the press box during games this fall, will have to deal with the losses from last year's fifth-ranked defense, which no longer has the services of Patrick Willis, Justin Smith, Chris Borland, Chris Culliver, Perrish Cox and Ray McDonald.

The good news is that Mangini's 3-4 scheme is similar to what former defensive coordinator Vic Fangio ran. So the players who are left from last year's roster fit solidly into Mangini's mold.



"Every offseason that I've been a part of there have been huge changes," Mangini said. "Sometimes it's free agency, sometimes its retirement, sometimes it's things you can never plan for.

"But there has been really good depth built up here. If anything, the look and feel of the players is very consistent with what I've always had. (General manager) Trent (Baalke) and I were together in New York a long time ago with the Jets. So we share philosophically on what a lineman should look like, what a linebacker should look like and so on."

As for his relationship with Tomsula, Mangini, who is one of two former NFL head coaches (Tony Sparano) on the staff, said he has been a sounding board during the early portions of Tomsula's first year at the reins of the franchise.

"I try to make life as easy as possible for him so that things that were challenges to me as a head coach, I want to make sure I'm not presenting those challenges to him," Mangini said. "My main focus is to be a resource, so if he needs anything or has a question, I'm happy to. But it's also important for Jim to do things his way. That's a lesson I learned."



49ers' new defensive-line coach an NFL rookie at 63

By Eric Branch San Francisco Chronicle August 22, 2015

After two back surgeries and 36 years mentoring college players in the defensive trenches, Scott Brown, 63, thought his football-coaching days were over.

But a funny thing happened in the midst of his life without a whistle.

Brown and his wife, Pam, were enjoying dinner this past winter with another couple at Bisetti's, an Italian restaurant in Fort Collins, Colo. Brown was employed as a 49ers scout and didn't consider that a mid-meal phone call from recently named head coach Jim Tomsula would have life-changing implications.

But Brown stepped into the subzero night to talk and quickly warmed to the idea Tomsula proposed: Yes, he was interested in becoming a 63-year-old NFL rookie.

"When this happened it was like, 'What the ... is this real?" the 49ers' first-year defensive-line coach said this week.

It is real.

And a bit unusual.

Brown is the 49ers' oldest and most experienced coach, but his 36-year career has been spent at seven colleges, primarily as a defensive-line coach.

Now, he's making his NFL coaching debut and replacing Tomsula, who was regarded as one of the league's top position coaches. Brown inherits a position group that might be the 49ers' deepest, a unit that includes three former undrafted free agents — Ian Williams, Tony Jerod-Eddie and Mike Purcell — who have flourished under Tomsula's tutelage.

Has he ever considered his new job a bit daunting?

"Yes," Brown said. "You'd walk away saying I was full of it if I answered that question any differently. You're talking about guys that this is how they earn their living. They're not college kids. They put a lot into it. ... Don't think for a minute I don't lose sleep at night wanting to make sure that I'm doing and saying the right things."

What Brown said to Tomsula about defensive-line play over the years earned him the job. Tomsula had initially admired Brown's coaching from afar: Tomsula had been intrigued by the techniques Brown's players at Colorado State and Arizona State used when he was studying video of college prospects before the draft.

Then, the coaches connected in person in 2012 when Brown was hired as a 49ers scout, a career change prompted by his health.

Brown and the rest of the staff at Arizona State had been fired after the 2011 season and he needed a second back surgery, a procedure that would prevent him from coaching for at least a year. Brown took it as a sign. He was an ex-coach. And when he accepted general manager Trent Baalke's offer to become a 49ers scout, he resolved to honor his commitment to the organization.

As a scout, Brown attended the team's training-camp practices and was often around the facility in the spring before the draft. As a result, two defensive-line junkies spent hours talking about the trenches.



"It seemed like every night we ended up by a projector just talking football," Tomsula said. "He wasn't thinking about coaching and it was, 'What you think about this,' and we'd just go back and forth talking about football.

"Frankly, when (I became the head coach), it was a no-brainer. I liked the stuff he was doing, and he liked the stuff I was doing. Talking about the D-line now, I want to keep doing some of the stuff I firmly believe in. But I want to expand that and improve in these areas that I wasn't as good at."

This could, of course, be an uncomfortable dynamic, with Brown looking over his shoulder at Tomsula, who had his job from 2007-14.

Tomsula is aware of the potential for awkwardness, and has taken pains to ensure that Brown is empowered. During offseason practices, he's avoided the defensive-line group during position drills because he doesn't want players, by force of habit, looking at him for instructions.

"Most coaches in this position would dread following a guy with Jim's history and his reputation," said Brown. "I've never looked over my shoulder one day since I've been here. He's been unbelievably supportive."

Brown admits he's learning on the job. He's leaned on defensive-line assistant Aubrayo Franklin, 34, a first-year coach and former 49ers nose guard who spent four seasons with Tomsula during his 11-year career. And Brown doesn't hesitate to say he solicits input from his players, many of whom have spent several seasons in the system.

"Coach Brown came in and I think he had the right approach," Jerod-Eddie said. "He doesn't act like he knows it all. He always wants input from us. He wants us to talk to him. He tells us all the time, 'Remember, I'm learning from y'all as much as y'all are learning from me."

Brown hasn't had to learn this: He loves coaching.

He missed his old job when he was scouting, which made the unexpected call from Tomsula a cause for celebration. On Wednesday, Brown, sitting on a bench after an afternoon practice, reflected on the evening his dinner was interrupted.

"The couple with us," he said, "it was their turn to buy, so it was a good night."



Aubrayo Franklin Enjoying Smooth Transition from Player to Coach

By Tyler Emerick 49ers.com June 17, 2015

After Aubrayo Franklin wrapped up his playing career with the Indianapolis Colts in 2013, he took a year off from football to enjoy retirement.

Soon thereafter, the 11-year defensive lineman felt the itch to return to the NFL in some capacity. Earlier this offseason, an opportunity for Franklin to do just that presented itself when the San Francisco 49ers hired Jim Tomsula as their head coach.

Tomsula coached Franklin on the 49ers defensive line for four seasons from 2007-10, helping the nose tackle to his most productive season in 2009 when he recorded 36 tackles, three pass deflections, two sacks and one interception.

With a strong working relationship in place, Tomsula and Franklin had mutual interest in the former player joining the new 49ers new coaching staff.

Franklin's official title with the 49ers is defensive assistant, but he's working solely with San Francisco's defensive line under position coach Scott Brown.

"You always want to be close to the game," Franklin told 49ers.com last week. "So since I'm not physically able to do it any more, this is the closest I can get. I feel like if I can give back and give some of these guys some pointers to help them out in their careers, I'm all for it.

"And it's been going pretty smooth so far. Being with Jimmy as a player, and now coming back, it's basically the same."

So how has the foray into the coaching ranks gone thus far? San Francisco's current roster actually includes six former teammates of Franklin: Joe Staley, Alex Boone, Vernon Davis, Ahmad Brooks, Shareece Wright and Antoine Bethea.

"It's different. As a player, you're preparing for yourself, not the whole group," Franklin said. "Being a former player brings a different aspect to it because I've been on the other side. I know how a player will learn and it's a great group of guys to work with."

One player Franklin is excited to teach is Arik Armstead. The 49ers first-round pick missed OTAs and veteran minicamp due to an NFL rule, but Franklin said Armstead showed great potential during rookie minicamp in May.

"From Day 1 to Day 2, he looked really good and looked like he was taking strides," Franklin said. "I'm looking forward to working with the kid. He has a great attitude so far, and he's eager to learn."

As for Franklin's aspirations in his new career path, the 34-year-old would like to eventually move up the coaching ladder. For now though, he's focused on the basics.

"As an entry-level coach, I'm just trying to take everything in," Franklin said. "But as the years progress, I want to learn about defense from different positions' perspectives and outlooks on the game. That would help me become more well-rounded."



New 49ers QB coach Steve Logan a teacher at heart

By Paul Gutierrez ESPN.com June 12, 2015

Steve Logan's career path coming out of college had him becoming a teacher.

"I was going to teach physiology, at the collegiate level," Logan said Thursday, at the conclusion of the San Francisco 49ers' three-day minicamp.

Football, though, beckoned, and coaching became Logan's career of choice, with stops at the likes of Oklahoma State, Tulsa, Colorado, Mississippi State, East Carolina, Berlin, Rhein, Boston College and Tampa Bay over the past 35 years.

Thing is, he's continued to teach, and as the Niners' new quarterbacks coach, the 62-year-old Logan's lessons are imparted on his pupils in starter Colin Kaepernick, backup Blaine Gabbert and undrafted rookie Dylan Thompson.

"I have a great time coming to work," Logan said. "I have one of the best rooms anybody can ever ask for, attitude-wise. Colin and Blaine and Dylan Thompson ... all three of these kids come to work, they've studied the script the night before, they're prepared, they're eager.

"I have an absolute ball coming to work. It's a smart group of guys ... we're all learning from each other."

Kaepernick said the Niners have "cleaned up" a lot of the offensive miscues in the offseason training program under Logan and new O-coordinator Geep Chryst, who was promoted from Kaepernick's position coach by new head coach Jim Tomsula.

"Whether it's how we're running routes, the combinations we're running, the precision of running," Kaepernick said. "Things like that, where we put players in a better position to be able to make plays, to be able to use their athletic ability."

Said Logan: "There's an old saying in coaching that says, You will achieve what you emphasize."

Logan said it has been "fun to debrief" his QBs, pointing out Gabbert used to play for a coach in Jacksonville with whom Logan himself once worked with Greg Olson when both were with the Buccaneers.

In Santa Clara, though, it's about getting players to buy in ... on a relative stranger.

"If they don't know you, what's important is to prove to them you can give them something to help them become better at their craft," Logan said. "When you do that, they'll do anything for you...it keeps that relationship really strong.

"That's my approach to it. I think that's the kind of staff that Jimmy's hired."

Go ahead, call it a teachable moment.



Dres Anderson Proudly Represents Family Name

By Taylor Price 49ers.com June 21, 2015

Dres Flipper Anderson was born July 20, 1992 in Riverside, Calif. The son of a 10-year NFL veteran and Super Bowl champion, Dres (pronounced drezz), has more in common with his father than football. Dres' middle name is the nickname of his father, Willie Anderson, who battled the San Francisco 49ers on a yearly basis way before his son signed with his bitter rivals as an undrafted rookie this offseason.

Willie "Flipper" Anderson was a key cog in a high-powered Los Angeles Rams offense in the late 1980s and early 90s. Flipper was a vertical threat and a rangy receiver who was known to be a thorn in the side of the entire NFC West, even the star-studded 49ers. As a youngster, Willie's babysitter gave him the "Flipper" moniker because he used to cry like a dolphin.

But Flipper is coming around on San Francisco's football team these days. He's proudly following his sons every move on the 49ers mobile app, and they FaceTime almost daily. In those conversations, Flipper shares advice for how his son can make the most of his opportunities in his first shot in the NFL.

"He's such a good kid," Flipper says in a phone interview from his home in Suwanee, Ga. "I have the utmost confidence in Dres; in his ability and his personality, and the way he behaves. He's just a good kid. It's not fake. That's who he is. He's a good guy."

The mentoring father-son relationship is nothing new for the Anderson family. Flipper has been helping Dres follow in his footsteps throughout his son's time in football pads.

"Me and my dad talk probably every two days," Dres says. "I give him an update on how things are going, and he gives me tips about NFL life in general; how to conduct myself; what things to do."

RIVERSIDE WORKOUTS

There was probably only one player at John W. North High School who was mentored by two NFL wide receivers during his prep career – that would be the 22-year-old wideout who wears No. 6 for the 49ers.

Dres was fortunate to learn route-running techniques, strength and conditioning tips as well as nutrition advice from his father, plus his uncle, Paco Craig, who played one season in the league for the Detroit Lions in 1988. A field by the Anderson's Riverside home was the place where Dres began fine-tuning his precise routes and strong-handed receptions under the guidance of his father and mother's brother.

The attention to detail paid off for Dres, who was a three-star recruit by Rivals.com and earned a scholarship to play wide receiver at Utah. Nearly a decade later from those high-school workouts, Dres' position coaches with the 49ers notice the advantages that came along with being the son of an NFL player.

"You can tell he's been working with somebody," said Ronald Curry, the 49ers assistant wide receivers coach and NFL veteran of seven seasons with the Oakland Raiders. "He doesn't have the whole player's son-type vibe to him. He's just one of the guys, but you can tell he's polished in his route-running and he understands the game. You can tell he's been around it."

THE 336 CLUB

Flipper did something that Jerry Rice – or any NFL receiver for that matter – ever accomplished on the football field. On Nov. 26, 1989, Flipper caught 15 passes for a single-game league record of 336 yards.

Wow.

"That's how I'm always remembered, for that one game," says Flipper, who totaled 267 receptions for 5,357 receiving yards and 28 touchdowns for four different NFL franchises.

Flipper's 25-year-old record in a 20-17 overtime road win over the New Orleans Saints is older than his son. But that hasn't stopped Dres from appreciating the record's magnitude.

"He never really talked to me that much about it," says the 49ers rookie, "but I always saw posters and stuff about it. Anytime somebody talks to me about my dad, they bring up that game. I knew about it. He didn't really have to talk to me that much about it."

Flipper's career-defining game (which lives on in YouTube infamy) actually occured by happenstance. Rams veteran wideout Henry Ellard missed the game due to a leg injury, which opened the door for Flipper to give the Saints fits all game long, routinely beating defenders on crossing routes and deep sideline patterns.

"That night was a special night. I always tell people that I felt like Michael Jordan – I couldn't miss," Flipper says. "Everything that was thrown to me, I was catching. It wasn't like they were trying to feed me or anything, it just happened within the flow of the game. I think I had four or five catches of over 50 yards and by the end of the game, they were telling me I broke the NFL record and it was very exciting."

Flipper's record was nearly broken in 2013 when Lions receiver Calvin "Megatron" Johnson put up 329 receiving yards against the Dallas Cowboys. Other than that, Flipper's record hasn't been threatened often, even in today's pass-friendly NFL game. But if anyone were to break his ridiculous mark, Flipper has one name in mind.

"Once (Dres) got picked up by the 49ers, I'm like, 'OK, the record is out there for you to break," Flipper says. "I'm glad it's lasted this long. I think it was slated as one of the top five records in sports to never be broken, but if anyone were to break it, I'd love for Dres to break it. That would be a joy for me to see."

VIVA LAS VEGAS

Dres arrived on Utah's campus with the hype of being the son of a former NFL player. A year later, he began his ascent as a redshirt freshman in 2011. From there on, Dres, a team captain in 2014, seemingly added his name to every important wide-receiver-category in Utah's record books. His 2,077 career receiving yards are fifth-most in school history. His seven, 100-yard receiving games are fourth-most and his 17 touchdown catches are tied for sixth-best.

In the Pac-12, Dres did what his father did to NFC West teams two decades prior. He became a playmaking matchup nightmare. But before Dres ever became a featured player for a nationally-ranked football program, Flipper recalls that the most impressive moment of Dres' collegiate career took place in a game in which he never even played.

The 2011 MAACO Bowl in Las Vegas, saw Boise State best Utah, 26-3. The Utes only mustered 200 yards in a one-sided contest, but Flipper couldn't have cared less. Why? Because that was the first time he saw Dres in a college uniform.

Flipper's son toiled prior to kick-off about dressing out for a bowl game at the end of the 2010 season, one in which he knew he wouldn't see the field.

"I was so proud of Dres just to follow in my footsteps as a receiver," Flipper says, before recalling a pregame phone conversation. "He said, 'Dad, should I dress or not?' I said, 'You need to dress and get the whole experience of being in the bowl game. Even though you're not playing, you'll be on the field and all that."

Looking back on it, Flipper was glad to see his son take heed to his suggestion.

"When I came to that game in Las Vegas and I saw him come running out with the team, it just sent goose pimples (through my body)," Flipper says. "I can't explain it. He wasn't even going to play, but I was like, 'I can't believe that's my son out there getting ready to be out there with all those big guys."

"It wasn't a game per se, (but) just seeing him out there I was just so proud."

A RIVALRY RUNS DEEP

If Dres makes San Francisco's 53-man roster – he'll have to wait three weeks into the regular season to take part in his first NFC West battle (at Arizona Cardinals in Week 3), and seven weeks before facing his father's NFL franchise (at St. Louis Rams in Week 8).

The Rams and 49ers have long been rivals, and that's way before San Francisco and Seattle recently earned national attention for hard-nosed battles. The Rams and 49ers have been in the NFC West since 1970, making it the longest rivalry in the division.

As Flipper remembers it, the 49ers-Rams games were back-and-forth but mostly went in San Francisco's favor as the franchise won three Super Bowls during his time with Los Angeles (1988-94).

"That was probably the most heated rivalry in the league at the time," Flipper says. "When I first came into the league, we were probably the most prominent teams vying for playoff spots and trying to win the division. We never had the opportunity to win any, (Joe) Montana and San Francisco, those guys always beat us. But those rivalries were second to none in the league. Those were the times when Montana and Rice were at their best and it was just a tough game for us."

Despite being on the losing side of many of those games, Flipper can fondly retell his first touchdown catch and 100-yard game. Both of those milestone-feats took place in an Oct. 1, 1989 road victory over the 49ers. Anderson caught four passes for 112 yards. His 65-yard touchdown grab from Jim Everett gave the Rams a 10-6 lead in a game in which they eventually won, 13-12.

DRAFT DAY '15

Leading up to the NFL Scouting Combine and draft, Dres was back on those same Riverside fields with Flipper. The route-running sessions were similar to the high-school-workouts, but they were much more critical this time around. Dres suffered a torn MCL last October in Utah's seventh game of the 2014 season. At the time, he was the team's leading receiver. The injury took place a year after Dres posted 53 catches for 1,002 yards and seven touchdowns as a junior for the Utes. The setback not only sidelined him for Utah's quest to be Pac-12 South champs; it also caused Dres to not be one of the 256 players chosen in this year's NFL Draft.

"Of course I felt bad for him that his name didn't get called," Flipper says, "but everyone has their own route. I told him, 'There's no special route to get to the NFL. Everybody has their own story. If there was one route, everyone would take it."

Dres didn't let his draft-day slide trouble him after signing with San Francisco. If anything, the slight has pushed Dres to be one of the hungriest players on the roster. While his son works towards making the 49ers roster, Flipper has come to grips with his son donning rival colors.

"I'm here now," Dres says, "so he has love for the Niners. At first he was like, 'Oh, OK...' He was a little iffy about it, but he's riding with the Niners now. He knows it's blood now, so he has to like it."

Dres continued to tap into his dad's knowledge throughout his time in San Francisco's offseason program. Dres says the tips ranged from how to utilize proper stretching, post-practice cold-tub sessions, how to watch film and how to "critique yourself and make sure you're bettering yourself so you see it before the coaches do."



As for the MCL injury of last October, Dres' on-field speed is on par with the rest of his fellow receivers. Flipper even thinks the injury helped his son emphasize lower-leg workouts prior to embarking on an NFL career.

"If you go out there and rehab your legs as much and as hard as you can," Flipper says, "you're going to be even faster than you were before you had this knee situation. From what I see, it's taking place now. Even though he's doing well right now, I'm still thinking he has a lot more left to give."

MAKING THE SQUAD

Flipper lives in Georgia, but he's actively watching football in two states. He coaches up Dres' younger brother, Seth, at North Gwinnett High School in Suwanee. The former NFL wideout also referees Division-III basketball games for a good reason.

"It helps keep me in shape and keep my nice figure," says Flipper with a chuckle.

The Anderson's football tradition could very well continue in San Francisco. If Dres is to be one of the 53 players to make the 2015 49ers, it'll be because the Utah product has showcased his big-play ability just like his father did for the Rams.

Flipper has no qualms about where Dres is playing ball these days. He only wants to support his son. So while it might be a little challenging to ditch the Rams gear, Flipper has come to terms with where his football is looking to make a living.

"I'm all in," Flipper says. "If the 49ers able to take my son in, as the son of a former Ram and nemesis of the 49ers, I'm happy that they've taken my son in. I can't wait to get out there and sport the red and gold and support Dres with the 49ers."

Dres has less than two months to get ready for his first NFL training camp. He'll surely tap into his support network and get tips on how to prepare for his first pro camp from the man who has first-hand experience doing just that.

For now, Dres says he's looking forward to the opportunity to compete with a talented group of receivers on the 49ers roster led by Anquan Boldin and Torrey Smith. Dres is one of San Francisco's six rookie receivers who have their work cut out for them this offseason. He wants the Anderson name to be remembered for more than just his father's legacy. And that starts with him creating his own.

"I always get people telling me about him and how great he was," Dres says, "but he's always told me, 'Just be yourself. Don't try to be me, be better than me.' So that's what I've been striving to do."



49ers rookie Arik Armstead dreams for his brother and himself

By Eric Branch San Francisco Chronicle August 3, 2015

One year after his second heart attack forced him to retire from the NFL at 23, former New England defensive lineman Armond Armstead admits the past 12 months have been filled with ups and downs.

He is enjoying work at a real-estate development company in his native Sacramento, but acknowledges he has yet to find his next passion.

"I just take it day by day," Armstead said. "I have good days and bad days."

One of those good days came Saturday. Armstead traveled to Santa Clara and saw his little brother, Arik, 21, the 49ers' first-round pick, participate in his first NFL training-camp practice.

For Arik, it was the first step in an on-field journey his brother was denied. In some ways, however, Armond, whom Arik has termed his boyhood idol, will take the trip with him.

The brothers, who went to Pleasant Grove High in Elk Grove and Pac-12 schools, trained together in Sacramento during the offseason and stayed in touch when Arik, a fellow defensive tackle, reported to the 49ers last week. Modern technology allowed Armond to critique his brother's first practices with the team's fellow rookies.

Because of NFL rules, Arik is a bit behind this summer: He couldn't participate in the 49ers' offseason program because his school, Oregon, was still in session. Armond has helped him play catch-up.

"He has his own life and he's going through things, too, but he's always willing to help me whenever he has time," Arik said. "We'll watch film together. We'll break down our practices together. He's been helping me a lot.

"I'll show him stuff. I'll ask him questions. We got on FaceTime and I was able to ask him some things. ... He's been helping me a lot throughout my whole career, and he's continuing to do that."

Before Armond's medical issues began four years ago, it appeared he could be the first member of the family to be an NFL first-round pick. A Super Prep All-American, he started 17 games in his first three seasons at USC before he suffered a heart attack in March 2011. He was forced to sit out the season and later sued the school, alleging his heart attack was triggered by 11 doses of the painkiller Toradol given to him by the medical staff during his junior season. (He reached a settlement with USC.)

He played in the Canadian Football League in 2012 and the Patriots signed him a year later following his six-sack, all-star season with the Toronto Argonauts. However, he was forced to retire in July 2014 before he could take an NFL snap; an infection sidelined him in 2013 and he subsequently had a second heart attack.

Arik has said he wants to succeed for his older brother. Is that added pressure for the 15th overall pick already eager to prove wrong the analysts who've termed him an NFL project? Armond isn't worried.

"I think when he says that, he says it as a compliment to me — but he plays for so much more than one person," Armond said. "He plays for his Lord and savior, he plays for his family, he plays for the city that he's from and he plays because he wants to be great. He can handle the pressure. He was a five-star recruit. He always had to follow in my footsteps and answer questions about whether he'd be better than his big brother."



If Arik doesn't succeed, it appears it won't be because of a lack of effort. Defensive lineman Glenn Dorsey, 30, has been struck by Armstead's desire: After practice Saturday night, he was the lone player to remain on the field for wind sprints.

"He's excited about working," Dorsey said. "When he did get here, he worked with everybody. After workouts, he did extra. He's excited about it."

The same could be said for Armond, who plans to attend every 49ers home game this season. Will Arik be on the field, or watching from the sideline? Armond isn't making predictions, but he's eager to take the trip with his brother.

"Everyone has had their time to say different things, good, bad or indifferent, but this is training camp now and he has the opportunity to show people if he's going to be a guy to look at today, or in a couple of years," he said. "It's really up to Arik. I think he'll be just fine."



Brotherly bond: 49ers' Armstead eager to start NFL career his sibling was denied

By Eric Branch San Francisco Chronicle May 1, 2015

Both Arik Armstead and his older brother, Armond, were prep All-American defensive linemen at Pleasant Grove High in Elk Grove, became starters at prestigious Pac-12 programs and landed in the NFL.

The difference: Barring the unforeseen, Arik will be the only sibling to play in an NFL game.

Arik Armstead, 21, was selected by the 49ers in the first round of the draft Thursday night, about 10 months after Armond, 24, was forced to retire from the league because of health issues.

At the combine in February, Arik, who played at Oregon, told reporters he grew up following in his brother's footsteps. And he was eager to start on the path Armond was unable to travel.

"My brother not being able to play anymore, that's why I'm trying to carry on that torch," Arik said. "In high school, I wanted to be like him. I fell in love with the game early on, when I was little. My brother, hearing his name, he was a big-time recruit in high school and I wanted to be just like him."

Armond's medical issues began in March 2011 when he suffered a heart attack at USC, where he started 17 games from 2008-10. He wasn't medically cleared to play in 2011 and later sued the school: He alleged his heart attack was triggered by doses of the painkiller Toradol given to him by the medical staff.

After he wasn't selected in the 2012 draft, Armond played in the CFL and his impressive season attracted NFL interest. He was signed by the Patriots in January 2013, but contracted an infection that required surgery in the summer of 2013. It's not known if the infection is tied to his heart ailment. Armond spent 2013 on the non-football injury list, returned last year to take part in some of New England's offseason program, but was forced to retire before the start of training camp in July.

"He's had a lot of adversity personally that he's had to deal with -- unusual compared to most other players -- but he's always had a great attitude, worked hard, and really did everything we asked him to do," Patriots coach Bill Belichick said at the time. "While it is unfortunate he will not be able to play football, Armond is an outstanding young man who has a very bright future in whatever path he chooses."

Armond has since spent part of his time helping Arik prepare for the draft. In February, Arik said his big brother has always been eager to assist.

"I fell in love with football and he's been helping me ever since," he said. "He kind of paved the way for me."



Arik Armstead Proud to Carry out Brother's NFL Dream

By Tyler Emerick 49ers.com May 5, 2015

When Arik Armstead begins his NFL career this fall, he'll be playing for more than just himself.

Believe it or not, the 6-foot-7, 292-pound behemoth is actually a little brother. And throughout his childhood, Arik idolized his eldest sibling, Armond.

An All-American in high school, a starter at Southern Cal during the Pete Carroll era and a New England Patriot signee, Armond put the Armstead name on the map.

But just 10 months before the San Francisco 49ers selected Arik in the first round of the 2015 NFL Draft, Armond was forced to retire from football due to medical issues before he played a down in the NFL.

Now, at the onset of his own NFL career, Arik is ready to finish what his brother started.

"It's huge for me," Arik said during his introductory press conference. "Growing up, I wanted to be like him someday and become the type of football player he was.

"He always told me that I was going to be better than him. He still helps me to this day. I owe him a lot."

Armond's medical troubles began in March 2011 when he suffered a heart attack at USC. He sat out the following season before entering the 2012 draft. After no team used a pick on him, Armond decided to sign with the Toronto Argonauts of the CFL.

In his only season with the team, Armond totaled 43 tackles, six sacks, two fumble recoveries and was named an all-star en route to the Argonauts winning the Grey Cup title. That impressive campaign led the Patriots to sign him in January 2013.

But after competing in offseason workouts, Armond contracted an infection and spent the ensuing season on the non-football injury list. By July of last year, Armond decided to announce his retirement. It was later reported that he suffered a second heart attack in 2014.

"He would have been a top-15 player or better," former St. Louis Rams player personnel director Charley Armey told The Sacramento Bee.

In the months since he walked away from football, Armond has turned his attention to helping Arik become the player he couldn't be.

"I'm very proud of him, obviously," Armond told 49ers.com. "I've come to grips with my career. It is what it is. Everything in life happens for a reason, and I'm a firm believer in God. I feel like with anything in my life, if it doesn't happen, it wasn't essential for my life."

In the buildup to the draft, the Armstead brothers spent time in San Diego training together. Off the field, Armond served as a mentor for Arik as he went through similar pre-draft scrutiny.

That level of camaraderie is nothing new in the Armstead family. As children, Arik and Armond often spent entire weekends hanging out and playing video games together.

"It's a blessing that they're so close," said the brothers' mom, Christa Armstead. "(Armond) follows him more than we do. I say, 'Are you working? Or are you just sending stuff about Arik?'"



Because Arik witnessed first-hand how fragile a football career can be, those close to him believe he will not take this opportunity with the 49ers for granted.

"I'm sure that Arik considers himself fortunate," said Joe Cattolico, Arik and Armond's coach at Pleasant Grove High School. "He's seen that sometimes things outside of your control keep you from being able to take advantage of things in your life. He's seen that with his brother, so he's going to make the best of it and be motivated by that."

In the weeks leading up to and the moments immediately after the 49ers made Arik their first-round pick, Armond heard some NFL analysts question his brother's passion for football. Those comments, Armond believes, will serve as fuel to Arik as he enters the NFL.

"It would motivate anybody," Armond said. "But look, if I had a team, and I saw a guy as a finished product coming out of college, I don't think I'd really want that guy. If someone is 20 years old and is a finished product, what is really left there?

"So if you're not scared of it, it can never be a negative thing. You just have to put in the work. Because I'd rather take a player who has the skills that someone can't teach. I know if I believe in myself as an educator, than I'd be able to teach him the things to make him successful."

With that being said, what kind of career does Armond anticipate his brother having in pro football?

"He'll do as well as he wants to do," Armond said. "The sky is the limit for him physically. He can do it. I always knew he had the skill set to be a Hall-of-Fame player. He just has to put in the work to do it."



The Belldozer: A Journey to the NFL from Play-Caller to Pass-Catcher

By Joe Fann 49ers.com June 23, 2015

Nobody gets used to a 5:00 a.m. wakeup call. Blake Bell awoke to his alarm screaming at him earlier than any college junior wants to crawl out of bed. But there was work to be done, and Blake was already behind the competition. A few weeks prior, Blake made the decision to change positions. No longer would he fight to become the Oklahoma Sooners starting quarterback. He was now a tight end, one with a lot of catching up to do before his senior season in 2014.

And so the workouts began. Blake, along with graduate assistant Joe Jon Finley, arrived at the Sooners practice facility in Norman, Okla., well before any of his teammates. They watched film of the NFL's best tight ends, most notably Rob Gronkowski of the New England Patriots.

Blake then moved to the indoor field to run routes. Players weren't allowed access to turn on the lights, so Bell trained in the dark, aided by merely an emergency light. The transition wasn't completely unfamiliar as Blake played wide receiver during his freshman year at Bishop Carroll Catholic High School in Wichita, Kan. But once Bell made the switch to signal-caller as a sophomore, he wasn't just a quarterback, he was the quarterback.

Blake's high school resume included state passing records, a Gatorade "Player of the Year" award and an invitation to the esteemed "Elite 11" football camp.

So, how did Blake go from a blue-chip quarterback prospect to a tight end selected in the fourth round of the 2015 NFL Draft by the San Francisco 49ers?

Life as a Sooner

Blake began his time at Oklahoma in 2010 behind then-starter Landry Jones, who is now a member of the Pittsburgh Steelers. Blake knew going in he'd have to work hard and wait his turn. That, however, didn't stop head coach Bob Stoops from making good use of Blake's 6-foot-6 frame.

As a redshirt freshman and sophomore at Oklahoma in 2011-12, Blake was used as a short-yardage and goal-line quarterback. He thrived in the role, accumulating 24 rushing touchdowns in two seasons. Blake's success in the red zone earned him a sweet nickname, too. He was known as "The Belldozer."

"The nickname started with the media my freshman year," said Blake, who scored four rushing touchdowns against Baylor that season. "The media came up with three ideas and ultimately landed on 'Belldozer.' The fans caught on and it stuck."

When Jones graduated before the 2013 season, Blake thought it was his turn to lead the Sooners. But at the same time, a talented freshman quarterback by the name of Trevor Knight entered the mix at Oklahoma. Knight, a smaller but faster signal-caller, performed well enough to spark a full-fledged quarterback competition in spring practices.

Eventually, the week before the team's season opener against Louisiana-Monroe, Stoops gave the freshman the nod. It was a crushing blow to the entire Bell family, which was eager to see Blake lead the Sooners. Blake's cousin had even changed the date of her wedding in anticipation of Blake's first collegiate start at quarterback.

"It was devastating to Blake and to us," said Mark Bell, Blake's father. "Blake worked so hard and he felt like he paid his dues. It was a hard thing for him and our family."



Despite the initial disappointment, Blake got his chance three weeks into the season. An injury to Trevor Knight opened the door for Bell to start against Tulsa. Blake powered the Sooners to a 51-20 victory, throwing for 413 passing yards and four touchdowns.

South Bend was the next stop on Oklahoma's schedule for a road game against Notre Dame. Starting against the Fighting Irish was a dream come true for the Catholic-raised quarterback. Blake starred again, leading the Sooners past the Irish, 22-21, throwing for 232 yards, two scores and no interceptions. It was Oklahoma's first win against Notre Dame since 1956.

Blake remained the starter until a concussion forced him out of Oklahoma's eighth game of the season, a contest against Iowa State. Once again, the keys to the offense belonged to Knight. The merry-go-round continued into the Bedlam football game against Oklahoma State.

A combination of injury and poor play from Knight and another Sooners quarterback Kendal Thompson gave Blake the chance to play hero. Down 24-20 on the road in Stillwater, Okla., Blake threw a 7-yard, game-winning touchdown to Jalen Saunders with just 19 seconds remaining in the game.

The heroics would be the last snaps Blake would take as Oklahoma's quarterback.

During the three-week hiatus between the Oklahoma State game and the Sugar Bowl against then thirdranked Alabama, Stoops decided to give his freshman signal-caller the start. Knight led Oklahoma to a 45-31 victory over the Crimson Tide, turning in a 348-yard, four-touchdown performance to take home the game's MVP award.

"We knew right then that something was going to have to change," Mark Bell said.

Becoming a Tight End

Mark stood still, almost stoic, as he cracked an obligatory smile. Amidst the ecstasy surrounding them, the Bell family couldn't fully join the Sooners fans lost in the euphoria of Oklahoma's marquee win.

"It was hard. I really had to force myself to be happy about it," Mark Bell said. "It's something you can only explain if you have your own son out there who went there to play quarterback and knowing that maybe that was the last time he'd ever play quarterback. That was hard to swallow. It was bittersweet."

With Knight poised to be the Sooners full-time starter, Blake was faced with two options. He could graduate and transfer for his final season of eligibility, just as Seattle Seahawks quarterback Russell Wilson did with his move from North Carolina State to Wisconsin. Behind door No. 2 was the opportunity to change positions and finish his career at Oklahoma.

Blake chose the latter.

"What you appreciate as a coach and as a team guy, he didn't want to graduate and transfer somewhere else for one year," said Stoops in a recent phone interview. "He's like 'Shoot, this is my team.' You've got to love that. Anyone would love that attitude. He wanted to finish with his guys here at Oklahoma."

Fortunately for Blake, when you're 6-foot-6, 250-plus pounds, you have the build to play on either side of the football. He can thank his football pedigree for that. Mark, who is also tall at 6-foot-5, played tight end at Colorado State and got drafted by the Seahawks in the fourth round of the 1979 draft. Blake chose to become the second tight end in the family and began his transition as a pass-catcher, a decision that Stoops anticipated.

"I had already thought about it, just because of his size and ability as an athlete," the OU coach said. "He's a heck of an athlete with really good size, and he has excellent hands."

Blake's senior campaign was unspectacular from a statistical perspective – 16 receptions for 214 yards and four touchdowns. But Stoops saw promise.



"I think he has a great upside," Stoops said. "He's only played tight end for roughly eight months, so I think he's going to progress well in that position."

That upside earned Blake an invitation to the NFL Scouting Combine in February. There, "The Belldozer" shined in Indianapolis, posting impressive marks. His 40-yard dash time of 4.80 seconds ranked fifth among all tight ends in attendance, his 20-yard shuttle time of 4.32 seconds ranked second and his 60-yard shuttle time of 11.81 seconds also ranked second.

The pre-draft hype machine began to ramp up on Blake's outlook as a professional. NFL Media draft analyst Mike Mayock listed Blake as his third-ranked tight end in the 2015 draft class. Once again, Stoops had no doubt Blake earned the praise.

"He's a guy that can do a lot of things. His blocking will only get better the more he does it," Stoops said. "He's always been a physical and tough guy. It's one of those things that just takes time to keep working it. He's such a big target and has such good hands that quarterbacks like seeing him down there.

"He's got the smarts. He's a team guy. That's what NFL guys look at."

An NFL Dream Comes True

"With the 18th pick of the fourth round, number 117 overall, the San Francisco 49ers select Blake Bell, tight end from Oklahoma," country music superstar Kenny Chesney said as he announced the pick live from Levi's® Stadium.

Back in Wichita, the Bell family celebrated at home. Mark congratulated his son, who had truly followed his footsteps. Both father and son were fourth-round picks, but Mark still made sure to jab Blake about being selected one pick earlier than his son, the 17th selection of the round.

The journey might not have been the one Blake mapped out, but it's hard to argue with the result. Blake started at two positions for a top-10 college program, scored 40 total touchdowns and earned himself an opportunity in the NFL.

When asked what the 49ers got in Blake, Stoops raved about his ability to feel space on the field. Bell's days of being a quarterback give him keen spatial awareness skills and the ability to diagnose coverages before the play. His biggest improvements, Stoop said, will come in run blocking and pass protection.

Fast-forward two months and Blake has now completed his first offseason program as a professional football player: a rookie minicamp, three weeks of OTAs and a three-day veteran minicamp.

"It went well," Blake said. "It's one of those things where I'm trying to get my feet wet and get the offense down. I'm having fun with it, learning from veteran guys, watching them and seeing how they're playing. I'm just soaking it all in."

Blake calls his tight ends coach, former Miami Dolphins and Oakland Raiders head coach, Tony Sparano "a great teacher." At one OTA practice, the tight ends were working on a red-zone drill from just outside the 10-yard line. One specific route called for a 12-yard out, with the ball already on it's way before the tight ends got out of their break. As Blake made his way into the end zone, he got his head around at 14 yards instead of the desired 12-yard mark. The ball sailed past him, followed swiftly by Sparano's meticulous critiques of Blake's mistake.

"It's all about the fine details," Blake said. "It's the difference between a touchdown and an incompletion."

Sparano is refining Blake's aptitude as a pass-catcher, but the restrictions on offseason practices made it much more difficult to improve as a blocker. Under the current Collective Bargaining Agreement, all contact is strictly forbidden during the offseason program. The roadblock didn't stop Blake from putting in as much work as he could within the league's guidelines.



"It's a lot of technique," Blake said. "Even if you have pads on, it's still all technique too; having your feet in the right spot and your hand placement coming off the ball. There's still a lot of work you can get done."

What Bell has accomplished in under a calendar year is special. To switch positions, learn a new role and still get drafted in the fourth round is a monster achievement. It not only exemplifies his natural athleticism, but confirms his dedication to fulfilling his potential.

"To see where he's come in such a short time playing tight end, and then to get drafted in the fourth round, we couldn't be more proud of Blake," Mark said.

The former Sooner now finds himself as a part of a crowded tight end corps. The 49ers are carrying eight at the position on their current 90-man roster. That means Blake's work is far from over, and the competition is only going to intensify once training camp begins.

But you don't need to tell him that.

"I'm happy to be here. It's one of those things where you get an opportunity to play in the NFL, and that's been a dream of mine ever since I've been very young," Blake said. "Now I've got to keep working and keep fighting to help make it a reality."



Fallout, Fall Guys and Fingertips: A Week in the NFL

By Tyler Emerick 49ers.com September 30, 2015

Earlier this summer, nearly 3,000 miles away from the San Francisco 49ers headquarters in Santa Clara, several New Orleans Saints wide receivers attracted media attention for wearing some unusual accessories on their wrists.

There, at Saints training camp in rural West Virginia, players donned wristbands featuring four letters printed in all caps: "WWAD?"

Apparently, Saints wide receivers coach John Morton, who held the same position with the 49ers for the previous two seasons, had been talking up a former player of his a little too frequently.

"WWAD?" stands for "What Would Anguan Do?"

The homage, of course, is to Anquan Boldin – the 13-year veteran wideout of the 49ers who has amassed seven 1,000-yard seasons.

The silicon bracelets, distributed by Saints receiver Joe Morgan, were made because Morton regularly pestered his players to emulate Boldin's work ethic. But even if the wristbands were initially created somewhat in jest, the end result produced a phrase that the younger NFL players might be wise to follow.

Boldin is as respected as any man in football, and not just for his fierce reputation on the field. Away from the game, Boldin is among the most active players in the community.

In the 12 years since he established the Q81 Foundation, Boldin has awarded college scholarships; handed out thousands of turkeys at Thanksgiving; purchased thousands more toys at Christmas; completed projects with Oxfam America, Wounded Warriors and the United Way; launched an eight-week summer enrichment program for students who need courses to catch up academically; and hosted an annual free, two-day festival for children in his hometown.

Boldin accomplishes this all with his own funds – he donated \$1 million last year for future scholarships – and through fundraisers, the next of which will take place at Levi's® Stadium on Nov. 30 with tickets being sold online.

The NFL Players Association honored Boldin with its Byron "Whizzer" White award for community service in 2014, the same year the wide receiver was a finalist for the NFL's Walter Payton Man of the Year award.

More on that later, though. For now, back to "WWAD?"

"You can't imagine how flattering that was to the family because it lets you know all the good work that he's done and continues to do is being recognized by many that we didn't realize," said Carl Boldin, Anquan's father. "With all the negative that goes on in the NFL and in the world, to see someone recognized for the good things is so special."

Boldin's commitment to helping others is in his blood. Growing up in Pahokee, Fla., also known as "Muck City" for the marshland that consumes the impoverished town, Boldin watched his paternal grandmother open up her car, home and heart to assist those in need.

Annie Boldin drove senior citizens to doctor appointments, gave neighborhood kids a place to sleep and cooked meals for the hungry.



"My grandma was one of those town mothers," Boldin said. "She was always inviting people in. She still is that way."

Boldin's grandmother on his mother's side, Johnnie Mae Banks, was also a fixture in the community – often cooking hundreds of meals for the town's workers. And then there was Boldin's parents, Carl Boldin and Brenda Banks, both of whom were educators.

That's why it's so important to Boldin that his foundation be a family affair. His parents, siblings and everyone in between are involved in some fashion with planning events, fundraisers and the scholarships. It's just what the family does.

"You want people with the same heart as you," Boldin said. "A lot of people work for foundations so they can get paid. My foundation is a little different in that nobody gets paid. Everybody does it out of the kindness of their heart.

"I do it to show my kids, especially with my oldest son. He's 11 and has a pretty good understanding of what we do and why we do it. We let him know that everybody isn't as privileged as he is. I know I wasn't. But because you have that life, you're obligated to help others. There are a lot of people out there suffering and a lot of people out there in need."

Everything Boldin does with his foundation is hands-on. He wants those he touches to know his face more so than his name.

One small illustration of that dedication is how Boldin goes about selecting students for his Q81 Foundation Scholarship Award. Instead of delegating someone else to look over the hundreds of essays that are submitted for the \$10,000 grant, Boldin and his wife, Dionne, read every last one.

"That's what it's for. You want to hear the stories yourself," Boldin said. "It's easy to have somebody else read them, but I like to hear exactly what kids are going through because I can relate. Some of those stories are heartbreaking. And for me, if I could, I'd send every kid who reaches out to college."

Celene Bolanos grew up in the Bay Area as a casual 49ers fan. Her brother and father were more passionate supporters of the team, but she enjoyed watching San Francisco play on Sundays.

As a senior in 2014 at Aragon High School in San Mateo, Calif., Bolanos received an acceptance letter from UC-Berkeley – her dream college. She didn't know how she would pay for her education with so many expenses in addition to tuition like food, housing and books.

So like any ambitious kid in her position, Bolanos began applying for scholarships. She won a few small grants, but she vividly recalls one phone call in particular.

"My advisor told me I won Anquan's scholarship and it was a huge weight off my shoulders," Bolanos said. "I knew of Anquan before from my family always saying, 'Wow, what a catch.' But as soon as I won, I watched a documentary on him on YouTube. It made me feel so proud to be chosen.

"I think when you come from that kind of background and you become a superstar, some people tend to forget their roots. Anguan obviously didn't. And the fact that he's giving back like he is, it's super inspiring. I'm so grateful."

Boldin presented Bolanos with her \$10,000 check in person – a small gesture that made the gift feel more personal. She's now a sophomore at Berkeley working on a double major in developmental studies and conservation. She hopes to one day work for the United Nations.

"Anquan inspired me to give back," Bolanos said. "He's a hero to many, and I just can't thank him enough for helping me. He's helping me accomplish my dreams."



Bolanos is one of nine students so far to have received the Q81 Foundation Scholarship Award. Another is Thuyet Dao of Park Vista High School in Lake Worth, Fla. He won the scholarship this year and is now a bioengineering major at Stanford.

"He's trying to give kids a chance that he might've not gotten if it wasn't for football," Dao said. "He wants other kids to have similar opportunities, and I'm trying to make the most of it."

It's kids' success stories like those that make Boldin feel proudest – not his feats on the gridiron.

"Honestly, that's why you do it," Boldin said. "And like I tell kids, 'Take advantage of the opportunity. If somebody is giving you something, the way that you pay them back is by being successful yourself."

"We had one kid who was kicked out of his high school system, got his GED, we gave him a scholarship, he graduated from college and now he works in the same school system that kicked him out. That's what makes you feel like you're making a difference."

Boldin keeps in contact with all of the scholarship recipients. In fact, that's one of the requirements. But that shouldn't come as a surprise. Boldin leaves his mark everywhere he goes.

Even though he no longer plays for the Arizona Cardinals or Baltimore Ravens, he still maintains a presence in those communities. In the Phoenix area in particular, Boldin sponsors a dental program, which he launched after suffering a gruesome facial injury during a game in 2008. Boldin underwent several surgeries and found out that many people needed similar procedures but couldn't afford the care.

"When you play in those cities, you make relationships outside of football," Boldin said. "That's what makes this game so unique. People who I probably never would've came in contact with but because of the game of football, I have relationships that I still have to this day. It's important to affect as many communities as possible because those are the people that support you throughout your career."

In those travels, Boldin has made lasting impressions on fellow NFL stars. And it started in Arizona with Larry Fitzgerald. The fearsome receiving duo, which led the Cardinals to the Super Bowl in 2008, traveled to Africa to assist in the humanitarian relief of the drought and hunger crisis in Ethiopia.

Boldin later made a second trip to Africa, this time to Senegal to learn more about human rights violations taking place in the gold mining industry. Boldin then testified before congress about the injustices he witnessed.

"I just have a great respect for him – playing with him for so many years and getting to know him as a man," Fitzgerald said. "I'm honored and privileged to be able to call him a friend. He's taught me a lot on and off the field. Just to see him and his wife be able to continue to do the work that they do, it's truly encouraging."

In Baltimore, Boldin took a young receiver by the name of Torrey Smith under his wing. Smith shadowed Boldin and eventually started a foundation of his own. His most significant accomplishment has been creating a reading room program that allowed close to 500 students in Baltimore-area schools access to over 700 books, electronic readers and a place to read.

"The biggest thing was him just being himself," said Smith, who now of course is teammates with Boldin again in San Francisco. "It was never necessary to sit me down and talk, it was just the way he lives. It's the way he is with his family, it's the way he is in the community and the way he carries himself. He's just so respectful. It's nice to have a positive male role model to look up to. That's Anguan."

And then there's Thomas Davis of the Carolina Panthers. Boldin, along with Aaron Rodgers of the Green Bay Packers, was one of three finalists for the Man of the Year award in 2014, which Davis won for his excellence on and off the field. Through the media blitz leading up the big announcement, Davis and Boldin became friends.



"Man, Anquan is a great dude," Davis said. "He's very genuine and very passionate about helping others. It's tremendous what he's doing in the community. The lives he's been able to impact, it leaves me in awe."

True to character, Boldin won't campaign for himself when the prospect of being named "Man of the Year" is brought up. But that doesn't stop others from doing so.

"I definitely feel that he should win the award. He's very much deserving," Davis said. "Hopefully he'll be the recipient of that award this year just based on all the things he's been able to accomplish."

Added Smith, who was the Ravens nominee in 2014: "He should win it. They better give it to him this year. Just by how much he means to the kids he affects. He's their hope. They idolize him. He deserves that honor."

And finally Boldin's dad, Carl: "Honestly, I think it would mean more to us than it would to him. Simply because we've seen the work he's put in, and he's such humble spirit. He's always in the midst of doing, so he doesn't see the big picture the whole time. We do, because we're on the outside. I truly believe he should win, and I am just so thrilled to be his father."

When discussing life after football, Boldin doesn't appear to fear the future. Leaving the NFL someday will allow him to devote more time to his foundation. In the interim, Boldin wants to make sure the next generation feels the same sense of responsibility he feels.

So if you were wondering, "WWAD after football?" here's the answer.

"There are a lot of guys that want to do stuff that just don't know how to start," Boldin said. "So having a foundation for 12 years now, I think we have a little bit of knowledge of how to go about it. I want to help other guys who want to give back to their communities."



Fallout, Fall Guys and Fingertips: A Week in the NFL

By Peter King MMQB.com August 24, 2015

SANTA CLARA, Calif. — Lots of reasons to say "Wow" about NaVorro Bowman this morning.

Question to Bowman on Friday: "How long does it take you to get ready to practice or play right now?"

Bowman: "About two hours. The massaging and the bending, the flexing of the knee. Once I do that I have a five-minute period where it just needs to relax and then I'm ready to go."

Question: "Before the injury, how long would it take you to be ready?"

Bowman: "Nothing. No time."

What a story. And what a factor he needs to be. You might say it's almost as important for Bowman to be great for the Niners to win this season as it is for Colin Kaepernick to have a bounce-back year. Look what happened to San Francisco's D this off-season. No Justin Smith; retired. No Patrick Willis; retired. No Aldon Smith; cut. No Chris Borland to train as the next great inside 'backer; retired, shockingly.

So the heat's on Bowman, and from watching him at practice Friday (he was a traffic cop at practice, very mobile, and more vocal than I recall) and talking to him afterward, he likes the idea of the pressure.

Bowman sure knows how to make an entrance. Until Sunday night against Dallas, Bowman hadn't played in a game since shredding multiple left knee ligaments on the ugly goal-line play in the NFC Championship Game in Seattle in January 2014. He played three plays against the Cowboys. From his spot in the nerve center of the Niners defense, Bowman stoned Darren McFadden up the middle for a one-yard gain on first down. He stoned McFadden over right tackle on second down; loss of one. He stopped running back Lance Dunbar on a dumpoff pass from Tony Romo on third down; loss of one. Three plays, three tackles, two of them for losses. That was an impressive three minutes of football right there.

He attributed his strong series to the mental work he did in his year off. "You just try to better yourself," Bowman told reporters after the game. "I think that's what the greats do. They find ways to learn in different ways, not just as a player. That's what the year off gave me. I just want to show that I'm a student of game and not just player."

On Friday, Bowman didn't have much trepidation talking about the fateful day, or fateful play, when his left knee got torqued to the side and collapsed by 550 pounds of football player late in the loss at Seattle. "I thought I ended my career," Bowman said Friday afternoon in the bowels of Levi's Stadium. There was no emotion about it. Very clinical. "I knew how my leg was, and how my knee was going off to the side, and you don't want to see that. Then Dr. [James] Andrews told me there was a possibility I wouldn't get back to the way I was. So anytime I felt pain going through the rehab, I just thought of that and fought through that."

Two hours of prep work, daily. Just to be able to practice. Seventeen months of arduous, painful work to try to be NaVorro Bowman, All-Pro linebacker, again ... while so much of the team is crashing and burning around him.

Has it been worth it?

Pause. Three, four seconds.



"I don't play this game for money," he said. "I play it for respect and ultimately to make it to the Hall of Fame. That's what drives me. In order to be the best, this work comes with it, and I'm willing to fight through it."

He said he wants to eventually play pain-free, and he wants to feel like he did two years ago, when he was at the top of his game—and at the top of the game for any inside linebacker playing. He and Willis, together, were state of the art, and no combination was close for second place at inside 'backer among 3-4 teams. He said he doesn't think he'll feel that way all season, and he's not sure exactly how to describe the difference in the knee; he just knows it's not the same as it was two summers ago.

"I see it coming now," Bowman said. "I can see the light, and that's what's driving me. When camp first started I was able to hit a spin move and that didn't hurt so now it's, Can I run through a person? Or get fallen on? Or be able to get up off the ground and not say Ahhhh! [In discomfort.] Those are the things I am still worried about, but it's going to come one day. But right now, the knee's on my mind."

He's getting used to a lot of new faces. The team's been blown up, from the coaching staff to the defense, since he last played. Clinical Bowman voice again. "I embrace change," he said. "We all have to adapt to change. The coaches have jobs, we have jobs. The fact that they need me as a player and as a leader, that's what drives me also."

I find one thing about the Niner dynamic fascinating right now. Bowman and Borland, health permitting, were set to be the next great combo platter of inside linebacker for the next three or four years. Bowman's injury was one of the factors that made Borland play so much last year—and, it turns out, he played very well.

So here's Bowman, who stones people, playing. And Borland isn't. Bowman, a Harry Carson block-ofgranite type, and Willis keyed a defense that went 14 straight games in 2011 without allowing a rushing touchdown. Three times he was first-team all-pro, the classic kind of run-stuffer who also had the ability to turn and run with tight ends. Bowman's fought through it all, and Borland chose another path. Concerned about the impact of football on his long-term health—a rising tide among current players—Borland walked away from the game after one starry season.

"I was shocked," Bowman said. "I was shocked because he is so young and he's put so much time into the game and to walk away from it after your first successful year in the NFL, that was mind-boggling to me. We are all grown men and he's done his research and made his choice so, but ... well, for me, you're going to have to carry me off the field."

They've already done that once. In Seattle. That's one of the things that makes this comeback compelling. There's nothing dramatic about the way Bowman says this. It's simply his ethos. He's a man making a choice, the way Borland made his. And the 49ers, in this seismic season, need Bowman desperately, and he knows it.



NaVorro Bowman Hosts Inaugural 'Celebrity Steak-Out'

By Joe Fann 49ers.com June 4, 2015

The San Francisco 49ers linebacker was joined by his teammates Thursday night, who put on their aprons and served patrons a three-course meal at the Fairmont San Jose.

All proceeds went to Bowman's "4th & Goal Foundation." The linebacker's charity was established in 2014 to help serve underprivileged youth around the Bay Area. A ticket to the dinner went for \$250, with a \$350 ticket earning each guest a signature series autograph football. Guests were also able to purchase additional signature footballs for \$150.

Some of the other 49ers players in attendance to support their teammate included wide receiver Torrey Smith, linebacker Michael Wilhoite, nose tackle Ian Williams, safety Antoine Bethea, defensive tackle Tony Jerod-Eddie, wide receiver Quinton Patton and many others. Head coach Jim Tomsula and defensive coordinator Eric Mangini were also on-hand at the Fairmont's Club Regent.

In addition to the fine food and wine pairings, there were silent and live auctions featuring a variety of items. The silent auction had rare sports memorabilia including autographs from 49ers legends Joe Montana, Jerry Rice, Steve Young, Bill Walsh, Dwight Clark and Ronnie Lot. Memorabilia from other sports greats included Muhammed Ali, Steph Curry and Tiger Woods. The live auction had additional memorabilia as well as unique vacation experiences.

One of the best moments of the night was when Tomsula and Mangini were bidding against each other for a signed Bowman jersey. The head coach eventually won the bidding war for a sizeable price, resulting in a huge applause from everyone on hand.

Bowman's goal for his foundation is to build play zones around the Bay Area that will provide state-of-theart play grounds to low-income elementary schools so that their students will have a safe outdoor environment to increase social, emotional and cognitive skills as well as a space for increased physical activity.

"I wasn't too privileged growing up," Bowman said. "I had to scratch and claw and find things to do as a child. And me being where I am today, I'm able to provide something, especially for kids ... who don't have as much as the next kid. So I really want to provide inner-city, low-income students in the Bay Area with a safe place to play."

The first play zone will be installed in the summer of 2016 and the hope is to impact the lives of 10,000 children by the end of 2017.

In addition to the play zones, Bowman will host an annual "Operation Santa Claus" event during the holiday season. The "4th & Goal Foundation" will partner with a local retailer and provide a festive holiday event for 50 low-income families. At the event, each family will be provided with a meal and a unique holiday shopping experience.



Big Brown background: College coach on 49ers' enormous, 'athletic rascal'

By Eric Branch San Francisco Chronicle May 15, 2015

After 15 seasons at Georgia Military College, football coach Bert Williams knows the drill: His players often won't show much discipline in the kitchen when they go home for winter break.

"They come back in after Christmas," Williams said, "and it's like 'Hey, it looks like you ate a whole turkey."

In the case of Trent Brown in 2011, it appeared the offensive tackle had inhaled a poultry farm after the holidays.

Brown, a seventh-round pick of the 49ers, is a mammoth individual. And he was at his largest in the midst of his two-year tenure at Georgia Military College: Brown, the tallest (6-8 ½) and heaviest (355) player at this year's combine, has said he peaked at 387 pounds during his time at GMC.

That was during his freshman season, which he began around 340 pounds. However, Williams said Brown began adding weight during the season ("In the cafeteria, he could eat anything," he said) and truly ballooned during winter break, which spanned more than a month.

The good news for the 49ers: Brown said earlier this month he weighs 350 pounds, which Williams identified as close to an ideal weight for a behemoth with surprisingly nifty feet. Brown played basketball before he switched to football for his final two years at Westover High in Albany, Ga. He ran a 5.29-second 40-yard dash at the combine, which is impressive given his size.

"He's a big old athletic rascal," Williams said. "... He's a guy that probably needs to be under 350 to showcase the speed that he has, but still have that mass."

Mass has never been an issue for Brown. He wears size-18 cleats, has a 46-inch waist, had the longest wingspan (87 3/8 inches) at the combine and made an immediate impression when he arrived at the University of Florida in 2013.

"Trenton Brown is the biggest person I ever saw in my life," said Gators defensive end Dante Fowler, the No. 3 pick in this year's draft, shortly after meeting Brown. "... I never want Trenton to fall on me. If he does, I'm pretty sure my body will be imprinted in the grass."

Brown arrives in the NFL as a project. He started just 11 of 23 games at Florida and needs to improve his technique and strength. He had 20 reps of 225 pounds at the combine, matching the fourth-fewest among the 37 offensive linemen that lifted.

And Williams believes Brown's two seasons at GMC have prepared him well for the hard work ahead.

AT GMC, Brown was a member of the Corps of Cadets, wore a uniform on campus, had a regular 5:30 a.m. wake-up call and room inspections and signed an honor code, pledging to "not lie, cheat, steal, or tolerate those who do."

"It is a great laboratory for personal development for young people," said Williams, who is also the athletic director. "It's probably a new experience for most of them. There is some military training, but not a lot. It's really holding these kids to a standard of appearance, a standard of behavior and having some high expectations for them.



"There's no show-up-and-get-your-A classes. You're going to lean the benefit of hard work. You're going to learn the benefit of discipline. We're trying to make a difference in you as a person. Not just make you a better student. Not just make you a better football player."

GMC, one of five military junior colleges in the nation, has had 38 alums in the NFL since 1995. And Brown, who was lightly recruited in high school, became the latest because of a tip Williams received from a former coaching colleague during his senior season at Westover.

Williams traveled to see Brown play and was intrigued by his size and agility, which allowed him to dominate despite his inexperience. At GMC, Brown discovered far more discipline was required to dominate at a higher level. He was a second-team NJCAA All-American as a sophomore.

"He started to learn that he had to work every day to get better," Williams said. "He would actually say 'There are some guys out here that can beat me if I'm not serious about what I'm doing. I can't just show up and be the dude.'

"For him, the biggest thing was to learn to be challenged. To accept the challenge. And learn that he had to work hard every day to realize his potential. He started to figure those things out when he was here."

Brown still needs to learn plenty, which explains why he was pick No. 244.

Niners general manager Trent Baalke has noted Brown's intriguing potential, while acknowledging his learning curve is as big as his frame.

Said Baalke, fittingly: "It's a big piece of clay right now. We've got some work to do."



Garrett Celek Credits His Brother and Vernon Davis for NFL Success

By Joe Fann 49ers.com September 23, 2015

Life in the NFL is an uphill climb for an undrafted free agent.

The most common route to an active roster spot for such players is through the practice squad. Garrett Celek broke that mold, making the San Francisco 49ers 53-man roster after not being selected in the 2012 draft.

Three years later, the former Michigan State Spartan is a starter in the 49ers offense. Celek's five receptions in 2015 are already a career high, and he's played more than 50 percent of the team's snaps in each of the first two games.

Knock on wood before reading this sentence, but the best part about this year for Celek has been his continued health throughout the offseason program and the early part of the season.

In 2014, Celek missed the first 11 games with back and hamstring injuries. Three games after returning to the field, a foot injury landed him on injured reserved, ending the tight end's season.

"It's a big blessing for me," Celek said. "Last year was tough. I had surgery and missed a majority of the season, and then I got hurt again after three games. It put a damper on the whole year."

When asked about his journey as a professional football player, Celek took the opportunity to give thanks to two veteran teammates who first showed him the ropes.

"It's a dream come true," the tight end said. "My rookie year, I wasn't sure how things were going to pan out, but I made the team. I was fortunate to learn from Vernon (Davis) and Delanie (Walker). I feel like I learned quite a bit over the years from those guys. Now I'm where I'm at today, and it just feels good."

Celek also credited his brother Brent, a nine-year tight end for the Philadelphia Eagles, for his development as a football player. Brent (30) is three years older than Garrett (27) and made sure to always look after his little brother.

"He always had things to say to me," Garrett said. "Especially after games, he was always watching my games and telling me what I did wrong and what I needed to do right. In the offseason, he and I always work out together. He's always been there behind my back and supporting me."

The brothers don't talk as much during the season as they'd like. That's not surprising given the demanding football schedule and the three-hour time difference from the Bay Area to the East Coast.

Even from afar, both are always keeping tabs on how the other fares each Sunday

"After one of us has a tough game, we'll give each other a call and try to raise each other up," Garrett said.

Brotherly Love

The brothers, even as they got older, found a way to mess with each other and make everything a competition. Garrett recalled one specific instance when their horsing around nearly remodeled the Celek household.



"A good moment was when he was in his second year in the NFL, and I was in college," Garrett said. "Normally we always mix it up, we fight each other, usually just wrestling. (This time,) I picked him up and I slammed him into the wall. I swear we almost went through the wall. From that point on, we realized we were too big for that. We haven't fought since then."

The wall didn't break, but a visible dent still commemorates the tussle.

"My mom was a little upset," Garrett said.

A Unique Education

Ever met a packaging major? That's what Garrett specialized in at Michigan State after his football schedule wouldn't accommodate a mechanical engineering major. Garrett made sure to clear up a common misconception when asked about his degree.

"I wasn't training to be a UPS driver," he said. "It's a little bit different than that. You design packages or consult with a company on cost savings."

Garrett said Michigan State had the No. 1 packaging program in the country.

Service Trip to Haiti

Garrett was one of four 49ers players to travel to Haiti for a service trip during the offseason. You can read the full recap here, but Garrett gave his take on the trip.

"That was a big eye-opener for myself and my teammates," Celek said. "When we got there, I didn't know what to expect. I didn't know a whole lot about Haiti. I knew about the earthquake and how that devastated the country, but really, you don't understand until you get there. I don't want to say it was depressing, but it was sad to see some of the conditions that the people were living in.

"One of my biggest takeaways I had from the trip was how little all those people had, but how happy they still were with what they did have."



Quinton Dial dedicates San Francisco 49ers' opener to fallen fan

By Mark Inabinett AL.com July 25, 2015

Alex Fernandez won't be able to attend a San Francisco 49ers game this season, as he had hoped. Seeing the NFL team play at Levi's Stadium was an item on the 20-year-old Visalia, Calif., man's bucket list, but brain cancer took his life on July 10.

The 49ers kick off their 2015 season at home on Sept. 14 in a Monday night game against the Minnesota Vikings. San Francisco defensive lineman Quinton Dial will have Fernandez on his mind that night.

Suffering from terminal brain cancer, Fernandez stopped his treatments earlier this year to concentrate on a list of things he wanted to do before he died. A 49ers game was one of those things. Dial tried to give him the next best thing.

The former Alabama standout and his NFL team sent Fernandez a package of 49ers gear in June -- a team blanket, jerseys from quarterback Colin Kaepernick and linebacker Patrick Willis, an autographed football, caps and a poster. Dial signed a jersey and included a video message for Fernandez.

"I want Alex Fernandez to know that he has made a difference in my life by sharing his story," Dial messaged. "He is my hero, and people like him encourage me to continue our work through our non-profit QD's Kids. I lead this non-profit in order to make 'moments' count for all children and adults who are combating challenges in their life. My first game is going to be dedicated to him for being a brave hero and for making a difference in the lives of others."

Dial's QD's Kids Foundation states that its mission "is to show love and support to underprivileged kids today so they will have the best opportunity to be our leaders of tomorrow."

Fernandez and his supporters planned a concert on July 15 in Lindsay, Calif., to raise money for young people like him who are too old to participate in the Make A Wish Foundation. The fundraiser went on as planned – a day after Fernandez's funeral. For the memorial service, Fernandez's father drew a picture of a tractor-trailer with the words "Pay it forward" on the side of the trailer and a 49ers logo and the number 92 on the back. That's Dial's jersey number.

Dial invited Fernandez's family to attend the 49ers' opening game as his guests.

What Dial will be doing in that game is up in the air. Injuries limited him to three games in 2013, his rookie season. Last year, Dial stepped into the void at nose tackle. With Glenn Dorsey out for the season with a torn biceps, Ian Williams went down with a season-ending leg injury in the ninth game. Dial came in to make a pivotal overtime sack of Drew Brees in a win over the New Orleans Saints and went on to start six games.

"I remember (defensive line coach) Jim Tomsula told me that I'm going to get an opportunity, but he didn't know when it would be," Dial told the team's official web site. "He told me to be ready, so I practiced every week like I was the starting guy. I watched my film, I went over the plays every night, and once my number was called, I hit the ground running."

With the 49ers reporting for training camp in Santa Clara, Calif., on July 31, Dorsey and Williams are back, but last year's starting ends in San Francisco's 3-4 alignment – Justin Smith and Ray McDonald – are gone.



Tomsula is now the 49ers' head coach, and as Dial made a splash during the team's offseason workouts, he was a Dial-booster, saying he thought the former Clay-Chalkville prep star could play outside on the defensive line, too.

"I've been focusing on a lot of things like getting faster and stronger. And I think I've done that," Dial said on the possibility of playing defensive end. "I've been working on pre-snap reads and making sure they're on point, too. I want to be a better football player to help my team win."

In addition to Fernandez, Dial might have another young man on his mind during the 49ers' first game. He and his wife welcomed their first child, a son, in May.

"Just looking at my son and knowing how I grew up is going to be totally different than how I'm going to bring him up," Dial told the 49ers' web site. "I'm going to show him the ropes, show him to be respectful to people, women. I'm just going to try to be the best father I can be."



49ers rookie Eli Harold eager to lead – and be heard

By Matt Barrows Sacramento Bee July 1, 2015

The Virginia locker room was quiet – maybe too quiet – before the kickoff at 17th-ranked TCU in 2012. So Eli Harold broke it.

"Out of nowhere comes his voice, and he starts getting all the guys riled up, getting the guys amped," said Demetrious Nicholson, a Virginia defensive back. "And the one thing he said – and I remember it like it was yesterday – was, 'I don't care if I'm a freshman. I'm going to lead.""

Eighteen-year-old freshmen, as Harold was at the time, typically are seen and not heard in college locker rooms. Harold, however, always has felt compelled to take charge.

That's the way he was in high school, where he lined up at defensive end, quarterback, running back and wide receiver, sometimes in the same game. Early in his Virginia career, he rallied the freshman squad at practice and made sure the players arrived on time to lift weights during the week. As a junior last season, he was a member of the team's leadership council, and his voice typically was the one booming from the center of the pregame huddle.

He hasn't been shy about his desire for a similar role with the 49ers, who drafted him in the third round last month to play outside linebacker.

"I don't know what it is," Harold said. "It's just something God blessed me with. Obviously, I'm not going to overstep my boundaries. But I feel like in the near future, I can definitely help be 'that' guy, that voice that people will listen to."

Speaking up is in his blood. His brother, Walter, is a pastor in their native Virginia Beach, Va. Walter is 23 years older than Eli and, initially, was not someone to be emulated.

Walter was charismatic and charming as a young man, and his voice was so rich and full that he figured he might become a rhythm and blues singer. He even recorded an album.

But he also was trouble. Walter, 44, estimates he might have been picked up by police as many as six times one particularly sketchy year, on offenses ranging from driving on a suspended license to drug possession. And Walter doesn't hide from his crack cocaine-dealing past.

"You do what you do," he said. "I wasn't trying to be a kingpin. But it was easy, fast money. You could get anything you want. Anything you want."

Walter said he was facing up to 12 years in prison on drug charges when the judge hearing his case learned about the R&B album and asked to listen to it. According to Walter, the judge was impressed and decided the young man standing before him had enough talent to shed his criminal lifestyle. He reduced the sentence.

Walter rewarded the decision by cleaning up. But it wasn't the recording industry that saved him.

"I was in and out of jail and always in trouble with the law," he said. "And I just got tired. I got tired of the lifestyle. I figured I had tried everything. Why not try Jesus?"

Walter had three sons who were around Eli's age. They are technically his nephews, but Eli grew up with them, played sports with them and always has considered them brothers.



One of them, Forrest, died suddenly while playing recreational basketball in 2010 of was later determined to be an undiagnosed heart condition. He was only 20. Another nephew, Sage, was a pass rusher at James Madison and signed with Kansas City as an undrafted free agent last month. Eli and Sage are training together in Virginia Beach during the long lull before training camps begin.

Eli Harold largely has been shaped by those no longer in his life.

In 2011, just two months after Forrest's sudden passing, Eli's mother died of pancreatic cancer, prompting him to move in with Walter's family. The double blow floored Eli. But it also focused him.

"From that moment, I felt like I was a ball of fire," he said of his mother's passing. "Everyone I touched, they felt it."

His father mostly was absent when he was growing up, but he, too, has provided motivation.

"Not having his own biological dad around, I think that helped drive him to be a better man than his father was," Walter said. "I know that's an underlying motivation for him."

Walter served the dual role of father and older brother. The guidance ranged from small things – enforcing curfew, making young Eli take out the trash – to more powerful concepts. Eli had a front-row seat, literally, as Walter shed the streets and began to grow his congregation.

It began in 2004 with Walter, his wife and their kids as the only members. Today, approximately 200 members listen to Walter's voice fill the church on Sundays.

Eli has said he, too, would like to become a pastor. For now, he's content to preach inside a football locker room.

Said Mike Moore, who is expected to take over Harold's pass-rushing role with Virginia: "He's got one of those voices that you can't not listen to. He's got a voice that grabs your attention."



Australian Hayne living the American dream

By lan Ransom Reuters September 6, 2015

MELBOURNE (Reuters) - Jarryd Hayne thanked God in his first tweet after learning that he had made the final roster for the San Francisco 49ers, bringing him within tantalizing reach of his NFL dream.

As a 27-year-old rugby league player with no prior experience of American football, the Australian's mission to defy the soul-crushing odds would truly seem touched by the divine.

"Crazy," was his astonished manager's response last year when Hayne spoke of walking away from a wildly successful career in Australia's National Rugby League competition.

His manager's skepticism was shared by many in the sports-mad nation where Hayne tearfully announced in October he would leave home-town Sydney and his long-time club, the Parramatta Eels, to pursue an improbable American dream.

Few Australians follow NFL closely, but plenty are aware of the glitz of the Super Bowl, the eye-popping player salaries and the cut-throat nature of American sports.

A big fish in his small home pond, Hayne would head to the United States a bottom-feeder, though one endowed with extraordinary talent and a fierce determination.

Less than two percent of the 70,000 players at American colleges can hope for a professional career but like a typical California dreamer, Hayne felt he had nothing to lose.

"I didn't feel like (my career) was challenging me to the point where I'll now be challenged," he said before jetting off.

The son of a Fiji rugby league international, Hayne was born with football in his veins but his effortless rise into the NRL elite sprang from a childhood of adversity.

He was raised in government housing in Sydney's working class west by a single mother who grafted hard to help her son build a career in the top-flight.

A high school drop-out, Hayne had a stunning debut season as an 18-year-old NRL rookie in 2006 but literally dodged a bullet two years later.

Out drinking with team mates, Hayne was caught up in a drive-by shooting in Sydney's notorious Kings Cross nightclub district.

Shaken by the incident, Hayne became a devout Christian after a visit to his father's homeland Fiji and won the NRL's 'Dally M' medal as the competition's most valuable player the following year.

An explosive fullback whose raised-arm celebrations after scoring became known as the 'Hayne Plane', he secured a second Dally M medal in 2014.

The idea of further success in the parochial league left him cold, however.

After taking some low-profile training sessions with local American football players, Hayne dropped his NFL bombshell in October, reasoning that his prowess as a fullback in rugby league might lend itself to a new career as a running back.



Meeting the 49ers' Jim Tomsula would prove a pivotal moment, with the coach having experience dealing with rugby converts during a past stint in NFL Europe.

"He struck me as a bright guy. He struck me as a fearless guy," Tomsula told Australian broadcaster Fox Sports on Sunday.

"He walked away from that to try something new. That's very courageous. It takes a lot of guts but also takes a lot of confidence.

"If you've got those two things you can do a lot."

Hayne impressed scouts at a number of NFL clubs but he signed a three-year contract with the 49ers as an undrafted free agent in March, another milestone on a long journey.

In the end, it took just two pre-season appearances for Hayne to mark himself indelibly as an NFL contender, with his highlights in the 49ers' number 38 jersey going viral.

The hype raging in his home country began to infect seasoned American pundits.

"For a guy that was a rugby player, I'll tell you he's really a football player," Hall of Fame NFL coach John Madden told American radio.

The 49ers can be assured of a fiercely loyal fan-base from Australia if they name Hayne for his NFL debut against the Minnesota Vikings, and Tomsula relished the attention his unlikely recruit had brought.

"He's by no means a finished product," he said. "But the type of person he is and the approach he has taken, he's the kind of player we want here."



Jarryd Hayne's enjoying the simple life

By Danny Weidler The Sydney Morning Herald April 25, 2015

Jarryd Hayne is no stranger to roughing it – he grew up in housing commission in Campbelltown and now he's living the simple life in every sense as he chases his NFL dream.

Hayne walked away from around \$9 million in contract earnings and has set up base in Santa Clara, which is about an hour's drive from San Francisco.

It's not considered a flashy area and he is sharing an apartment with another NFL hopeful. The place he is living in is about 30square metres – it has no kitchen and to say the house is basic is about right. Hayne has to eat out or eat at the 49ers facility. He is driving around in a low-level hire car and has only been into the city of San Francisco once.

"Jarryd doesn't need anything fancy in his life," his mum Jodie said. "That's not what he is about. He had to share a bed with me until he was nine – I slept closer to the door just in case anyone tried to break in. I used to nanny at places and Jarryd would have to come with me.

"He always had a footy or a bat and ball to play with and he always ate well, but he never had the luxuries. But it didn't bother him, he was happy just playing sport.

"If he is living a basic life over there, it wouldn't worry him for a minute. That's not what he values. Money isn't what drives him. He is over there because it's his dream and he is happy.

"The good thing for Jarryd is that he has some family support over there. The Fijian side of his family is over there and they are taking him to church on Saturday. Jarryd is still keeping in touch with stuff back home. He was straight on the phone when he heard about the storms to check on his mum."

Hayne is forming a good friendship with 49ers quarterback Colin Kaepernick.

They've had a couple of nights out but his social life has otherwise been very limited.

His days are the same – train, eat, study the play book and play on his Xbox. And he couldn't be happier.

The problem Hayne is facing is that as much as he wants to learn in practice he can't get the personal coaching that he needs. If he hires a specialist coach they then would get access to the plays the 49ers are using, and he is unable to go down that path.

Hayne is not having any issues with the physical aspect of the training. He knows the real issue is learning the game from scratch.

Those who have spent time with Hayne say they have never seen him more relaxed, focused or determined. He is engaging to be around and the time away from the NRL has given him a broader outlook on life.



Broncos' Miller, 49ers' Jerod-Eddie as close as brothers

By Eric Branch San Francisco Chronicle August 29, 2015

DENVER — Before Von Miller was turning NFL offensive tackles inside out, the Broncos' Pro Bowl outside linebacker was turning teammates into housemates.

During his days at DeSoto High in suburban Dallas, Miller twice asked his parents if a buddy could live with the family. Each time, they got out the welcome mat.

"I was the type of kid that I didn't bring home pets and frogs and stuff," Miller said. "I brought home people."

In the case of Tony Jerod-Eddie, Miller brought home a very large person.

Jerod-Eddie, the 49ers' 6-foot-5, 301-pound defensive tackle, began living with the Millers before his sophomore year at DeSoto. And it's safe to say, the arrangement worked out quite well.

This week, 10 years after they first lived together, Jerod-Eddie and Miller discussed their bond during the 49ers' joint practices with the Broncos, which preceded their preseason meeting Saturday night in Denver.

Said Jerod-Eddie: "That's my brother, like, literally."

Well, not really. But you get the idea: These guys are close.

Jerod-Eddie, who was a year behind Miller in high school, joined him at Texas A&M because "Von basically made me promise that I'd go there." And they've evidently since made a pledge to spend every second together, when the NFL schedule doesn't interfere.

Their recent offseason was typical: They trained in Orange County, Miami and Dallas, attended the ESPY awards show in Los Angeles and went to the Pro Bowl in Glendale, Ariz., where Miller made his third appearance in the game.

Miller's mom, Gloria, isn't surprised by their joined-at-the-hip schedule. She said the high school friends basically became family members when Jerod-Eddie moved in.

"They rode to school together," she said. "They were together all day. They practiced together. They came home together. They got in trouble together. Yep, they were brothers."

Their bond formed in 2005 when Jerod-Eddie's mom, Latunya, was moving the family to Irving, Texas. The 20-mile relocation would place Jerod-Eddie in a different school district, but Miller casually mentioned a solution when he heard the news: Why don't you live with us?

After a long conversation between their moms, who have also become close friends, the arrangement was made: Jerod-Eddie would become part of a "family" of six that also included Von's little brother, Vins, and another DeSoto teammate, Adrian Abner.

Jerod-Eddie even stayed with the Millers for his senior season when Von, a freshman at Texas A&M, was 170 miles away in College Station.



"It was kind of unspoken and understood Tony would stay," Gloria said. "Von brought him home, so he was ours."

No kidding. Gloria refers to him as her "baby Tony," and Jerod-Eddie calls Gloria and Von Sr., who own a power supply business, "Mom" and "Dad." The Millers treated Jerod-Eddie like their son, providing him with a car and the house rules: colored clothes in that laundry basket, white clothes in that basket and make your bed before going to school.

The last rule: "Nobody slams the door but me," Gloria said.

Jerod-Eddie and Miller offer more evidence opposites attract: Their personalities are about as different as their professional paths.

Miller, the No. 2 pick in the 2011 draft who has 49 sacks in his first four seasons, is exuberant and outgoing. His life-of-the-party personality has even landed him in trouble: He was suspended for six games in 2013 for violating the NFL's substance-abuse policy.

Meanwhile, Jerod-Eddie, 25, an undrafted free agent with four starts in his three-year career, is a year younger than Miller but plays the role of let's-get-serious older sibling.

Miller explains the dynamic like this: When they were workout partners, Jerod-Eddie was always ready by 7 a.m., while Miller says he "might be a little inconsistent."

"He's always the voice of reason when I'm with him," Miller said. "And I'm always the guy to get him to loosen up. So we make a perfect match."

Miller is one of the NFL's best pass-rushers, while Jerod-Eddie isn't guaranteed to make the 49ers' 53man roster. He'll have a job in the league this season, but he's part of a laundry list of talented defensive linemen on the roster.

Last week, 49ers general manager Trent Baalke, recognizing his surplus of capable tight ends, dealt two of them in trades with New England and Washington. On Thursday, a day after he had dinner with Broncos general manager John Elway, he acknowledged he might not be done dealing.

"We're always looking," Baalke said. "We feel we've got good depth in several areas. And it's no mystery to everybody that you can't keep them all. So we'll look at opportunities to better this football team any way we can."

Yes, it's probably a long shot, but it's possible the high-school and college teammates could play together in the NFL, perhaps as soon as this season.

Miller says such a scenario would be like a "movie" or a "fairy tale." Jerod-Eddie wasn't as expressive, but he smiled when asked about the possibility of joining forces in the NFL so they could remain joined at the hip.

"Oh, yeah," he said. "We talk about that all the time."



Kingsport Native and San Francisco 49er Daniel Kilgore Returns to Support Tribe Games

By Steve Wilmoth TriCitiesSports.com May 8, 2015

KINGSPORT -- Acts of philanthropy comes in two forms - money and time.

Current San Francisco 49er and Kingsport native Daniel Kilgore does both for the Tribe Games.

The event is the brainchild of Dobyns-Bennett staffer Jimmy Burleson, a former Indian football teammate of Kilgore's. Burleson oversees a series of athletic competitions for special needs kids from bowling to swimming and last Friday's latest event, track and field at the Tom Coughenour/Dan Crowe Track.

Kilgore's heart for special needs kids grew from volunteering in adapted physical education classes in the Watauga County [North Carolina] School System while playing at Appalachian State.

"Jimmy reached out to me because he knew that I had a heart for these kids," said Kilgore. "Jimmy knew my interests and asked me if I wanted to be a part of it.

"I told him I wanted to take over," laughed Kilgore.

Kilgore counts himself fortunate after participating previously with the track and field and swimming portions of the Tribe games. His mother is involved in the bowling event.

Kilgore wasn't a casual observer either. He was coach, motivator, fan and cheerleader for all 85 participating kids all wrapped up into one NFL-sized package.

"To have that many kids here and all the helpers, the students at the high school level helping, speaks volumes about the school system and this community" added Kilgore. "I think it's awesome for these kids to get out here and do something where they are not sitting in the classroom and they are outside doing track and field."

It's not just the off-season where Kilgore supports his community. Kilgore and fiancé Megan Tolly regularly participate in community service projects in the San Francisco area during the regular season.

"Mondays are our days, our off days," noted Kilgore. "We have all kinds of events, working with kids with disabilities or going to San Quentin and talking to felons. It doesn't matter what it is."

One particular Monday last season, however, Kilgore and Tolly had other plans. It was the 49ers' bye week and Tolly had already flown home.

The two plan to be married this summer and planning the wedding was on the agenda. Along with visiting Tolly's grandfather in the hospital.

Kilgore was to join following the 49ers' Sunday night contest at Denver. The Sunday night ESPN game is arguably the league's biggest stage each week. The game against the Broncos, however, was primed for NFL history.

Denver quarterback Peyton Manning was two touchdown passes away from tying Brett Favre's career record of 508. Three TD tosses would give Manning the record.

The entire football world was watching, as was Tolly in her grandfather's hospital room.



"Sunday night is always a big stage," said Kilgore. "We knew going into it Peyton had an opportunity to break the record."

Manning had the record before halftime and the 49ers trailed 21-3. Kilgore said the 49er offense made several offensive adjustments at halftime.

"We changed a few things and thought we could come out and get back and compete in the game," continued Kilgore.

The 49ers were driving early in the third quarter but faced a third down. Near the end of a Frank Gore carry on a draw play, disaster struck. Denver linebacker Brandon Marshall inadvertently ran into the back of Kilgore's left leg. It's every offensive lineman's worst nightmare.

Kilgore's reaction was immediate. Crumpled to the Sports Authority Field at Mile High Stadium turf, Kilgore waved to the 49ers' sideline for assistance.

"I just got tangled up from behind with a linebacker," recalled Kilgore. "I knew right away what had happened. I ended up fracturing my leg, my fibula. It's the biggest injury I've ever had in sports."

Kilgore was carted off the field, to a rousing ovation by Bronco fans who had plenty to cheer about that night.

"One thing that was special was the way the fans at Mile High really stood up and gave me a great ovation," added Kilgore. "It speaks volumes about their organization and fans. Kudos to the Broncos for winning and playing a great game and Peyton Manning doing what he does best."

Following the 42-17 loss to the Broncos, Kilgore flew back to San Francisco with the team. Tolly flew back across the country the next day.

"Security picked her up, brought her to our townhouse and she drove me to the surgery on Tuesday," smiled Kilgore.

Kilgore's recovery has been steady, but slow. Still, rushing back in order to impress the new 49er coaching staff isn't an option.

"Recovery is going well, I've still got some time," said Kilgore. "I'm being smart and not rushing back into anything. The biggest thing for me is to feel comfortable at going full speed. I am heeling, there is progress in all the scans we are doing. We still have a lot of off-season left."

While Kilgore can't participate in workouts, he's still actively learning the new system of head coach Jim Tomsula and his staff.

"It's been good for me to sit back and watch what the new staff is doing and learn the new system," Kilgore explained. "It's had its advantages, but also disadvantages in not being out there."

Surgery and the initial stages of his recovery also kept Kilgore out of turmoil surrounding now ex-San Francisco coach Jim Harbaugh. Instead, Kilgore overwhelmingly approves of the new hires.

"I love the new staff," said Kilgore. "Coach Tomsula has done a wonderful job with how he controls and manages the teams from meetings and how practice is run is outstanding. He's got coaches on his staff that are invested into getting the players better for wherever they may play, not just to win ball games."

It's the same type investing Kilgore did in Kingsport with the kids at the Tribe Games.

"Injuries and things happen for a reason in football and I've definitely been able to grow from it. But this is what it's really all about, seeing all these kids smiling and happy."



A decade later, 49ers lineman Pears still grinding away

By Eric Branch San Francisco Chronicle June 3, 2015

Many NFL rookies believe they are destined for greatness, but Erik Pears was different: In 2005, the undrafted offensive lineman from Colorado State had visions of the 9-to-5 grind, not grandeur.

In fact, Pears' early goals in pro football were so modest that he laughed when recently asked about his mind-set as a 22-year-old.

"Honestly, coming out of college it was always a dream to make an NFL team and be productive," Pears said. "But my thinking was, put my head down, work hard and maybe I can make enough money to buy a decent car to get some job interviews or something."

A decade later, Pears, 32, who spent his first season on the Broncos' practice squad, has to yet to ditch his shoulder pads for a suit. The jack-of-all-trades offensive lineman has carved out a nine-year career that's included 86 starts and stops with five teams, along with a 2006 detour in Germany with the Cologne Centurions in NFL Europe.

The 49ers were attracted to Pears' experience and versatility when they signed him in March to a twoyear, \$4.7 million contract with \$1 million guaranteed. Pears, the fourth-oldest member of the team, has the second-most starts among the 49ers' offensive linemen behind left tackle Joe Staley (114). Pears has started games at right tackle (58), right guard (16), left tackle (10) and left guard (2).

He will have the opportunity to compete for the starting spot vacated by the departure of Pro Bowl left guard Mike lupati, who signed with the Cardinals in free agency. He could also assume the backup swing-tackle role assumed last year by Jonathan Martin, who was waived in March.

"I'm looking to do whatever they want me to do," Pears said. "Whatever they ask. I've started games at right tackle, right guard, left tackle, left guard. ... I've played sub tight end. I've been just about everywhere. Wherever I can be of value, that's what I want to do."

Pears, who turns 33 this month, is most comfortable at tackle, the position he played in college and for most of his NFL career. He made 68 of his first 70 starts at tackle before he started 16 games for the Bills at right guard last year. It wasn't an easy transition for Pears, who at 6-foot-8, 316 pounds is taller than most interior linemen. He ranked 76th of 78 players at his position, according to Pro Football Focus' grading system.

"When I moved down to guard at the start of last year it was like, 'Wow, these guys are right on top of me. I can get my hands on them,'" Pears said. "Then you start learning the little nuances, the advantages and the disadvantages of being inside. It's just a learning curve, but ever since I've been a rookie I've been trying to learn stuff every day."

Pears has been playing right guard during practices in place of Alex Boone, who has not participated in the offseason program. Boone is expected to participate in next week's mandatory minicamp and report on time to training camp, which could set the stage for Pears to battle a group that includes Brandon Thomas and Joe Looney for the left-guard opening.

The favorite is the homegrown Thomas, a 2014 third-round pick who would have been selected higher if not for a torn ACL sustained shortly before last year's draft.



For his part, Pears remains focused on the process, not the outcome. On three occasions during a recent interview, he referenced his penchant for putting his head down and working hard. And why not? It's a formula that's worked surprisingly well so far.

"I'm still doing what I've been trying to do since day one," Pears said. "Be coachable, learn what they want out of the position and produce."



Bradley Pinion Explains How He Became a Punter

By Taylor Price 49ers.com September 2, 2015

Hey Bradley Pinion, how did you become a punter?

This seems like a reasonable question for a rookie who is set to become the Niners new punter.

"It's a funny story," Pinion said on this week's "49ers Radio" podcast. "I used to hate punting. When I was little growing up, I was a field-goal kicker and a kick-off guy. My dad used to make me punt every single time we would go out there. I would be like, 'Dad, I really don't want to do it!' And he'd be like, 'No, you're going to do it.'

"Eventually, I became really good at punting and loved it. But it all started with a Christmas when I got a football – I used to play soccer growing up. I got a football for Christmas, my dad took me to a field, and he actually put the ball on his toe and told me to kick a field goal. It was like a 35-yard field goal. It went right down the middle with extra distance to spare.

"(After), he was like, 'Hang on, do that again.' I did the exact same thing, right down the middle. He said, 'You're not touching that thing again, we're going to get you professional help.' From then on, I really started getting help from a bunch of different coaches around the nation and just developed my craft."

Pinion went on to star at Clemson. He even left school early and was picked up by the 49ers in the fifthround of the draft.

We asked the 6-foot-5, 229-pound punter all about the fundamentals of his job, and what he's learning from his coaches and veteran teammates.

We even played a game of "Name That Bradley," where the rookie was given clues about famous people with Bradley as either a first or last name.



Purcell's anonymity could be part of past

By Eric Branch San Francisco Chronicle August 23, 2015

A few months ago, 49ers backup nose tackle Mike Purcell was stopped by a fan while he was shopping at Costco.

"I was walking down the aisles," Purcell said. "The guy didn't want to stop and talk too long. He just said, 'Hey, you're Mike Purcell. Good luck next season.' That was it."

Indeed, that's all, folks.

So why does Purcell recall such an innocuous exchange and what makes it worth sharing? It's the only time Purcell has been recognized by a fan in public since he entered the NFL 27 months ago.

Purcell specializes in anonymity. He's a former undrafted free agent from a low-profile college (Wyoming) who has spent far more time on the practice squad (30 weeks) than the playing field (28 snaps) in his one-tackle NFL career. As of Saturday morning, his Twitter account had 1,092 followers, meaning he's not close to being the most popular Mike Purcell on the social media site (Mike Purcell in Miamisburg, Ohio, had 12,225 followers).

On Friday, however, Purcell acknowledged he might have blown his cover, thanks to his performance in last week's preseason opener in Houston. Purcell had six tackles in his 23-snap outing — a huge figure for a nose tackle — and the Texans gained 5 yards on the six running plays in which he had a stop. (Fittingly, Purcell was mistaken for 49ers offensive lineman Justin Renfrow — they are both wearing No. 64 this summer — on the Texans' broadcast).

Purcell, 24, had two of his tackles on a six-play goal-line sequence in which Houston couldn't score despite running five plays from the 1-yard line. On 2nd-and-goal from the 1, Purcell blasted through the middle and dumped running back Alfred Blue for a 3-yard loss.

After stepping into the spotlight in Houston, Purcell stepped to the podium three days later in Santa Clara to answer questions from reporters.

For Purcell, it qualified as a media blitz. And he doesn't want it to distract him from his next assignment: He's focused on showing he's a force, not a fluke, when the 49ers host the Cowboys on Sunday night.

"Yeah, it's blown up in the past few days," Purcell said. "I just want to stay humble and keep working. My goal right now is to show I can do it back-to-back."

By all accounts, going Hollywood won't be an option for Purcell (6-foot-3, 303 pounds), who can be categorized as the strong-and-silent type.

Defensive line coach Scott Brown says Purcell "doesn't say a word." And defensive tackle Tony Jerod-Eddie laughed when asked about Purcell's demonstrative finger-wagging celebration after a tackle in Houston. ("Oh, yeah," he said. "That surprised me.")

"Mike doesn't say much," Jerod-Eddie said. "He's going to do what he's supposed to do. He's going to be where he's supposed to be. And he's going to kick a lot of butt."

Brown recognized Purcell's butt-kicking capabilities back in 2008.



Brown, then the defensive line coach at Colorado State, recruited Purcell when he was at Highlands Ranch (Co.) High. Purcell wanted to attend the in-state school and Brown wanted to offer him a scholarship, but Purcell said he wasn't as coveted by head coach Steve Fairchild.

"He wanted to pull the trigger on me, but the head coach didn't," Purcell said. "So I ended up going to rival Wyoming and beat them four years in a row."

Over four years later, Brown finally got Purcell, whom he coveted because of his flexibility, quickness and lower-body strength. Brown was a 49ers scout and influenced Purcell's decision to sign with the team after the 2013 draft, even though it had just added Tank Carradine (second round) and Quinton Dial (fifth round) to a well-stocked defensive line.

The depth at the position made Purcell a practice-squad fixture until injuries prompted his promotion to the active roster for the final two regular-season games of the 2014 season.

Now, it appears Purcell could become the latest undrafted defensive lineman signed by the 49ers to carve out an NFL career. Head coach Jim Tomsula also mentored Jerod-Eddie, starting nose guard lan Williams, Demarcus Dobbs and Will Tukuafu during his eight seasons as the defensive line coach.

Dobbs and Tukuafu are with the Seahawks and Purcell understands he's not guaranteed to stick with the 49ers, who also employ Williams, Jerod-Eddie, Dial, Carradine, Darnell Dockett, Glenn Dorsey and first-round pick Arik Armstead.

Purcell has received advice from Tomsula that has allowed him to keep his focus on the field, not on his odds of surviving final roster cuts.

"When Jimmy T. was the defensive-line coach and even now in team meetings, he says 'Your No. 1 goal is to get paid for playing football. And, No. 2, is to get paid for playing football here,' " Purcell said. "That's really settled me down."

If Purcell keeps reprising last week's performance in Houston, he'll have no problem being recognized by other NFL teams.

And, perhaps, more fans at Costco.



Memory of cousin Sean Taylor inspires 49ers' Reaser

By Matt Maiocco CSNBayArea.com August 6, 2015

Three thousand miles away, Carlene Ford is flooded with a range of emotions. Her son is finally on the practice field and embarking on a promising NFL career.

It has been a long and painful road for the family.

She was with her son, Keith Reaser, shortly after he underwent a second ACL surgery before the 2014 draft. Teams were calling him to line up workouts. And he had to tell them he would not be able to get on the field for a long time.

"I've never seen him so devastated," she said.

They braced for the strong possibility Reaser would not get drafted after his senior season at Florida Atlantic when it ended with a knee injury. When a problem with his graft was discovered at the NFL Scouting Combine, it appeared to be a major blow to the career he had planned since childhood.

"Since I was a little kid, I never saw any other future path for me," Reaser said. "I never thought of myself of doing anything other than playing in the NFL."

And when the 49ers surprisingly selected him in the fifth round, it was clear the organization was committed to a long-term union. Reaser would be afforded the opportunity to take his time to get healthy before competing for a roster spot.

"We didn't know what was going to happen," Ford said. "There was always the hope he was going to get on somebody's team. And when it happened, it was one of those moments we'll remember forever."

The excitement, however, cannot push away all the pain the family has experienced in the past eight years.

Sean Taylor was Reaser's cousin. Their mothers are sisters. Taylor was also Reaser's favorite player – a hard-hitting Washington safety who quickly established himself as one of the NFL's rising stars.

In November 2007, five young men broke into Taylor's Miami-area home in a burglary attempt. The men expected Taylor to be with his teammates for a regular-season game in Tampa Bay. But Taylor was home rehabbing an injury. After the men broke in, Taylor confronted them with a machete. Taylor was killed with a single gunshot to his leg, which severed his femoral artery.

"He was that family member that you looked up to and said, 'I want to be like him; I want to play like him; I want to dress like him.' He was my idol," Reaser said.

His mother got a phone call in the early-morning hours while Taylor was in surgery. But she did not want her 16-year-old son to worry, so she did not tell him about the incident before he went to school.

While at school, a classmate mentioned the news to Reaser, who initially thought it was just a cruel joke. He called his mother, who was still at the hospital. The family experienced unspeakable grief. Time has passed, but the hurt remains.

Taylor's final resting place is Woodlawn Park Cemetery, about 2 ½ miles from Reaser's home. It was a year before Reaser could summon the strength to pay his respects to his cousin.



"He was very emotional -- very upset," his mom said. "He told me, 'I never want to go back there again.' He said he wanted to remember Sean as he was."

Reaser had started working out with his cousin and began to take the sport more seriously by the time Taylor had reached the NFL. They worked out together. They watched film together. The tragic and senseless death brought even more focus to Reaser's goal.

Ford remembers a visit to the pediatrician when her son was about 10 years old. He announced he was going to be a professional football player. He was completely unfazed when his doctor produced statistics about the miniscule percentage of young athletes who actually realize that dream.

"Once he died, things with me started progressing with football," Reaser said. "Everybody was looking for me to be that guy. He was kind of like that centerpiece in our family. At holidays and we'd go to his house. Everybody was looking for me to be that piece."

Reaser's determination was a lot bigger than his physical stature. As a senior he was listed at 5 foot 10, 147 pounds. He was a second-team all-state selection, but he failed to get the attention of major college football programs.

He ended up at nearby Florida Atlanta University in Boca Raton. Over the course of four college seasons, he grew an inch and added 40 pounds. The 49ers placed a projected 40-yard dash time on him in the low 4.3s, making him one of the fastest cornerbacks in last year's draft.

Reaser's style of play is not similar to Taylor's, but he has tried to adopt his cousin's approach to the game.

"I don't try to imitate his game because he was his own freak of nature," Reaser said. "What I do try to take is the passion he played the game with, the way he prepared, the way he trained. I try to take that out there. I might not be the knockout-shot guy, so I don't try to play like him. But I definitely take that passion and that mentality into the game."

Reaser said the fact that a family member was able to establish himself as an NFL star provided him with inspiration.

"It gave me confidence in myself," he said. "This is my family member. If he can do it, I can do it, too."

San Francisco 49ers general manager Trent Baalke knew Taylor well. As a Washington scout, Baalke scouted Taylor and spent 2 ½ days in Miami prior to his team's selection with the No. 5 overall pick in the 2004 draft. While fully aware he is related to Taylor, Reaser was selected on his own merits, Baalke said.

"They're totally different," Baalke said. "Sean was 6-2 and 230 pounds. He was a rare physical specimen. But a couple things stood out with Keith. He was extremely fast. He's one of the fastest guys we evaluated that year. And the competitiveness. You can see that on the field. He's got an edge to him."

Reaser spent his entire rookie season with the 49ers in Santa Clara rehabbing his knee. He had a strong offseason program, and his training camp is off to a solid start as he looks to establish his presence on the 49ers' roster.

"He's been a dream," Baalke said. "He came in from Day 1, and had a pro's mentality. He was very focused on getting his knee right. And it's paying off."

Back in Miami, Ford is excited to receive reports from California about the progress of her son. He is working with the 49ers' third-team defense. His future is bright. But the family's return to the NFL also comes with some degree of anxiety.

"Me, personally, I'm terrified," she said. "In one sense, it's helps that we have that back in the family. But there's that fear that now that he's in the NFL, someone may target him."



Ultimately, those thoughts are fleeting. She realizes there are no negatives to her son being in position to make his life-long vision a reality.

"After his first knee injury, he said, 'Mom, I can't think of anything else I want to do but play football,' " she said. "Yes, this has always been his dream. The way everything worked out, this was his destiny."



49ers linebacker Shayne Skov teaches life lessons to prep football team

By Jamie Burns Associated Press July 15, 2015

Shayne Skov's journey to the NFL has been full of snags and snares.

The 49ers linebacker was removed from his football and basketball teams in high school because of sagging grades and eventually shipped off to boarding school.

At Stanford, Skov endured three knee surgeries in five months and then returned to finish his career as an All-American.

Still, his stock slipped so far that the can't-miss talent's name wasn't called during the 2014 NFL draft. Passed over by every NFL team, Skov has lived the life of a free agent, bouncing between practice squads with the 49ers and Tampa Bay Buccaneers before landing back in Santa Clara.

No, the track wasn't greased for Skov, a Bay Area native who learned the game while living in Mexico. To that extent, he can sympathize with those he's paid to chase and tackle — he's been knocked down, beat up and humbled throughout his career.

The tough stuff will always be there. You have to find ways to overcome it or improve it.

Yet here he is, playing a marquee position for a team in need, a team he grew up rooting for.

And there he was Monday morning, hanging out with the Johansen High School football team in Modesto, doing his best to light the path for 38 teenagers caught in their own snare.

"My path has been a funky one," Skov told the student-athletes, "but I hope there is something you can take from it."

These days, coach Grant Genasci and his program will take anything they can get. Johansen has gone 0-10 in each of Genasci's first two seasons, and they've lost 31 of their last 32, a dubious stretch that spans four years.

During that time, Johansen has had more coaches (three) than victories (one).

Last fall, the Vikings were outscored 546-150. Johansen hasn't enjoyed a winning season since going 8-4 in 2008.

Skov doesn't put much stock in a program's checkered past. He cares more about the todays and tomorrows.

"Will this make me better?" he said time and again.

As an example, he pointed to Stanford. Before he arrived on The Farm, the Cardinal wasn't nearly the Pacific-12 Conference power it is today. Quite the opposite, actually.

"Coach (Genasci) told me you've had some hard times when it comes to football," Skov said. "When I showed up (at Stanford), there were guys there that started their careers 1-11 (in 2006). By the time they were seniors, they were 12-1 during an Orange Bowl year.

"Watching them go to work, you could tell they didn't want that to happen again. Even though I didn't know what it felt like to be 1-11, watching them, you learn that everything is a process."



Monday's visit with San Francisco 49ers linebacker Shayne Skov was set up by Johansen assistant coach Scott Sacuskie, who served on Stanford's strength and conditioning staff during Skov's collegiate career.

Skov's message to Johansen was simple and succinct: "Enjoy the process."

Those words have echoed about the practice field and locker room throughout Genasci's tenure. Though the Vikings haven't enjoyed much success on Friday nights, Genasci has asked his players and coaches to find the fun in the rebuilding effort.

Sometimes, it's best to hear it from another's mouth.

A task that monumental isn't accomplished with one mighty leap, Skov warned. Using a track metaphor, Skov said becoming a 100-meter champion takes a series of steps, each setting up the next.

Though his trip has been fraught with missteps and setbacks, Skov has reached his finish line — the NFL — by being resilient, teachable and determined.

"He was going down the wrong path, but he switched up everything by going to Stanford and now playing in the NFL," Genasci said. "I hope they get as much as they can about how if you want to achieve something, you have to work hard.

"It's not going to just happen for you. Wins aren't going to just come. We're 0-20 the last two years. They can't just hope for it to happen. They have to actively work at it."

Skov surprised the Vikings following their weight room session with assistant coach Scott Sacuskie, also Skov's strength and conditioning coach at Stanford. The team gathered in a classroom on campus, toting their cleats and bags.

They were told someone wanted to speak with them. They just didn't know who.

When Skov entered the room, donning a Johansen football T-shirt, the chatter ceased. Players shifted in their chairs, training their eyes on the 6-foot-3, 245-pound linebacker known for his big hits and intimidating face paint.

Skov spoke for more than an hour, sharing the details of his upbringing and his time at Stanford.

It took him five years to complete high school, and he spent time at a New York boarding school. A threesport athlete, Skov marketed himself to small colleges — not Stanford or other Division I giants believing that was his athletic ceiling.

"I grew up dreaming about Division III schools," Skov said, "but now I'm playing for the team I grew up cheering for."

Skov outlined his growth at Stanford, year by year, noting the steps it took to become a third-team All-American and captain of a BCS program. He embraced the process, discovering a love for the sciences in the classroom and laboratories while blossoming into the emotional leader of one of the nation's best defenses.

"It goes to show you that you could be at the bottom, but that doesn't matter," senior lineman Marcos Gonzalez said. "There's a new season every year, and things can change.

"These past couple of seasons we haven't won a game at all. A lot of people don't like to come out because they think we're not a good program anymore. In reality, we are. We have great coaches, great teammates and a great chemistry."



DeAndre Smelter Tells the Story of How He Struck Out Bryce Harper

By Taylor Price 49ers.com May 29, 2015

A pitcher never forgets.

Whether they gave up a grand slam or struck out the side, key moments in a baseball career can always be recalled in a moment's notice.

Just ask DeAndre Smelter.

The San Francisco 49ers fourth-round draft pick was an accomplished baseball prospect prior to suiting up as a football player for Georgia Tech. In fact, Smelter was a 14th-round draft pick of the Minnesota Twins back in the 2010 Major League Baseball Draft. Smelter was a powerful right-handed pitcher and topped out at 97 miles per hour on the radar gun.

Smelter's baseball career ultimately ended due to lingering arm injuries, but he still enjoyed some memorable experiences on the diamond.

Need proof?

The rookier receiver shared a humble brag on a recent episode of the team's "49ers Radio Podcast." When asked to share the most notable strike-out victim of his playing career, Smelter offered a well-known big leaguer.

Washington Nationals outfielder Bryce Harper.

The 22-year-old baseball superstar was once a promising prospect, like Smelter, who competed in amateur All-Star games. That's where the two athletes met.

"I had a chance to face Bryce Harper in the Athletic All-American game," Smelter said. "He's a great player, especially right now, he's tearing it up right now."

The 49ers wideout paused after the initial statement and then he grinned.

"I struck him out."

Harper currently leads the National League with 18 home runs and 43 runs batted in.

A strike out of this magnitude is almost like telling your grandkids you dunked on LeBron James, beat Tiger Woods in a round of golf or any other brag-inducing sports comparison.

Smelter, true to pitcher form, has not forgotten about the swing-and-miss scenario.

"I think it was a 3-2 count," he said. "I threw him a slider and I got him to chase it, so I felt pretty good about that."

Smelter has good recollection of every moment on the mound. It's not something he'll forget any time soon either.

"I can pretty much tell you every pitch sequence I've ever thrown," Smelter said. "It's pretty crazy."



Torrey Smith Shares Touching Tribute in Memory of His Brother

By Taylor Price 49ers.com September 23, 2015

Sept. 22 is a challenging day for Torrey Smith.

It was on that day three years ago that the San Francisco 49ers wide receiver's younger brother, Tevin Chris Jones, was killed in a motorcycle accident in northeast Virginia.

Smith learned of his brother's passing shortly before a game against the New England Patriots. The former Baltimore Ravens wideout decided to play in the game and caught six passes for 127 yards and two touchdowns in a win.

"It means a lot not just for us but for my family. ... That's for my little brother," Smith said on Sept. 24, 2012.

Fast forward to 2015, Smith continues to honor his brother's memory. The 49ers wideout wore custom football cleats on "Monday Night Football" in a Week 1 victory that read "RIP Lil' Chris" on the left shoe and "Always with me" on the right.

On Tuesday, Smith remembered his brother's passing in a must-read blog post titled, "Tomorrow Is Never Promised."

"I always understood that death is an inevitable part of life. At some point we all die, and before then many of us will have to bury someone we love. Three years ago today I received a call that would forever change my family and I still remember these words "Lil Chris is gone". Chris was my little brother. He was approaching his 21st birthday and we had plans to celebrate that following week. Chris was a great kid with big plans ahead of him. He had planned to start school in the spring, had a decent job working for a security company, and had just gotten his first apartment. I was proud of him and where he was going. When I received that call and learned that he had gotten into a motorcycle accident and didn't survive, I completely lost it. So many thoughts went through my head when the reality set in that I would never see my brother alive again.

It was the night before our big game against the Patriots. Instead of resting up for the game I was now heading home to be with my family. The Ravens staff was very supportive and made sure that I was able to get back home, not once mentioning the game we had the next day. That night I didn't sleep much, 2 hours might be stretching it. We spent the next morning trying to keep things as normal as possible, playing Madden and watching SportsCenter. Playing in the game the next day wasn't a thought in my mind. It didn't even become a real conversation until we were watching TV and saw an ESPN report that I wasn't with the team because my brother had passed away. My mom asked me what I was going to do and to be honest I was unsure. I didn't know if it was inappropriate to not be with your family during a time like this. I didn't want to hurt my team by trying to play and not being physically or mentally ready. After much thought and support from my family, I decided to play. That game was very emotional for me. The love I received from my team and fans was overwhelming. I'll never forget it."



The goal at former Stafford High and NFL receiver Torrey Smith mulit-sport camp: Be different

By Taft Coghill Jr. The Free Lance-Star July 27, 2015

Torrey Smith has learned a bit about stepping out of comfort zones in the past four months. Smith spent four seasons as a wide receiver with the Baltimore Ravens after graduating from the University of Maryland. But in March he signed a five-year contract with the San Francisco 49ers and will spend the next phase of his career on the other side of the country.

Smith wants his campers on Saturday to escape their comfort zones, as well.

The Torrey Smith Foundation will host a multi-sport camp for youth ages 6–12 at his alma mater, Stafford High School, on Saturday morning.

There will be stations teaching fundamentals of football, basketball and soccer. There will also be a STEM (Science, Technology, Engineering and Mathematics) station to stimulate the minds of the 250 children in attendance.

"I think it will get them out of their comfort zone," Smith said of the idea behind the multifaceted camp. "Everyone wants to go to football camp because they're good at doing football things and it's something they're used to.

"But you might be very good at football and not know a thing about soccer. You might not be the best at basketball. So you'll get a little bit of everything in one setting."

Registration for the free camp is closed. A one-day sign-up was held on July 11 at Stafford High. Smith said the motivation for the camp was to give back to the Fredericksburg area, including children from his hometown, Colonial Beach.

He said he wanted to bring an event back to the region after his annual celebrity basketball game was moved to College Park, Md., in 2014.

That contest, which mostly featured members of the Ravens and Washington Redskins, was held at Stafford High the offseason of Smith's first three years in the league. In 2014, it was held in the Xfinity Center on Maryland's campus. The event wasn't held this year as Smith was focused on free agency and his postgraduate education.

Smith is enrolled in the University of Miami's Executive Masters of Business Administration program, which is tailored toward professional athletes and artists.

Smith will host the game again next year at Maryland.

"That was a fun event," Smith said. "Everyone looked forward to it and it became a staple event. It just outgrew the school and it got crazy really quick. It was really important for me to bring something back to the area."

Smith will oversee the camp. He'll be assisted by former Stafford and Maryland teammate Dexter McDougle, who is entering his second season as a cornerback with the New York Jets. Former University of Pittsburgh women's basketball player Marquel Davis, also a Stafford graduate, will teach basketball.

Current Stafford athletes will serve as instructors and Stafford teachers will help with the STEM station.



"We're working on promoting leadership, so we wanted the athletes from Stafford to help run the stations," said Smith's wife, Chanel, who is the vice president of his foundation. "We want to get them in the mode of giving back and being leaders."

Another benefit will be the opportunity to learn a sport they may not be comfortable with.

Chanel Smith said one mission of the camp and the LEVEL Up (Leadership Education Vision Effort and Love) initiative associated with it is to ensure that the youth give their all, no matter how adept they are performing an activity.

"One of the principles of the whole LEVEL Up concept we came up with is effort," Chanel Smith said. "So we're going to be harping on the kids the whole time that, 'This may not be something you're good at, but we're looking for everyone to put forth effort and do the best that you can do."



High school teammates Tartt, Ward reunited in 49ers' secondary

By Matt Barrows Sacramento Bee May 12, 2015

You had to have felt at least a little sorry for Chris Hughes.

In 2009, he was a blue-chip safety at Davidson High School in Mobile, Ala., and the most highly recruited kid on his team. He was big, fast and part of one of the best defenses in the state. College coaches who came to watch him play left with his name triple underscored. The future was bright.

When he came back, his position had been filled by ... well, by some guy who never had played high school football and had a name no one could pronounce.

Until that year, Jaquiski (Ja-KWAH-ski) Tartt had fancied himself a basketball player. At the time he stood just over 6-foot and played small forward. He was physical, defensive-minded, the type of guy who would skid out of bounds on his belly for a loose ball, upending folding chairs along the way.

The football coaches noticed.

"What I remember most was watching him on a fast break," Davidson defensive coordinator P.J. Wright said. "He came through the lane and dunked the ball. It was, 'Man, he can jump out of the gym.' And that's what we were looking for from a secondary player – someone who could stop a deep ball."

For three years, Wright and others gently attempted to persuade Tartt to give football a try. Eventually, he concluded there weren't a lot of 6-1 forwards in the NBA, and before his senior season, he asked Davidson coach Fred Riley if he could participate in spring practices.

"We started him out covering kicks," Riley said. "He was fearless. The question was whether he'd develop the IQ to play."

Fate intervened when Hughes hurt his ankle. The injury not only opened a spot on the starting defense, it meant Tartt would be paired with a fellow senior named Jimmie Ward. Whereas Tartt was raw, coltish and new to the sport, Ward was a professor when it came to safety. He always wanted to be a football player and knew every detail of the game.

"Jimmie was the king of football IQ," Riley said. "We refer to it as 'Factor 11.' That's where you understand football to the point where you know all 11 working parts on the other side of the ball and all 11 working parts on this side of the ball. They'd break the huddle, and Jimmie'd know what play they were about to run."

Riley always put his best players at safety – "You can always be demoted to offense," he said – and gave them the most responsibility. They were expected to mirror each other on the field, prompting endless study sessions between Ward and his neophyte teammate. Sometimes coaches arrived at school in the morning to find their starting safeties watching game film.

The cram sessions paid off.

One Friday night in October 2009, Davidson was leading its crosstown rival, Theodore High School, 14-12 late in the game when a Theodore receiver caught a pass in the open field and took off for the end zone. Witnesses said Tartt ran half the length of the field and blasted his opponent out of bounds just short of the goal line. But with 57 seconds remaining, it seemed as if Davidson was doomed.



"It felt like we had no chance of winning," Wright said. "That was it. They were going to put the ball in. They were going to beat us."

On the next play, however, Theodore attempted another pass, this time to the back of the end zone. Tartt leaped and picked it off with one hand.

The headline in the Mobile (Ala.) Press-Register the next morning: "Sweet, Tartt."

A few weeks later, Hughes was ready to get back on the field. The bad news for him: Tartt had been such a wrecking ball on run defense and so dependable in pass defense that the coaches dared not remove him from the lineup. They told Hughes to play outside linebacker instead.

"He wanted to know why he wasn't playing safety anymore," Wright said. "It was, 'So which one do you want us to take off the field, Jimmie or Jaquiski?"

Hughes remained the team's top recruit. He had offers from seven schools, four from the Southeastern Conference, and chose Mississippi State. He was dismissed from the team in 2013 after an arrest on a domestic violence charge, his third arrest since 2011.

As for Ward, Wright called him the best player he's ever coached. But big college programs didn't think he had the size to play safety, and he ended up at Northern Illinois.

Tartt? He played 41/2 hours away at Samford, which is known for tough admissions standards and topnotch academics but certainly not its football program. He graduated with a degree in geography.

Riley said coaches from Auburn and Alabama would have zeroed in on Tartt had he played football sooner. But the kid with the odd name was a no-name until late in his senior season.

"He was an SEC guy more than Jimmie or Chris, physically," Riley said. "It's just that the scholarships already had been given out."

A second-round pick by the 49ers this month, Tartt still is considered raw, still needs refinement, and just like in high school, he'll probably start out on special teams. But for the second time, he'll be paired with Ward, whom the 49ers selected in the first round in 2014.

"That's my best friend – Jimmie Ward," Tartt said. "We played together in high school, and we talked about this day. It would be crazy if me and him end up on the same (NFL) team. For it to actually happen, it's crazy."



Jimmie Ward, Jaquiski Tartt Turn Mobile, Alabama into 49ers Country

By Tyler Emerick 49ers.com May 20, 2015

The Niner Empire has a new territory.

Mobile, Ala., is halfway across the country from the San Francisco 49ers headquarters in Northern California, but the midsized Gulf of Mexico town of less than 200,000 people has produced two of the team's recent high draft picks.

Jimmie Ward and Jaquiski Tartt, both products of Davidson High School in Mobile, have turned the city's college football-crazed fans into bona fide Faithfuls.

"I don't care what anybody's allegiances are in Mobile anymore, we are 49ers supporters no matter what," said Fred Riley, Ward and Tartt's coach at Davidson. "People around here really don't grow up being NFL fans. You cheer for either Alabama or Auburn. But I can tell you now that Mobile is all in with the San Francisco 49ers."

Riley was at his daughter's college graduation when he got word from a friend of Tartt's selection in the second round of the 2015 NFL Draft. At first, the coach didn't believe which team drafted Tartt.

"I texted back, 'You're kidding me,'" Riley said. "So I went out of the building and called her. She said, 'Coach, we have two kids who are San Francisco 49ers.'

"I mean, what are the odds of that? Two kids who played side-by-side in high school are now possibly going to play side-by-side together for the 49ers."

This week, the start of the 49ers OTAs, could mark the first time Ward and Tartt are on the same field since high school. Ward, San Francisco's first-round pick in 2014, is still recovering from a foot injury that shortened his rookie season last fall, so whether or not he will participate is unknown at this time.

Regardless, Riley believes that his former pupils will push each other in the NFL. He added that having a familiar face will be especially beneficial for Tartt, a hard-hitting safety who only began playing competitive football his senior year of high school.

"Having Jimmie there is in Jaquiski's best interest," Riley said. "He'll have somebody that can help him through all the little things. I'm sure it'll help with the learning curve."



Jaquiski Tartt Leans on Jimmie Ward, 49ers Veteran Safeties

By Taylor Price 49ers.com May 27, 2015

Jaquiski Tartt has a lot of people looking out for him these days, even teammates in the San Francisco 49ers defensive backfield.

The team's second-round draft pick out of Samford has been fortunate to learn from two established veteran safeties, plus a childhood friend and high school teammate.

Enter Eric Reid, Antoine Bethea and Jimmie Ward. The first two players represent the entrenched starting safety duo for the 49ers defense. Ward, on the other hand, grew up with Tartt in Mobile, Ala., and has been an added mentor for Tartt in his first month as a professional football player.

In fact, Ward gave his close friend some valuable tips prior to recent Organized Team Activities.

"Really, it was just get in the playbook," said Tartt, who was selected as an FCS All-American in his senior campaign. "That's the only thing that could keep me behind - that's the playbook."

Tartt's studying is multiplied these days. In addition to lining up behind Reid at free safety, the rookie is also picking up strong safety, the spot manned by San Francisco's reigning team MVP, Bethea.

Tartt said he's been trying to soak up as much knowledge as he can from his veteran teammates. The lessons begin in the classroom and extend to the practice fields.

When asked what the 6-foot-1, 221-pound safety has picked up the most from the 49ers starting duo, Tartt offered a quick response: "How serious they are about the game."

"When they walk into the meeting room, you can just tell from their faces that they are serious about the game."

Tartt, who finished his collegiate career with 277 tackles, six interceptions and 20 pass breakups, said he's comfortable approaching anyone in the team's defensive back meeting room for advice. The sharing of information begins with respected secondary coach Tim Lewis.

"He's a very smart coach," Tartt said. "There's a lot of knowledge in the room. You can talk to anybody and they pretty much know what they're doing, and they'll help you out."

Tartt's understanding of Eric Mangini's new-look defensive system has been tested this offseason. Besides having to execute play calls for the first time, Tartt and his fellow reserve defenders are having to line up rapidly to counteract the quickness in which the 49ers have been snapping the ball in practice.

In the rookie's estimation, the quick turnaround in between plays is helping both sides of the ball prepare for training camp and the preseason.

"You most definitely have to focus on every play and try to be ahead of the offense, but I'm pretty used to it," Tartt said. "My offense in college, it's not the same, but they used to do an up-tempo style of offense. I'm kind of used to it."

Speed is one thing. Volume of a new defensive playbook is a whole different beast.

So while Tartt does his best to try and adapt to life as a professional player, he sounded optimistic about his on-field talent being able to transition from small-school college football to the rough-and-tough nature of the NFC West.

Tartt was clear in assessing how his style of play can be viewed by outsiders.

"I love to come in the box, but I can cover the deep middle of the field, too," he said.

Tartt's transition will be one of the many fascinating storylines for first-year players on the 49ers roster. Making matters more intruiging is the fact that Tartt has a unique challenge to overcome in his life away from the facility.

"My boy Jermaine Whitehead, he's a safety from Auburn," Tartt began, "He talks in his sleep. He'll be talking about random stuff in his sleep. It was funny. I thought he was up, but he was actually asleep."

It sounds like all of the rookies are coping with their initial experiences in their own ways.



49ers' Brandon Thomas making push to be starter

By Eric Branch San Francisco Chronicle August 11, 2015

First, his knee hurt. Then, his heart ached.

Now, 49ers guard Brandon Thomas is in a better place: He's dealing with less pain as he prepares for his delayed NFL debut.

A year ago, Thomas was in the midst of an excruciating seven-month stretch in which he sustained another torn ACL and lost his mother, Yvonne, to a blood cancer, multiple myeloma, at 60.

Last week, Thomas reflected on his difficult 2014. He tore the ACL in his right knee in a workout with the Saints about a month before the draft and the injury made the potential second-round pick the final pick of the third round (the 49ers took him at No. 100). Thomas spent his first year rehabilitating at the 49ers' facility, but left the team in November to be with his mother in the days preceding her death.

Thomas, 24, is grateful his mom, who made it clear education ranked far above athletics, was present when he graduated from Clemson and entered the NFL. His guess: She was a bit more excited about that diploma than about draft day.

"Those were huge events and she was able to be there for them," Thomas said. "She won't be there when I play in an NFL game, but I know she'll be with me."

Thomas will play in his first game Saturday when the 49ers visit Houston in their preseason opener. It will mark the first time he has played in a game since he participated in the Senior Bowl more than 18 months ago.

Given his pedigree, the two-time All-ACC pick was viewed as a candidate to fill the vacancy created in March when Pro Bowl guard Mike lupati signed with Arizona. However, Thomas has spent the majority of the first eight practices of training camp with the second unit.

That's partly a reflection on first-string guard Marcus Martin, another 2014 third-round pick who made eight starts at center as a rookie. And it's also a nod to the rust Thomas is knocking off. In addition to returning from a serious injury, he's playing guard for the first time since 2011.

Thomas, a left tackle for his final two seasons Clemson, opened eyes in 2013 when he went mostly oneon-one with South Carolina defensive end Jadeveon Clowney, and the No. 1 pick in 2014 finished with two solo tackles and a sack.

On Sunday, left tackle Joe Staley said Thomas (6-foot-3, 317 pounds) was starting to show why he generated such pre-draft buzz.

"His first week kind of coming back — he had a year off from football, basically — so that transition is going to take a little bit," Staley said. "But you're starting to see more of the natural talent that he has and the reason that we drafted him high last year. ... He's so powerful, and he's so big and moves really well. And you're seeing that come on in the second week."

Thomas has been here before. He tore the ACL in his left knee as a senior at Dorman High in Roebuck, S.C., and the injury delayed his college development. He redshirted in 2009, played only 136 snaps in 2010 and didn't become a starter until the fourth game of his sophomore season.



"It's kind of the same situation and I know it's going to be a process," Thomas said. "I'm sure everyone knows it's going to be a process. I'm working hard to push through every day, trying to come out, be competitive and learn what I need to learn."

Thomas is eager to assist the 49ers, who surprised him when they halted his draft plunge. After his ACL tear, Thomas said teams began canceling the pre-draft visits they'd scheduled and he feared he'd also be ignored until deep in the draft.

Now, more than a year after he was selected, he's finally in a better place: A spot where he can start to show the 49ers that they'll be rewarded for their risk.

"I was surprised and happy when they" drafted me, Thomas said. "But then I thought, 'I've got to go to work now and prove that I can help. I'm not just going to be another pick."



49ers' Thomas pays touching tribute to mother

By Staff CSNBayArea.com May 11, 2015

49ers offensive lineman Brandon Thomas shared a heart-wrenching statement on Mother's Day on his Instagram account, one that stood out from other posts on social media Sunday.

He paid tribute to his mother, Yvonne Thomas, who passed away after a battle with cancer on Monday, Nov. 24, 2014 at the age of 60.

Brandon Thomas wrote what this day means to him and his family, and the importance of the role of a mother:

Today is going to be pretty tough for my sisters and I. But so is every other day since we've lost our mother. There is absolutely no love in this world like the love of a mother. There is a void that cannot and will not ever be filled, no matter what anybody tells you. We don't miss her today any more than we will tomorrow, or the next day, or the day after that. Today, Mother's Day, is just another painful reminder that she is no longer physically here. Although I am a motherless son and my sisters are motherless daughters now, I still have a mom, and I celebrate that. I will for the rest of my life. She is just no longer physically next to me. I will continue to honor her life not only on Mother's Day, but for the rest of my life until I see her again. Of course I envy people who still have their mothers around, especially the ones around my age. My mother was so healthy then cancer comes in her life. I can't help but think of all she has missed so far and is going to miss. Renee, Mara, and I love you dearly. You sacrificed so much for us to be where we are right now in our lives.I love you mom, I know you're up there watching over all of us. Happy Mother's Day to a woman who gave it her all for her children and her grandchildren. You were our rock.

The second-year guard was selected in the third round of the 2014 NFL Draft at pick 100 overall.

Thomas is a South Carolina native and graduate of the University of Clemson.



Rookie QB Dylan Thompson Relishes Opportunity to Learn from Colin Kaepernick

By Tyler Emerick 49ers.com May 26, 2015

Did you know the San Francisco 49ers signed the top statistical quarterback in 2014 from arguably the best college football conference?

No, you didn't miss any big news. The aforementioned player is Dylan Thompson, a signal-caller from South Carolina who landed with the 49ers as an undrafted free agent earlier this month.

As a redshirt senior last fall, Thompson led the Southeastern Conference in passing with 3,564 yards – a school record. He threw for 26 touchdowns as well.

Despite not hearing his name called at the draft, Thompson found himself in a relatively fortuitous situation with the 49ers. He is only the third quarterback on the roster, behind starter Colin Kaepernick and veteran backup Blaine Gabbert.

At the team's recent rookie minicamp, Thompson was the only quarterback on the field, meaning he got a golden opportunity to make a good first impression on the coaching staff.

"He's a collected individual," Jim Tomsula told reporters this month. "He's got those... intangibles. Then you watch the tape. This guy can throw a football around. He spins it. We're excited about him. We really are."

Thompson was understandably disappointed to go undrafted, but that initial feeling soon went away when he signed with the 49ers.

"You're sitting there wondering, 'Am I going to get drafted or not?' You don't really know," Thompson said on Thursday after completing the team's first week of OTAs. "Early on in the process though, I got to talk with (quaterbacks) coach (Steve) Logan and thought this was a great place to learn. And that's the way it worked out. I'm thankful to be here."

Part of the reason Thompson chose San Francisco over other suitors was because of Kaepernick and Gabbert. The rookie wanted the chance to grow under two established NFL quarterbacks.

"Kap and Blaine are really smart guys," Thompson said. "They've been here, and they do things the right way. I appreciate them shedding light on things for me. I'm just trying to learn something new every single day. ... If it's 10 reps a day, I'm just trying to make those 10 reps the best I can.

"That's the type of situation I wanted to come into if I did end up in free agency."

Of course, it didn't hurt that three of Thompson's offensive weapons from South Carolina were also on the 49ers roster. The quarterback has reunited with his running back, Mike Davis, tight end, Busta Anderson and wide receiver, Bruce Ellington. In January of 2013, Thompson and Ellington hooked up for a game-winning 32-yard touchdown with 11 seconds left to defeat Michigan in the Outback Bowl.

"That's fun," Thompson said. "To be in a locker room with Bruce again; we've known each other since we were 5 years old. Then Mike and Buster, the past four or five years have been great with those guys. Just great teammates, fun friends, and I'm enjoying it."



49ers Undrafted Rookie WR DeAndrew White: 'I Feel Like I Belong Here'

By Tyler Emerick 49ers.com June 26, 2015

At any given point in the early goings of the San Francisco 49ers offseason program, one curiosityinduced sight could be witnessed on repeat.

No. 18 catches pass. Onlooker glances down at roster to learn who No. 18 is.

This happened so many times that by the end of minicamp, no one questioned who No. 18 was.

DeAndrew White, the player in that jersey, came to the 49ers as a largely unknown undrafted free agent in early May. In the two months since, the wide receiver has done nothing but make plays. And in the process, he's drawn praise from media, coaches and teammates alike.

"The type of person he is; he motivates himself," co-wide receivers coach Adam Henry said. "He has a little chip on his shoulder, and he brings it to the building each and every day."

White is only 23 years old, but he's experienced enough highs and certainly enough lows to understand the opportunity ahead of him.

Need convincing? Here's a snapshot of his football career to date: hometown hero, blue-chip prospect, injury-plagued collegian, afterthought to a Heisman Trophy contender and draft-day snub. Now he's striving to ensure the next bullet point added to that list isn't "NFL roster cut."

"I'm a hard-worker and ultra-competitive," White said. "I just can't wait for the opportunity to showcase my talent. I know what I want to achieve, and I know that I need to get better than what I've been doing.

"The NFL is not for everybody, but I feel like I'm at home; I feel like I belong here. I know I'm going to succeed. This is just the beginning."

In early September of 2008, Hurricane Ike swept through the Houston area and left significant flooding and power outages in its wake.

At the time, White was a junior at North Shore High School, a perennial powerhouse in Texas football whose home stadium seats more than 10,000 fans.

When the storm hit, North Shore lost electricity for 16 days. The school was forced to cancel three games as its city recovered from the third-costliest hurricane in U.S. history.

But as they often do, sports provided a temporary distraction from the destruction. In this case, North Shore was on the cusp of history. Sitting on 72 consecutive regular-season victories, the team needed one more win to break the state record.

Following the layoff, North Shore went on the road to face another elite program in Lufkin High School, which owned a 27-game home winning streak.

White caught a team-high seven passes for a 120 yards that night, but coach David Aymond remembers one reception with vivid detail.



Tied at 21 with 26 seconds remaining in the fourth quarter, White, a slot receiver who won the Texas Class 5A 200-meter dash in the spring, had his number called.

White dug his cleats into the turf, broke off the line scrimmage and caught a slant route. Using his sprinter speed, White split the safeties and raced into the end zone for a 26-yard touchdown. The score gave North Shore the victory and the state record.

"He always had a penchant for making the big play," Aymond said. "It didn't surprise me at all. That's DeAndrew."

White arrived at Alabama in 2010 as the seventh-best wide receiver prospect in the nation. He redshirted as a true freshman before earning sporadic playing time in 2011, his first season suiting up for the Crimson Tide.

White's breakout campaign was supposed to occur as a sophomore in 2012. He won a starting job over an incoming freshman named Amari Cooper and even caught a 51-yard touchdown pass in the team's season opener against Michigan.

But just a few games later, White's ascension came tumbling down when he sustained a season-ending ACL injury.

"I was blocking on a play, and my knee just popped," he said.

Cooper took over with White sidelined and went on to earn consensus Freshman All-America honors. Cooper continued his rise to stardom over the ensuing two seasons while White battled not only the ACL injury, but also a fractured toe, separated shoulder and pulled hamstring.

In his final season in Tuscaloosa last fall, White regained a starting role, playing in 12 games opposite of Cooper. But while the Heisman Trophy finalist dominated the SEC by hauling in 124 passes for 1,727 yards, White recorded a modest 40 receptions for 504 yards.

He turned in his best performance in the SEC championship game against then-No. 16 Missouri, catching four balls for 101 yards including a 58-yard touchdown.

"I just played my role," White said. "It wasn't for me to say or complain about. I just wasn't the No. 1 receiver at Alabama, so I did what I could to help the team."

Nick Saban urged NFL scouts and general managers not to ignore White. In the buildup to the 2015 NFL Draft, the Alabama coach told anyone who would listen that his wide receiver could make an impact at the next level.

"DeAndrew White is probably the guy that I would say, if you said, "Who would be most underappreciated by the NFL?' because he has a lot more ability than what his production maybe has been here," Saban said after Alabama's pro day. "He's got great speed. He's got great size. He's a great special teams player.

"I think he's going to be a real value for somebody. Somebody's going to get a guy who has great ability and probably could develop into something special."

When word of Saban's comments about White were relayed to Cooper, this year's fourth overall pick expressed similar support.



"Nick said that? Nick was correct," Cooper said. "Great athlete. Great route runner, and he's getting better. He's always getting better, and he always wants to work. He's driven, and he can go out and make plays. I'm telling you, he can go out there and make plays."

Yet despite the high-profile endorsements and a 4.34-second 40-yard dash time at his pro day, White sat through 256 picks of the draft without hearing his named called. The wideout knew his injury history would be a deterrent, but he still thought a team would take a shot on him in the later rounds.

"I was surprised," White said. "I had been hearing a lot of good stuff from coaches and scouts but things worked out that way."

Shortly after the draft concluded, White fielded a call from nearly every NFL team, all reaching out to gauge his interest in signing as an undrafted free agent. White said he was offered more money elsewhere, but he chose to join the 49ers because San Francisco represented the best opportunity to stick long-term.

"I decided I didn't want to do the money grab," White said. "I made the best choice for my career. I don't regret it at all. I love the facility, I love the program, I love the staff and I love the team."

Although no official stats were taken during the 49ers offseason program, it's a safe bet that White was the most targeted wide receiver throughout the nine-week schedule.

He displayed strong hands, solid route-running, impressive leaping ability, and most importantly, top-end speed. White said he felt no lingering effects from the laundry list of injuries he dealt with in college.

"Oh yeah, I'm good," White said. "I haven't had a problem with my knee since the year I did it or anything else. I'm recovered. I'm full-go."

White appeared to mesh well with all three 49ers quarterbacks. He rarely, if ever, mishandled a pass from Colin Kaepernick, famous for being a gunslinger.

"He throws like no other," White said. "You watch his windup, and he just lets it go like a rocket. It's challenging to catch but it makes you think faster. You just have to focus on the ball. It's really a reflex with him."

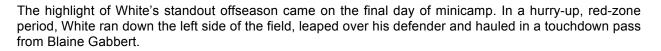
As of now, the 49ers have 12 receivers on their roster. White fully understands that at least half of those players will not make the final 53-man roster out of training camp. That's why he wants to prove his value beyond catching passes.

"The more versatile you are, the better chance you have to be on the field," White said. "I like to try to take advantage of that because I'm an athlete. I can do a lot of things."

Along with the likes of Reggie Bush and Jarryd Hayne, White received reps in the punt and kick return game during OTAs and minicamp. He also has experience playing gunner on special teams at Alabama.

"He's not afraid of anything," special teams coordinator Thomas McGaughey Jr. said. "He's not afraid of competition. He goes out there every day and works his tail off. You can't ask for much more from a rookie free agent. I think he's on his way."

Famous undrafted wide receivers that went on to star in the NFL include names like Wes Welker, Victor Cruz and Rod Smith. White obviously still has everything to accomplish, but those players prove that successful careers can start from humble beginnings.



Without breaking stride, White returned to same line of scrimmage to run another play, this time on the opposite side of the field. He ran a skinny post toward the back of the end zone, where Gabbert targeted him again. The pass was high and behind the receiver, but White displayed excellent body control by snatching the ball midair and tapping both feet inbounds for another dazzling score.

"He's made some incredible plays," said Quinton Dial, White's teammate at Alabama. "I like how he's looking out there."

Added co-wide receivers coach Ronald Curry, "I like his competitiveness. He's a savvy player, too. If you're out there working hard every day, the ball will find you. He got hot during minicamp."

Coincidentally, White's new home is not far away from the player whose shadow he couldn't escape in college. Across the Bay in Oakland, Cooper is beginning his career with the Raiders.

"We talk almost every day. That's my boy," White said. "We tell each other what we did at practice and how we routes. We still compete even now that we're not on the same team. We still compete. I think that's pretty cool."

White doesn't like to look too far ahead, but for the Houston native, it's difficult not to imagine what it will be like on Aug. 15 when the 49ers visit the Texans to open the preseason. A football career with so many twists and turns comes full circle to the place where it started.

"I can't wait, honestly," White said. "Going back home for my first NFL game, it would be a dream come true. We'll have to see what happens, but I've circled that date. And when it's my time, it'll be my time."